### **NEW PRICES EFFECTIVE JUNE 30, 2021**



# 2021-2022 PRODUCT CATALOG No Pricing



| PUBLIC SAFETY              | DESKTOP POWER SUPPLIES        |
|----------------------------|-------------------------------|
|                            |                               |
| UPS SYSTEMS                | DC-AC INVERTERS               |
|                            |                               |
| POWER DISTRIBUTION         | REMOTE MONITORING AND CONTROL |
| RACK MOUNT POWER SUPPLIES  | DC-DC CONVERTERS              |
|                            | DC-DC CONVERTERS              |
| DIN MOUNT POWER SUPPLIES   | LOW VOLTAGE DISCONNECTS       |
|                            |                               |
| BATTERY MANAGEMENT SYSTEMS | BATTERY CHARGERS              |
|                            |                               |
|                            |                               |

## TABLE OF CONTENTS

BACK

#### Welcome to the new DuraComm interactive catalog. To the right you have two choices to improve your experience.

The product category headings are bookmarks to the appropriate page within this catalog. Just click on the product category, product name or page number and you will be taken to that catalog page.

By clicking the 🚰 icon to the left of the table of contents listings you will be taken to the weblisting for your selected product category.

| Special<br>Application               | Special Application   | II   | ଟ R<br>ଟ<br>ଟ                                 | ack Mount DC Distribution<br>©entri Series DP-10i-100-MU<br>DP-10LED Series   | 27<br>27<br>27                                     |
|--------------------------------------|---|--|---|---|--|
| Indoor/<br>Outdoor<br>UPS<br>Systems | <ul> <li>Public Safety</li> <li>PS Series</li> <li>PS-MU Series</li> <li>DAL Series</li> <li>EH Series</li> <li>EH Series EH-MU</li> <li>PSRM Series</li> <li>PSBC-1600NFP Series</li> </ul>  | 1<br>1<br>3<br>4<br>5<br>6<br>7<br>7<br>7  | Power<br>Distribution                         | DP-20ATC Series<br>DP-20GMT Series<br>DPM-8-100<br>DCBP Series<br>DCBB-700<br>Vall Mount DC Distribution<br>WM-10GMT Series<br>DBRM Series                                      | 28<br>28<br>29<br>29<br>29<br>29<br>30<br>30<br>30 |
| Remote<br>Monitoring<br>&<br>Control | <ul> <li>©ENTRI Series</li> <li>Site Scout</li> <li>Site Graph</li> <li>Site Centi</li> </ul>   | 8<br>8<br>9<br>10  | C<br>C  | <b>Power Distribution Blocks</b><br>DB-5 Series<br>DIN Mount  | 31<br>31<br>31                                     |
|                                      | <ul> <li>Desktop Power Supply</li> <li>LPX Series</li> <li>LP-18BC</li> <li>EH-30</li> <li>LPHP</li> <li>LPB Series</li> <li>LPH radio mounting hood</li> <li>RM-Kit &amp; RM-Shelf</li> </ul>  | 11<br>11<br>12<br>12<br>13<br>13<br>14<br>15<br>16                                     | Battery<br>Chargers<br>&<br>Backup<br>Systems | attery Chargers & Backup Systems<br>BC-LFP Series<br>SC Series<br>PB Series<br>BCR Series<br>BMS Series<br>attery Chargers & Backup Systems<br>ccessories<br>LVD<br>MMBC & MMBB | 32<br>32<br>33<br>34<br>35<br>37<br>37<br>37       |
| Power<br>Supplies                    | <ul> <li>© entri Series HE1U-MU</li> <li>HE1U Series</li> <li>RLP Series</li> <li>RM Series</li> <li>RMBB / RMBC</li> <li>Redundant Power Systems</li> <li>RMSL</li> <li>RMF</li> <li>RU1</li> <li>Wall Mount Power Systems</li> <li>WM Series</li> <li>DPS Series</li> </ul> | 16<br>17<br>19<br>21<br>22<br>23<br>24<br>24<br>24<br>24<br>24<br>25<br>25<br>25<br>26 | DC to DC<br>Converters                        | DC to DC Up converters<br>DC to DC Down Converters<br>P series<br>SM series<br>PFC series<br>SL Rack<br>DIN-MB Series<br>Batteries  | 38<br>39<br>40<br>40<br>40<br>41<br>41<br>41       |
|                                      | C IQ-4  | 26   | Appendix 🕑                                    | Terms and Conditions  | 42   |

## SPECIAL APPLICATIONS

BACK



Let DuraComm engineering give your products a competitive advantage

Over the years, DuraComm has provided Telecom, Utility, Rail/Transportation and Land Mobile Radio Professionals with a range of products including 12, 24, & 48 Volt rack mount power supplies, power distribution products, and battery chargers.

Our approach is to offer a complete power solution that includes full customer service and satisfaction.

#### CUSTOM BUILDS

- Designed to your individual needs
- Rapid prototyping and delivery
- Designed and manufactured in the United States
- Economical modular design



## **PUBLIC SAFETY PS** Series

#### DC and AC Uninterruptible Power Supplies

The PS-Series DC and AC UPS Systems are specifically designed to meet the requirements of the NFPA® for mission critical and public safety DAS/BDA, and Small Cell. The units include an internal power supply, a separate 3-stage smart charger, and battery management system for a bank of sealed AGM batteries. Our modular DAL alarm unit provides the NFPA® compliant form C dry contact alarm closures and allows for easy replacement or substitution of components. Housed in a NEMA 4x enclosure with a durable red powder coated finish for public safety. Prewired and preconfigured for ease of installation.

#### **Features**

- Lockable NEMA 4x enclosure UL 50 & 50e certified enclosure
- Durable Red Powder Coat Finish
- UL 2524 Certified (All DC Output Models Only)
- NFPA® 1221 compliant Form C Dry Contact
  - AC Fail
  - 70% Battery Discharge, 30% Remaining Capacity
  - Charger Fail
- Output power: 300 watt or 600 watt power supply
- Output voltage: 12, 24, or 48 VDC and 120 VAC systems available
- Input: 90-264 VAC auto range
- Power supply, battery charger, and backup batteries included. Configurations available by special order. Contact us for a quote.
- Independent battery charger
  - 230 watt, 3 stage smart charger
  - Extends battery life over trickle charger
  - Faster recharge time over trickle charger
- 35Ah, 50Ah, or 100Ah standard battery configurations
- 24 hour battery backup continuous average load ratings and recharge times, refer to the chart below to see which unit is best for your system.
- Sealed AGM Batteries
  - Extended life over flooded lead acid
  - Faster charging over flooded lead acid
  - No off-gassing
  - Low Voltage Disconnect
    - Protects delicate electronics from under voltage damage
    - Prevents batteries from over discharging, extending battery life

| DC UPS Sizing Chart                | Battery Capacity |           |            |            |            |  |  |
|------------------------------------|------------------|-----------|------------|------------|------------|--|--|
| Average Constant Cur-<br>rent Draw | 7Ah              | 14Ah      | 35Ah       | 50Ah       | 100Ah      |  |  |
| <1 Amps                            | ~6 hours         | ~12 hours | ~24 hours* | ~48 hours* | ~96 hours* |  |  |
| 1 to 2.5 Amps                      | ~3 hours         | ~6 hours  | ~12 hours  | ~24 hours* | ~48 hours* |  |  |
| 2.5 to 5 Amps                      | ~1 hour          | ~3 hours  | ~6 hours   | ~12 hours  | ~24 hours* |  |  |

\*4 hours w/ generator \*12 hours complies with NFPA \*24 hours complies with IFC

\*\*Actual battery backup times may vary depending on the load, operating temperature, and the age of the batteries

| AC UPS Sizing Chart | Battery Capacity |           |            |            |            |  |  |
|---------------------|------------------|-----------|------------|------------|------------|--|--|
| Average Power Draw  | 7Ah              | 14Ah      | 35Ah       | 50Ah       | 100Ah      |  |  |
| <30 Watts           | ~6 hours         | ~12 hours | ~24 hours* | ~48 hours* | ~96 hours* |  |  |
| 30 to 70 Watts      | ~3 hours         | ~6 hours  | ~12 hours  | ~24 hours* | ~48 hours* |  |  |
| 70 to 100 Watts     | ~1 hour          | ~3 hours  | ~6 hours   | ~12 hours  | ~24 hours* |  |  |

<sup>4</sup> hours w/ generator \*12 hours complies with NFPA \*24 hours complies with IFC

\*\*Actual battery backup times may vary depending on the load, operating temperature, and the age of the batteries



\* PS-548-50 pictured \*\*NFPA<sup>®</sup> Certified consultant on staff





BACK

DC Output Models Only

www.duracomm.com

## PUBLIC SAFETY PS Series

BACK

DC and AC Uninterruptible Power Supplies

#### Models, Specifications & Pricing

|                     | Model<br>Number   | Power<br>Supply<br>Amps | Output<br>Voltage<br>VAC | Output<br>Voltage<br>VDC | Battery<br>Amp<br>Hours |
|---------------------|-------------------|-------------------------|--------------------------|--------------------------|-------------------------|
|                     | PS-4110-35        | 4                       | 110                      |                          | 35                      |
| AC Output<br>Models | PS-4110-50        | 4                       | 110                      |                          | 50                      |
|                     | PS-4110-100       | 4                       | 110                      |                          | 100                     |
|                     | UL 2524 Certifie  | ed for DC Outpu         | it Models Only           |                          |                         |
|                     | PS-2012-35        | 20                      |                          | 14.4                     | 35                      |
|                     | PS-1024-35        | 10                      |                          | 28.8                     | 35                      |
|                     | P S - 5 4 8 - 3 5 | 5                       |                          | 57.6                     | 35                      |
|                     | PS-4012-35        | 40                      |                          | 14.4                     | 35                      |
|                     | PS-2024-35        | 20                      |                          | 28.8                     | 35                      |
|                     | PS-1048-35        | 10                      |                          | 57.6                     | 35                      |
|                     | PS-2012-50        | 20                      |                          | 14.4                     | 50                      |
| DC Output<br>Models | PS-1024-50        | 10                      |                          | 28.8                     | 50                      |
| Wodels              | P S - 5 4 8 - 5 0 | 5                       |                          | 57.6                     | 50                      |
|                     | PS-4012-50        | 40                      |                          | 14.4                     | 50                      |
|                     | PS-2024-50        | 20                      |                          | 28.8                     | 50                      |
|                     | PS-1048-50        | 10                      |                          | 57.6                     | 50                      |
|                     | PS-2012-100       | 20                      |                          | 14.4                     | 100                     |
|                     | PS-1024-100       | 10                      |                          | 28.8                     | 100                     |
|                     | PS-4012-100       | 40                      |                          | 14.4                     | 100                     |
|                     | PS-2024-100       | 20                      |                          | 28.8                     | 100                     |

Larger Sizes Available. Contact us for a Quote

02 www.duracomm.com

## PUBLIC SAFETY PS-MU Series



## ©ENTRI SERIES

With remote monitoring and control. The Centri Series PS-MU integrates our SiteCentri unit into the PS UPS system to provide real time remote monitoring and control of your system. In addition to the standard features of our PS-Series the MU adds the following features.

Given the critical nature of these systems we highly recommend this addition.

#### Features

- Alarm notifications by SNMP and email through Ethernet
  - Power supply fail alarm
  - AC fail alarm
  - Over temperature alarm
  - Battery low alarm
  - Low voltage disconnect alarm
- Remote Monitoring
  - Output Voltage and Current
  - Battery Voltage
  - Power rectifier Voltage
  - AC Mains Voltage
  - System Temperature
- Remote Control
  - Power rectifier on/off
  - Battery backup connect/disconnect
- Internally hosted webpage, plug-and-play, no additional software required
- Internal data storage via SD card and downloadable .CSV file

| DC UPS Sizing Chart              | Battery Capacity |           |            |            |            |  |  |
|----------------------------------|------------------|-----------|------------|------------|------------|--|--|
| Average Constant<br>Current Draw | 7Ah              | 14Ah      | 35Ah       | 50Ah       | 100Ah      |  |  |
| <1 Amps                          | ~6 hours         | ~12 hours | ~24 hours* | ~48 hours* | ~96 hours* |  |  |
| 1 to 2.5 Amps                    | ~3 hours         | ~6 hours  | ~12 hours  | ~24 hours* | ~48 hours* |  |  |
| 2.5 to 5 Amps                    | ~1 hour          | ~3 hours  | ~6 hours   | ~12 hours  | ~24 hours* |  |  |

\*4 hours w/ generator \*12 hours complies with NFPA \*24 hours complies with IFC \*\*Actual battery backup times may vary depending on the load, operating temperature, and the age of the batteries

| AC UPS Sizing Chart   | Battery Capacity |           |            |            |            |  |  |
|-----------------------|------------------|-----------|------------|------------|------------|--|--|
| Average Power<br>Draw | 7Ah              | 14Ah      | 35Ah       | 50Ah       | 100Ah      |  |  |
| <30 Watts             | ~6 hours         | ~12 hours | ~24 hours* | ~48 hours* | ~96 hours* |  |  |
| 30 to 70 Watts        | ~3 hours         | ~6 hours  | ~12 hours  | ~24 hours* | ~48 hours* |  |  |
| 70 to 100 Watts       | ~1 hour          | ~3 hours  | ~6 hours   | ~12 hours  | ~24 hours* |  |  |

\*4 hours w/ generator \*12 hours complies with NFPA \*24 hours complies with IFC \*\*Actual battery backup times may vary depending on the load, operating temperature, and the age of the batteries



\*\*NFPA® Certified consultant on staff







DC Output Models Only

## PUBLIC SAFETY PS-MU Series

#### Models, Specifications & Pricing

|                     | Model<br>Number       | Power<br>Supply<br>Amps | Output<br>Voltage<br>VAC | Output<br>Voltage<br>VDC | Battery<br>Amp<br>Hours |
|---------------------|-----------------------|-------------------------|--------------------------|--------------------------|-------------------------|
|                     | PS-4110-35MU          | 4                       | 110                      |                          | 35                      |
| AC Output<br>Models | PS-4110-50MU          | 4                       | 110                      |                          | 50                      |
|                     | PS-4110-100MU         | 4                       | 110                      |                          | 100                     |
|                     | UL 2524 Certified     | l for DC Output         | Models Only              |                          |                         |
|                     | PS-2012-35MU          | 20                      |                          | 14.4                     | 35                      |
|                     | PS-1024-35MU          | 10                      |                          | 28.8                     | 35                      |
|                     | P S - 5 4 8 - 3 5 M U | 5                       |                          | 57.6                     | 35                      |
|                     | PS-4012-35MU          | 40                      |                          | 14.4                     | 35                      |
|                     | PS-2024-35MU          | 20                      |                          | 28.8                     | 35                      |
|                     | PS-1048-35MU          | 10                      |                          | 57.6                     | 35                      |
|                     | PS-2012-50MU          | 20                      |                          | 14.4                     | 50                      |
|                     | PS-1024-50MU          | 10                      |                          | 28.8                     | 50                      |
| DC Output<br>Models | P S - 5 4 8 - 5 0 M U | 5                       |                          | 57.6                     | 50                      |
|                     | PS-4012-50MU          | 40                      |                          | 14.4                     | 50                      |
|                     | PS-2024-50MU          | 20                      |                          | 28.8                     | 50                      |
|                     | PS-1048-50MU          | 10                      |                          | 57.6                     | 50                      |
|                     | PS-2012-100MU         | 20                      |                          | 14.4                     | 100                     |
|                     | PS-1024-100MU         | 10                      |                          | 28.8                     | 100                     |
|                     | PS-4012-100MU         | 40                      |                          | 14.4                     | 100                     |
|                     | PS-2024-100MU         | 20                      |                          | 28.8                     | 100                     |

#### **DAL Series** NFPA Alarm Relay Unit

The DAL was designed to meet the demands of the NFPA<sup>®</sup> 72 & 1221 fire safety codes. It provides the necessary dry contact alarms for DC UPS systems for public safety BDA and DAS networks. The DAL add-on allows you to turn any UPS system into a NFPA<sup>®</sup> compliant battery backup.

### Features

•

- Form C, Dry contact alarm outputs
  - Low Battery- Preset for lead acid type batteries
  - Charger Fail, AC Fail
- Low Voltage Disconnect
- Diode Isolated battery terminals
- Push to test alarm function

#### Models, Specifications & Pricing

| Model<br>Number | Input<br>Voltage |
|-----------------|------------------|
| DAL-12          | 10-15            |
| DAL-24          | 22-30            |
| DAL-48          | 46-60            |

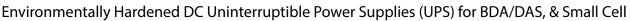
www.duracomm.com



BACK



## PUBLIC SAFETY EH Series



#### Features

.

.

- Indoor or outdoor Nema 4X enclosure with mounting brackets/flanges
  - Mean Well SDR or WDR Power Supply
    - 12, 24, or 48 VDC output
    - Up to 94% efficient
    - Built in active power factor correction
    - Built in DC OK relay
    - Output power: 120 watts (240 watts for EH-48-10N-14Ah model)
    - Full range AC input, single phase, 88 to 264VAC
- 7Ah and 14Ah standard battery configurations. Larger battery capacities available by special order. Consult the following table for estimated battery capacities.
- Sealed AGM Batteries
  - Extended life over flooded lead acid
  - Faster charging over flooded lead acid
  - No off-gassing
- Low Voltage Disconnect
  - Protects delicate electronics from under voltage damage
- Prevents batteries from over discharging, extending battery life
- AC and power supply fail form C dry contact alarm closures
- LED indication for DC out and AC fail
- Fused 5 place distribution block output
- AC input circuit breakers included



BACK



\*Front of EH-12-15N Shown 18" H x 16" W x 9" D



\*Front of EH-48-5N-MU-14Ah Shown

| Model<br>Number | Output<br>Current<br>(Amps) | Output<br>Voltage<br>VDC | Input Voltage<br>VAC | DC-OK | Internal<br>Battery |
|-----------------|-----------------------------|--------------------------|----------------------|-------|---------------------|
| EH-12-15N       | 14                          | 13.8                     | 90 to 264            | NO    | 12 Volts - 7 Ah     |
| EH-24-10N       | 10                          | 27.5                     | 90 to 264            | NO    | 24 Volts - 7 Ah     |
| EH-48-5N        | 5                           | 55.2                     | 90 to 264            | YES   | 48 Volts - 7 Ah     |
| EH-12-15N-14Ah  | 15                          | 13.8                     | 90 to 264            | NO    | 12 Volts - 14 Ah    |
| EH-24-10N-14Ah  | 10                          | 27.5                     | 90 to 264            | NO    | 24 Volts - 14 Ah    |
| EH-48-5N-14Ah   | 5                           | 55.2                     | 90 to 264            | NO    | 48 Volts - 14 Ah    |
| EH-48-10N-14Ah  | 10                          | 55.2                     | 90 to 264            | YES   | 48 Volts - 14 Ah    |

| DC UPS Sizing Chart              | Battery Capacity |           | AC UPS Sizing Chart   | Battery  | Capacity  |
|----------------------------------|------------------|-----------|-----------------------|----------|-----------|
| Average Constant<br>Current Draw | 7Ah              | 14Ah      | Average Power<br>Draw | 7Ah      | 14Ah      |
| <1 Amps                          | ~6 hours         | ~12 hours | <30 Watts             | ~6 hours | ~12 hours |
| 1 to 2.5 Amps                    | ~3 hours         | ~6 hours  | 30 to 70 Watts        | ~3 hours | ~6 hours  |
| 2.5 to 5 Amps                    | ~1 hour          | ~3 hours  | 70 to 100 Watts       | ~1 hour  | ~3 hours  |

## **PUBLIC SAFETY** ©ENTRI SERIES EH-MU Series

#### Environmentally Hardened DC Uninterruptible Power Supplies (UPS) for BDA/DAS, & Small Cell

The Centri Series EH-MU integrates our SiteCentri unit into the EH DC UPS system to provide real time remote monitoring and control of your system. In addition to the standard features of our EH-Series the MU adds the following features.

#### Features

- Alarm notifications by SNMP and email through Ethernet (Optional Form C dry contact output terminals)
  - Power supply fail alarm
  - AC fail alarm
  - Over temperature alarm
  - Battery low voltage disconnect alarm to MU
- Remote Monitoring
  - **Output Voltage and Current**
  - **Battery Voltage**
  - Power rectifier Voltage
  - AC Mains Voltage
  - System Temperature
- **Remote Control** 
  - Power rectifier on/off
  - Internally hosted webpage, plug-and-play, no additional software required
- Internal data storage via SD card and downloadable .CSV file





18" H x 16" W x 9" D

BACK



\*Front of EH-48-5N-MU-14Ah Shown

| Model<br>Number   | Output<br>Current<br>(Amps) | Output<br>Voltage<br>VDC | Input Voltage<br>VAC | DC-OK | Internal<br>Battery |
|-------------------|-----------------------------|--------------------------|----------------------|-------|---------------------|
| EH-12-15N-MU      | 14                          | 13.8                     | 90 to 264            | NO    | 12 Volts - 7 Ah     |
| EH-24-10N-MU      | 10                          | 27.5                     | 90 to 264            | NO    | 24 Volts - 7 Ah     |
| EH-48-5N-MU       | 5                           | 55.2                     | 90 to 264            | YES   | 48 Volts - 7 Ah     |
| EH-12-15N-MU-14Ah | 15                          | 13.8                     | 90 to 264            | NO    | 12 Volts - 14 Ah    |
| EH-24-10N-MU-14Ah | 10                          | 27.5                     | 90 to 264            | NO    | 24 Volts - 14 Ah    |
| EH-48-5N-MU-14Ah  | 5                           | 55.2                     | 90 to 264            | NO    | 48 Volts - 14 Ah    |
| EH-48-10N-MU-14Ah | 10                          | 55.2                     | 90 to 264            | YES   | 48 Volts - 14 Ah    |

| DC UPS Sizing Chart              | Battery Capacity |           | Battery Capacity      |          | AC UPS Sizing Chart | Battery ( | Capacity |
|----------------------------------|------------------|-----------|-----------------------|----------|---------------------|-----------|----------|
| Average Constant<br>Current Draw | 7Ah              | 14Ah      | Average Power<br>Draw | 7Ah      | 14Ah                |           |          |
| <1 Amps                          | ~6 hours         | ~12 hours | <30 Watts             | ~6 hours | ~12 hours           |           |          |
| 1 to 2.5 Amps                    | ~3 hours         | ~6 hours  | 30 to 70 Watts        | ~3 hours | ~6 hours            |           |          |
| 2.5 to 5 Amps                    | ~1 hour          | ~3 hours  | 70 to 100 Watts       | ~1 hour  | ~3 hours            |           |          |



## **PUBLIC SAFETY PSRM Series**

#### Rack Mount Power Supply with BMS & NFPA® 1221 Alarms

The PSRM-NFP Series are 750 Watt power supplies with an integrated Battery Management System and NFPA® 1221 compliant alarms. The AC to DC rectifier provides up to 750 Watts filtered DC output. Battery charging, AC fail battery revert, and Low Voltage Disconnect are provided by an integrated Battery Management System. Alarming is provided by NO/NC form C contacts on the rear panel and visual LED indicators on the front. Alarms include AC fail, charger fail, 70% battery discharge, and battery fail. The PSRM-NFP series is available in 12, 24, & 48 VDC output.

An ethernet/ web interface is included for monitoring and control of the power system and alarms (PSRM-NFPMU Series). Features

- Integrated smart charger and low voltage battery disconnect .
- Manual battery disconnect switch
- NFPA® 1221 compliant form C alarm outputs
- LED alarm indicators

#### Additional Features for MU Models

- Internet ready with standard ethernet connection
- Remote monitoring of voltage, current, temperature, and external alarm input
- Remote control of power supply, battery connection, and alarm outputs
- Configurable logging, alarms, email notifications, and SNMP traps
- Front panel smart display

#### Models, Specifications & Pricing

| Model<br>Number | Output<br>Current<br>(Amps) | Output<br>Voltage<br>VDC | Input<br>Voltage<br>VAC | Efficiency |
|-----------------|-----------------------------|--------------------------|-------------------------|------------|
| PSRM-5012NFP    | 50                          | 13.8                     | 90-264                  | 89%        |
| PSRM-2524NFP    | 25                          | 28                       | 90-264                  | 90.5%      |
| PSRM-1248NFP    | 12                          | 55                       | 90-264                  | 92%        |
| PSRM-5012NFPMU  | 50                          | 13.8                     | 90-264                  | 89%        |
| PSRM-2524NFPMU  | 25                          | 28                       | 90-264                  | 90.5%      |
| PSRM-1248NFPMU  | 12                          | 55                       | 90-264                  | 92%        |



PSRM-xxxxNFPMU 3.5" H x 19" W x 13" D

BACK





## **PSBC-1600NFP** Series

#### Battery Charger with NFPA® 1221 Compliant Alarms

The PSBC-1600NFP Series are 1600 Watt rack mount battery chargers with NFPA® compliant alarms. The Smart Charger provides up to 1600 Watts DC output in 3 stages for optimal battery performance. NFPA® 1221 compliant alarming is provided by NO/NC form C contacts on the rear panel and visual LED indicators on the front. Alarms include AC fail, charger fail, 70% battery discharge, and battery fail. The PSBC-1600NFP Series is available in 12,24, & 48V Output.

#### Features

- Active Power Factor Correction .
- 3-Stage 1600-Watt Smart Battery Charger
- Battery Under Voltage / Battery No Connection / Short Circuit / Over Voltage / Over Temperature Protection
- Form C Alarm Outputs for AC Fail, Charger Fail, 70% Battery Discharge, and Battery Fail



| Model<br>Number | Output<br>Voltage<br>VDC | Max<br>Charge<br>Current | Input<br>Voltage<br>VAC | Battery<br>Capacity<br>(Up to) |  |  |  |
|-----------------|--------------------------|--------------------------|-------------------------|--------------------------------|--|--|--|
| PSBC-160012NFP  | 13.8                     | 100 Amps                 | 90-264                  | 1000 Ah                        |  |  |  |
| PSBC-160024NFP  | 27.6                     | 55 Amps                  | 90-264                  | 550 Ah                         |  |  |  |
| PSBC-160048NFP  | 55.2                     | 27.5 Amps                | 90-264                  | 270 Ah                         |  |  |  |



## ©ENTRI SERIES Site Scout



#### Wireless Remote Monitoring and Control Unit

The new SITE SCOUT Remote Monitoring and Control Unit (RMCU) is a flexible product for remote site monitoring and control and Industrial Internet of Things (IIoT) applications. Applications: BDA/DAS & Small Cell Network, Communication Equipment Rack, and Portable Equipment Rack.

The SITE SCOUT provides one AC voltage sense input, two isolated DC voltage sense input, two general digital inputs, one AC or DC current sensor input, one temperature sensor input, and four relay outputs. All of these channels are visible on the home page with alarm status and through the Cloud Centri software, and all I/O channels are displayed with alarm status color.

#### Product

- DC-Powered Remote Monitoring and Control Unit for Remote Site Management and Industrial Internet of Things (IoT) Applications.
- Wireless Communication via Wi-Fi
- Graphing for Each Analog Input
- Touch screen interface
- Flexible mounting options
- Accessory Kit Supplied
- 3 Year Warranty

#### Hardware (Version 4.0)

- DC power input: 12 VDC (AC power supply provided)
- AC mains power monitoring 90~250 VAC
- DC power supply voltage sensor +/-60 VDC
- DC battery or N+1 power supply voltage sensor +/-60 VDC
- AC or DC load current sensor -100 to 100 Amps
- External temperature probe (LM35)
- 2 fully opto-isolated digital inputs for door alarms, status inputs, and DC-OK signals
- 4 relay outputs, NO/NC selectable by factory request
- 32-bit ARM cortex dual core processor
- I2C, SMbus, and PMbus header options available.



"Touch Screen Display"

DC-RMCU-2W 1.5" H x 6.5" W x 3.5" D

**Models & Pricing** 

Model Number

DC-RMCU-2W RM-DC-RMCU-2W



RM-DC-RMCU-2W 3.5" H x 19" W x 3.5" D

#### Communication

- TCP/IP via RJ-45, 10/100 Ethernet
- SNMP v1, 2, & 3 integration with MIB from DuraComm. com
- Wi-Fi 802.11 b/g/n (802.11n up to 150 Mbps)
- MQTT to Cloud Centri cloud server
- SMTP/POP3 email alerts
- PMbus input via I2C header
- Secure 128-bit encryption via TLS or SSL (customer must supply their own TLS encryption key)
- Data Logging via web server and internal SD card
- Alarm settings and Alarm Status Color
- Email alerts and scheduled status emails.
- User configurable alarm thresholds and delays with automatic or manual recovery.
- Manual and scheduled remote power cycling (on/off or momentary) of circuit breakers, repeaters, routers, power supplies, etc.
- Multiple user log-ons with administrator configurable permissions
- Manual or NTP Time Setting
- Log and Download Time stamped Readings and Alarms, stored on internal SD card and downloadable .CSV file
- Custom User Units and calibration for Linear Transducers
- Control Digital Outputs based on Analog Input Alarm.
- Optional Analog Input Averaging.
- Configure Analog and Digital Alarm Delay Duration (Holdoff) before triggering to Avoid Transient Alarms.
- Remote reboot
- User controlled remote software update over TCP/IP



### ©ENTRI SERIES **Site Graph** DC-RMCU-8G

The SiteGraph is the next generation of DuraComm's popular Site Centri remote monitoring and control units. It improves on our original design providing more inputs and outputs along with higher resolution and web-based data graphing. The Site Graph adds the Industrial Internet of Things(IIoT) functionality to existing systems and integrates with monitoring software through a SNMP.

#### Features

- . Graphing of data for each input
- HTTPS self-generated web page.
- User customizable inputs and outputs
- Email alerts and scheduled status emails
- User configurable alarm thresholds and delays with auto or manual recovery
- Alarms can be user configured to control the digital outputs for automatic control
- Remote control (on/off) of circuit breakers, repeaters, routers, power supplies, relays etc.
- Wide DC power input from 9 to 60 VDC
- Flexible mounting: slim 1RU rack (RM-DC-RMCU-8G) or DIN mount (DC-RMCU-8G)
- 4 Fully Isolated AC or DC voltage inputs (24-bit ADC): DC range +/- 60 VDC, or +/-2 VDC. AC range 24 to 250 VRMS AC. AC or DC Jumper, and Range Jumper are set at factory
- 4 Fully Isolated DC only voltage inputs (24-bit ADC): DC range +/- 60 VDC or +/-2 VDC. Range Jumper set at factory.
- Standard Analog Input Configuration: (Custom Factory Configurations Available) CH1 - CH2: AC Voltage, 24 to 250 VRMS
  - CH 3: DC +/- 2VDC range, factory calibrated for DC current using external. 100A, 50mv shunt – (purchase shunt separately)
  - Ch4 Ch8: DC Voltage +/- 60 VDC



**DuraComm**® SITE GRAPH

**Rack Mount Option** 



- Analog Input channels 1 thru 8 are configurable for any linear DC voltage-output sensor (within measurement range). For example: Pressure, FWD Power, REV Power, etc - (not included)
- 4 voltage outputs, 0 to 10VDC. 12-bit DAC
- 1 internal temperature and humidity sensor
- 1 external temperature probe
  - User selectable Fahrenheit or Celsius scales
  - Additional temperature sensors can be added. Additional sensors must be purchased separately and installed/calibrated at the factory.
- 10 fully opto-isolated digital inputs for door alarms, status inputs, DC-ok signals and more.
- 4 Form "C" relay dry contact outputs (Digital Outputs 1 to 4)
- 4 fully isolated open-drain digital outputs (60 VDC Max) Digital Outputs 5to 8
- TCP/IP communication through a standard RJ-45, ethernet
- SNMP v1, v2, & v3 integration with MIB from DuraComm.com
- SMTP/POP3 email alerts
- User controlled remote software update over TCP/IP
- Time-Stamped Data logging, continuous or scheduled, stored on internal SD card. Downloadable .CSV file
- Password protected configuration and control web pages with two levels of user permissions
- Easy to use screw terminal block
- UL 60950-1 Recognized

#### Models & Pricing

| Model<br>Number |
|-----------------|
| DC-RMCU-8G      |
| RM-DC-RMCU-8G   |
|                 |



## ©ENTRI SERIES Site Centri



#### Remote Monitoring & Contorl

The Site Centri has become one of DuraComm's most popular products since it's debut back in 2014. The improved 2018 model features several improvements as we continue to respond to the needs of our customers. Our ©entri series allows you to monitor, log, and control your equipment from anywhere with a computer or smartphone through a standard web page. The Site ©entri has 6 isolated inputs analog inputs, 4 isolated digital inputs, and 4 isolated digital outputs.

#### Features

- HTTP self-generated web pages
- User customizable inputs and outputs
- Email alerts and scheduled status emails
- User configurable alarm thresholds and delays with auto or manual recovery
- Alarms can be user configured to control the digital outputs for automatic control.
- Remote power cycling (ON/OFF) of automatic reset of circuit breakers, repeaters, routers, power supplies, etc.
- Flexible mounting: Rack (RM-DC-RMCU1) or DIN mount (DC-RMCU1)
- Wide power input range 9 to 60 VDC
- 6 Fully Isolated DC voltage inputs: +/- 60 VDC range or +/- 2 VDC range at +/- 2% set at factory
- Standard Voltage Input Configuration:
- CH1: +/2 VDC Range, factory calibrated for external 100 A, 50mv shunt (purchase separately)
- 1 AC voltage Sensor

#### • 24 to 250 VAC range

- 4 digital inputs for alarms, contact closures, and digital sensors
   0 to 5 VDC input logic standard.
- 4 digital outputs for alarms, contact closures, and digital sensors
  - Open-drain output logic. 60VDC max
  - Digital outputs can be configured to "auto-reset" (pulse mode)
- 1 external temperature sensor with user selectable Fahrenheit or Celsius scales
   Up to 5 additional temperature sensors can be added. Each sensor uses 1 of the DC voltage inputs. Additional sensors must be purchased separately and installed/calibrated at the factory.
- TCP/IP communication through a standard RJ-45, ethernet
- SNMP v1, v2, & v3 support of traps, gets and sets with MIB file from Duracomm.com
- SMTP/POP3 email alerts
- Data logging, time stamped, continuous logging, stored on internal SD card and downloadable .CSV file
- Password protected web page for setup and control
- Easy to use screw terminal blocks
- UL 60950-1 Recognized



Weight - 3.25 lbs 8" H x 3" W x 5" D



#### **Models & Pricing**

| Model<br>Number |
|-----------------|
| DC-RMCU1        |
| RM-DC-RMCU1     |

#### **Rack Mount Option**



Weight - 4.5 lbs 3.5" H x 19" W x 6" D

## DESKTOP POWER SUPPLY LPX Series

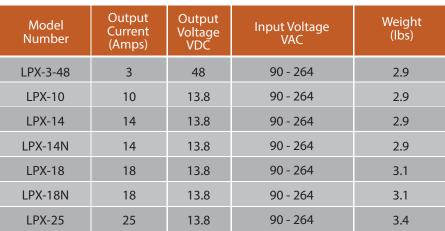


The LPX Series is the next generation of DuraComm's popular and reliable LP desktop power supply. We enhanced the electronic filtering and noise shielding, added auto ranging AC input, and adjustable DC output, all while maintaining the rugged 7 inch standard design. The improved efficiency meets DoE level VI green energy standards.

#### Features

- Universal AC input full range: 90~264 VAC
- Filtered and regulated with built in active PFC function
- Fanless design, cooling by free air convection
- 125% peak load capability
- RoHS Compliant
- Adjustable Output Voltage 11.5 ~ 15VDC
- Protections: Short Circuit, Overload, OverVoltage, Overheat
- Meets Level VI Efficiency Standards
- Compatible with all LPH Hoods
- UL/CUL/CE Listed
- - N models includes a Motorola SAE connector
- Complies with ELSA 2007/DoE, NRCan, and EU ErP

#### Models, Specifications & Pricing



ROHS W REFERENCE 1.75" H x 7" W x 7.62" D

BACK

## DESKTOP POWER SUPPLY LP-18BC

#### LP-18 with built in battery charger AC input Voltage 115 or 230VAC Switch selectable

#### Features

- Battery Backup Charging Circuit / LVD provide protective isolation and seamless transfer to battery when AC power is lost.
- Automatically provides float charge, battery maintenance when AC
  power is restored
- Protections: short circuit / overload / over voltage / overheat
- Compatible with all LPH radio hoods and the RM-Kit rack mount bracket





Weight - 3.5 lbs
 US 1.97" H x 7.09" W x 8.54" D

BACK

#### Models, Specifications & Pricing

| Model<br>Number | Output<br>Current<br>(Amps) | Output<br>Voltage<br>VDC | Input Voltage<br>VAC | Charging<br>Output<br>VDC | Charging<br>Current<br>Amps | Internal<br>Battery | Weight<br>(lbs) |
|-----------------|-----------------------------|--------------------------|----------------------|---------------------------|-----------------------------|---------------------|-----------------|
| LP-18BC         | 13.5<br>(15A- No Batt)      | Ch1=13.8<br>Ch2=13.6     | 115 or 230           | 13.6                      | 1.5                         | N/A                 | 3.5             |

## EH-30

#### RF shielded power supply with built in battery charger for high noise environments

#### Features

- Autoranging AC input full range (90 to 264 VAC / 127 to 370 VDC)
- RF Shielded high noise immunity
- Very low output ripple, 25 mVp-p
- Working temperature range: -30 to + 60 °C
- Integrated Battery Charger and Isolation
- Built-in parallel capability for load-share applications
- Protections: short circuit / overload / over voltage / overheat with auto recovery
- Compatible with all LPH radio hoods and the RM-Kit rack mount bracket



Weight - 4.5 lbs 2.875" H x 7" W x 8.25" D CPUS



#### Models, Specifications & Pricing

| Model<br>Number | Output<br>Current<br>(Amps) | Output<br>Voltage<br>VDC | Input Voltage<br>VAC | Charging<br>Output<br>VDC | Charging<br>Current<br>Amps | Internal<br>Battery | Weight<br>(lbs) |
|-----------------|-----------------------------|--------------------------|----------------------|---------------------------|-----------------------------|---------------------|-----------------|
| EH-30           | 30                          | 13.8                     | 90- 264              | 13.4                      | 0.5                         | N/A                 | 4.5             |

2 www.duracomm.com

## **DESKTOP POWER SUPPLY**

BACK

## **LPHP Series**

#### High Power Desktop Power Supply

#### Features

- Adjustable DC output voltage •
- Input Voltage 90-264 VAC, 47-63 Hz, or 120-370 VDC, Automatic
- Includes in-rush current limiting
- Protections: short circuit / overload / overheat
- Fan Cooling
- Heavy Duty Post Output Connectors
- NOTES:
- Centri Series MU- remote monitoring and control option available
- Compatible with all LPH radio hoods

#### Models, Specifications & Pricing

| Model<br>Number | Output<br>Current<br>(Amps) | Output<br>Voltage<br>VDC | Input Voltage<br>VAC | Weight<br>(lbs) |
|-----------------|-----------------------------|--------------------------|----------------------|-----------------|
| LPHP-4012       | 40                          | 13.8                     | 90 - 264             | 7               |
| LPHP-2024       | 20                          | 27.5                     | 90 - 264             | 7               |
| LPHP-1048       | 10                          | 48.0                     | 90 - 264             | 7               |
| LPHP-4012-BC    | 40                          | 13.8                     | 90 - 264             | 8               |



#### **LPB** Series Desktop Power Supply with Intergrated Backup Battery and Charger

#### Features

- Universal AC input 88~264 VAC •
- Short Circuit /Overload/Over Temperature Protections
- Built-in EMI filter
- Front panel DC output indicator (LPB-12 & LPB-15)
- Front panel indicator for AC fail (LPB-12H)
- Front panel power LED, DC voltage and battery level indicator (LPB-12M)
- Two front panel USB type A charger outputs, 2 Amps each (LPB-12M)
- Internal battery automatically recharges when AC power is restored
- Compatible with all LPH Hoods for custom mobile radio mounting



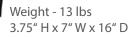
B-12V-7A



## Weight - 7.75 lbs 3.75" H x 7" W x 10" D

#### LPB-12H & LPB-24

LPB-12 & LPB-15



LPB-12M

| /               |                                     |                          |                      |                           |                             |                     |                 |
|-----------------|-------------------------------------|--------------------------|----------------------|---------------------------|-----------------------------|---------------------|-----------------|
| Model<br>Number | Output<br>Current<br>(Amps)         | Output<br>Voltage<br>VDC | Input Voltage<br>VAC | Charging<br>Output<br>VDC | Charging<br>Current<br>Amps | Internal<br>Battery | Weight<br>(lbs) |
| LPB-12          | 7                                   | 13.8                     | 100-260              | 13.8                      | 1.5                         | 7 Ah                | 7.75            |
| LPB-12M         | 7                                   | 13.8                     | 100-260              | 13.8                      | 1.5                         | 7 Ah                | 7.75            |
| LPB-15          | 12                                  | 13.8                     | 90-264               | 13.8                      | 1.5                         | 7 Ah                | 7.75            |
| LPB-12H         | 12                                  | 13.8                     | 100-260              | 13.8                      | 1.5                         | 12 Ah               | 13              |
| LPB-24          | 7                                   | 27.5                     | 90-264               | 27.5                      | 1.5                         | 7 Ah                | 13              |
| B-12V-7A        | -12V-7A Battery for LPB-12 & LPB-15 |                          | N/A                  | 12                        | N/A                         | 7 Ah                | 5.4             |
| B-6V-12A        | Battery for I                       | _PB-12H                  | N/A                  | 12                        | N/A                         | 12 Ah               | 4.38            |



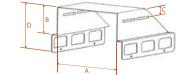
## **DESKTOP POWER SUPPLY** LOW PROFILE HOOD



#### Radio Hoods for Desktop

DuraComm's desk top hoods are designed to provide radio mounting to any of our desk top power supplies. These covers are customized to fit various radio models. If you do not see the radio model you are looking for, please contact us at sales@duracomm.com or give us a call.

| Radio   | Low Profile Hood |
|---|------------------|
| Midland   |                  |
| ML 3215/3245  | LPH-MOT/CDM      |
| MO-1008/4008, MO-1016/4016  | LPH-KEN-81       |
| Motorola Radio Models   |                  |
| SM-50, SM-120   | LPH-MOT/S        |
| GM-300, M-120, M-130, ASTRO XTL 5000 Mid Power  | LPH-MOT/L        |
| APX-6500, APX-7500, APX-8500 Mid Power with 05 Control Head   | LPH-MOT/L        |
| XPR 4350/4550, XPR 4380/4580, XPR 5350/5550, XPR 5350e/5550e, XPR 5380e/5580e                                     | LPH-MOT/CDM      |
| CDM750, CDM1250, CDM1550  | LPH-MOT/CDM      |
| CM200/300, CM200d/300d, PM400, XPR 2500   | LPH-MOT-PM/VTX   |
| Kenwood Radio Models  |                  |
| TK 705/805, TK 760/860, TK 762/862, TK 780/880, TK 840/940/941, TK 980/981  | LPH-KEN/S        |
| NX 5700/5800/5900, TK 5730/5830/5930, VM5000  | LPH-KEN/M        |
| TK 630/730/830/930, TK 690/790/890, TK 931HD, TK 5710/5810, TK 7150/8150  | LPH-KEN/L        |
| TK 5720/5820, TK6110, TK 7102/8102, TK 7120, TK 7160/8160, TK 7180/8180, TK 7302/8302, TK 7360/8360, TK D740/D840 | LPH-KEN-81       |
| NX 700/800, NX 720/820, NX 740/840, NX 900/901, NX 920, NX 3720/3820  | LPH-KEN-81       |
| Hytera  |                  |
| MD782i  | LPH-HYT/L        |
| Vertex  |                  |
| EVX-5300/5400, VX-2100/2200, VX-4100/4200, VX-4500/4600, VX-7200  | LPH-MOT-PM/VTX   |
| ICOM  | ĺ                |
| A110, F121/221, F1010/2010, F1610/2610, F5011/6011, F5021/6021, F5121/6121, F5220/6220                            | LPH-ICOM/221S    |
| A120, F5016/6016, F5630/6360  | LPH-KEN-81       |
| F310/410, F320/420, F510/610, F520/620, F521/621  | LPH-KEN/S        |
| Tekk  |                  |
| M-5000  | LPH-ICOM/221S    |





Left : Motorola XPR 5550 w/LPH-MOT/CDM Right: Motorola XPR 2500 w/LPH-MOT-PM/VTX

| Models, Speci   | Models, Specifications & Pricing |          |         |       |            | own is for descriptiv<br>esign will vary based |         |        |
|-----------------|----------------------------------|----------|---------|-------|------------|--|---------|--------|
| Model<br>Number | A                                | A        | В       | В     | С          | с  | D       | D      |
| LPH-HYT/L       | 6 13/16″                         | 173 mm   | 2 1/2″  | 64 mm | (2) 1 3/8″ | (2) 35 mm                                      | 4 1/4"  | 108 mm |
| LPH-ICOM 221S   | 5 7/8″                           | 149.2 mm | 2 5/8″  | 67 mm | (2) 3/4″   | (2) 19 mm                                      | 4 5/8″  | 117 mm |
| LPH-KEN/S       | 5 5/8″                           | 142.8 mm | 1 5/8″  | 41 mm | (2) 3/4″   | (2) 19 mm                                      | 3 5/8″  | 92 mm  |
| LPH-KEN/M       | 6 3/4″                           | 171.4 mm | 2 1/2″  | 64 mm | (2) 1 1/4" | (2) 32 mm                                      | 4 1/4″  | 108 mm |
| LPH-KEN/L       | 7 1/16″                          | 179.3 mm | 2 1/2″  | 64 mm | (3) 1 1/4" | (3) 32 mm                                      | 4 1/4″  | 108 mm |
| LPH-KEN-81      | 6 5/16″                          | 160.3 mm | 2 5/8″  | 67 mm | (2) 1″     | (2) 25 mm                                      | 4 1/2″  | 114 mm |
| LPH-MOT/S       | 6 5/8″                           | 168.2 mm | 2 1/4″  | 57 mm | (1) 1 1/8″ | (1) 29 mm                                      | 4″      | 102 mm |
| LPH-MOT/L       | 7 1/16″                          | 179.3 mm | 2 3/16″ | 56 mm | (1) 1″     | (1) 25 mm                                      | 4″      | 102 mm |
| LPH-MOT/CDM     | 6 5/8″                           | 168.2 mm | 2 1/4″  | 57 mm | (1) 1″     | (1) 25 mm                                      | 4 1/8″  | 105 mm |
| LPH-MOT-PM/VTX  | 6 5/8″                           | 168.2 mm | 2 1/2″  | 64 mm | (2) 1 1/8" | (2) 29 mm                                      | 4 5/16" | 110 mm |

## DESKTOP POWER SYSTEM RM-Kit & RM-Shelf



#### Additional Mounting Options

The RM-Kit is a 19" rack mount solution that is compatible with all DuraComm LP, EH, and LPX series power supplies as well as the Mean Well ENP power supplies and ENC battery chargers. The holes are a standard DIN radio size for side-by-side mounting. A second shelf can be added with a knock out that can be easily removed. DuraComm LP, LPX, and EH series power supplies provide 12 volt power from 10 to 30 amps while the Mean Well ENP & ENC series provide 12, 24, or 48 volts in 120, 180, 240, and 360 watt capacities. The units slide in easily and securely with the included screws. The second shelf can also be used to hold a battery for the battery charger and/or a DB-5 distribution panel for power delivery and fusing.

#### Features

- Economical and flexible mounting solution for DuraComm's desktop modules
- Heavy Gauge Steel; will not bend or deform
- Precision mounting slots for securing LP, LPX, EH, ENP, and ENC power supplies and chargers
- DIN sized knock out for radio mounting and adding a second shelf
- Scratch and scuff resistant black powder coat

**RM-Shelf** 

RoHS compliant



3.0" H x 8.3215" W x 7.25" D



RM-Kit (Front Panel +1RM-Shelf)

3.5" H x 19" W x 7.25" D

#### **Example Configurations:**



Power Supply & Battery Charger

#### Models, Specifications & Pricing

| Model<br>Number | Weight<br>(lbs) |
|-----------------|-----------------|
| RM-Kit          | 2               |
| RM-Shelf        | 1               |



#### Power Supply & Radio

## RACK MOUNT POWER SYSTEMS ©ENTRI SERIES HE1U-MU Series

#### High Efficiency 1 RU Power Supply with Remote Monitoring & Control

The ©entri Series HE1U power supplies now fully integrate our Site ©entri remote monitoring and control unit adding internal relay protections for a more reliable system. The units feature a new front panel display that allows for on-site adjustment and monitoring. Internally, all models have relay protections on all inputs and outputs with programmable auto-reset, SNMP monitoring, and email notifications.

#### Features - Basic Version

- 12, 24, and 48 volt models
- High efficiency: up to 93%
- High power density: up to 750 watts
- Low profile: 1 RU
- User programmable relay protections: short circuit / overload / over voltage / overheat
- User programmable disconnects, reconnects, and resets
- Built in active power factor correction
- Alarm notifications by SNMP and email through Ethernet (Optional Form C dry contact output terminals)
- Power supply fail notification with automatic and remote reset
- AC fail notification with automatic and remote reset
- Over temperature notification with automatic and remote reset
- Battery low and low voltage disconnect notification with automatic and remote reset
- Remote Monitoring
- Output voltage and current
- Battery voltage, if present
- AC mains voltage
- System Temperature
- Battery backup connect/disconnect if present
- Internally hosted webpage, plug-and-play, no additional software required
- SNMP v1, v2, and v3 integration and monitoring over IP
- Internal data storage via SD card and downloadable .CSV file
- BBLVD model features diode isolated battery inputs with a low voltage disconnect relay

#### Features - Optional Versions

- Intenal Battery and Charger Option Available: HE1U-\_\_\_-BMS
- Remote Monitoring Option available: HE1U-\_\_\_\_-BMS-MU

#### Models, Specifications & Pricing

#### 300 WATT - Full Version

| Number           |    | Output<br>Voltage<br>VDC |            | DC-<br>OK | Battery<br>Disconnect<br>Switch |     |           | Disconnect/<br>Reconnect<br>VDC |
|------------------|----|--------------------------|------------|-----------|---------------------------------|-----|-----------|---------------------------------|
| HE1U-2012-BMS-MU | 20 | 13.8                     | 110 or 220 | YES       | YES                             | 7.2 | 60-120 Ah | 10.4 / 12.5                     |
| HE1U-1024-BMS-MU | 10 | 27.5                     | 110 or 220 | YES       | YES                             | 4.3 | 30-60 Ah  | 21.5 / 25.5                     |
| HE1U-548-BMS-MU  | 5  | 56                       | 110 or 220 | YES       | YES                             | 2.2 | 15-30 Ah  | 42.0 / 50.0                     |

#### 750 WATT - Full Version

|                  |    | Output<br>Voltage<br>VDC |            | DC-<br>OK | Battery<br>Disconnect<br>Switch | Charging<br>Current<br>Amps |           | Disconnect/<br>Reconnect<br>VDC |
|------------------|----|--------------------------|------------|-----------|---------------------------------|-----------------------------|-----------|---------------------------------|
| HE1U-5012-BMS-MU | 50 | 13.8                     | 110 or 220 | YES       | YES                             | 7.2                         | 60-120 Ah | 10.4 / 12.5                     |
| HE1U-2524-BMS-MU | 25 | 27.5                     | 110 or 220 | YES       | YES                             | 4.3                         | 30-60 Ah  | 21.5 / 25.5                     |
| HE1U-1248-BMS-MU | 12 | 56                       | 110 or 220 | YES       | YES                             | 2.2                         | 15-30 Ah  | 42.0 / 50.0                     |

\*Intended to be used with separate external battery chatger to support large AH battery banks. Battery Charging based on external battery charger.



Weight- 8.4 lbs

.....







## RACK MOUNT POWER SYSTEMS HE1U Series

#### High Efficiency Low Profile Power Supplies

MU-Integrated Remote Monitoring & Control available The high efficiency HE1U series DC power supply is designed to provide maximum power in a small package. These high power density units are only 1RU high and 9.5" deep, yet are able to provide up to 1500 watts from a single AC power outlet. Built into our sturdy chassis with ¼ inch output studs and a terminal strip for DC-OK and internal power supply remote On/Off control.

#### Features - Basic Version

- High efficiency up to 93%
- Heavy duty <sup>1</sup>/<sub>4</sub> inch output studs, IP covers available separately (Part Number)
- Universal AC input: 90 to 264VAC table here
- Protections: short circuit / overload / over voltage / overheat
- High Power 1500 watt Models See below (on chart) offered in 300W, 750W, 1500W
- N+1 and 1+1 redundant models available (see Redundant Power Systems Section)
- External Battery and Charger Option Available: HE1U-\_\_\_--BBLVD
- Remote Monitoring Option available: HE1U-\_\_\_\_-MU, HE1U-\_\_\_\_-BBLVD-MU
- BBLVD- diode isolated battery backup terminals with low voltage disconnect for use with an external battery charger. The LVD disconnects the battery at an adjustable voltage to eliminate battery damage due to over discharging.
   Protects equipment that is sensitive to low voltage during battery operation. Manual battery disconnect switch included.
- Trickle charger substitution for smart charger available upon request

#### Features - Optional Versions

- Intenal Battery and Charger Option Available: HE1U-\_\_\_\_-BMS
- Remote Monitoring Option available: HE1U-\_\_\_-BMS-MU





\* Front and Rear of basic version shown 1.75" H x 19" W x 9.5" D





Front and Rear of BBLVD, BMS version shown



# RACK MOUNT POWER SYSTEMS BACK

**HE1U Series** 

High Efficiency Low Profile Power Supplies

#### Models, Specifications & Pricing

#### **300 WATT**

| Model<br>Number |    | Output<br>Voltage<br>VDC |            | Weight<br>(lbs) | DC-<br>OK | Battery<br>Disconnect<br>Switch |     | Suggested<br>Battery<br>Capacity | Disconnect/<br>Reconnect<br>VDC |
|-----------------|----|--------------------------|------------|-----------------|-----------|---------------------------------|-----|----------------------------------|---------------------------------|
| HE1U-2012       | 20 | 13.8                     | 90-264     | 8.0             | YES       | NO                              | N/A | N/A                              | N/A                             |
| HE1U-1024       | 10 | 27.5                     | 90-264     | 8.0             | YES       | NO                              | N/A | N/A                              | N/A                             |
| HE1U-548        | 5  | 56                       | 90-264     | 8.0             | YES       | NO                              | N/A | N/A                              | N/A                             |
| HE1U-2012-BMS   | 20 | 13.8                     | 110 or 220 | 8.0             | YES       | YES                             | 7.2 | 60-120 Ah                        | 10.4 / 12.5                     |
| HE1U-1024-BMS   | 10 | 27.5                     | 110 or 220 | 8.0             | YES       | YES                             | 4.3 | 30-60 Ah                         | 21.5 / 25.5                     |
| HE1U-548-BMS    | 5  | 56                       | 110 or 220 | 8.0             | YES       | YES                             | 2.2 | 15-30 Ah                         | 42.0 / 50.0                     |

#### 750 WATT - Slim Version

| Model<br>Number | Output<br>Current<br>(Amps) | Output<br>Voltage<br>VDC |            | Weight<br>(lbs) | DC-<br>OK | Battery<br>Disconnect<br>Switch | Charging<br>Current<br>Amps | Suggested<br>Battery<br>Capacity | Disconnect/<br>Reconnect<br>VDC |
|-----------------|-----------------------------|--------------------------|------------|-----------------|-----------|---------------------------------|-----------------------------|----------------------------------|---------------------------------|
| HE1U-5012       | 50                          | 13.8                     | 90-264     | 8.0             | YES       | NO                              | N/A                         | N/A                              | N/A                             |
| HE1U-2524       | 25                          | 27.5                     | 90-264     | 8.0             | YES       | NO                              | N/A                         | N/A                              | N/A                             |
| HE1U-1248       | 12                          | 56                       | 90-264     | 8.0             | YES       | NO                              | N/A                         | N/A                              | N/A                             |
| HE1U-5012-BMS   | 50                          | 13.8                     | 110 or 220 | 8.0             | YES       | YES                             | 7.2                         | 60-120 Ah                        | 10.4 / 12.5                     |
| HE1U-2524-BMS   | 25                          | 27.5                     | 110 or 220 | 8.0             | YES       | YES                             | 4.3                         | 30-60 Ah                         | 21.5 / 25.5                     |
| HE1U-1248-BMS   | 12                          | 56                       | 110 or 220 | 8.0             | YES       | YES                             | 2.2                         | 15-30 Ah                         | 42.0 / 50.0                     |

#### 1500 WATT - Slim Version

| Model<br>Number   | Output<br>Current<br>(Amps) | Output<br>Voltage<br>VDC | Input<br>Voltage<br>VAC | Weight<br>(lbs) | DC-<br>OK | Battery<br>Disconnect<br>Switch | Charging<br>Current<br>Amps | Suggested<br>Battery<br>Capacity | Disconnect/<br>Reconnect<br>VDC |
|-------------------|-----------------------------|--------------------------|-------------------------|-----------------|-----------|---------------------------------|-----------------------------|----------------------------------|---------------------------------|
| HE1U-10012        | 100                         | 13.8                     | 90-264                  | 12.0            | YES       | NO                              | N/A                         | N/A                              | N/A                             |
| HE1U-5024         | 50                          | 27.5                     | 90-264                  | 12.0            | YES       | NO                              | N/A                         | N/A                              | N/A                             |
| HE1U-2548         | 25                          | 56                       | 90-264                  | 12.0            | YES       | NO                              | N/A                         | N/A                              | N/A                             |
| HE1U-10012-BBLVD* | 100                         | 13.8                     | 110 or 220              | 12.0            | YES       | YES                             | N/A                         | 60-120 Ah                        | 10.4 / 12.5                     |
| HE1U-5024-BBLVD*  | 50                          | 27.5                     | 110 or 220              | 12.0            | YES       | YES                             | N/A                         | 30-60 Ah                         | 21.5 / 25.5                     |
| HE1U-2548-BBLVD*  | 25                          | 56                       | 110 or 220              | 12.0            | YES       | YES                             | N/A                         | 15-30 Ah                         | 42.0 / 50.0                     |

\*BBLVD Version intended to be used with separate external battery chatger to support large AH battery banks. Battery Charging based on external battery charger.



## RACK MOUNT POWER SYSTEMS RLP Series

#### **Rack Mount Power Supplies**

#### MU-Integrated Features

Remote Monitoring & Control available

- \*Battery charger is switch selectable 110/220 AC input
- Analog meter on the front of the unit shows unit voltage or amperage, switch selectable
  - Inrush current limiting
- Protections: short circuit / overload / over voltage / overheat
- Optional TTL remote control and DC-OK terminals
- N+1 and 1+1 redundant models available (see Redundant Power Systems Section)
- Heavy duty 1/4 inch output studs, IP covers available separately (Part Number)
- Dimensions are 3.5" H x 19" W x 13" D
- Modular design, factory Installed options available- BB, BBLVD, BBSCLVD, and UPS can be added to any of these versions;
  - BB- diode isolated battery backup terminals for seamless battery backup
  - BBLVD- diode isolated battery backup terminals with low voltage disconnect for use with an external battery charger.
     The LVD disconnects the battery at an adjustable voltage to eliminate battery damage due to over discharging.
     Protects equipment that is sensitive to low voltage during battery operation. Manual battery disconnect switch included.
  - BBSCLVD- internal 120 watt 3 stage smart charger with dual diode isolation, backup battery terminals, and low voltage disconnect. Smart charging monitors batteries for optimal charging and maintenance, extending battery life.
  - MU An ethernet/web interface is included for monitoring of the power system and batteries.



3.5" H x 19" W x 13" D (Model RLP-4012BBSCLVD Shown)



| Model<br>Number    | Output<br>Current<br>(Amps) | Output<br>Voltage<br>VDC | Input<br>Voltage<br>VAC | Panel<br>Height | Weight<br>(lbs) | N+1 | RC &<br>DC OK | Suggested<br>Battery<br>Capacity |
|--------------------|-----------------------------|--------------------------|-------------------------|-----------------|-----------------|-----|---------------|----------------------------------|
| RLP-8012           | 80                          | 12-15                    | 100-260                 | 3.5″            | 21              | YES | NO            | N/A                              |
| RLP-8012BBSCLVD    | 80                          | 14                       | 110 or 220              | 3.5″            | 22              | YES | NO            | 60-120 Ah                        |
| RLP-8012BBSCLVD-MU | 80                          | 14                       | 110 or 220              | 3.5″            | 22              | YES | NO            | 60-120 Ah                        |
| RLP-4012           | 40                          | 12-15                    | 100-260                 | 3.5″            | 15              | NO  | YES           | N/A                              |
| RLP-4012BBSCLD     | 40                          | 14                       | 110 or 220              | 3.5″            | 16              | NO  | YES           | 60-120 Ah                        |
| RLP-4012BBSCLD-MU  | 40                          | 14                       | 110 or 220              | 3.5″            | 16              | NO  | YES           | 60-120 Ah                        |
| RLP-4024           | 40                          | 22-29                    | 100-260                 | 3.5″            | 21              | YES | NO            | N/A                              |
| RLP-4024BBSCLVD    | 40                          | 28                       | 110 or 220              | 3.5″            | 22              | YES | NO            | 30-60 Ah                         |
| RLP-4024BBSCLVD-MU | 40                          | 28                       | 110 or 220              | 3.5″            | 22              | YES | NO            | 30-60 Ah                         |
| RLP-2024           | 20                          | 22-29                    | 100-260                 | 3.5″            | 15              | NO  | YES           | N/A                              |
| RLP-2024BBSCLVD    | 20                          | 28                       | 110 or 220              | 3.5″            | 16              | NO  | YES           | 30-60 Ah                         |
| RLP-2024BBSCLVD-MU | 20                          | 28                       | 110 or 220              | 3.5″            | 16              | NO  | YES           | 30-60 Ah                         |
| RLP-2048           | 20                          | 46-56                    | 100-260                 | 3.5″            | 21              | YES | NO            | N/A                              |
| RLP-2048BBSCLVD    | 20                          | 56                       | 110 or 220              | 3.5″            | 22              | YES | NO            | 15-30 Ah                         |
| RLP-2048BBSCLVD-MU | 20                          | 56                       | 110 or 220              | 3.5″            | 22              | YES | NO            | 15-30 Ah                         |
| RLP-1048           | 10                          | 46-56                    | 100-260                 | 3.5″            | 15              | NO  | YES           | N/A                              |
| RLP-1048BBSCLVD    | 10                          | 56                       | 110 or 220              | 3.5″            | 16              | NO  | YES           | 15-30 Ah                         |
| RLP-1048BBSCLVD-MU | 10                          | 56                       | 110 or 220              | 3.5″            | 16              | NO  | YES           | 15-30 Ah                         |



## RACK MOUNT POWER SYSTEMS RLP-UPS Series

**Rack Mount Power Supplies** 

MU-Integrated Remote Monitoring & Control available



## Features

- \*Battery charger is switch selectable 110/220 AC input
  - UPS- models integrate the smart charger, dual diode isolation, battery terminals, and low voltage disconnect with a compact internal AGM battery. For use with an external generator system to provide a seamless transition. Additional external batteries can still be added.

#### Models, Specifications & Pricing

| Model<br>Number | Output<br>Current<br>(Amps) | Output<br>Voltage<br>VDC | lnput<br>Voltage<br>VAC | Internal<br>Battery<br>Size | N+1 | RC &<br>DC OK | Suggested<br>Battery<br>Capacity |
|-----------------|-----------------------------|--------------------------|-------------------------|-----------------------------|-----|---------------|----------------------------------|
| RLP-1048-UPS    | 10                          | 56                       | 110 or 220              | 3Ah                         | NO  | YES           | 15-30 Ah                         |
| RLP-2024-UPS    | 20                          | 22-29                    | 110 or 220              | 9Ah                         | NO  | YES           | 30-60Ah                          |
| RLP-4012-UPS    | 40                          | 12-15                    | 110 or 220              | 9Ah                         | NO  | YES           | 60-120Ah                         |

## **RLP 3RU Series**

#### Features

High Power 48 VDC output power supply for 220 VAC ONLY





#### 2.4 kW HEAVY DUTY RACK MOUNT POWER SUPPLY

| Model<br>Number | Output<br>Current<br>(Amps) | Output<br>Voltage<br>VDC | Input<br>Voltage<br>VAC | Panel<br>Height | Weight<br>(lbs) | N+1 | Suggested<br>Battery<br>Capacity | Meters |
|-----------------|-----------------------------|--------------------------|-------------------------|-----------------|-----------------|-----|----------------------------------|--------|
| RLP-5048        | 50                          | 48.0                     | 180-264                 | 5.25″           | 21              | NO  | N/A                              | NO     |
| RLP-5048        | 1 50                        | 48.0                     | 180-264                 | 5.25″           | 21              | NO  | N/A                              | YES    |

#### 3kW HEAVY DUTY RACK MOUNT POWER SUPPLY

| Model<br>Number | Output<br>Current<br>(Amps) | Output<br>Voltage<br>VDC | Input<br>Voltage<br>VAC | Panel<br>Height | Weight<br>(lbs) | N+1 | Suggested<br>Battery<br>Capacity | Meters |
|-----------------|-----------------------------|--------------------------|-------------------------|-----------------|-----------------|-----|----------------------------------|--------|
| RLP-6048        | 60                          | 48                       | 180-260                 | 5.25″           | 31              | YES | N/A                              | NO     |
| RLP-6048M       | 60                          | 48                       | 180-260                 | 5.25″           | 31              | YES | N/A                              | YES    |



## RACK MOUNT POWER SYSTEMS RM Series

#### Features

- Proven Reliable Design
- Shallow mounting
- Battery backup isolation module available
- Open frame designs are not recommended for applications requiring ingress protection (IP)
- Systems use proven DuraComm "Power Block" switching modules
- Modular design provides N+1 redundancy for certain models (see table below)
- Selectable 110 or 220 VAC inputs
- 19" width fits standard EIA rack
- Thermostatically controlled fans come on only when needed, extending fan life
- 80% typical efficiency means low heat output and low power costs
- Selectable metering option available measures voltage output and individual module current (models with "M" suffix)
- Output voltage is adjustable (see table below)

#### Models, Specifications & Pricing

| Model<br>Number | Output<br>Current<br>(Amps) | Output<br>Voltage<br>VDC | Input<br>Voltage<br>VAC | Panel<br>Height | Weight<br>(Ibs) | N+1 | Meters |
|-----------------|-----------------------------|--------------------------|-------------------------|-----------------|-----------------|-----|--------|
| RM-2512         | 25                          | 13.8                     | 110 or 220              | 3.5″            | 8.5             | NO  | NO     |
| RM-2512M        | 25                          | 13.8                     | 110 or 220              | 3.5″            | 8.5             | NO  | YES    |
| RM-5012         | 50                          | 13.8                     | 110 or 220              | 3.5″            | 9.5             | YES | NO     |
| RM-5012M        | 50                          | 13.8                     | 110 or 220              | 3.5″            | 9.5             | YES | YES    |
| RM-7512         | 75                          | 13.8                     | 110 or 220              | 7″              | 16.5            | YES | NO     |
| RM-7512M        | 75                          | 13.8                     | 110 or 220              | 7″              | 16.5            | YES | YES    |
| RM-10012        | 100                         | 13.8                     | 110 or 220              | 7″              | 17.5            | YES | NO     |
| RM-10012M       | 100                         | 13.8                     | 110 or 220              | 7″              | 17.5            | YES | YES    |
| RM-1224         | 12.5                        | 27.5                     | 110 or 220              | 3.5″            | 8.5             | NO  | NO     |
| RM-1224M        | 12.5                        | 27.5                     | 110 or 220              | 3.5″            | 8.5             | NO  | YES    |
| RM-2524         | 25                          | 27.5                     | 110 or 220              | 3.5″            | 9.5             | YES | NO     |
| RM-2524M        | 25                          | 27.5                     | 110 or 220              | 3.5″            | 9.5             | YES | YES    |
| RM-3624         | 36                          | 27.5                     | 110 or 220              | 7″              | 16.5            | YES | NO     |
| RM-3624M        | 36                          | 27.5                     | 110 or 220              | 7″              | 16.5            | YES | YES    |
| RM-5024         | 50                          | 27.5                     | 110 or 220              | 7″              | 17.5            | YES | NO     |
| RM-5024M        | 50                          | 27.5                     | 110 or 220              | 7″              | 17.5            | YES | YES    |
| RM-548          | 5                           | 48                       | 110 or 220              | 3.5″            | 8.5             | NO  | NO     |
| RM-548M         | 5                           | 48                       | 110 or 220              | 3.5″            | 8.5             | NO  | YES    |
| RM-1248         | 12.5                        | 48                       | 110 or 220              | 3.5″            | 9.5             | NO  | NO     |
| RM-1248M        | 12.5                        | 48                       | 110 or 220              | 3.5″            | 9.5             | NO  | YES    |
| RM-2548         | 25                          | 48                       | 110 or 220              | 7″              | 17.5            | YES | NO     |
| RM-2548M        | 25                          | 48                       | 110 or 220              | 7″              | 17.5            | YES | YES    |
|                 |                             |                          |                         |                 |                 |     |        |

Add RMBC & RMBB series to provide solid state battery back up operation. (see next page)

Depth - 7.5" See Below for Height & Weight



Front Panel with Meter

21 www.duracomm.com

## RACK MOUNT POWER SYSTEMS **RMBC Series**

#### Features

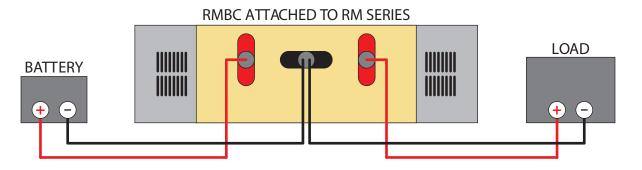
#### **RMBC & RMBB Features**

- Dual Schottky diodes provide protective isolation and seamless transfer to battery when power goes down - No relays to fail
- Handles up to 75 amps continuous and up to 60 VDC input •
- Easy mounting on the back of RM Series power supplies •
- Automatically provides float charge, battery maintenance when power is restored .
- Includes mounting hardware and wiring
- Factory installation available if ordered with RM power supply
- Available with relay contacts for AC Fail (ACF models)



3.65" H x 5.62" W x 4" D

#### **Application Diagram**



| Model<br>Number | Input<br>Range<br>VDC | Amps<br>(Max) | Output<br>Current<br>to Battery<br>@ 13.8 VDC<br>(Amps) | Output<br>Current<br>to Battery<br>@ 27.5 VDC<br>(Amps) | Output<br>Current<br>to Battery<br>@ 55.2 VDC<br>(Amps) | Suggested<br>Battery<br>Capacity | Weight<br>(lbs) |
|-----------------|-----------------------|---------------|---|---|---|----------------------------------|-----------------|
| RMBB            | 12-60                 | 75            | N/A   | N/A   | N/A   | Variable                         | 1.75            |
| RMBC            | 12-60                 | 75            | 1-3 Amps  | 1-3 Amps  | 1-2 Amps  | Variable                         | 1.75            |
| RMBC-ACF-12     | 0-15                  | 75            | 1-2 Amps  | N/A   | N/A   | 75-100 Ah                        | 1.75            |
| RMBC-ACF-24     | 22-28                 | 75            | N/A   | 1-3 Amps  | N/A   | 35-50 Ah                         | 1.75            |
| RMBC-ACF-48     | 46-60                 | 75            | N/A   | N/A   | 1-2 Amps  | 20-30 Ah                         | 1.75            |

뮮

Control

available for

HE1U & RLP models

## RACK MOUNT POWER SYSTEMS Redundant Power Systems

MU-Integrated Remote Monitoring & Curtem add one available

- Custom add-ons available
  - 2AC-Redundant AC input power cords
  - MU-Integrated Remote Monitoring and Control available for HE1U and RLP models
  - BMS- Diode Isolated Battery Management System for some of HE1U and RLP models

#### Features

• N+1 passive redundancy models: the second power module is in standby mode until the primary module fails

| Model<br>Number | Output<br>Current<br>(Amps) | Output<br>Voltage<br>VDC | lnput<br>Voltage<br>VAC | Panel<br>Height | Weight<br>(lbs) | Redundancy |
|-----------------|-----------------------------|--------------------------|-------------------------|-----------------|-----------------|------------|
| RLP-4012-N+1    | 40                          | 12-15                    | 100-260                 | 3.5″            | 15              | N+1        |
| RLP-2024-N+1    | 20                          | 22-29                    | 100-260                 | 3.5″            | 15              | N+1        |
| RLP-1048-N+1    | 10                          | 46-56                    | 100-260                 | 3.5″            | 15              | N+1        |

| Model<br>Number | Output<br>Current<br>(Amps) | Output<br>Voltage<br>VDC | lnput<br>Voltage<br>VAC | Panel<br>Height | Weight<br>(lbs) | Redundancy |
|-----------------|-----------------------------|--------------------------|-------------------------|-----------------|-----------------|------------|
| HE1U-5012-N+1   | 50                          | 13.8                     | 90-264                  | 1.75″           | 8.0             | N+1        |
| HE1U-2524-N+1   | 25                          | 27.5                     | 90-264                  | 1.75″           | 8.0             | N+1        |
| HE1U-1248-N+1   | 12                          | 56                       | 90-264                  | 1.75″           | 8.0             | N+1        |

• 1+1 active redundancy models: these units have independent power modules in a parallel, load sharing configuration. De-rate the total current output of each unit by half for 1+1 redundant output capacity.

| Model<br>Number | Output<br>Current<br>(Amps) | Output<br>Voltage<br>VDC | Input<br>Voltage<br>VAC | Panel<br>Height | Weight<br>(lbs) | Redundancy |
|-----------------|-----------------------------|--------------------------|-------------------------|-----------------|-----------------|------------|
| RLP-8012        | 80                          | 12-15                    | 100-260                 | 3.5″            | 21              | 1+1        |
| RLP-4024        | 40                          | 22-29                    | 100-260                 | 3.5″            | 21              | 1+1        |
| RLP-2048        | 20                          | 46-56                    | 100-260                 | 3.5″            | 21              | 1+1        |

| Model<br>Number | Output<br>Current<br>(Amps) | Output<br>Voltage<br>VDC | Input<br>Voltage<br>VAC | Panel<br>Height | Weight<br>(lbs) | Redundancy |
|-----------------|-----------------------------|--------------------------|-------------------------|-----------------|-----------------|------------|
| RM-10012        | 100                         | 13.8                     | 110 or 220              | 7″              | 17.5            | 1+1        |
| RM-7512         | 75                          | 13.8                     | 110 or 220              | 7″              | 16.5            | 1+1        |
| RM-5012         | 50                          | 13.8                     | 110 or 220              | 3.5″            | 9.5             | 1+1        |
| RM-5024         | 50                          | 27.5                     | 110 or 220              | 7″              | 17.5            | 1+1        |
| RM-2524         | 25                          | 27.5                     | 110 or 220              | 3.5″            | 9.5             | 1+1        |
| RM-2548         | 25                          | 48                       | 110 or 220              | 7″              | 17.5            | 1+1        |

## RACK MOUNT POWER SYSTEMS RMSL, RMF, and RU1 Series

**Open Frame Models** 

This Economical option is Open frame designs are not recommended for applications requiring ingress protection (not IP

rated). All include Protections: short circuit / overload / over voltage / overheat

#### Features

- RMSL
  - Input voltage 88 to 132 / 176 to 264 VAC switch selectable\*
  - Built-in EMI filter
  - Soft start with limiting AC surge current
- RMF
  - Auto ranging voltage input 90 to 264 VAC, 47 to 63 Hz or 120 to 370 VDC
  - 2 rack units high (3.5")
  - Available in 12, 24 and 48 VDC output (adjustable)
  - Inrush current limiting
  - Built-in TTL remote control / remote sense
  - DC-OK TTL signal
- RU1
  - Low Profile 1RU 1.75"
  - Auto ranging input; full range 85 to 264 VAC / 120 to 370 VDC
  - 25% energy savings with power factor correction feature
  - Built-in TTL remote control / remote sense
  - Remote ON/OFF control

#### Models, Specifications & Pricing

| Model<br>Number | Output<br>Current<br>(Amps) | Output<br>Voltage<br>VDC | Input Voltage<br>VAC | Panel<br>Height | Weight<br>(lbs) | N+1 | Meters |
|-----------------|-----------------------------|--------------------------|----------------------|-----------------|-----------------|-----|--------|
| RMSL-5012*      | 50                          | 12-15                    | 110 or 220           | 3.5″            | 7               | NO  | NO     |
| RMSL-1212       | 12.5                        | 12-15                    | 110 or 220           | 1.75″           | 2.125           | NO  | NO     |
| RMSL-624        | б                           | 24-29                    | 110 or 220           | 1.75″           | 2.125           | NO  | NO     |
| RMSL-348        | 3                           | 46-54                    | 110 or 220           | 1.75″           | 2.125           | NO  | NO     |

| RMF-4012 | 40 | 12-15 | 90-264 | 3.5″ | 8 | NO | NO |
|----------|----|-------|--------|------|---|----|----|
| RMF-2024 | 20 | 22-29 | 90-264 | 3.5″ | 8 | NO | NO |
| RMF-1048 | 10 | 46-56 | 90-264 | 3.5″ | 8 | NO | NO |

| RU1-4012 | 40 | 13.5-18   | 85-264 | 1.75″ | 7   | NO | NO |
|----------|----|-----------|--------|-------|-----|----|----|
| RU1-2012 | 22 | 13.5-18   | 85-264 | 1.75″ | 3.5 | NO | NO |
| RU1-2024 | 20 | 22-27.6   | 85-264 | 1.75″ | 7   | NO | NO |
| RU1-1024 | 14 | 21.6-28.8 | 85-264 | 1.75″ | 3.5 | NO | NO |
| RU1-1048 | 10 | 41-56     | 85-264 | 1.75″ | 7   | NO | NO |
| RU1-548  | 7  | 40.8-55.2 | 85-264 | 1.75″ | 3.5 | NO | NO |



RMF 3.5" H x 19" W x 6" D



24 www.duracomm.com

## WALL MOUNT POWER SYSTEMS WM Series

DuraComm's indoor WM-Series wall mount power systems provide an alternative mounting solution for indoor infrastructure systems. Designed for use in applications where large communications racks or DIN mounting rails aren't available. Incorporating the same reliability and options as our rack mount RLP Series

#### Features

- Full range 90 to 264 VAC input
- Analog meter on the front of the unit shows unit voltage or amperage, switch selectable
- Inrush current limiting
- Protections: short circuit / overload / over voltage / overheat
- Optional TTL remote control and DC-OK terminals
- All models 5" H x 7" W x 15.75" D
- Factory Installed options- BB, LVD, and MU can be added to any of these versions;
  - BB- diode isolated battery backup terminals for seamless battery backup
  - LVD- diode isolated battery backup terminals with low voltage disconnect for use with an external battery charger. The LVD disconnects the battery at an adjustable voltage to eliminate battery damage due to over discharging. Protects equipment that is sensitive to low voltage during battery operation. Manual battery disconnect switch included.
  - Centri Series WM-MU available for remote monitoring and control

| Model<br>Number | Output<br>Current<br>(Amps) | Output<br>Voltage<br>VDC | Input Voltage<br>VAC | Output<br>Range<br>VDC | Weight<br>(lbs) |
|-----------------|-----------------------------|--------------------------|----------------------|------------------------|-----------------|
| WM-4012         | 40                          | 13.8                     | 90-264               | 10.5-13.8              | 7               |
| WM-2024         | 20                          | 24                       | 90-264               | 22-28                  | 7               |
| WM-1048         | 10                          | 48                       | 90-264               | 41-56                  | 7               |



## WALL MOUNT POWER SYSTEMS DPS Series

Low Noise Power Supplies

#### Features

- LED diagnostic indicators on all models
- Automatic shutdown on low AC voltage
- Rack mountable with SL rack option
- Manual dual voltage capable, automatic with optional "Smart Charge" control module
- Filtered & Regulated The unit will maintain regulation with input voltages from 96 to 140 VAC and an input frequency range of 47 to 63 Hz
- Lightweight The DPS-75 is just 9 lbs, compared to a competitor's ferro-resonant 50 amp model around 60 lbs.
- Compact Size Models DPS-75 and DPS-90 measure 13" L x 6.5" W x 3.25" H while all other models measure 10" L x 6.5" W x 3.25" H.
- Over Temperature Protection DPS power supplies will detect excessive temperature conditions and temporarily shut down until a safe operating temperature is reached.
- Forced Air Cooling All models have a thermostatically controlled fan to prevent heat build-up. The fan allows these models to be mounted in nearly any position while also extending the component life up to 10 times.
- Standby Battery "Smart Charger" / Maintainer / Controller see IQ4 on next page
- Fused Output DPS power supplies are protected against short circuit or polarity reversal in the output by easily replaceable standard automotive type fuses.
   \*DPS-90 is NOT a UL listed product

#### Models, Specifications & Pricing

| Model<br>Number | Output<br>Current<br>(Amps) | Output<br>Voltage<br>VDC | Input<br>Voltage<br>VAC | Suggested<br>Battery<br>Capacity | Weight<br>(lbs) |
|-----------------|-----------------------------|--------------------------|-------------------------|----------------------------------|-----------------|
| DPS-15          | 15                          | 13.8                     | 90-140                  | 150 Ah                           | 5               |
| DPS-30          | 30                          | 13.8                     | 90-140                  | 300 Ah                           | 5               |
| DPS-45          | 45                          | 13.8                     | 90-140                  | 450 Ah                           | 6               |
| DPS-55          | 55                          | 13.8                     | 90-140                  | 550 Ah                           | 6               |
| DPS-75          | 75                          | 13.8                     | 90-140                  | 750 Ah                           | 8               |
| *DPS-90         | 90                          | 13.8                     | 90-140                  | 900 Ah                           | 9               |
| DPS-27-15       | 12.5                        | 27.5                     | 90-140                  | 75 Ah                            | 6               |
| DPS-27-25       | 25                          | 27.5                     | 90-140                  | 125 Ah                           | 6               |

#### **IQ-4** Convert DPS Series to Smart Charger

#### Features

- Standby battery "Smart Charger" / Maintainer / Controller Need to charge and maintain a standby battery for powering critical equipment during AC Main failures? Need to recharge your backup battery or batteries in minimum time to be ready for the next adverse event? The IQ-4 "Smart Charger" will silently monitor the standby battery terminal voltage and adjust the DPS output voltage as required to keep the battery fully charged without destructive overcharging. The DPS output voltage will automatically be set by the IQ-4 for optimum charge rate depending upon battery state of charge. When the battery is fully charged, the DPS output will drop to a minimum value below the trickle charge which stops any over-charging.
- NOTE: The DPS output voltage must be reset to 13.2, 26.4 or 52.8 VDC for use with the IQ-4 or the battery will be overcharged.
- NOTE: The DPS Series should be used only for battery charging when the IQ-4 is added.



www.duracomm.com



Weight - 1.1 oz 0.75" H x 1.25" W x 2.75" D



# RACK MOUNT DC DISTRIBUTION DP-10i-MU Series

Rack Mount E-Fuse DC Distribution Panel

#### Features

- Provides internet-based monitoring and control of DC power distribution through standard RJ45 Ethernet port
- Each electronic fused channel features independent on/off control and remote reset (no need to manually reset fuses on site)
- Individual voltage and current monitoring for each channel
- User adjustable over and under voltage protection on each channel
- Integrated web server for monitoring and control, no additional software required
- Can be configured to issue alarm email when channel trips off
- Front mounted LCD display and indicator LEDs for local monitoring of status, input voltage and current draw from each channel
- Low profile 1RU 19" rack

\*DP-10iN-100-MU works with positive ground applications only (i.e. -48V systems) \*DP-10iN-100-MU includes SNMP v3 traps for alarms and monitoring



Weight - 8 lbs 1.75" H x 19" W x 11" D



#### Models, Specifications & Pricing

| Model<br>Number | Input<br>Range<br>VDC | Amps<br>(Max per<br>Panel) | Number<br>of<br>Outputs | Amps<br>(Max per<br>Output) | Panel<br>Height | Weight<br>(lbs) |
|-----------------|-----------------------|----------------------------|-------------------------|-----------------------------|-----------------|-----------------|
| DP-10i-100-MU   | 0 to 60               | 100                        | 10                      | 25                          | 1.75″           | 8               |
| DP-10iN-100-MU* | -60 to 0              | 100                        | 10                      | 25                          | 1.75″           | 8               |

## **DP-10LED Series**

Rack Mount ATC Fuse Distribution Panel with LEDs

#### Features

- Front panel LEDs indicate circuit condition (open/closed)
- Access power from 10 outputs, 20 amps maximum per output
- 75 amps maximum
- Uses standard ATC / ATO blade fuses (not included)
- For use with 12, 24 or  $\pm$  48 volt systems
  - Caution: please ensure proper fuse rating for ± 48 volt operation

#### Models, Specifications & Pricing

| Model<br>Number | Input<br>Range<br>VDC | Amps<br>(Max per<br>Panel) | Number<br>of<br>Positions | Amps<br>(Max per<br>Position) | Panel<br>Height | Weight<br>(lbs) |
|-----------------|-----------------------|----------------------------|---------------------------|-------------------------------|-----------------|-----------------|
| DP10-LED-12     | 5-15                  | 75                         | 10                        | 20                            | 3.5″            | 5               |
| DP10-LED-24     | 20-30                 | 75                         | 10                        | 20                            | 3.5″            | 5               |
| DP10-LED-48     | 46-60                 | 75                         | 10                        | 20                            | 3.5″            | 5               |
| DP10-LED-48N    | -40 to -60            | 75                         | 10                        | 20                            | 3.5″            | 5               |



Weight - 5 lbs 3.5" H x 19" W x 4.5" D

# RACK MOUNT DC DISTRIBUTION DP-20ATC Series

#### Slim Blade Fuse Distribution Panel

#### Features

- 20 Output ATC blade fuse distribution panel
- Single bus, 10 outputs per bus
- Individual fuses per bus
- Uses Automotive Blade Style fuses; ATC/ATO, ATM, Mini, Micro not included
- 75 Amps Max per 10-Fuse Block
- Up to 20 Blade fuses on main bus
- 15 Amps max per position on output screws
- Two JCASE<sup>®</sup> Fuse Circuits on separate barrier strip; 40 Amps Max Each (One 30 Amp JCASE<sup>®</sup> Fuse, and One 40 Amp JCASE<sup>®</sup> Fuse Included)
- Three Green LED lights that indicate power status
- All inputs and outputs are isolated from the frame for use in positive ground(DP-20ATC-2JC-48N), negative ground, or floating applications (DP-20ATC-2JC-12, DP-20ATC-2JC-24, DP-20ATC-2JC-48)

#### Models, Specifications & Pricing

| Model<br>Number   | Input<br>Range<br>VDC | Amps<br>(Max per<br>Panel) | Number<br>of<br>Positions | Amps<br>(Max per<br>Position) | Panel<br>Height | Weight<br>(lbs) |
|-------------------|-----------------------|----------------------------|---------------------------|-------------------------------|-----------------|-----------------|
| DP-20ATC-2JC-12   | 10-15                 | 150                        | 20                        | 15                            | 1.75″           | 8               |
| DP-20ATC-2JC-24   | 20-30                 | 100                        | 20                        | 15                            | 1.75″           | 8               |
| DP-20ATC-2JC-48*  | 40-60                 | 100                        | 20                        | 15                            | 1.75″           | 8               |
| DP-20ATC-2JC-48N* | -40 to -60            | 100                        | 20                        | 15                            | 1.75″           | 8               |

\*Requires Fuses that are rated for use in a 48 Volt system (58 Volt Fuses)

## **DP-20GMT Series**

Slim Grasshopper Fuse Distribution Panel

#### Features

- Single Bus 100A Max
- Fast acting GMT fuses
- Up to 20 fuses
- Red/Green LED light that indicate power and alarm activity
- Form C relay contacts are isolated for remote fuse fail indication
- 15A max per position on output screws
- For use with 12, 24, or  $\pm$  48 volt system.



| Model<br>Number | Input<br>Range<br>VDC | Amps<br>(Max per<br>Panel) | Number<br>of<br>Positions | Amps<br>(Max per<br>Position) | Panel<br>Height | Weight<br>(lbs) |
|-----------------|-----------------------|----------------------------|---------------------------|-------------------------------|-----------------|-----------------|
| DP-20GMT-12     | 10-15                 | 100                        | 20                        | 15                            | 1.75″           | 8               |
| DP-20GMT-24     | 20-30                 | 100                        | 20                        | 15                            | 1.75″           | 8               |
| DP-20GMT-48     | 40-60                 | 100                        | 20                        | 15                            | 1.75″           | 8               |
| DP-20GMT-48N    | -40 to -60            | 100                        | 20                        | 15                            | 1.75″           | 8               |



## RACK MOUNT DC DISTRIBUTION BACK DPM-8-100 Series

**Distibution Panel with Analog Meters** 

#### Features

- 100 amps maximum
- Access power from 8 outputs, 30 amp maximum per output
- Requires ATC / ATO blade fuses (not included)
- 2 rack units high (3.5") for 12 volt and 24 volt systems

#### Models, Specifications & Pricing



| Model<br>Number | Input<br>Range<br>VDC | Amps<br>(Max per<br>Panel) | Number<br>of<br>positions | Amps<br>(Max per<br>Position) | Panel<br>Height | Weight<br>(lbs) |
|-----------------|-----------------------|----------------------------|---------------------------|-------------------------------|-----------------|-----------------|
| DPM-8-100       | 5-30                  | 100                        | 8                         | 30                            | 3.5″            | 3               |
| DPM-8-100N      | -5 to -30             | 100                        | 8                         | 30                            | 3.5″            | 3               |

## **DCBP Series**

Circuit Breaker Distribution Panel

#### Features

- 19" rack DC distribution panel
- 400 Amps maximum
- 150 volts DC Breakers
- 6 Breakers; 40 Amps and 60 Amps

## \*NOTE: External Ground Bar DCBB-700 or equivalent Required

#### Models, Specifications & Pricing

| Model<br>Number | Input<br>Range<br>VDC | Amps<br>(Max per<br>Panel) | Number<br>of<br>Positions | Amps<br>(Max per<br>Position) | Panel<br>Height | Weight<br>(lbs) |
|-----------------|-----------------------|----------------------------|---------------------------|-------------------------------|-----------------|-----------------|
| DCBP-400-40-6   | 0-150                 | 400                        | 6                         | 40                            | 3.5″            | 11              |
| DCBP-400-60-6   | 0-150                 | 400                        | 6                         | 60                            | 3.5″            | 11              |

## DCBB-700

**Distribution Busbar** 


#### Features

- 700 amps maximum @ 150 VDC
- Copper busbar for DC positive, negative or ground point of distribution
- 26 holes 0.312"
- Rack 2 units high (3.5")
- Projection from rack 7"

#### Models, Specifications & Pricing

www.duracomm.com

| Model<br>Number | Input<br>Range<br>VDC | Amps<br>(Max per<br>Panel) | Number<br>of<br>Positions | Amps<br>(Max per<br>Position) | Panel<br>Height | Weight<br>(lbs) |
|-----------------|-----------------------|----------------------------|---------------------------|-------------------------------|-----------------|-----------------|
| DCBB-700        | 0 - 150               | 700                        | N/A                       | N/A                           | 3.5″            | б               |



DuraCom

3.5" H x 19" W x 10.5" D

Weight - 11 lbs

## WALL MOUNT DC DISTRIBUTION **WM-10GMT Series**

Wall Mount GMT Fused Distribution Panel

#### **Features**

- . Lockable Red NEMA 4x enclosure
- Single Bus 60 Amps Max.
- Up to 10 fuses.
- Green LED for power on indication, and Red LED for fuse alarm indication.
- Form C relay contacts are isolated for remote fuse fail indication.
- 15 Amps Max per position on output screws.
- For use with 12, 24, or 48 Volt system.
- California Energy Commission complaint PS-C models make the following changes
- LiFePO4 batteries instead of AGM
- LiFePO4 smart charger
- Level VI efficiency compliant power supply



Weight - 1.6 lbs 3" H x 8" W x 5" D



GMT fuses do not included

#### Models, Specifications & Pricing

| Model<br>Number | Input<br>Range<br>VDC | Amps<br>(Max per<br>Panel) | Number<br>of<br>Positions | Amps<br>(Max per<br>Position) | Panel<br>Height | Weight<br>(lbs) |
|-----------------|-----------------------|----------------------------|---------------------------|-------------------------------|-----------------|-----------------|
| WM-10GMT-12     | 10-15                 | 60                         | 10                        | 15                            | 3″              | 1.6             |
| WM-10GMT-24     | 20-30                 | 60                         | 10                        | 15                            | 3″              | 1.6             |
| WM-10GMT-48     | 40-60                 | 60                         | 10                        | 15                            | 3″              | 1.6             |
| WM-10GMT-48N    | -40 to -60            | 60                         | 10                        | 15                            | 3″              | 1.6             |

## **DBRM Series**

#### **Rack Mount Distribution Blocks**

#### **Features**

- Rack Mount DBRM-5, 10, 15, & 20
- 75 amps maximum per panel
- 20 amps maximum per position
- Utilizes standard ATC / ATO automotive fuses (not included)
- 2 rack units high (3.5")
- 5, 10, 15 and 20 positions for 12, 24 and 48 volt systems \*\*\* Caution: please ensure proper fuse rating for 48 volt operation

| Model<br>Number | Input<br>Range<br>VDC | Amps<br>(Max per<br>panel) | Number<br>of<br>Positions | Amps<br>(Max per<br>Position) | Panel<br>Height | Weight<br>(lbs) |
|-----------------|-----------------------|----------------------------|---------------------------|-------------------------------|-----------------|-----------------|
| DBRM-5-75       | 5-60                  | 75                         | 5                         | 20                            | 3.5″            | 3.5             |
| DBRM-10-75      | 5-60                  | 75                         | 10                        | 20                            | 3.5″            | 3.5             |
| DBRM-15-75      | 5-60                  | 75                         | 15                        | 20                            | 3.5″            | 3.5             |
| DBRM-20-75      | 5-60                  | 75                         | 20                        | 20                            | 3.5″            | 3.5             |





Weight - 3.5 lbs 3.5" H x 19" W x 1.5" D

## POWER DISTRIBUTION BLOCKS **DB-5 Series**

#### **Features**

- Includes dual (+/-) input terminals on each end for parallel "add-on" . capability
- Negative and positive busbar for efficient power distribution
- Up to 20 amps per fuse / 75 amps per block
- Uses standard ATC / ATO automotive fuses (not included) \*\*\*Caution: please ensure proper fuse rating for 48 volt operation





### Jumper Kit



\*DB-5 Only

Weight - 4 oz 1.5" H x 3.5" W x 2.5" D





#### Models, Specifications & Pricing

| Model<br>Number           | Input<br>Range<br>VDC | Amps<br>(Max per<br>Panel) | Number<br>of<br>Positions | Amps<br>(Max per<br>Position) | Panel<br>Height | Weight<br>(oz) |
|---------------------------|-----------------------|----------------------------|---------------------------|-------------------------------|-----------------|----------------|
| DB-5                      | 0-60                  | 75                         | 5                         | 20                            | 1.5″            | 4              |
| WM-DB-5                   | 0-60                  | 75                         | 5                         | 20                            | 1.5″            | 4              |
| WM-DB-5-CM                | 0-60                  | 75                         | 5                         | 20                            |                 |                |
| DB-5-J (jumper kit)       | N/A                   | N/A                        | N/A                       | N/A                           | N/A             | N/A            |
| DB-5-CM (cover mount kit) | N/A                   | N/A                        | N/A                       | N/A                           | N/A             | N/A            |



**DIN-5-75** Weight - 1 lbs 5" H x 2" W x 5.25" D



**DIN-10-75** Weight -1.5 lbs 5" H x 2" W x 5.25" D

### **DIN Mount**

| Model<br>Number | Input<br>Range<br>VDC | Amps<br>(Max per<br>Panel) | Number<br>of<br>Positions | Amps<br>(Max per<br>Position) | Panel<br>Height | Weight<br>(lbs) |
|-----------------|-----------------------|----------------------------|---------------------------|-------------------------------|-----------------|-----------------|
| DIN-5-75        | 0-60                  | 75                         | 5                         | 20                            | 5″              | 1               |
| DIN-5-75-CM     | 0-60                  | 75                         | 5                         | 20                            |                 |                 |
| DIN-10-75       | 0-60                  | 75                         | 10                        | 20                            | 5″              | 1.5             |



## BATTERY CHARGERS & BACKUP SYSTEMS BC-LFP Series



LifePo4 Battery Chargers

#### Features

- 108-132 VAC, 47-63 Hz
- Installed IQ4-LIFEPO Smart Charge control module
  - NOTE: For Charging LiFePo Batteries with internal BMS Only!
- Filtered & Regulated
- Automatic shutdown on low AC voltage
- LED diagnostic indicators on IQ4 models
- Forced Air Cooling
- Fused Output
- UL Listed
- 3 year warranty

#### Models, Specifications & Pricing

| Model<br>Number | Bulk Charge<br>Voltage<br>(VDC) | Float Charge<br>Voltage<br>(VDC) | Output<br>Current<br>(Amps) | Input<br>Voltage<br>(VAC) | Weight<br>(lbs) |
|-----------------|---------------------------------|----------------------------------|-----------------------------|---------------------------|-----------------|
| BC-15-LFP       | 14.7                            | 13.6                             | 15                          | 108~132                   | б               |
| BC-30-LFP       | 14.7                            | 13.6                             | 30                          | 108~132                   | 6               |
| BC-45-LFP       | 14.7                            | 13.6                             | 45                          | 108~132                   | 7               |
| BC-75-LFP       | 14.7                            | 13.6                             | 75                          | 108~132                   | 9               |
| BC-27-15-LFP    | 29.4                            | 27.2                             | 15                          | 108~132                   | 7               |
| BC-27-25-LFP    | 29.4                            | 27.2                             | 25                          | 108~132                   | 7               |



### SC Series Adapter Charger

#### Features

- 120 watt 3 stage smart charger unit monitors batteries for optimal charging and maintenance
- 110 / 220 VAC switch selectable
- Highly recommended for deep cycle or gel cell batteries
- Passive power factor correction (PFC) saves energy costs
- Indicator lights for battery condition
- Protection: Short circuit / Over voltage /Over temperature / Battery under voltage / Battery over voltage / Battery reverse polarity protection
- Approvals: UL recognized, CUL, CE, TUV
- Manufactured to ISO 9001 Quality Assurance

#### Models, Specifications & Pricing

| Model<br>Number | Output<br>Current<br>(Amps) | Output<br>Voltage<br>VDC | Watts | Suggested<br>Battery<br>Capacity | Weight<br>(lbs) |
|-----------------|-----------------------------|--------------------------|-------|----------------------------------|-----------------|
| SC-12           | 7.2                         | 13.8                     | 120   | 60-120 Ah                        | 2.5             |
| SC-24           | 4.3                         | 27.6                     | 120   | 30-60 Ah                         | 2.5             |
| SC-48           | 2.2                         | 56                       | 120   | 15-30 Ah                         | 2.5             |





Weight - 2.5 lbs 2" H x 4" W x 7" D



## BATTERY CHARGERS & BACKUP SYSTEMS

## **PB** Series

Wall Mount Chargers

#### Features

- Multi-stage smart charging for optimal care and maintenance
- 300, 600, 1000, and 1600 watt capacities
- 110 / 220 VAC switch selectable
- Highly recommended for deep cycle or gel cell batteries
- Passive power factor correction (PFC) saves energy costs
- Indicator lights for battery condition
- Extends battery life
- Protection: Short circuit / Over voltage /Over temperature / Battery under voltage / Battery over voltage / Battery reverse polarity protection
- Approvals: UL recognized, CUL, CE, TUV
- Manufactured to ISO 9001 Quality Assurance

#### Models, Specifications & Pricing

| Model<br>Number | Output<br>Current<br>(Amps) | Output<br>Voltage<br>VDC | Watts | Suggested<br>Battery<br>Capacity | Weight<br>(lbs) |  |  |  |
|-----------------|-----------------------------|--------------------------|-------|----------------------------------|-----------------|--|--|--|
| PB-360P-12      | 24.3                        | 14.4                     | 360   | 60-250 Ah                        | 3.3             |  |  |  |
| PB-360P-24      | 12.5                        | 28.8                     | 360   | 30-125 Ah                        | 3.3             |  |  |  |
| PB-360P-48      | 6.25                        | 57.6                     | 360   | 30-60 Ah                         | 3.3             |  |  |  |





PB-360 series Shown



Front of PB-600 series Shown

| Model<br>Number | Output<br>Current<br>(Amps) | Output<br>Voltage<br>VDC | Watts | Suggested<br>Battery<br>Capacity | Weight<br>(lbs) |
|-----------------|-----------------------------|--------------------------|-------|----------------------------------|-----------------|
| PB-600-12       | 40                          | 14.4                     | 600   | 135-400 Ah                       | 4.85            |
| PB-600-24       | 21                          | 28.8                     | 600   | 70-210 Ah                        | 4.85            |
| PB-600-48       | 10.5                        | 57.6                     | 600   | 35-105 Ah                        | 4.85            |

## BATTERY CHARGERS & BACKUP SYSTEMS BCR Series

Rack Mount charger

#### Features

- Built-in active power factor correction
- Universal auto selectable input voltage 90 to 264 VAC
- Front meter for voltage / amperage
- 8-Stage smart charger for optimal battery performance
- Charger for lead-acid batteries, AGM and gel cell batteries
- Auto fan controlled (depends on charging current)
- Protections: short circuit / overload / over voltage / overheat

| Model<br>Number | Output<br>Current<br>(Amps) | Output<br>Voltage<br>VDC | Watts | Suggested<br>Battery<br>Capacity | Weight<br>(lbs) |
|-----------------|-----------------------------|--------------------------|-------|----------------------------------|-----------------|
| BCR-1600-12     | 100                         | 13.8                     | 1600  | 300-1000 Ah                      | 14.5            |
| BCR-1000-12     | 60                          | 13.8                     | 1000  | 200-600 Ah                       | 17              |
| BCR-600-12      | 40                          | 13.8                     | 600   | 135-400 Ah                       | 15              |
| BCR-1600-24     | 55                          | 27.6                     | 1600  | 180-550 Ah                       | 14.5            |
| BCR-1000-24     | 34.7                        | 27.6                     | 1000  | 120-350 Ah                       | 17              |
| BCR-600-24      | 21                          | 27.6                     | 600   | 70-210 Ah                        | 15              |
| BCR-1600-48     | 27                          | 55.2                     | 1600  | 90-270 Ah                        | 14.5            |
| BCR-1000-48     | 17                          | 55.2                     | 1000  | 60-175 Ah                        | 17              |
| BCR-600-48      | 10.5                        | 55.2                     | 600   | 35-105 Ah                        | 15              |



## BATTERY CHARGERS & BACKUP SYSTEMS

## **BMS Series**

#### Rack Mount Battery Management System

#### **BMS Series Features**

- Commercial grade 12, 24 and 48 VDC systems 110 or 220 VAC input voltage (auto ranging or switch selectable depending on the model)
- 1 rack unit models include a front panel indicator for battery status and DC output
- 2 rack unit models include a front panel indicator for power supply unit and a front panel meter for battery voltage and charging current

BMS360, BMS-600

& BMS-1000 (2RU)

- Charger Size:
  - 120 Watts (BMS-xx 1RU)
  - 360 Watts (BMS-360-xx 1RU)
  - 600 Watts (BMS-600-xx 2RU)
  - 1000 Watts (BMS-1000-xx 2RU)
  - 1600 Watts (BMS-1600-xx 1RU)

\*Where xx is the voltage output of the charger, 12, 24, or 48

#### Battery Management System

- Smart Charging optimal battery charging. Highly recommended for deep cycle, AGM gel cell batteries.
- Low Voltage Disconnect stops battery damage due to over discharge. Automatically disconnects battery at an adjustable voltage and reconnects once power is restored.
- Diode Isolation provides isolation and seamless transfer to battery when power goes down. No relays to fail or "glitches" to confuse processors and controllers.

#### Optional Centri Series - MU models available

- Remote Monitoring
- Load Voltage and Current
- Battery Voltage
- Power supply voltage if present
- AC Mains Voltage
- System Temperature
- Remote Control
- Battery backup connect/disconnect
- Internally hosted webpage, plug-and-play, no additional software required
- Internal data storage via SD card and downloadable .CSV file




BMS (1RU) Weight - 7.5 lbs 1.75" H x 19" W x 9.5" D

| Model<br>Number | Amps<br>(Max) | Output<br>Voltage<br>VDC | Input<br>Voltage<br>VAC | Panel<br>Height | Weight<br>(lbs) | Suggested<br>Battery<br>Capacity | Disconnect/<br>Reconnect<br>VDC | Meters |
|-----------------|---------------|--------------------------|-------------------------|-----------------|-----------------|----------------------------------|---------------------------------|--------|
| BMS-12-75       | 75            | 13.8                     | 110 or 220              | 1.75″           | 7.5             | 60-120 Ah                        | 10.4 / 12.5                     | NO     |
| BMS-24-40       | 75            | 27.5                     | 110 or 220              | 1.75″           | 7.5             | 30-60 Ah                         | 20 / 25                         | NO     |
| BMS-48-20       | 40            | 56.0                     | 110 or 220              | 1.75″           | 7.5             | 15-30 Ah                         | 42 / 50                         | NO     |
| BMS-360-12      | 75            | 13.8                     | 110 or 220              | 3.5″            | 12.5            | 80-240 Ah                        | 10.4 / 12.5                     | YES    |
| BMS-360-24      | 75            | 27.5                     | 110 or 220              | 3.5″            | 12.5            | 40-125 Ah                        | 20 / 25                         | YES    |
| BMS-360-48      | 40            | 56.0                     | 110 or 220              | 3.5″            | 12.5            | 20-65 Ah                         | 42 / 50                         | YES    |
| BMS-360-12-MU   | 75            | 13.8                     | 110 or 220              | 3.5″            | 12.5            | 80-240 Ah                        | 10.4 / 12.5                     | YES    |
| BMS-360-24-MU   | 75            | 27.5                     | 110 or 220              | 3.5″            | 12.5            | 40-125 Ah                        | 20 / 25                         | YES    |
| BMS-360-48-MU   | 40            | 56.0                     | 110 or 220              | 3.5″            | 12.5            | 20-65 Ah                         | 42 / 50                         | YES    |

## BATTERY CHARGERS & BACKUP SYSTEMS

## **BMS Series**

Rack Mount Battery Management System



Front & Rear of BMS-600-MU & BMS-1000-MU Version Shown

| Model<br>Number | Max<br>Current | Boost<br>Charge<br>Voltage | Float<br>Charge<br>Voltage | Panel<br>Height | Suggested<br>Battery<br>Capacity |
|-----------------|----------------|----------------------------|----------------------------|-----------------|----------------------------------|
| BMS-600-12      | 40             | 14.4                       | 13.8                       | 3.5″            | 135-400 Ah                       |
| BMS-600-24      | 21             | 28.8                       | 27.6                       | 3.5″            | 70-210 Ah                        |
| BMS-600-48      | 10.5           | 57.6                       | 55.2                       | 3.5″            | 35-105 Ah                        |
| BMS-600-12-MU   | 40             | 14.4                       | 13.8                       | 3.5″            | 135-400 Ah                       |
| BMS-600-24-MU   | 21             | 28.8                       | 27.6                       | 3.5″            | 70-210 Ah                        |
| BMS-600-48-MU   | 10.5           | 57.6                       | 55.2                       | 3.5″            | 35-105 Ah                        |
| BMS-1000-12     | 60             | 14.4                       | 13.8                       | 3.5″            | 200-600 Ah                       |
| BMS-1000-24     | 34.7           | 28.8                       | 27.6                       | 3.5″            | 120-350 Ah                       |
| BMS-1000-48     | 17.4           | 57.6                       | 55.2                       | 3.5″            | 60-175 Ah                        |
| BMS-1000-12-MU  | 60             | 14.4                       | 13.8                       | 3.5″            | 200-600 Ah                       |
| BMS-1000-24-MU  | 34.7           | 28.8                       | 27.6                       | 3.5″            | 120-350 Ah                       |
| BMS-1000-48-MU  | 17.4           | 57.6                       | 55.2                       | 3.5″            | 60-175 Ah                        |



Front & Rear of BMS-1600-MU Version Shown

| Model<br>Number | Max<br>Current | Boost<br>Charge<br>Voltage | Float<br>Charge<br>Voltage | Panel<br>Height | Suggested<br>Battery<br>Capacity |
|-----------------|----------------|----------------------------|----------------------------|-----------------|----------------------------------|
| BMS-1600-12     | 100            | 14.4                       | 13.8                       | 3.5″            | 200-600 Ah                       |
| BMS-1600-24     | 55             | 28.8                       | 27.6                       | 3.5″            | 120-350 Ah                       |
| BMS-1600-48     | 27.5           | 57.6                       | 55.2                       | 3.5″            | 60-175 Ah                        |
| BMS-1600-12-MU  | 100            | 14.4                       | 13.8                       | 3.5″            | 200-600 Ah                       |
| BMS-1600-24-MU  | 55             | 28.8                       | 27.6                       | 3.5″            | 120-350 Ah                       |
| BMS-1600-48-MU  | 27.5           | 57.6                       | 55.2                       | 3.5″            | 60-175 Ah                        |

## BATTERY CHARGERS & BACKUP SYSTEMS **LVD Series**

up to 30 amps

Low Voltage Disconnects

#### **Features**

- Disconnects battery at pre-set voltage
- Reconnects battery once power is restored
- Stops battery damage due to excessive discharging

#### **Additional Configurations** LVD-RM SERIES

LVD Mounted on standard 1U -19" EIA rack panel






Weight - 1.75 lbs

5" H x 2" W x 5.5" D



"Original" LVD Series Weight - 1.75 lbs 1.75" H x 8" W x 5" D

50/75 AMP For 12 volt systems up to 75 amps





Weight - 4 lbs 3.5" H x 19" W x 5.25" D

#### Models, Specifications & Pricing

| Model<br>Number | Input<br>Range<br>VDC | Amps<br>(Max) | Disconnect/<br>Reconnect<br>VDC | Weight<br>(lbs) |
|-----------------|-----------------------|---------------|---------------------------------|-----------------|
| LVD-12          | 10-15                 | 75            | 10.4-12.5                       | 1.75            |
| LVD-12-130      | 10-15                 | 130           | 10.4-12.5                       | 4               |
| LVD-12-RM       | 0-15                  | 75            | 10.4-12.5                       | 4               |
| DIN-LVD-12      | 0-15                  | 75            | 10.4-12.5                       | 1.75            |
| LVD-24          | 20-30                 | 50            | 20-25                           | 1.75            |
| LVD-24-100      | 0-20                  | 100           | 20-25                           | 4               |
| LVD-24-RM       | 0-35                  | 50            | 20-25                           | 4               |
| DIN-LVD-24      | 0-35                  | 50            | 20-25                           | 1.75            |
| LVD-48          | 40-60                 | 50            | 42-50                           | 1.75            |
| LVD-48-RM       | 0-60                  | 50            | 42-50                           | 4               |
| DIN-LVD-48      | 0-60                  | 50            | 42-50                           | 1.75            |

## MMBC & MMBB Series

**Battery Backup Isolators** 

#### **Features**

- May be used in 13.8, 27.5, 48.0 VDC systems
- MMBB provides dual diode isolation but without battery
- MMBC provides dual isolation and float charge battery maintenance
- High capacity, handle up to 75 Amps continuous

#### Models, Specifications & Pricing

| Model<br>Number | Input<br>Range<br>VDC | Amps<br>(Max) | Output<br>Current<br>to Battery<br>@ 13.8VDC<br>(Amps) | Output<br>Current<br>to Battery<br>@ 27.5VDC<br>(Amps) | Output<br>Current<br>to Battery<br>@ 55.2VDC<br>(Amps µ≤n) | Suggested<br>Battery<br>Capacity |
|-----------------|-----------------------|---------------|--|--|--|----------------------------------|
| MMBB            | 0-60                  | 75            | N/A  | N/A  | N/A  | N/A                              |
| MMBC            | 0-60                  | 75            | 1-3  | 1-3  | 1-2  | 100 Ah                           |



#### www.duracomm.com

## DC to DC CONVERTERS DC to DC Up Converters

## Features

- DCDC-200-24-48
  - input: 19 to 36 VDC
  - output: 43 to 53 VDC adjustable
  - **output current:** 0 to 4 amps
  - 1500 VAC I/O isolation
  - Protections: short circuit / overload / over voltage / overheat
  - Cooling by free air convection
- DCDC-500-24-48
  - **input:** 19 to 72 VDC
  - output: 46 to 60 VDC adjustable
  - output current: 0 to 10 amps
  - 2000 VAC I/O isolation
  - Protections: Short circuit / Overload / Over temperature / Input polarity (by fuse)
  - Forced air cooling by built-in DC fan with fan speed control function
  - Output DC-OK Signal
  - Built-in remote On / Off control
  - Built-in remote sense function
- DCDC-24-48
  - input: 19 to 72 VDC including negative voltages
  - **output:** 46 to 60 VDC adjustable
  - output current: 0 to 21 amps
  - Low Voltage Disconnect (select models)
  - Voltage / Amperage Selectable Meter
  - Forced air cooling by built-in DC fan with fan speed control function
  - Output DC-OK Signal
  - Built-in remote On / Off control
  - Built-in remote sense function
  - 2000 VAC I/O isolation
  - Protections: short circuit / overload / over voltage / overheat





#### Models, Specifications & Pricing

| Model<br>Number | Input<br>Range<br>VDC | Output<br>Voltage<br>VDC | Output<br>Range<br>VDC | Output<br>Current<br>(Amps) | RC &<br>DC OK | Disconnetct /<br>Recoonect<br>VDC | Weight<br>(lbs) |
|-----------------|-----------------------|--------------------------|------------------------|-----------------------------|---------------|-----------------------------------|-----------------|
| DCDC-200-24-48  | 19-36                 | 48                       | 43-53                  | 4.2                         | NO            | N/A                               | 4.5             |
| DCDC-500-24-48  | 19-72                 | 48                       | 46-60                  | 10.5                        | YES           | N/A                               | 4.5             |
| DCDC-130-12     | 72-144                | 12                       | 11-15                  | 60                          | NO            | N/A                               | 12              |
| DCDC-130-24     | 72-144                | 24                       | 23-30                  | 40                          | NO            | N/A                               | 12              |
| DCDC-130-48     | 72-144                | 48                       | 46-60                  | 20                          | NO            | N/A                               | 12              |
| DCDC-24-12      | 20-30                 | 12                       | 11-15                  | 60                          | YES           | 23/25                             | 12              |
| DCDC-24-48      | 20-30                 | 48                       | 46-60                  | 20                          | YES           | 23/25                             | 12              |
| DCDC-48-24      | 40-60                 | 24                       | 23-30                  | 40                          | YES           | 44/50                             | 12              |





1.11<u>111111.</u>.....

BACK

## DC to DC CONVERTERS DC to DC Down Converters

#### Features

200 watt models

- 1500 VAC I/O isolation
- Protections: short circuit / overload / over voltage / overheat
- Cooling by free air convection
  - DCDC-200-48-24
    - input: 36 to 72 VDC
    - output: 23 to 30 VDC adjustable
    - output current: 0 to 8.4 amps
  - DCDC-200-48-12
    - input: 36 to 72 VDC
    - output: 11 to 16 VDC adjustable
    - output current: 0 to 34 amps

500 watt models

- 2000 VAC I/O isolation
- Protections: Short circuit / Overload / Over temperature / Input polarity (by fuse)
- Forced air cooling by built-in DC fan with fan speed control function
- Output DC-OK Signal
- Built-in remote On / Off control
- Built-in remote sense function
  - DCDC-500-48-24
    - input: 36 to 72 VDC
    - output: 23 to 30 VDC adjustable
    - output current: 0 to 21 amps
    - DCDC-500-48-12
      - input: 36 to 72 VDC
      - output: 11 to 15 VDC adjustable
    - output current: 0 to 40 amps

1000 watt models

- Low Voltage Disconnect (select models)
- Voltage / Amperage Selectable Meter
- Forced air cooling by built-in DC fan with fan speed control function
- Output DC-OK Signal
- Built-in remote On / Off control
- Built-in remote sense function
- 2000 VAC I/O isolation
- Protections: short circuit / overload / over voltage / overheat
  - DCDC-48-24
    - input: 36 to 72 VDC
    - output: 23 to 30 VDC adjustable
    - output current: 0 to 40 amps
  - DCDC-48-12
    - input: 36 to 72 VDC
    - output: 11 to 15 VDC adjustable
    - output current: 0 to 60 amps

#### Models, Specifications & Pricing

| Model<br>Number | Input<br>Range<br>VDC | Output<br>Voltage<br>VDC | Output<br>Range<br>VDC | Output<br>Current<br>(Amps) | RC &<br>DC OK | Disconnetct /<br>Recoonect<br>VDC | Weight<br>(lbs) |
|-----------------|-----------------------|--------------------------|------------------------|-----------------------------|---------------|-----------------------------------|-----------------|
| DCDC-200-48-24  | 36-72                 | 24                       | 23-30                  | 8.4                         | NO            | N/A                               | 4.5             |
| DCDC-200-48-12  | 36-72                 | 12                       | 11-16                  | 16                          | NO            | N/A                               | 4.5             |
| DCDC-500-48-24  | 19-72                 | 24                       | 23-30                  | 21                          | YES           | N/A                               | 4.5             |
| DCDC-500-48-12  | 19-72                 | 12                       | 11-16                  | 40                          | YES           | N/A                               | 4.5             |
| DCDC-48-24      | 40-60                 | 24                       | 23-30                  | 40                          | YES           | 44/50                             | 12              |
| DCDC-48-12      | 40-60                 | 12                       | 11-16                  | 60                          | YES           | 44/50                             | 12              |



BACK

3.5" H x 19" W x 5" D





Weight - 12 lbs 3.5" H x 19" W x 11" D



## POWER MODULES/REPLACEMENT PARTS P Series

#### Features

- Adjustable, single output voltage power supplies
- Built-in EMI filter
- Protections: short circuit / overload / over voltage
- 110 / 220 VAC input switch selectable
- Manufactured to ISO 9001
- Quality Assurance

#### Models, Specifications & Pricing

| Model<br>Number | Output<br>Current<br>(Amps) | Output<br>Voltage<br>VDC | Input<br>Voltage<br>VAC | Weight<br>(lbs) |
|-----------------|-----------------------------|--------------------------|-------------------------|-----------------|
| P-600-13.8      | 50                          | 12-15                    | 110 or 220              | 4.5             |
| P-600-27        | 24                          | 24-29                    | 110 or 220              | 4.5             |

## **SM Series**

#### Features

- Adjustable DC output voltage
- 110 / 220 VAC input switch selectable
- Protections: short circuit / overload / overheat
- Forced air temperature controlled fan cooling
- Rail mount bracket included
- Manufactured to ISO 9001 Quality Assurance

#### Models, Specifications & Pricing

| Model<br>Number | Output<br>Current<br>(Amps) | Output<br>Voltage<br>VDC | Input<br>Voltage<br>VAC | Weight<br>(Ibs) |
|-----------------|-----------------------------|--------------------------|-------------------------|-----------------|
| SM-25           | 25                          | 12-15                    | 110 or 220              | 3               |
| SM-1228         | 12                          | 25-28                    | 110 or 220              | 3               |
| SM-250-48       | 5                           | 43-53                    | 110 or 220              | 3               |

## **PFC Series**

#### Features

- Universal AC input/Full range
- Built-in active PFC function, PF>0.94
- Withstand 300VAC surge input for 5 seconds
- Cooling fan On-Off control
- Stand by 5V@0.3A
- DC-OK Signal
- Current sharing up to 2400W(3+1)
- Remote sense function
- Short circuit / Overload / Over voltage / Over temperature protects

#### Models, Specifications & Pricing

| Model<br>Number | Output<br>Current<br>(Amps) | Output<br>Voltage<br>VDC | lnput<br>Voltage<br>VAC | Weight<br>(lbs) |
|-----------------|-----------------------------|--------------------------|-------------------------|-----------------|
| PFC-600-13.8    | 45                          | 11-14.5                  | 85-264                  | 3.5             |
| PFC-600-27      | 24                          | 21.6-28.8                | 85-264                  | 3.5             |
| PFC-600-48      | 13                          | 44-56.5                  | 85-264                  | 3.5             |





Weight - 3.5 lbs 2.5"H x 4.125"W x 8.625"D



RoHS

2.5" H x 11" W x 5" D





#### BACK POWER MODULES/REPLACEMENT PARTS SL Rack

#### **Features**

- Sturdy steel shelf holds any DPS power supply •
- Pre-drilled for easy power supply mounting
- 5.25" high rack face is black powder coated to match other equipment
- 19" width fits standard EIA rack

#### Models, Specifications & Pricing

| Model<br>Number | Weight<br>(lbs) |  |
|-----------------|-----------------|--|
| SL RACK         | 8               |  |



DuraComm

Weight - 8 lbs Depth - 8.625"

## **DIN-MB** Series

#### **Features**

- Universal mounting bracket for DIN applications .
- DIN-MB supports up to 4 lbs •
- DIN-MB-L supports up to 12 lbs

#### Models, Specifications & Pricing

| Model<br>Number | Weight<br>(lbs) |
|-----------------|-----------------|
| DIN-MB          | 0.5             |
| DIN-MB-L        | 1.5             |

#### **DIN-MB**



Weight - .5 lbs 5" H x 5.25" W x 2" D

B-6V-12A

### **DIN-MB-L**



Weight - 1.5 lbs 9.75" H x 3.25" W x 8" D

## **Battery**



B-12V-7A

#### Models, Specifications & Pricing

| Model<br>Number | DuraComm<br>Model<br>Number |                           | Output<br>VDC | Internal<br>Battery |
|-----------------|-----------------------------|---------------------------|---------------|---------------------|
| B-12V-100A      | 379-0007                    | Battery for PS Series     | 12            | 100 Ah              |
| B-12V-50A       | 379-0006                    | Battery for PS Series     | 12            | 50 Ah               |
| B-12V-34A       | 379-0005                    | Battery for PS Series     | 12            | 35 Ah               |
| B-12V-14A       | 379-0004                    | Battery for EH Series     | 12            | 14 Ah               |
| B-12V-7A        | 379-0001                    | Battery for LPB-12&LPB-15 | 12            | 7 Ah                |
| B-6V-12A        | 379-0002                    | Battery for LPB-12H       | 12            | 12 Ah               |



#### www.duracomm.com

## **TERMS and CONDITIONS**

BACK

#### ALL PRICES, TERMS & CONDITIONS ARE SUBJECT TO CHANGE WITHOUT NOTICE

- Payment Terms:
  - 1%10/net30 days 1% discount for payment received within 10 days of invoice date (excluding payment via credit card), otherwise Net 30 days with approved credit. Accounts exceeding 30 days on any invoice are subject to credit hold and a 1.5% cumulative late charge will be added monthly to past due invoices.
- Credit Card
  - MasterCard, Visa, Discover and American Express credit cards are accepted at time of order placement. Credit card payments will be charged an additional merchant service fee of 3.5%.
- International All sales outside of the United States and Canada require prepay wire transfer.
- **Shipping:** Shipments are FOB DuraComm warehouse. Orders will be shipped by UPS Ground service unless otherwise directed by customer, in which case customer will absorb additional freight and handling charges as applicable. DuraComm will prepay and bill to Buyer all shipping, handling and insurance (if requested) charges on all orders, unless otherwise specified at the time of the order. Drop shipping to alternate locations is available. Customer is responsible for any damage claims.
- Handling Charges: There is a \$3.00 per shipment handling fee.
- Warranty: Effective March 1, 2014 DuraComm warrants to the initial end user, each power supply manufactured by DuraComm to be free from defects in material and workmanship when in normal use and service for a period of **three** years from the date of purchase from an authorized DuraComm dealer.
- Returns & Repairs: All repairs are to be performed by DuraComm unless authorized in advance. Returns MUST be accompanied by a Return Merchandise Authorization (RMA) number obtained from DuraComm. This number must be clearly marked on shipping carton and address label. All returns must be shipped prepaid to DuraComm.
  - Collect shipments will be refused. Units returned as defective, which prove to operate within specifications will be returned COD.
  - Merchandise returned for credit will be charged a 20% restock fee.
  - Custom products are NO CANCEL NO RETURN.

#### All Returns must be sent to: DuraComm 6655 Troost Avenue Kansas City, MO 64131

DuraComm is a registered trademark of DuraComm Corporation Copyright © 2018 DuraComm Corporation All Rights Reserved Catalog Version MAY-2021 Prices and specifications subject to change without notice







**DuraComm Corporation** 6655 Troost Avenue Kansas City, MO 64131

Tel: 1.800.467.6741 or 816.472.5544 Fax: 1.800.825.1403 or 816.472.0959

> www.duracomm.com Email: sales@duracomm.com

