## EAF-150-BAT-ISM-CP-1.5GPM-AER-12S-IQ-FCT

(General Model Name: EAF150-ISM CP FAUCET W/12 SEC TIMEOUT) Discontinued



**CODE NUMBER** 

3335082

#### DESCRIPTION

Battery Power Supply, Integrated Side Mixer, Polished Chrome Finish, 1.5 gpm, Aerated Spray, Infrared Sensor, Optima® Battery-Powered Deck-Mounted Mid Body.

#### **DETAILS**

• Flow Rate: 1.5 gpm (5.7 Lpm) (1.5GPM)

• Spray Type: Aerated (AER) Sensor Type: Infrared Mounting Type: Single Hole

• Power Supply: Battery (BAT) • Temperature Mixer: Integrated Side Mixer (ISM)

• Finish: Polished Chrome (CP)

• Factory Default Timeout: 12 seconds • Factory Default Gallons per Cycle: 0.3

#### **FEATURES**

Commercial Grade, ADA Compliant, Electronic, Sensor-Activated, Cast Brass Hand Washing Faucet with the following features:

- Double Infrared Sensors with Automatic Setup and Indicator Light
- Automatic Self-adapting Sensor Technology
- Low Battery Indicator
- Magnetic Solenoid Valve
- Water Supply Connection with Flexible High-pressure Hose and
- 6 Volt Lithium 2CR5 Commercial Battery included
- Appropriate Mounting Hardware included
- Optional 24 Hour Sentinel Activation
- IQ-Click feature permits activation of continuous run and temporary off modes

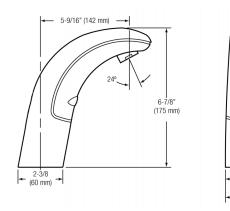
#### **ELECTRICAL SPECIFICATIONS**

- Battery Life: 3 years 8,000 cycles/month o Optional power harvesting significantly extends service life
- Sensor Range: 4"-5" (102-127mm) • Timeout Adjustment Settings: 12s

### **DOWNLOADS**

- EAF 100/150 Installation Instructions
- EAF 100/150 (SP) Installation Instructions
- Faucet Spray Heads Repair and Maintenance Guide
- Optima Plus EAF 150 Repair and Maintenance Guide
- Trim Plate Guide
- Additional Downloads





#### **COMPLIANCES & CERTIFICATIONS**





























SLOAN

2-3/8

(60 mm)

2-3/4 (70 mm)

(ADA Compliant, ASME A112.18.1 Compliant, CEC Compliant, cUPC Certified, UPC Certified, UPC Low Lead Compliant, cUPC Low Lead Compliant, EPD, HPD, IAPMO, WaterSense Listed, Proposition 65, TAS, WELL Building Standard)

#### **NOTES**

All information contained within this document subject to change without notice.

Looking for other variations of the EAF-150 product? View the general spec sheet with all options.

Find a matching soap dispenser for this faucet. Find a compatible sink for this faucet.

#### WARRANTY

View Warranty Information

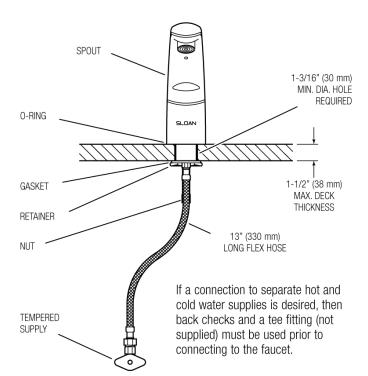


(General Model Name: EAF150-ISM CP FAUCET W/12 SEC TIMEOUT)

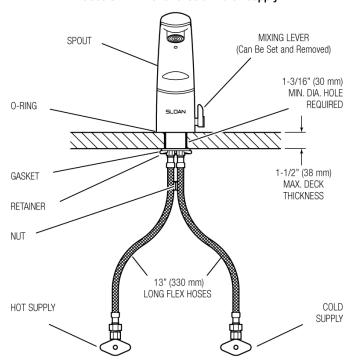
Discontinued

#### **ROUGH-IN**

# EAF-150 AND EAF-150-IC Faucets with Single Line Water Supply



## EAF-150-ISM, EAF-150-ISM-IC AND EAF-150-ISM-DPU-IC Faucets with Hot and Cold Water Supply



Phone: 800.982.5839 • Fax: 800.447.8329 • sloan.com