

#### **AGENDA**

## BOARD OF SUPERVISORS, COUNTY OF MONO STATE OF CALIFORNIA

Meeting Location: Board Chambers, 2nd Fl., County Courthouse, 278 Main St., Bridgeport, CA 93517

#### Special Meeting August 10, 2023

**NOTE:** In compliance with the Americans with Disabilities Act, if you need special assistance to participate in this meeting, please contact the Clerk of the Board at (760) 932-5530 or bos@mono.ca.gov. Notification 48 hours prior to the meeting will enable the County to make reasonable arrangements to ensure accessibility to this meeting (See 42 USCS 12132, 28CFR 35.130).

Full agenda packets are available for the public to review in the Office of the Clerk of the Board (Annex I - 74 North School Street, Bridgeport, CA 93517) and online at http://monocounty.ca.gov/bos. Any writing distributed less than 72 hours prior to the meeting will be available for public inspection in the Office of the Clerk of the Board and online.

UNLESS OTHERWISE SPECIFIED BY TIME, ITEMS SCHEDULED FOR EITHER THE MORNING OR AFTERNOON SESSIONS WILL BE HEARD ACCORDING TO AVAILABLE TIME AND PRESENCE OF INTERESTED PERSONS. PUBLIC MAY COMMENT ON AGENDA ITEMS AT THE TIME THE ITEM IS HEARD.

9:00 AM Call meeting to Order

Pledge of Allegiance

#### 1. OPPORTUNITY FOR THE PUBLIC TO ADDRESS THE BOARD

Opportunity for the public to address the Board on items of public interest that are within the subject matter jurisdiction of the Board. (Speakers may be limited in speaking time dependent upon the press of business and number of persons wishing to address the Board.) Please refer to the Teleconference Information section to determine how to make public comment for this meeting via Zoom.

#### 2. AGENDA ITEMS

#### A. TELECONFERENCE INFORMATION

This meeting will be held in person at the location listed above. Additionally, a teleconference location will be available where the public and members of the Board may participate by electronic means.

- 1. Mammoth Teleconference Location for meetings held on the first and second Tuesday of each month Mono Lake Room of the Mono County Civic Center, First Floor, 1290 Tavern Road, Mammoth Lakes, CA. 93546;
- 2. Bridgeport Teleconference Location for meetings held on the third Tuesday of each Month Mono County Courthouse, Second Floor Board Chambers, 278 Main Street, Bridgeport, CA. 93517;
- 3. Zoom Webinar.

Members of the public may participate via the Zoom Webinar, including listening to the meeting and providing public comment, by following the instructions below. To join the meeting by computer:

Visit https://monocounty.zoom.us/j/82145476240 or visit https://www.zoom.us/, click on "Join A Meeting" and enter the Zoom Webinar ID 821 4547 6240.

To provide public comment, press the "Raise Hand" button on your screen.

To join the meeting by telephone:

Dial (669) 900-6833, then enter Zoom Webinar 821 4547 6240.

To provide public comment, press \*9 to raise your hand and \*6 to mute/unmute.

If you are unable to join the Zoom Webinar of the Board meeting, you may still view the live stream of the meeting by visiting:

https://monocounty.granicus.com/MediaPlayer.php?publish\_id=313182cf-0ac8-4275-8f7b-c4ae0c806482

#### B. Public Hearing Fiscal Year 2023-24 Recommended Budget

Departments: County Administrative Office

6 hours

(Mary Booher, Interim County Administrative Officer) - This special meeting is for the purpose of conducting a public hearing regarding the FY 2023-2024 Recommended Budget, prior to adoption on September 12, 2023. The 2023-24 Recommended Budget and policy items will be presented for comment and direction from the Board. Members of the public may provide testimony in Bridgeport, or at the Mammoth Lakes Civic Center, or via zoom.

**Recommended Action:** Provide direction to staff on FY 2023-24 Recommended Budget and policy items for inclusion in the Final Budget that will return to the Mono County Board for adoption on September 12, 2023.

**Fiscal Impact:** The Mono County FY 2023-24 Recommended Budget is for \$119,686,260 in appropriations, offset by \$110,091,530 in revenue and \$9,594,730 in fund balance. The General Fund portion of the FY 2023-24 Recommended Budget for is for \$48,674,995 in expenditures, offset by \$49,066,215 in revenue and \$1,112,000 in fund balance.

#### **ADJOURN**



### SPECIAL MEETING AGENDA REQUEST

☐ Print

MEETING DATE August 10, 2023 DEPARTMENT

ADDITIONAL DEPARTMENTS

TIME REQUIRED

SUBJECT

TELECONFERENCE INFORMATION

TELECONFERENCE INFORMATION

BEFORE THE

BOARD

#### **AGENDA DESCRIPTION:**

(A brief general description of what the Board will hear, discuss, consider, or act upon)

This meeting will be held in person at the location listed above. Additionally, a teleconference location will be available where the public and members of the Board may participate by electronic means.

- Mammoth Teleconference Location for meetings held on the first and second Tuesday of each month Mono Lake Room of the Mono County Civic Center, First Floor, 1290 Tavern Road, Mammoth Lakes, CA. 93546;
- 2. Bridgeport Teleconference Location for meetings held on the third Tuesday of each Month Mono County Courthouse, Second Floor Board Chambers, 278 Main Street, Bridgeport, CA. 93517;
  - 3. Zoom Webinar.

Members of the public may participate via the Zoom Webinar, including listening to the meeting and providing public comment, by following the instructions below.

To join the meeting by computer:

Visit https://monocounty.zoom.us/j/82145476240 or visit https://www.zoom.us/, click on "Join A Meeting" and enter the Zoom Webinar ID 821 4547 6240.

To provide public comment, press the "Raise Hand" button on your screen.

To join the meeting by telephone:

Dial (669) 900-6833, then enter Zoom Webinar 821 4547 6240.

To provide public comment, press \*9 to raise your hand and \*6 to mute/unmute.

If you are unable to join the Zoom Webinar of the Board meeting, you may still view the live stream of the meeting by visiting: https://monocounty.granicus.com/MediaPlayer.php?publish\_id=313182cf-0ac8-4275-8f7b-c4ae0c806482

RECOMMENDED ACTION:	
FISCAL IMPACT:	
CONTACT NAME: PHONE/EMAIL: /	

SUBMIT THE ORIGINAL DOCUMENT WITH

**SEND COPIES TO:** 

#### ATTACHMENTS TO THE OFFICE OF THE COUNTY ADMINISTRATOR PRIOR TO 5:00 P.M. ON THE FRIDAY 32 DAYS PRECEDING THE BOARD MEETING

MINUTE ORDER RE	EQUESTED:		
ATTACHMENTS:			
Click to download			٦
No Attachments Available			
History			
Time	Who	Approval	



### SPECIAL MEETING AGENDA REQUEST

■ Print

MEETING DATE August 10, 2023 DEPARTMENT

ADDITIONAL DEPARTMENTS

**TIME REQUIRED** 6 hours

**SUBJECT** Public Hearing Fiscal Year 2023-24

Recommended Budget

PERSONS APPEARING BEFORE THE

**BOARD** 

Mary Booher, Interim County Administrative Officer

#### **AGENDA DESCRIPTION:**

(A brief general description of what the Board will hear, discuss, consider, or act upon)

This special meeting is for the purpose of conducting a public hearing regarding the FY 2023-2024 Recommended Budget, prior to adoption on September 12, 2023. The 2023-24 Recommended Budget and policy items will be presented for comment and direction from the Board. Members of the public may provide testimony in Bridgeport, or at the Mammoth Lakes Civic Center, or via zoom.

#### **RECOMMENDED ACTION:**

Provide direction to staff on FY 2023-24 Recommended Budget and policy items for inclusion in the Final Budget that will return to the Mono County Board for adoption on September 12, 2023.

#### **FISCAL IMPACT:**

The Mono County FY 2023-24 Recommended Budget is for \$119,686,260 in appropriations, offset by \$110,091,530 in revenue and \$9,594,730 in fund balance. The General Fund portion of the FY 2023-24 Recommended Budget for is for \$48,674,995 in expenditures, offset by \$49,066,215 in revenue and \$1,112,000 in fund balance.

**CONTACT NAME:** Megan Chapman

PHONE/EMAIL: 7609241836 / mchapman@mono.ca.gov

SUBMIT THE ORIGINAL DOCUMENT WITH
ATTACHMENTS TO THE OFFICE OF
THE COUNTY ADMINISTRATOR
PRIOR TO 5:00 P.M. ON THE FRIDAY
32 DAYS PRECEDING THE BOARD MEETING

CE	NID	CO		. S	$T \cap$	١-
OE	ND.	$\mathbf{c}$	T I E		ıu	<b>,</b> .

MINU <sup>-</sup>	TE C	RDER	REQ	<b>UES</b>	TED:
-------------------	------	------	-----	------------	------

▼ YES □ NO

#### **ATTACHMENTS:**

1	
	Click to download

	Budget hearings staff report
ם	FY 2023-24 Supplemental
ם	FY 2023-24 Recommended Budget
D	<u>Proof Of Publication</u>

#### History

Time	Who	Approval
8/8/2023 11:32 AM	County Counsel	Yes
8/7/2023 11:34 AM	Finance	Yes
8/8/2023 11:34 AM	County Administrative Office	Yes

### ACTING COUNTY ADMINISTRATIVE OFFICER COUNTY OF MONO

Mary Booher

www.mono.ca.gov



August 15, 2023

To: Mono County Board of Supervisors

BOARD OF SUPERVISORS From: Mary Booher, Interim County Administrative Officer

RE: FY 2023-24 Recommended Budget

Strategic Plan Focus Areas Met

# ☐ A Thriving Economy☐ Safe and Healthy Communities☐ Sustainable Public Lands☐ Workforce & Operational Excellence

I am pleased to present the 2023-24 Recommended Budget for Board consideration during the Public Hearing scheduled for this purpose.

The budget process in Mono County was different in 2023-24, based on changes in leadership, and the opportunity to engage in budget discussions over a few months, rather than the traditional 2-3 days of budget hearings. Some of the highlights of this process include:

- The adoption of guidelines for the use of one-time funds in April.
  - Budget workshops in May, during which the Board gave staff direction on the use of current one-time funds. Some of the direction resulted in budget adjustments for FY 2022-23. Other items were included in the preliminary budget, adopted in June, and others are included as part of the 2023-24 Recommended Budget. Additional items are included as policy items for Board direction during the 2023-24 budget hearings.
  - Department Heads have been providing department overviews to the Board during regular Board meetings since May.
  - The Board adopted a preliminary budget in June, to ensure appropriations in place to begin the fiscal year.
  - The Recommended Budget was published on July 31, 10 days prior to the August 10 budget hearing.

The budget hearings on August 10 is comprised of 2 documents, the recommended budget, available <a href="here">here</a>, and the attached supplemental requests. The supplemental requests are items that came to attention of staff after the budget system was closed, so that we could meet the publication deadline. Including these as supplementals at this point reduce the need for budget adjustments in the future. These items will be

#### Jennifer Kreitz / District I

Rhonda Duggan / District 2

Lynda Salcido / District 5

VICE CHAIR
John Peters / District 4
Bob Gardner / District 3

**COUNTY DEPARTMENTS** ASSESSOR Hon. Barry Beck DISTRICT ATTORNEY Hon. David Anderson SHERIFF / CORONER Hon. Ingrid Braun ANIMAL SERVICES Chris Mokracek (Interim) BEHAVIORAL HEALTH Robin Roberts COMMUNITY DEVELOPMENT Wendy Sugimura COUNTY CLERK-RECORDER Scheereen Dedman **COUNTY COUNSEL** Stacey Simon, Esq. ECONOMIC DEVELOPMENT Jeff Simpson **EMERGENCY MEDICAL SERVICES** Bryan Bullock **FINANCE** 

FINANCE
Janet Dutcher
CPA, CGFM, MPA
INFORMATION
TECHNOLOGY
Milan Salva (Interim)
PROBATION

Karin Humiston
PUBLIC HEALTH
Kathy Peterson (Interim)

PUBLIC WORKS
Paul Roten
SOCIAL SERVICES

Kathy Peterson

Page 2 of 2 August 4, 2023

reviewed and will be included in the final budget for adoption if Board consensus is to do so.

As part of the Recommended Budget, there is a list of Policy Items for Board consideration. The recommended budget reflects the current level of service, and the Policy Items are new positions or requests for financial support that are not currently being provided. The Board will discuss each individual item and provide staff with a consensus about which items should be included in the final budget presented for adoption.

# SUPPLEMENTAL BUDGET REQUESTS

	INTY OF MON PLEMENTAL BU	IO IDGET REQUEST			
Department Name:		Community Development		Date:	8/4/2023
	ared by:	Wendy Sugimura		Phone:	760-924-1814
Action Line Ite	Type - em Increase: + *	*Make sure revenue increases and use o  *Make sure expenditure decreases are n			l.
Action		Account Name	Approved Budget	Adjustment	Adjusted Budget
+	XXX-XX-XXXXXX		\$XX,XXX.XX	\$XX,XXX.XX	\$XX,XXX.XX
+	187-27-250-15819	Fed: Misc Fed Grants	\$150,000.00	(\$89,991.00)	\$249,990.00
+	187-27-250-32450	Contract Services	\$401,000.00	\$89,991.00	\$490,991.00
Explai	nation (Attach mer	mo) To	tal (Must equal \$0)	\$0.00	
Positio	ion list on Increase: + on Decrease: -				
Action		Position title	Rec. Budget	Adjustment	Rev. Rec. Budget
Explai	nation (Attach mer	mo)			

### Mono County Community Development Department

PO Box 347 Mammoth Lakes, CA 93546 760.924.1800, fax 924.1801 commdev@mono.ca.gov PO Box 8 Bridgeport, CA 93517 760.932.5420, fax 932.5431 www.monocounty.ca.gov

Date: August 10, 2023

To: Mono County Board of Supervisors

From: Wendy Sugimura, Director

RE: Supplemental Budget Request for the Multi-Jurisdictional Hazard Mitigation Plan Grant

The Community Development Department has been working with the California Office of Emergency Services (CalOES) for funding from the Federal Emergency Management Agency (FEMA) to update the Multi-Jurisdictional Hazard Mitigation Plan (MJHMP) that covers the Town of Mammoth Lakes and Mono County. The MJHMP is current and expires in 2024.

Grant funding in the amount of \$179,982 was recently awarded. The project requires a 10% match of \$19,980 for a total project cost of \$199,980. Staff attended a grant meeting with CalOES on July 24, 2023. The Community Development Department is requesting half of the project cost be programmed in FY 23-24 to enable initiation of the project.

Wendy Sugimura is out of the office the week of the budget hearings; please contact Acting Director Brent Calloway (760-924-1805, <a href="mailto:bcalloway@mono.ca.gov">bcalloway@mono.ca.gov</a>) with any questions.

	INTY OF MON PLEMENTAL BU	NO JDGET REQUEST				
	rtment Name:	EMS		Date:	8/4/2023	
Prepa	ared by:	Megan Chapman		Phone:	760-924-1836	
	em Increase: + *	*Make sure revenue increases and use of **Make sure expenditure decreases are ne			stment column	
Action	Account Number	Account Name	Approved Budget	Adjustment	Adjusted Budget	
	XXX-XX-XXX-XXXX	1	\$XX,XXX.XX	_		
•	///·//		ΨΛΛ,ΛΛΛ.ΛΛ	ΨΛΛ,ΛΛΛ.ΛΛ	ΨΛΛ,ΛΛΛ.ΛΛ	
				<b>#</b> 0.00		
Explai	nation (Attach me	mo) Tot	al (Must equal \$0)	\$0.00		
	ion list					
	on Increase: +					
Position <b>Action</b>	on Decrease: -  Department	Position title	Rec. Budget	Adjustment	Rev. Rec. Budget	
ACUUII				-		
-	EMS	Emercency Medical Technitian	4	1	3	
+	EMS	Paramedic	15	1	16	

**Explanation (Attach memo)** 



# County of Mono EMS Department

Bryan Bullock Chief of Mono County EMS

Date: 8/4/2023

**Subject: EMS Allocation Change Request** 

**Description:** The EMS Department has had a recent resignation of a full-time EMT which has created an open EMT position. There is currently not a posting for a full-time EMT, but we have had a continuous job posting for a full-time Paramedic. Of which we have 4 applications for. The Department has been trending towards Paramedic staffing of ambulances for a few reasons:

- 1. A paramedic/paramedic crew on an ambulance provides the highest level of care for the patients they see. When 2 paramedics can provide ALS (Advanced Life Support) care to a patient simultaneously, that provides the patient with the best possible outcome. With a paramedic/EMT crew, only the paramedic can provide ALS care, and there are many times that patients need multiple treatments within a short amount of time, that an EMT cannot provide because of their limited training.
- 2. It allows for the two paramedics to split up and provide ALS care to multiple patients, that it not possible with a paramedic/EMT crew. An EMT is trained to render BLS (Basic Life Support) only, which drastically limits the type of care a patient receives.
- 3. If a paramedic who has an EMT as a partner takes PTO or needs to take sick time, another paramedic must fill that open spot. We are not allowed to have an EMT/EMT crew on an ambulance.
- 4. In the last MOU, the County removed 3 of the 5 steps in the EMT matrix. This does not give any incentive for an EMT to work full-time with this Department. EMTs within our Department are the only County employees who do not have a 5-step matrix. Suggesting that the County's intention is to eliminate the position through attrition.

With the 4 paramedic applicants we currently have, I would like to interview/test for not only the open paramedic position that will occur at the end of October secondary to a retirement, but also fill this requested allocation change position as well. That will give us the option to immediately fill the two open positions once they become available and eliminate the need to fill those open positions with overtime.

Thank you,

B.B.Morl

	INTY OF MON PLEMENTAL BU	IO IDGET REQUEST			
Depa	rtment Name:	Information Technology CRIS		Date:	8/4/2023
Prepa	ared by:	Megan Chapman		Phone:	760-924-1836
Action Line Ite	Type - em Increase: + **	*Make sure revenue increases and use of *Make sure expenditure decreases are ne		egative in the adju	stment column
Action		Account Name	Approved Budget	Adjustment	Adjusted Budget
+	XXX-XX-XXX-XXXX		\$XX,XXX.XX	\$XX,XXX.XX	\$XX,XXX.XX
+	191-18-001-18100	Transfer in	\$0	(\$145,000)	\$140,500
+	100-10-071-60100	Transfer out GF	\$2,036,458	\$145,000	\$2,176,958
+	191-18-001-53030	Capital Equipment \$5,000	\$89,000	\$3,145,000	\$3,229,500
+	191-18-001-15819	Misc Federal Funding	\$0	(\$3,000,000)	\$3,000,000
Explar	nation (Attach mer	no) Tota	al (Must equal \$0)	NA	
	ion list on Increase: + on Decrease: -				
Action	Department	Position title	Rec. Budget	Adjustment	Rev. Rec. Budget
Explar	nation (Attach mer	no)			



### ACTING COUNTY ADMINISTRATIVE OFFICER COUNTY OF MONO

Mary Booher www.mono.ca.gov

#### **BOARD OF SUPERVISORS**

**CHAIR** 

Rhonda Duggan / District 2

VICE CHAIR

John Peters / District 4

Bob Gardner / District 3 Lynda Salcido / District 5 Jennifer Kreitz / District I

**COUNTY DEPARTMENTS** 

ASSESSOR Hon. Barry Beck

DISTRICT ATTORNEY

Hon. David Anderson

SHERIFF / CORONER Hon. Ingrid Braun

ANIMAL SERVICES

Chris Mokracek (Interim)

BEHAVIORAL HEALTH Robin Roberts

COMMUNITY DEVELOPMENT

Wendy Sugimura

COUNTY CLERK-RECORDER Scheereen Dedman

COUNTY COUNSEL

Stacey Simon, Esq.

**ECONOMIC DEVELOPMENT** 

Jeff Simpson

EMERGENCY MEDICAL

SERVICES

Bryan Bullock

FINANCE

Janet Dutcher

CPA, CGFM, MPA

INFORMATION

TECHNOLOGY

Milan Salva (Interim)

PROBATION Karin Humiston

PUBLIC HEALTH

Kathy Peterson (Interim)

PUBLIC WORKS

Paul Roten

SOCIAL SERVICES Kathy Peterson August 10, 2023

To: Mono County Board of Supervisors

From: Mary Booher, Interim County Administrative Officer

RE: Fund 191 Capital expenditures for Emergency Communications

This supplemental request is to ensure appropriations for the purchase of radios as part of the California Radio Interoperable System (CRIS). This includes federal funding for \$3 million, plus a \$145,000 General Fund contribution for the County's share of costs that exceed the federal funding for the purchase of radios.

This was inadvertently left out of the recommended budget.

	INTY OF MON PLEMENTAL BU	IO IDGET REQUEST			
	Department Name: HHS-Public Health			Date:	8/4/2023
Prepa	ared by:	Stephanie Butters		Phone:	760-932-5587
Action Line Ite	Type - em Increase: + ** em Decrease: - *	*Make sure revenue increases and use of t *Make sure expenditure decreases are ne	gative in the adjust	egative in the adju ment column	stment column
Action		Account Name	Approved Budget	Adjustment	Adjusted Budget
+	XXX-XX-XXXXXX		\$XX,XXX.XX	\$XX,XXX.XX	\$XX,XXX.XX
+	110-51-868-60100	Operating Transfers Out	\$44,938.00	\$1,062.00	\$46,000.00
-	130-41-860-60100	Operating Transfers Out	\$887,202.00	(\$20,968.00)	\$866,234.00
-	130-41-860-60110	Civic Center Rent	\$419,047.00	(\$253,440.00)	\$165,607.00
+	131-41-847-18100	Operating Transfers In	\$363,122.00	(\$451.00)	\$362,671.00
+	133-41-860-18100	Operating Transfers In	\$35,986.00	(\$20,517.00)	\$15,469.00
	/Attack		1 (04)	(\$004.044.00)	
Explai	nation (Attach mer	no) I ota	al (Must equal \$0)	(\$294,314.00)	
Positio	tion list on Increase: + on Decrease: -				
Action		Position title	Rec. Budget	Adjustment	Rev. Rec. Budget
					-
Explai	nation (Attach mer	no)			



# MONO COUNTY HEALTH AND HUMAN SERVICES

**Public Health Division** 

P.O. BOX 476, BRIDGEPORT, CA 93517 PHONE (760) 932-5580 • FAX (760) 924-1831 P.O. BOX 3329, MAMMOTH LAKES, CA 93546 PHONE (760) 924-1830 • FAX (760) 924-1831

DATE: August 10, 2023

TO: Mono County Board of Supervisors

FROM: Stephanie Butters, Fiscal and Administrative Officer

SUBJECT: 23/24 Supplemental Budget Request Form

110-51-868-60100 – Operating Transfers Out Increase by \$1,062 from \$195,474 to \$196,536 due to erroneous change.

#### 130-41-860-60100 – Operating Transfers Out

Decrease by \$20,968 from \$887,202 to \$866,234 due to a data entry error on the operating transfers reconciliation form. Offset is recognized in fund 131 & 133 operating transfers in.

#### 130-41-860-60110 - Civic Center Rent

Decrease by \$253,440 from \$419,047 to \$165,607 due to a data entry error.

#### 131-41-847-18100 – Operating Transfers In

Decrease by \$451 from \$363,122 to \$362,671 due to a data entry error on the operating transfers reconciliation form. Offset is recognized in fund 130 operating transfers out. Correction will balance fund budget.

#### 133-41-860-18100 – Operating Transfer In

Decrease by \$20,517 from \$35,986 to \$15,469 due to a data entry error on the operating transfers reconciliation form. Offset is recognized in fund 130 operating transfers out. Correction will balance fund budget.




# MONO COUNTY **RECOMMENDED BUDGET** 2023-2024



### **Table of Contents**

Mono County Overview	
Mission/Vision1-3	
County Organization Chart	
Department Head List	
Transmittal Letter6-11	
Allocation Tables	
Capital Asset Schedule25-26	
Capital Project List	
Department Policy Items28-74	
Department Budget Summary Sections	
Animal Services (includes: Spray Neuter Trust and Animal Welfare)	
Behavioral Health (includes: Alcohol & Drug program and Mental Health Service Act)	
Clerk-Recorder (includes: Board of Supervisors, Elections, Micrographics and Modernization)	
Community Development (includes: Planning, Planning commission, Building Inspector, Code enforcement, Geothermal	
monitoring, CDD Grants, CASP and Beautification)	
County Administration (includes: Administration, Human Resources, Workforce Development, Public Defender, Veteran	
Services, Farm Advisor, Ag Commissioner, Affordable Housing, CDBG/Home grants, CSA 1, CSA 2, and CSA 5)	
·	
District Attorney (includes: Victim Witness, CalMet grant, DA Diversion Program and Unfair competition fund) 110-113	
Economic Development (includes: Tourism, Community Support groups, Fish Enhancement, Fish & Game ) 114-120 Emergency Medical Services	
- ·	
Finance (includes: Copier pool, Local Assistance, Maddy Funds)	
Health and Human Services (includes: Public Health education, Bio-Terrorism, Environmental Health, Prop 99 Public Health Education and Prop 56 Health Education, Aid Program, General Relief, Senior Program, Public Guardian, Workforce Investment Act, County Children's Trust Fund, WRAP, DSS 1991 Realignment, DSS 2021 Realignment, State Fed Public	
Administration Advances, State Fed Public Program Advances)	
Information Technology (includes: IT Radio and Tech Refresh)	
Non-Departmental (includes: Economic Stabilization, Debt Service, Contributions and Transfers, General Revenues,	
General Reserve, Court MOE, General Fund Contingency, Disaster Assistance, Cannabis Taxes)150-151	
Probation (Juvenile Probation, Probation CCP 2011, YOBG 2011, SB 678 2011, Probation JJCPA 2011, Probation PRCD	
2011, Probation BSCC 2011, Juvenile Activities, Drug Court Grant, Local Innovation 2011 Realignment, Public Health and	
safety Grant Prop 64, Pretrial Release Program, SB 823 Juv Justice Realign Block Grant)152-158	
Public Works (includes: Road, Zones of Benefit, Engineering, State & federal Contstruction, airport Enterprise, Facilities,	
Cemetey Enterprise Fund, Campground Enterprise Fund, Public Safety Power Shutoff, Solid Waste Enterprise, Solid Waste	
Accelerated Landfill closure, Solid Waste Special revenue, Conway Ranch, Motor Pool, and Eastern Sierra Sustainable	
Recreation)	

Sheriff – Coroner (includes: Jail, Court Security, Boating Law enforcement, Searchand Rescue, Off Highway	Vehicle Fund,
Court Security 2011 Realignment, Inmate Welfare Trust, Madicated Assisted Transport, CalAim Path Grant, Fin	gerprint fund
and Sheriff Wellness and Mental Health)	171-176
Appendix	
Appendix I. Detailed Budgets	177-303
Appendix II. Budget Policy	304-314
Appendix II. Budget Glossery	315-319
Appendix IV. General fund transfers	320-321
Appendix V. Mandated Services	322-343



# OUR MISSION

To support all our communities by delivering superior services while protecting our unique rural environment

# OUR **VISION**

Outstanding
Community Services

Quality of Life Beyond Compare

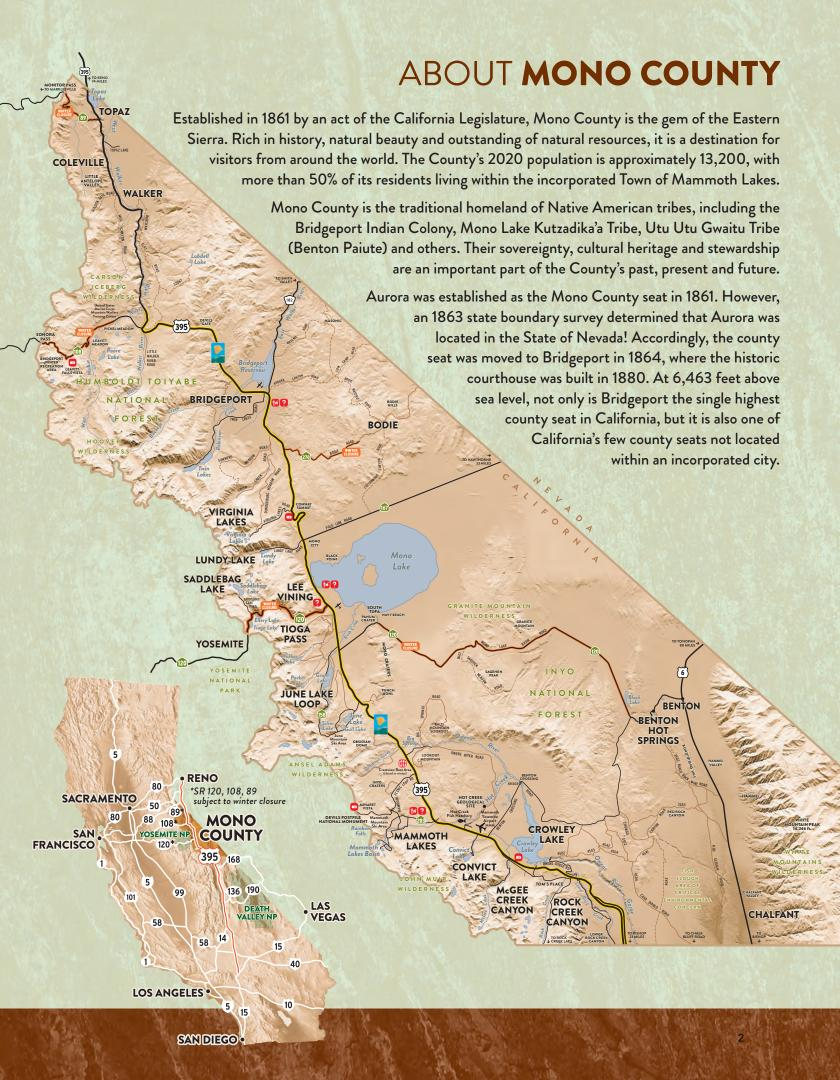
## **OUR VALUES**

Collaboration

Integrity

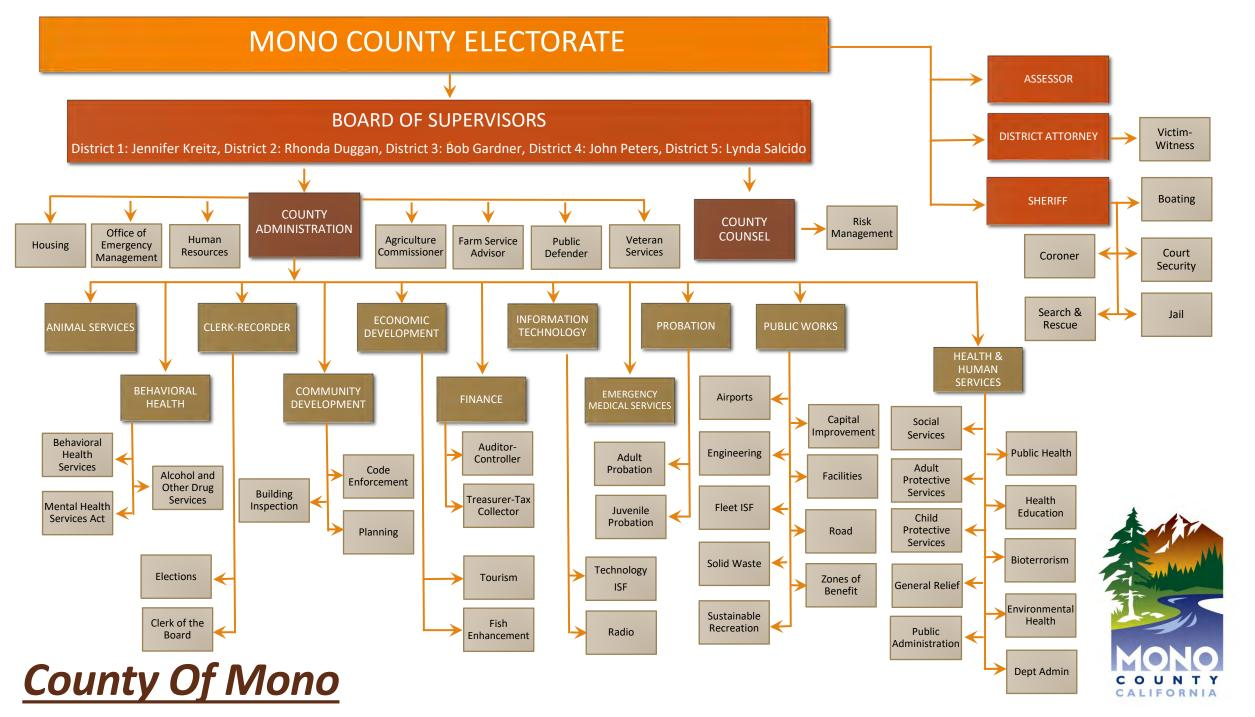
Innovation

Outstanding
Customer Service





Mono County encompasses 3,030 square miles, of which 94% (2,845 square miles) is public land. Its diverse landscape with picturesque seasons, recreational opportunities, and a rural quality of life makes Mono County not only a destination for millions to visit, but a comfortable and welcoming place for individuals and families to call home.



#### **DEPARTMENT HEADS:**

#### **ANIMAL SERVICES**

Chris Mokracek (Interim)

#### **ASSESSOR**

Barry Beck

#### **BEHAVIORAL HEALTH**

**Robin Roberts** 

#### **COUNTY CLERK-RECORDER**

Queenie Barnard

#### **COMMUNITY DEVELOPMENT**

Wendy Sugimura

#### **COUNTY ADMINISTRATION**

Mary Booher (Interim)

Human Resources Division – Jack Conry

Office of Emergency Management – Chris Mokracek

#### **COUNTY COUNSEL**

Stacey Simon

#### **DISTRICT ATTORNEY**

David Anderson

#### **ECONOMIC DEVELOPMENT**

Jeff Simpson

#### **EMERGENCY MEDICAL SERVICES**

Bryan Bullock

#### **FINANCE**

Janet Dutcher

#### **HEALTH AND HUMAN SERVICES**

**Kathy Peterson** 

#### **INFORMATION TECHNOLOGY**

Milan Salva (Interim)

#### **PROBATION**

Karin Humiston

#### **PUBLIC WORKS**

Paul Roten

#### **SHERIFF / CORONER**

Ingrid Braun

### INTERIM COUNTY ADMINISTRATIVE OFFICER COUNTY OF MONO

Mary Booher www.mono.ca.gov



August 10, 2023

Mono County Board of Supervisors,

It is my honor to present the FY 2023-24 recommended budget to the Board for adoption. FY 2022-23 brought an unprecedented winter, with the Main Lodge at Mammoth Mountain Ski area reporting 700 inches of snow, and over 900 inches at the summit. With these record snows, we also saw avalanches that closed Highway 395 for 40 days, severing the County; power outages that lasted a week in the communities of Lee Vining and Bridgeport, while they were isolated due to road closures; homes and commercial buildings damaged due to propane explosions, heavy wet snow on roofs, and flooding once the snow melt began; and various other damages throughout the County. The County declared emergencies twice in response to these storms, with the 2<sup>nd</sup> declaration resulting in state and federal major disaster declarations.

Throughout this seemingly endless winter, one did not have to look far to see heroes among the amazing people in Mono County. Paid and volunteer first responders worked endless hours to ensure the safety of our residents; neighbors helped each other with shoveling snow off of roofs, filling sandbags, hauling firewood, bringing food and supplies, and just being there for each other; state and federal agencies arrived in Mono County providing additional, much-needed resources. While it will take a while for the damage to be repaired, memories of the resilience of the people of Mono County will last far longer than the damage.

Financially, Mono County was able to respond to these events, due to strong fiscal policies that have worked to build the General Reserve and the Fiscal Stabilization Fund to policy levels. Based on experience and training, staff immediately began tracking response costs in order to maximize state and federal reimbursement.

Cool temperatures in March and April resulted in several bodies of water being inaccessible for fishing opener, the traditional start to the summer tourist season, and lower occupancy and visitor rates for our local businesses during the last quarter of the fiscal year. Despite slow transient occupancy tax revenue and significant response costs, the Counties policies mean that our financial position remains strong.

At the state level, California was faced with a significant Governor Newsom released his proposed budget in January with a \$22.5 billion deficit, which increased to \$31.5 billion by May. The legislature did approve and the Governor sign a budget in late June. This budget did include Mono County's highest priority, funding to reimburse the County \$2.3 million (plus an additional \$600,000 for the other taxing agencies in the County) for Vehicle License Fee (VLF) revenue that was not reimbursed by the state through the Educational Reserve Augmentation Fund (ERAF) as required by the Triple Flip, due to our school districts being Basic Aid districts.

Nationally, inflation hit the peak of 9.06% in June, 2022 before dropping to the current rate of 2.97%. This has resulting in higher interest rates, significantly slowing the real

#### **BOARD OF SUPERVISORS**

CHAIR Rhonda Duggan / District 2 <u>VICE CHAIR</u> John Peters / District 4 Bob Gardner / District 3 Lynda Salcido / District 5 Jennifer Kreitz / District I

**COUNTY DEPARTMENTS** ASSESSOR Hon. Barry Beck DISTRICT ATTORNEY Hon. David Anderson SHERIFF / CORONER Hon. Ingrid Braun **ANIMAL SERVICES** Chris Mokracek (Interim) BEHAVIORAL HEALTH Robin Roberts COMMUNITY DEVELOPMENT Wendy Sugimura COUNTY CLERK-RECORDER Scheereen Dedman COUNTY COUNSEL Stacey Simon, Esq. ECONOMIC DEVELOPMENT Jeff Simpson **EMERGENCY MEDICAL SERVICES** Bryan Bullock **FINANCE** lanet Dutcher CPA, CGFM, MPA INFORMATION **TECHNOLOGY** Milan Salva (Interim) **PROBATION** Karin Humiston PUBLIC HEALTH Kathy Peterson (Interim) **PUBLIC WORKS** Paul Roten SOCIAL SERVICES

Kathy Peterson

estate market in Mono County and throughout the nation. What this means for Mono County is that while our expenses will increase, our primary source of revenue, property taxes, will increase at a much slower rate. So while Secured Property Tax growth is strong in the FY 2023-24 budget (7.9%), we should not expect that same growth rate in FY 2024-25.

#### **Budget Principles:**

When the Covid-19 pandemic shut down the country in March 2020, counties throughout California had to develop budgets with a great deal of uncertainty. As a result, many jurisdictions adopted strategies such as hiring freezes, and left vacant positions unfunded or partially funded in the budget. With the termination of the federal pandemic emergency earlier this year, it is important for Mono County to return to best practices of budgeting. Specifically, the budget should reflect the full cost of the allocated positions.

In addition, past County Administrative Officers (CAOs) have included program or service expansions in the recommended budget. These items are included as policy items for Board consideration, and will be added into the recommended budget prior to adoption, based on Board direction. Once a position is created and filled, the Board has very few opportunities to review that position, so it is imperative that the Board be given the opportunity to make a public and transparent decision when a position is created. For example, in April 2023, the Board directed staff to consolidate the Public Health and Social Services Departments into Health and Human Services. As part of this process, the Director of Health and Human Services will be presenting a revised organizational chart, which includes position changes. These changes will be considered by the Board as a policy item, rather than being embedded in the recommended budget.

#### **Budget Overview:**

The 2023-24 recommended budget is \$119,686,260, a decrease of \$20.4 million from FY 2022-23. These expenditures are offset by \$110,091,530 in revenue and \$9,594,730 in fund balance.

## Mono County Budget-All Funds Total Appropriations

	FY 2022/23 Adopted	FY 2023/24 Recommended	Difference
General Fund	\$ 45,346,241	\$ 49,364,920	\$ 4,018,679
Road Fund	\$ 4,638,028	\$ 5,102,380	\$ 464,352
Health and Human Services Funds	\$ 21,175,373	\$ 22,612,167	\$ 1,436,794
Behavioral Health Funds	\$ 8,743,882	\$ 10,154,518	\$ 1,410,636
All Other Funds	\$ 60,220,098	\$ 32,452,275	\$ (27,767,823)
Total Appropriations	\$ 140,123,621	\$ 119,686,260	\$ (20,437,361)
Total Revenue	\$ 129,220,391	\$ 110,091,530	\$ (19,128,861)
Use of Fund balance	\$ 10,903,230	\$ 9,594,730	\$ (1,308,500)

Total appropriations are decreasing, mostly due to the one-time appropriations for Capital Projects decreasing. Rather than budget the full cost of the jail project, funds will be appropriated as needed.

The recommended budget provides funding for 346.75 full-time equivalent (FTE) allocated positions, a decrease of 3.1 FTE from the adopted budget for FY 2022/23. The recommended includes funding for 2 previously allocated but unfunded positions in the Sheriff's department, based on new available funding. The allocation list does include 2 unfunded Correctional Deputy positions, with a policy item request to fund them.

#### **General Fund:**

The General Fund recommended budget for FY 2023-24 is \$48,674,995, an increase of \$3.3 million over FY 2022-23. These expenditures are offset by \$49,066,215 in revenue and \$1,112,000 in fund balance from the FY 2021-22 year-end close, based on the Board-approved guidelines. The results in revenue in excess of expenditures of \$1,503,220, for use in consideration of policy items, or direction to Economic Stabilization Fund or General Reserve.

#### **General Fund Summary**

	FY 2022/23 Adopted	FY 2023/24 Recommended	Difference
Financing Sources			
Beginning Fund Balance	\$ -	\$ 1,112,000	\$ 1,112,000
Revenues			
Non-Departmental Revenue	\$ 36,013,292	\$ 39,218,691	\$ 3,205,399
Departmental Revenue	\$ 9,332,949	\$ 9,847,524	\$ 514,575
<b>Total Financing Sources</b>	\$ 45,346,241	\$ 50,178,215	\$ 4,831,974
Financing Uses			
Appropriations			
For Operations	\$ 44,882,581	\$ 47,873,188	\$ 2,990,607
For Contingency	\$ 463,660	\$ 801,807	\$ 338,147
Total Financing Uses	\$ 45,346,241	\$ 48,674,995	\$ 3,328,754

#### **REVENUES:**

Estimated General Fund revenues for FY 2023-24 are \$49.1 million, an increase of \$3.3 million over FY 2022-23.

#### General Fund Revenue

	FY 2022/23 Adopted	FY 2023/24 Recommended	Difference	% change
Property Taxes				
Current Secured	\$ 21,165,000	\$ 22,830,000	\$ 1,665,000	7.87%
Current Unsecured	\$ 1,292,000	\$ 1,366,000	\$ 74,000	5.73%
All other Property taxes	\$ 3,935,625	\$ 4,161,977	\$ 226,352	5.75%
Subtotal Property Taxes	\$ 26,392,625	\$ 28,357,977	\$ 1,965,352	
Other Taxes				
Transient Occupancy Tax	\$ 3,595,000	\$ 3,606,300	\$ 11,300	0.31%
Sales Tax	\$ 653,000	\$ 705,000	\$ 52,000	7.96%
Prop 172 Public Safety Sales Tax	\$ 1,913,000	\$ 2,277,000	\$ 364,000	19.03%
Excess ERAF	\$ 1,000,000	\$ 1,683,136	\$ 683,136	68.31%
Subtotal Other Taxes	\$ 7,161,000	\$ 8,271,436	\$ 1,110,436	
All Other General Fund Revenue	\$ 11,792,616	\$ 12,436,802	\$ 644,186	5.46%

• Current Secured Property Taxes are projected to increase by \$1.7 million, or 7.87%, based on the completed roll. This increase is based on sales on construction during the 2022 calendar year. Interest rate increases that began in 2022 will slow down property tax growth in FY 2024-25 and future years.

- Sales Tax is projected to increase by \$52,000, or 7.96%. This is based on revised methodology for estimates, rather than actual growth, using projections from the County's Sales Tax consultant, HdL.
- Prop 172 Public Safety Sales Tax is projected to increase by \$364,000, or 19.03%. This is based on revised methodology for estimates, rather than actual growth, using projections from the County's Sales Tax consultant, HdL.
- Excess ERAF is projected to increase by \$683,136 due to changes in the state budget that will result in the County being reimbursed for Vehicle License Fee revenue, lost due to the triple flip.

#### **EXPENDITURES:**

Estimated General Fund expenditures for FY 2023-24 are \$48,674,995 an increase/decrease of \$3.3 million over FY 2022-23.

#### **General Fund Expenditures**

	FY 2022/23 Adopted	FY 2023/24 Recommended	Difference	% change
Salaries/Benefits	\$ 29,875,877	\$ 32,610,322	\$ 2,734,445	9.15%
Services/Supplies	\$ 11,052,954	\$ 12,009,619	\$ 956,665	8.66%
Capital Expenditures	\$ 146,195	\$ 346,118	\$ 199,923	136.75%
Other Expenditures	\$ 1,136,360	\$ 1,533,807	\$ 397,447	34.98%
Transfers Out	\$ 3,134,855	\$ 2,175,129	\$ (959,726)	-30.61%
Total Expenditures	\$ 45,346,241	\$ 48,674,995	\$ 3,328,754	_

- Salaries and benefits are increasing \$2.7 million, or 9.15%. This is a combination of scheduled cost-of living and step increases, increases in insurance premiums, increases in pension costs, and full funding for all allocated positions.
- Services and supplies are increasing \$956,665, or 8.66%, due to inflationary increases in the cost of goods and services.

#### GENERAL FUND CONTRIBUTIONS TO OTHER DEPARTMENTS AND AGENCIES

The General Fund includes transfers to other funds, such as the Road Fund and Social Services, as well as contributions to outside agencies. The table below shows these transfers.

		Y 2022/23 Adopted	FY 2023/24 Recommended	D	ifference
General Fund Transfers to other funds					
roads - SB1 Maintenance of Effort	\$	522,033	\$ 522,033	\$	-
Deferred Maintenance - Courthouse			\$ 10,000	\$	10,000
GF Jail funds	\$	273,791	\$ 89,298	\$ (	184,493)
Pension Obligation Bonds EMS	\$	169,828		\$ (	169,828)
affordable housing	\$	200,000		\$ (	200,000)
Tourism: CA state fair	\$	5,000	\$ 5,000	\$	-
Tourism: Interagency visitor center	\$	5,000	\$ 5,000	\$	-
Community Support: local programming	\$	25,000	\$ 25,000	\$	-
Community Support: historical societies	\$	9,500	\$ 9,500	\$	-
Community Support: Community arts grants	\$	18,000	\$ 18,000	\$	-
Community Support: Youth sports	\$	10,000	\$ 10,000	\$	-
Fish enhancement Fund 105	\$	100,000	\$ 100,100	\$	100
Conway Ranch	\$	15,000	\$ 37,953	\$	22,953
Social Services: Maintenance of Effort Social	\$	265,754	\$ 265,754	\$	-
Services: Public Guardian	\$	87,746	\$ 107,210	\$	19,464
Social Services: Senior Program	\$	84,499	\$ 118,461	\$	33,962
Social Services: General Relief	\$	15,000	\$ 15,000	\$	-
Behavioral Health	\$	7,149	\$ 7,149	\$	-
Water grant match			\$ 22,000	\$	22,000
	\$ 1	1,813,300	\$ 1,367,458	\$ (	445,842)
General Fund Transfers to other Agencies					
Special District admin refunds	\$	20,000	\$ 20,000	\$	-
Integrated Regional Water Mgmt. grant	\$	22,000		\$	(22,000)
Eastern Sierra Council of Governments	\$	25,000	\$ 25,000	\$	-
<b>Local Agency Formation Commissions</b>	\$	3,700	\$ 4,000	\$	300
First five visiting program	\$	150,000	\$ 120,000	\$	(30,000)
Yosemite porta potties			\$ 50,000	\$	50,000
White Mountain Fire District - EMS expansion	\$	252,000	\$ 300,000	\$	48,000
First responder aid	\$	150,000	\$ 150,000	\$	-
	\$	622,700	\$ 669,000	\$	46,300

The budget also includes other non-General Fund departments. The table below summarizes the budgets for these departments.

·	FY 2022/23	FY 2023/24	
	Adopted		Recommended
Road Fund	\$ 4,638,028	\$	5,102,380
Capital			
190 - CIP	\$ 332,002	\$	1,092,000
191 - Communications	\$ 91,000	\$	89,000
192 - Jail	\$ 30,937,152	\$	2,000,000
181 - State and Federal Road Construction	\$ 6,891,000	\$	4,400,000
Health and Human Services			
130 - Public Health	\$ 4,828,645	\$	5,409,922
131 - Public Health Education	\$ 326,045	\$	362,671
133 - Bio-Terrorism	\$ 349,763	\$	314,427
137 - Environmental Health	\$ 999,254	\$	1,198,603
135 - Prop 99 Public Health Education	\$ 150,000	\$	165,000
136 - Prop 56 Public Health Education	\$ 150,000	\$	150,000
110 - Social Services	\$ 7,555,601	\$	7,878,782
111 - Workforce Investment Act	\$ 120,000	\$	127,545
114 - County Children's Trust Fund	\$ 27,037	\$	27,037
112 - WRAP	\$ -	\$	33,776
117 - DSS 1991 Realignment	\$ 864,479	\$	866,228
118 - 2021 Realignment	\$ 1,370,984	\$	1,734,474
115 - State Fed Public Administration			
Advances	\$ 4,157,987	\$	4,078,375
116 - State Fed Public Program Advances	\$ 275,577	\$	265,326
Behavioral Health Services			
120 - Behavioral Health	\$ 3,109,783	\$	3,094,805
121 - Mental Health Service Act	\$ 4,542,715	\$	5,770,947
122 - Behavioral Health Realignment	\$ 1,091,384	\$	1,288,766
Internal Service funds	\$ 8,743,882		
652 - Insurance	\$ 2,843,869	\$	2,864,468
655 - Copier Pool	\$ 112,724	\$	117,539
653 - Tech Refresh	\$ 892,925	\$	1,062,366
650 - Fleet	\$ 4,294,729	\$	4,312,760
Dependent Special Districts			

The publication of this recommended budget and the budget hearings would not be possible without the efforts of each of our Department Heads; the budget staff within the departments; Director of Finance Janet Dutcher; Budget Officer Megan Chapman; the Human Resources team of Jack Conry, Nicole Beck, Gail DuBlanc, and Audriana Rodriguez; County Counsel Stacey Simon; and the Clerk of the Board team of Queenie Barnard and

Danielle Espinosa.

Mary Booker

Sincerely,

Mary Booher

Interim County Administrative Officer

		Bargaining	Grade/	
Department	Position Title	Unit	Range	No
ANIMAL SERVICES	ANIMAL SERVICES OFFICER I/II FLEX	MCPE	50/52	2
ANIMAL SERVICES	ANIMAL SERVICES SHELTER ATTENDANT	MCPE	47	3
ANIMAL SERVICES	LEAD ANIMAL SERVICES OFFICER	At Will	6	1
				6
ASSESSOR	APPRAISER AIDE	MCPE	64	1
ASSESSOR	APPRAISER I/II/III FLEX	MCPE	67/71/75	3
ASSESSOR	ASSESSOR	At Will/Elected	16	1
ASSESSOR	ASSISTANT ASSESSOR	At Will	13	1
ASSESSOR	AUDITOR-APPRAISER I/II/III FLEX	MCPE	70/74/78	1
ASSESSOR	CADASTRAL MAPPER/TRANSFER ANALYST	MCPE	65	1
ASSESSOR				1
ASSESSOR	FISCAL TECHNICAL SPECIALIST IV	MCPE	63	1
		1.CDF	1.0	9
BEHAVIORAL HEALTH	DIRECTOR OF BEHAVIORAL HEALTH	MCPE	18	1
BEHAVIORAL HEALTH	BEHAVIORAL HEALTH PROGRAM MANAGER	MCPE		1
BEHAVIORAL HEALTH	BEHAVIORAL HEALTH SERVICES COORDINATOR I/II/III F	MCPE	62/66/70	3
BEHAVIORAL HEALTH	CASE MANAGER I/II/III FLEX	MCPE	52/56/60	4
BEHAVIORAL HEALTH	CLINICAL SUPERVISOR	MCPE	82	1
BEHAVIORAL HEALTH	FISCAL TECHNICAL SPECIALIST I/II/III FLEX	MCPE	59	1
BEHAVIORAL HEALTH	FISCAL TECHNICAL SPECIALIST IV	MCPE	63	2
BEHAVIORAL HEALTH	PSYCHIATRIC SPECIALSIT I/II/III FLEX	MCPE	66/70/74	5
· -				
BEHAVIORAL HEALTH	QUALITY ASSURANCE COORDINATOR III	MCPE	78	2
BEHAVIORAL HEALTH	STAFF SERVICES ANALYST I/II/III FLEX	MCPE	70/74	3
BEHAVIORAL HEALTH	STAFF SERVICES MANAGER	MCPE	82	1
BEHAVIORAL HEALTH	SUBSTANCE USE DISORDERS COUNSELOR I/II/III FLEX	MCPE	62	2
BEHAVIORAL HEALTH	SUBSTANCE USE DISORDERS SUPERVISOR	MCPE	72	1
BEHAVIORAL HEALTH	WELLNESS CENTER ASSOCIATE	MCPE	n/a	0.75
				27.75
BOARD OF SUPERVISORS	BOARD CHAIRPERSON	Elected	n/a	1
BOARD OF SUPERVISORS	BOARD MEMBER	Elected	n/a	4
DOTALD OF BOTEK VISORS	DOTALD MEMBER	Liceted	11/ α	5
CLEDY/DECODDED	COUNTY CLERK/RECORDER/REGISTRAR	At Will	1.4	1
CLERK/RECORDER			14	1
CLERK/RECORDER	ASSISTANT COUNTY CLERK/RECORDER	At Will	10	1
CLERK/RECORDER	SENIOR DEPUTY BOARD CLERK/ELECTIONS	MCPE	69	1
CLERK/RECORDER	FISCAL TECHNICAL SPECIALIST IV	MCPE	63	1
CLERK/RECORDER	FISCAL TECHNICAL SPECIALIST I/II/III FLEX	MCPE	51/55/59	1
CLERK/RECORDER	ELECTIONS ADMINISTRATION ADVISOR/ANNUITANT		N/A	0.25
CLERK/RECORDER	ELECTIONS ASSISTANT		N/A	0.25
				5.5
COMMUNITY DEVELOPMENT	DIRECTOR OF COMMUNITY DEVELOPMENT	At Will	18	1
COMMUNITY DEVELOPMENT	PRINICIPAL PLANNER	MCPE	78	1
COMMUNITY DEVELOPMENT	ASSOCIATE PLANNER I/II/III FLEX	MCPE	66/70/74	0.5
COMMUNITY DEVELOPMENT	COMMUNITY DEVELOPMENT ANALYST I/II/III FLEX	MCPE	66/70/74	5
COMMUNITY DEVELOPMENT	ADMISTRATIVE SERVICES SPECIALIST	MCPE	69	1
COMMUNITY DEVELOPMENT	OFFICE MANAGER & PLANNING COMMISSION SECRETAR		66/70/74	1
COMMUNITY DEVELOPMENT	BUILDING INSPECTOR I/II/III FLEX	MCPE	74	1
COMMUNITY DEVELOPMENT	BUILDING INSPECTOR/PLANS EXAMINER	MCPE	71	1
COMMUNITY DEVELOPMENT	BUILDING PERMIT TECHNICIAN	MCPE	64	1
COMMUNITY DEVELOPMENT	BUILDING OFFICIAL		N/A	0.2
COMMUNITY DEVELOPMENT	CODE COMMUNITY DEVELOP ANALYST I/II/III FLEX	MCPE	66/70/74	2
				14.7
COUNTY ADMINISTRATION	ASSISTANT COUNTY ADMINISTRATIVE OFFICER	At Will	21	1
				1
COUNTY ADMINISTRATION		At Will	9	<u>l</u>
COUNTY ADMINISTRATION	BUDGET OFFICER	At Will	17	1
COUNTY ADMINISTRATION	COUNTY ADMINISTRATIVE OFFICER	At Will	25	1
COUNTY ADMINISTRATION	DIRECTOR OF EMERGENCY MANAGEMENT	At Will	20	1
COUNTY ADMINISTRATION	WILDFIRE MITIGATION COODININATOR		N/A	1
COLINITY ADMINISTRATION	HOUSING OPPORTUNITIES MANAGER	At will	14	1
COUNTY ADMINISTRATION		At Will	21	1
COUNTY ADMINISTRATION  COUNTY ADMINISTRATION	CHIEF PEOPLE OFFICER	At WIII	2.	
COUNTY ADMINISTRATION				3
COUNTY ADMINISTRATION COUNTY ADMINISTRATION	HUMAN RESOURCES GENERALIST I/II FLEX	At Will	2/5	3
COUNTY ADMINISTRATION				1
COUNTY ADMINISTRATION COUNTY ADMINISTRATION COUNTY ADMINISTRATION	HUMAN RESOURCES GENERALIST I/II FLEX ADMINISTRATION SERVICES SPEACIALIST	At Will MCPE	2/5 69	3 1 12
COUNTY ADMINISTRATION COUNTY ADMINISTRATION COUNTY ADMINISTRATION COUNTY COUNSEL	HUMAN RESOURCES GENERALIST I/II FLEX ADMINISTRATION SERVICES SPEACIALIST COUNTY COUNSEL	At Will MCPE At Will	2/5 69 25	1 12 1
COUNTY ADMINISTRATION COUNTY ADMINISTRATION COUNTY ADMINISTRATION  COUNTY COUNSEL COUNTY COUNSEL	HUMAN RESOURCES GENERALIST I/II FLEX ADMINISTRATION SERVICES SPEACIALIST  COUNTY COUNSEL ASSISTANT COUNTY COUNSEL	At Will At Will At Will	2/5 69 25 18	1
COUNTY ADMINISTRATION COUNTY ADMINISTRATION COUNTY ADMINISTRATION COUNTY COUNSEL	HUMAN RESOURCES GENERALIST I/II FLEX ADMINISTRATION SERVICES SPEACIALIST COUNTY COUNSEL	At Will MCPE At Will	2/5 69 25	1 12 1

COUNTY COUNSEL	ADMINISTRATIVE SERVICES SPECIALIST	MCPE	69	1
COUNTI COUNSEL	ADMINISTRATIVE SERVICES SPECIALIST	MCFE	09	6
DISTRICT ATTORNEY	DISTRICT ATTORNEY	At Will/Elected	21	1
DISTRICT ATTORNEY	ASSISTANT DISTRICT ATTORNEY	At Will	18	1
DISTRICT ATTORNEY	DEPUTY DISTRICT ATTORNEY I/II/III FLEX	At Will	7/11/15	2
DISTRICT ATTORNEY	CHIEF INVESTIGATOR	At Will	n/a	<u> </u>
DISTRICT ATTORNEY	DISTRICT ATTORNEY INVESTIGATOR I/II FLEX	At Will	n/a	1
DISTRICT ATTORNEY	OPERATIONS AND PROGRAMING SUPERVISOR	At Will	8	1
DISTRICT ATTORNEY	ADMINISTRATIVE SERVICES SPECIALIST	MCPE	69	1
DISTRICT ATTORNEY	VICTIM/WITNESS ADVOCATE	MCPE	60	1
DISTRICT ATTORNEY	VICTIM/WITNESS ADVOCATE		N/A	1
				10
ECONOMIC DEVELOPMENT	DIRECTOR OF ECONOMIC DEVELOPMENT	At Will	16	1
ECONOMIC DEVELOPMENT	ECONOMIC DEVELOPMENT MANAGER	At Will	12	1
ECONOMIC DEVELOPMENT	ECONOMIC DEVELOPMENT COORDINATOR	MCPE	69	1
				3
FINANCE	DIRECTOR OF FINANCE	At Will	21	1
FINANCE	ASSISTANT DIRECTOR OF FINANCE	At Will	14	2
FINANCE	ACCOUNTANT I/II FLEX	MCPE	73/79	6
FINANCE	FISCAL TECHNICAL SPECIALIST IV	MCPE	63	3
				12
HEALTH AND HUMAN SERVICES	DIRECTOR OF HEALTH AND HUMAN SERVICES	AT WILL	24	1
HEALTH AND HUMAN SERVICES	ENVIRONMENTAL HEALTH MANAGER	AT WILL	13	1
HEALTH AND HUMAN SERVICES	EPIDEMIOLOGIST	MCPE	82	1
HEALTH AND HUMAN SERVICES	HEALTH PROGRAM MANAGER/PUBLIC HEALTH NURSE	( MCPE	82	3
HEALTH AND HUMAN SERVICES	FISCAL & ADMINISTRATIVE SERVICES OFFICER II	MCPE	79	1
HEALTH AND HUMAN SERVICES	DEPUTY DIRECTOR OF PUBLIC HEALTH	MCPE	13	1
HEALTH AND HUMAN SERVICES	EMERGENCY PREPAREDNESS MANAGER	MCPE	75	1
HEALTH AND HUMAN SERVICES	WIC PROGRAM DIRECTOR/REGISTERED DIETICIAN	MCPE	75	1
HEALTH AND HUMAN SERVICES	COMMUNITY HEALTH PROGRAM COORDINATOR I/II	MCPE	70/75	1
HEALTH AND HUMAN SERVICES	ENVIRONMENTAL HEALTH SPECIALIST I/II/III FLEX	MCPE	66/70/74	3
HEALTH AND HUMAN SERVICES	FISCAL TECHNICAL SPEICALIST I/II/III FLEX	MCPE	55/59	5
HEALTH AND HUMAN SERVICES	FISCAL TECHNICAL SPECIALIST IV	MCPE	63	6
HEALTH AND HUMAN SERVICES	COMMUNITY HEALTH OUTREACH SPECIALIST	MCPE	63	3
HEALTH AND HUMAN SERVICES	PUBLIC HEALTH OFFICER	MCPE	HOURLY	0.5
HEALTH AND HUMAN SERVICES	PUBLIC HEALTH COVID CASE INVESTIGATOR	MCPE	53	2.00
				0.20
HEALTH AND HUMAN SERVICES	PUBLIC HEALTH NURSING PROFESSIONAL	MCPE	HOURLY	0.30
HEALTH AND HUMAN SERVICES	PUBLIC HEALTH EQUITY OFFICER	AT WILL	11	1
HEALTH AND HUMAN SERVICES HEALTH AND HUMAN SERVICES	PUBLIC HEALTH EQUITY OFFICER DIRECTOR OF PULBIC HEALTH NURSING	AT WILL MCPE	11 86	1 1
HEALTH AND HUMAN SERVICES HEALTH AND HUMAN SERVICES HEALTH AND HUMAN SERVICES	PUBLIC HEALTH EQUITY OFFICER DIRECTOR OF PULBIC HEALTH NURSING COVID RESPONSE TEAM UTILITY	AT WILL MCPE MCPE	11 86 70	1 1 3
HEALTH AND HUMAN SERVICES HEALTH AND HUMAN SERVICES HEALTH AND HUMAN SERVICES HEALTH AND HUMAN SERVICES	PUBLIC HEALTH EQUITY OFFICER DIRECTOR OF PULBIC HEALTH NURSING COVID RESPONSE TEAM UTILITY DIRECTOR OF SOCIAL SERVICES	AT WILL MCPE MCPE MCPE	11 86 70 18	1 1 3 1
HEALTH AND HUMAN SERVICES	PUBLIC HEALTH EQUITY OFFICER DIRECTOR OF PULBIC HEALTH NURSING COVID RESPONSE TEAM UTILITY DIRECTOR OF SOCIAL SERVICES CHILD AND ADULT SERVICES MANAGER	AT WILL MCPE MCPE MCPE AT WILL	11 86 70 18 14	1 1
HEALTH AND HUMAN SERVICES	PUBLIC HEALTH EQUITY OFFICER DIRECTOR OF PULBIC HEALTH NURSING COVID RESPONSE TEAM UTILITY DIRECTOR OF SOCIAL SERVICES CHILD AND ADULT SERVICES MANAGER ADMIN & FISCAL PROGRAM MANAGER	AT WILL MCPE MCPE MCPE AT WILL MCPE	11 86 70 18 14 82	1 1 3 1
HEALTH AND HUMAN SERVICES	PUBLIC HEALTH EQUITY OFFICER DIRECTOR OF PULBIC HEALTH NURSING COVID RESPONSE TEAM UTILITY DIRECTOR OF SOCIAL SERVICES CHILD AND ADULT SERVICES MANAGER ADMIN & FISCAL PROGRAM MANAGER ELIBILITY / WORKFORCE PROGRAM MANAGER	AT WILL MCPE MCPE MCPE AT WILL MCPE MCPE	11 86 70 18 14 82 82	1 1 3 1 1 1
HEALTH AND HUMAN SERVICES	PUBLIC HEALTH EQUITY OFFICER DIRECTOR OF PULBIC HEALTH NURSING COVID RESPONSE TEAM UTILITY DIRECTOR OF SOCIAL SERVICES CHILD AND ADULT SERVICES MANAGER ADMIN & FISCAL PROGRAM MANAGER ELIBILITY / WORKFORCE PROGRAM MANAGER SOCIAL WORKER SUPERVISOR II	AT WILL MCPE MCPE MCPE AT WILL MCPE MCPE MCPE MCPE	11 86 70 18 14 82 82 79	1 1 3 1
HEALTH AND HUMAN SERVICES	PUBLIC HEALTH EQUITY OFFICER DIRECTOR OF PULBIC HEALTH NURSING COVID RESPONSE TEAM UTILITY DIRECTOR OF SOCIAL SERVICES CHILD AND ADULT SERVICES MANAGER ADMIN & FISCAL PROGRAM MANAGER ELIBILITY / WORKFORCE PROGRAM MANAGER SOCIAL WORKER SUPERVISOR II SUPERVISING STAFF SERVICES ANALYST	AT WILL MCPE MCPE MCPE AT WILL MCPE MCPE MCPE MCPE MCPE	11 86 70 18 14 82 82 79 78	1 1 3 1 1 1 1 2 1
HEALTH AND HUMAN SERVICES	PUBLIC HEALTH EQUITY OFFICER DIRECTOR OF PULBIC HEALTH NURSING COVID RESPONSE TEAM UTILITY DIRECTOR OF SOCIAL SERVICES CHILD AND ADULT SERVICES MANAGER ADMIN & FISCAL PROGRAM MANAGER ELIBILITY / WORKFORCE PROGRAM MANAGER SOCIAL WORKER SUPERVISOR II SUPERVISING STAFF SERVICES ANALYST STAFF SERVICES ANALYST III	AT WILL MCPE MCPE MCPE AT WILL MCPE MCPE MCPE MCPE MCPE MCPE MCPE MCPE	11 86 70 18 14 82 82 79 78 74	1 1 3 1 1 1
HEALTH AND HUMAN SERVICES	PUBLIC HEALTH EQUITY OFFICER DIRECTOR OF PULBIC HEALTH NURSING COVID RESPONSE TEAM UTILITY DIRECTOR OF SOCIAL SERVICES CHILD AND ADULT SERVICES MANAGER ADMIN & FISCAL PROGRAM MANAGER ELIBILITY / WORKFORCE PROGRAM MANAGER SOCIAL WORKER SUPERVISOR II SUPERVISING STAFF SERVICES ANALYST STAFF SERVICES ANALYST III SUPERVISING INTEGRATED CASE WORKER	AT WILL MCPE MCPE MCPE AT WILL MCPE MCPE MCPE MCPE MCPE MCPE MCPE MCPE	11 86 70 18 14 82 82 79 78 74 72	1 1 3 1 1 1 1 2 1 2
HEALTH AND HUMAN SERVICES	PUBLIC HEALTH EQUITY OFFICER DIRECTOR OF PULBIC HEALTH NURSING COVID RESPONSE TEAM UTILITY DIRECTOR OF SOCIAL SERVICES CHILD AND ADULT SERVICES MANAGER ADMIN & FISCAL PROGRAM MANAGER ELIBILITY / WORKFORCE PROGRAM MANAGER SOCIAL WORKER SUPERVISOR II SUPERVISING STAFF SERVICES ANALYST STAFF SERVICES ANALYST III SUPERVISING INTEGRATED CASE WORKER SOCIAL WORKER I/II/III FLEX	AT WILL MCPE MCPE MCPE AT WILL MCPE MCPE MCPE MCPE MCPE MCPE MCPE MCPE	11 86 70 18 14 82 82 79 78 74 72 63	1 1 3 1 1 1 1 2 1 2 1 2
HEALTH AND HUMAN SERVICES	PUBLIC HEALTH EQUITY OFFICER DIRECTOR OF PULBIC HEALTH NURSING COVID RESPONSE TEAM UTILITY DIRECTOR OF SOCIAL SERVICES CHILD AND ADULT SERVICES MANAGER ADMIN & FISCAL PROGRAM MANAGER ELIBILITY / WORKFORCE PROGRAM MANAGER SOCIAL WORKER SUPERVISOR II SUPERVISING STAFF SERVICES ANALYST STAFF SERVICES ANALYST III SUPERVISING INTEGRATED CASE WORKER SOCIAL WORKER I/II/III FLEX SOCIAL WORKER IV	AT WILL MCPE MCPE MCPE AT WILL MCPE MCPE MCPE MCPE MCPE MCPE MCPE MCPE	11 86 70 18 14 82 82 79 78 74 72 63 71	1 1 3 1 1 1 1 2 1 2 1 2 3
HEALTH AND HUMAN SERVICES	PUBLIC HEALTH EQUITY OFFICER DIRECTOR OF PULBIC HEALTH NURSING COVID RESPONSE TEAM UTILITY DIRECTOR OF SOCIAL SERVICES CHILD AND ADULT SERVICES MANAGER ADMIN & FISCAL PROGRAM MANAGER ELIBILITY / WORKFORCE PROGRAM MANAGER SOCIAL WORKER SUPERVISOR II SUPERVISING STAFF SERVICES ANALYST STAFF SERVICES ANALYST III SUPERVISING INTEGRATED CASE WORKER SOCIAL WORKER I/II/III FLEX SOCIAL WORKER IV INTEGRATED CASE WORKER I/II/III FLEX	AT WILL MCPE MCPE MCPE AT WILL MCPE MCPE MCPE MCPE MCPE MCPE MCPE MCPE	11 86 70 18 14 82 82 79 78 74 72 63 71 60/64/68	1 1 3 1 1 1 1 2 1 2 1 2 1 2 3 4
HEALTH AND HUMAN SERVICES	PUBLIC HEALTH EQUITY OFFICER DIRECTOR OF PULBIC HEALTH NURSING COVID RESPONSE TEAM UTILITY DIRECTOR OF SOCIAL SERVICES CHILD AND ADULT SERVICES MANAGER ADMIN & FISCAL PROGRAM MANAGER ELIBILITY / WORKFORCE PROGRAM MANAGER SOCIAL WORKER SUPERVISOR II SUPERVISING STAFF SERVICES ANALYST STAFF SERVICES ANALYST III SUPERVISING INTEGRATED CASE WORKER SOCIAL WORKER I/II/III FLEX SOCIAL WORKER IV INTEGRATED CASE WORKER I/II/III FLEX ELIGIBILITY SPECIALIST TRAINEE/I/II	AT WILL MCPE MCPE MCPE AT WILL MCPE MCPE MCPE MCPE MCPE MCPE MCPE MCPE	11 86 70 18 14 82 82 79 78 74 72 63 71 60/64/68 59	1 1 3 1 1 1 1 2 1 2 1 2 3 4
HEALTH AND HUMAN SERVICES	PUBLIC HEALTH EQUITY OFFICER DIRECTOR OF PULBIC HEALTH NURSING COVID RESPONSE TEAM UTILITY DIRECTOR OF SOCIAL SERVICES CHILD AND ADULT SERVICES MANAGER ADMIN & FISCAL PROGRAM MANAGER ELIBILITY / WORKFORCE PROGRAM MANAGER SOCIAL WORKER SUPERVISOR II SUPERVISING STAFF SERVICES ANALYST STAFF SERVICES ANALYST III SUPERVISING INTEGRATED CASE WORKER SOCIAL WORKER I/II/III FLEX SOCIAL WORKER IV INTEGRATED CASE WORKER I/II/III FLEX ELIGIBILITY SPECIALIST TRAINEE/I/II SOCIAL SERVICES AIDE	AT WILL MCPE MCPE MCPE AT WILL MCPE MCPE MCPE MCPE MCPE MCPE MCPE MCPE	11 86 70 18 14 82 82 79 78 74 72 63 71 60/64/68 59 55	1 1 3 1 1 1 1 2 1 2 1 2 1 2 3 4
HEALTH AND HUMAN SERVICES	PUBLIC HEALTH EQUITY OFFICER  DIRECTOR OF PULBIC HEALTH NURSING  COVID RESPONSE TEAM UTILITY  DIRECTOR OF SOCIAL SERVICES  CHILD AND ADULT SERVICES MANAGER  ADMIN & FISCAL PROGRAM MANAGER  ELIBILITY / WORKFORCE PROGRAM MANAGER  SOCIAL WORKER SUPERVISOR II  SUPERVISING STAFF SERVICES ANALYST  STAFF SERVICES ANALYST III  SUPERVISING INTEGRATED CASE WORKER  SOCIAL WORKER I/II/III FLEX  SOCIAL WORKER IV  INTEGRATED CASE WORKER I/II/III FLEX  ELIGIBILITY SPECIALIST TRAINEE/I/II  SOCIAL SERVICES AIDE  SENIOR SERVICES SUPERVISOR	AT WILL MCPE MCPE MCPE AT WILL MCPE MCPE MCPE MCPE MCPE MCPE MCPE MCPE	11 86 70 18 14 82 82 79 78 74 72 63 71 60/64/68 59 55 63	1 1 3 1 1 1 1 2 1 2 1 2 3 4 4 3 1
HEALTH AND HUMAN SERVICES	PUBLIC HEALTH EQUITY OFFICER DIRECTOR OF PULBIC HEALTH NURSING COVID RESPONSE TEAM UTILITY DIRECTOR OF SOCIAL SERVICES CHILD AND ADULT SERVICES MANAGER ADMIN & FISCAL PROGRAM MANAGER ELIBILITY / WORKFORCE PROGRAM MANAGER SOCIAL WORKER SUPERVISOR II SUPERVISING STAFF SERVICES ANALYST STAFF SERVICES ANALYST III SUPERVISING INTEGRATED CASE WORKER SOCIAL WORKER I/II/III FLEX SOCIAL WORKER IV INTEGRATED CASE WORKER I/II/III FLEX ELIGIBILITY SPECIALIST TRAINEE/I/II SOCIAL SERVICES AIDE	AT WILL MCPE MCPE MCPE AT WILL MCPE MCPE MCPE MCPE MCPE MCPE MCPE MCPE	11 86 70 18 14 82 82 79 78 74 72 63 71 60/64/68 59 55	1 1 3 1 1 1 1 2 1 2 1 2 3 4 4 3 1 3
HEALTH AND HUMAN SERVICES	PUBLIC HEALTH EQUITY OFFICER DIRECTOR OF PULBIC HEALTH NURSING COVID RESPONSE TEAM UTILITY DIRECTOR OF SOCIAL SERVICES CHILD AND ADULT SERVICES MANAGER ADMIN & FISCAL PROGRAM MANAGER ELIBILITY / WORKFORCE PROGRAM MANAGER SOCIAL WORKER SUPERVISOR II SUPERVISING STAFF SERVICES ANALYST STAFF SERVICES ANALYST III SUPERVISING INTEGRATED CASE WORKER SOCIAL WORKER I/II/III FLEX SOCIAL WORKER IV INTEGRATED CASE WORKER I/II/III FLEX ELIGIBILITY SPECIALIST TRAINEE/I/II SOCIAL SERVICES AIDE SENIOR SERVICES SUPERVISOR SENIOR SERVICES COOK/DRIVER	AT WILL MCPE MCPE MCPE AT WILL MCPE MCPE MCPE MCPE MCPE MCPE MCPE MCPE	11 86 70 18 14 82 82 79 78 74 72 63 71 60/64/68 59 55 63 45	1 1 3 1 1 1 1 2 1 2 1 2 3 4 4 3 1
HEALTH AND HUMAN SERVICES	PUBLIC HEALTH EQUITY OFFICER DIRECTOR OF PULBIC HEALTH NURSING COVID RESPONSE TEAM UTILITY DIRECTOR OF SOCIAL SERVICES CHILD AND ADULT SERVICES MANAGER ADMIN & FISCAL PROGRAM MANAGER ELIBILITY / WORKFORCE PROGRAM MANAGER SOCIAL WORKER SUPERVISOR II SUPERVISING STAFF SERVICES ANALYST STAFF SERVICES ANALYST III SUPERVISING INTEGRATED CASE WORKER SOCIAL WORKER I/II/III FLEX SOCIAL WORKER IV INTEGRATED CASE WORKER I/II/III FLEX ELIGIBILITY SPECIALIST TRAINEE/I/II SOCIAL SERVICES AIDE SENIOR SERVICES COOK/DRIVER  DIRECTOR OF INFORMATION TECHNOLOGY	AT WILL MCPE MCPE MCPE AT WILL MCPE MCPE MCPE MCPE MCPE MCPE MCPE MCPE	11 86 70 18 14 82 82 79 78 74 72 63 71 60/64/68 59 55 63 45	1 1 3 1 1 1 1 2 1 2 1 2 3 4 4 3 1 3
HEALTH AND HUMAN SERVICES	PUBLIC HEALTH EQUITY OFFICER  DIRECTOR OF PULBIC HEALTH NURSING  COVID RESPONSE TEAM UTILITY  DIRECTOR OF SOCIAL SERVICES  CHILD AND ADULT SERVICES MANAGER  ADMIN & FISCAL PROGRAM MANAGER  ELIBILITY / WORKFORCE PROGRAM MANAGER  SOCIAL WORKER SUPERVISOR II  SUPERVISING STAFF SERVICES ANALYST  STAFF SERVICES ANALYST III  SUPERVISING INTEGRATED CASE WORKER  SOCIAL WORKER I/II/III FLEX  SOCIAL WORKER IV  INTEGRATED CASE WORKER I/II/III FLEX  ELIGIBILITY SPECIALIST TRAINEE/I/II  SOCIAL SERVICES AIDE  SENIOR SERVICES COOK/DRIVER  DIRECTOR OF INFORMATION TECHNOLOGY  INFRASTRUCTURE MANAGER	AT WILL MCPE MCPE MCPE AT WILL MCPE MCPE MCPE MCPE MCPE MCPE MCPE MCPE	11 86 70 18 14 82 82 79 78 74 72 63 71 60/64/68 59 55 63 45	1 1 3 1 1 1 1 2 1 2 1 2 3 4 4 3 1 3
HEALTH AND HUMAN SERVICES	PUBLIC HEALTH EQUITY OFFICER DIRECTOR OF PULBIC HEALTH NURSING COVID RESPONSE TEAM UTILITY DIRECTOR OF SOCIAL SERVICES CHILD AND ADULT SERVICES MANAGER ADMIN & FISCAL PROGRAM MANAGER ELIBILITY / WORKFORCE PROGRAM MANAGER SOCIAL WORKER SUPERVISOR II SUPERVISING STAFF SERVICES ANALYST STAFF SERVICES ANALYST III SUPERVISING INTEGRATED CASE WORKER SOCIAL WORKER I/II/III FLEX SOCIAL WORKER IV INTEGRATED CASE WORKER I/II/III FLEX ELIGIBILITY SPECIALIST TRAINEE/I/II SOCIAL SERVICES AIDE SENIOR SERVICES COOK/DRIVER  DIRECTOR OF INFORMATION TECHNOLOGY INFRASTRUCTURE MANAGER SENIOR SYSTEM ADMINISTRATOR	AT WILL MCPE MCPE MCPE AT WILL MCPE MCPE MCPE MCPE MCPE MCPE MCPE MCPE	11 86 70 18 14 82 82 79 78 74 72 63 71 60/64/68 59 55 63 45 21 88 84	1 1 3 1 1 1 1 2 1 2 1 2 3 4 4 3 1 3
HEALTH AND HUMAN SERVICES	PUBLIC HEALTH EQUITY OFFICER DIRECTOR OF PULBIC HEALTH NURSING COVID RESPONSE TEAM UTILITY DIRECTOR OF SOCIAL SERVICES CHILD AND ADULT SERVICES MANAGER ADMIN & FISCAL PROGRAM MANAGER ELIBILITY / WORKFORCE PROGRAM MANAGER SOCIAL WORKER SUPERVISOR II SUPERVISING STAFF SERVICES ANALYST STAFF SERVICES ANALYST III SUPERVISING INTEGRATED CASE WORKER SOCIAL WORKER I/II/III FLEX SOCIAL WORKER IV INTEGRATED CASE WORKER I/II/III FLEX ELIGIBILITY SPECIALIST TRAINEE/I/II SOCIAL SERVICES AIDE SENIOR SERVICES SUPERVISOR SENIOR SERVICES COOK/DRIVER  DIRECTOR OF INFORMATION TECHNOLOGY INFRASTRUCTURE MANAGER SENIOR SYSTEM ADMINISTRATOR BUSINESS OPERATIONS MANAGER	AT WILL MCPE MCPE MCPE AT WILL MCPE MCPE MCPE MCPE MCPE MCPE MCPE MCPE	11 86 70 18 14 82 82 79 78 74 72 63 71 60/64/68 59 55 63 45 21 88 84 81	1 1 3 1 1 1 1 2 1 2 1 2 3 4 4 3 1 3
HEALTH AND HUMAN SERVICES	PUBLIC HEALTH EQUITY OFFICER DIRECTOR OF PULBIC HEALTH NURSING COVID RESPONSE TEAM UTILITY DIRECTOR OF SOCIAL SERVICES CHILD AND ADULT SERVICES MANAGER ADMIN & FISCAL PROGRAM MANAGER ELIBILITY / WORKFORCE PROGRAM MANAGER SOCIAL WORKER SUPERVISOR II SUPERVISING STAFF SERVICES ANALYST STAFF SERVICES ANALYST III SUPERVISING INTEGRATED CASE WORKER SOCIAL WORKER I/II/III FLEX SOCIAL WORKER IV INTEGRATED CASE WORKER I/II/III FLEX ELIGIBILITY SPECIALIST TRAINEE/I/II SOCIAL SERVICES AIDE SENIOR SERVICES COOK/DRIVER  DIRECTOR OF INFORMATION TECHNOLOGY INFRASTRUCTURE MANAGER SENIOR SYSTEM ADMINISTRATOR BUSINESS OPERATIONS MANAGER LEAD DEVELOPER	AT WILL MCPE MCPE MCPE AT WILL MCPE MCPE MCPE MCPE MCPE MCPE MCPE MCPE	11 86 70 18 14 82 82 79 78 74 72 63 71 60/64/68 59 55 63 45 21 88 84 81 81	1 1 3 1 1 1 1 2 1 2 1 2 3 4 4 4 3 1 3
HEALTH AND HUMAN SERVICES	PUBLIC HEALTH EQUITY OFFICER DIRECTOR OF PULBIC HEALTH NURSING COVID RESPONSE TEAM UTILITY DIRECTOR OF SOCIAL SERVICES CHILD AND ADULT SERVICES MANAGER ADMIN & FISCAL PROGRAM MANAGER ELIBILITY / WORKFORCE PROGRAM MANAGER SOCIAL WORKER SUPERVISOR II SUPERVISING STAFF SERVICES ANALYST STAFF SERVICES ANALYST III SUPERVISING INTEGRATED CASE WORKER SOCIAL WORKER I/II/III FLEX SOCIAL WORKER IV INTEGRATED CASE WORKER I/II/III FLEX ELIGIBILITY SPECIALIST TRAINEE/I/II SOCIAL SERVICES AIDE SENIOR SERVICES COOK/DRIVER  DIRECTOR OF INFORMATION TECHNOLOGY INFRASTRUCTURE MANAGER SENIOR SYSTEM ADMINISTRATOR BUSINESS OPERATIONS MANAGER LEAD DEVELOPER COMMUNICATIONS SPECIALIST I/II FLEX	AT WILL MCPE MCPE MCPE AT WILL MCPE MCPE MCPE MCPE MCPE MCPE MCPE MCPE	11 86 70 18 14 82 82 79 78 74 72 63 71 60/64/68 59 55 63 45 21 88 84 81 81 75/77	1 1 3 1 1 1 1 1 2 1 2 1 2 3 4 4 3 1 1 3 65.8 1 1 1 1 1 1
HEALTH AND HUMAN SERVICES HEALTH AND HUMAN S	PUBLIC HEALTH EQUITY OFFICER  DIRECTOR OF PULBIC HEALTH NURSING  COVID RESPONSE TEAM UTILITY  DIRECTOR OF SOCIAL SERVICES  CHILD AND ADULT SERVICES MANAGER  ADMIN & FISCAL PROGRAM MANAGER  ELIBILITY / WORKFORCE PROGRAM MANAGER  SOCIAL WORKER SUPERVISOR II  SUPERVISING STAFF SERVICES ANALYST  STAFF SERVICES ANALYST III  SUPERVISING INTEGRATED CASE WORKER  SOCIAL WORKER I/II/III FLEX  SOCIAL WORKER IV  INTEGRATED CASE WORKER I/II/III FLEX  ELIGIBILITY SPECIALIST TRAINEE/I/II  SOCIAL SERVICES AIDE  SENIOR SERVICES SUPERVISOR  SENIOR SERVICES COOK/DRIVER  DIRECTOR OF INFORMATION TECHNOLOGY  INFRASTRUCTURE MANAGER  SENIOR SYSTEM ADMINISTRATOR  BUSINESS OPERATIONS MANAGER  LEAD DEVELOPER  COMMUNICATIONS SPECIALIST I/II FLEX  INFORMATION TECHNOLOGY SPECIALIST I/II/III FLEX	AT WILL MCPE MCPE MCPE AT WILL MCPE MCPE MCPE MCPE MCPE MCPE MCPE MCPE	11 86 70 18 14 82 82 79 78 74 72 63 71 60/64/68 59 55 63 45 21 88 84 81 81 75/77 75/77/79	1 1 3 1 1 1 1 1 1 1 2 1 2 1 2 3 4 4 3 1 3 65.8 1 1 1 1 1 1 1 1 1 1 1 1 1 1 1 1 1 1 1
HEALTH AND HUMAN SERVICES HEALTH AND HUMAN S	PUBLIC HEALTH EQUITY OFFICER  DIRECTOR OF PULBIC HEALTH NURSING  COVID RESPONSE TEAM UTILITY  DIRECTOR OF SOCIAL SERVICES  CHILD AND ADULT SERVICES MANAGER  ADMIN & FISCAL PROGRAM MANAGER  ELIBILITY / WORKFORCE PROGRAM MANAGER  SOCIAL WORKER SUPERVISOR II  SUPERVISING STAFF SERVICES ANALYST  STAFF SERVICES ANALYST III  SUPERVISING INTEGRATED CASE WORKER  SOCIAL WORKER I/II/III FLEX  SOCIAL WORKER IVIIII FLEX  SOCIAL WORKER IVIIII FLEX  ELIGIBILITY SPECIALIST TRAINEE/I/II  SOCIAL SERVICES AIDE  SENIOR SERVICES SUPERVISOR  SENIOR SERVICES COOK/DRIVER  DIRECTOR OF INFORMATION TECHNOLOGY  INFRASTRUCTURE MANAGER  SENIOR SYSTEM ADMINISTRATOR  BUSINESS OPERATIONS MANAGER  LEAD DEVELOPER  COMMUNICATIONS SPECIALIST I/II FLEX  INFORMATION TECHNOLOGY SPECIALIST I/II/III FLEX  GEOGRAPHIC INFORMATION SYSTEM SPECIALIST I/II/III	AT WILL MCPE MCPE MCPE AT WILL MCPE MCPE MCPE MCPE MCPE MCPE MCPE MCPE	11 86 70 18 14 82 82 79 78 74 72 63 71 60/64/68 59 55 63 45 21 88 84 81 81 75/77 75/77/79 75/77/79	1 1 3 1 1 1 1 1 1 2 1 2 1 2 3 4 4 3 1 3 65.8 1 1 1 1 1 1 1
HEALTH AND HUMAN SERVICES HEALTH AND HUMAN S	PUBLIC HEALTH EQUITY OFFICER  DIRECTOR OF PULBIC HEALTH NURSING  COVID RESPONSE TEAM UTILITY  DIRECTOR OF SOCIAL SERVICES  CHILD AND ADULT SERVICES MANAGER  ADMIN & FISCAL PROGRAM MANAGER  ELIBILITY / WORKFORCE PROGRAM MANAGER  SOCIAL WORKER SUPERVISOR II  SUPERVISING STAFF SERVICES ANALYST  STAFF SERVICES ANALYST III  SUPERVISING INTEGRATED CASE WORKER  SOCIAL WORKER I/II/III FLEX  SOCIAL WORKER IV  INTEGRATED CASE WORKER I/II/III FLEX  ELIGIBILITY SPECIALIST TRAINEE/I/II  SOCIAL SERVICES AIDE  SENIOR SERVICES SUPERVISOR  SENIOR SERVICES COOK/DRIVER  DIRECTOR OF INFORMATION TECHNOLOGY  INFRASTRUCTURE MANAGER  SENIOR SYSTEM ADMINISTRATOR  BUSINESS OPERATIONS MANAGER  LEAD DEVELOPER  COMMUNICATIONS SPECIALIST I/II FLEX  INFORMATION TECHNOLOGY SPECIALIST I/II/III FLEX	AT WILL MCPE MCPE MCPE AT WILL MCPE MCPE MCPE MCPE MCPE MCPE MCPE MCPE	11 86 70 18 14 82 82 79 78 74 72 63 71 60/64/68 59 55 63 45 21 88 84 81 81 75/77 75/77/79	1 1 3 1 1 1 1 1 1 1 2 1 2 1 2 3 4 4 3 1 3 65.8 1 1 1 1 1 1 1 1 1 1 1 1 1 1 1 1 1 1 1
HEALTH AND HUMAN SERVICES HEALTH AND HUMAN S	PUBLIC HEALTH EQUITY OFFICER  DIRECTOR OF PULBIC HEALTH NURSING  COVID RESPONSE TEAM UTILITY  DIRECTOR OF SOCIAL SERVICES  CHILD AND ADULT SERVICES MANAGER  ADMIN & FISCAL PROGRAM MANAGER  ELIBILITY / WORKFORCE PROGRAM MANAGER  SOCIAL WORKER SUPERVISOR II  SUPERVISING STAFF SERVICES ANALYST  STAFF SERVICES ANALYST III  SUPERVISING INTEGRATED CASE WORKER  SOCIAL WORKER I/II/III FLEX  SOCIAL WORKER IVIIII FLEX  SOCIAL WORKER IVIIII FLEX  ELIGIBILITY SPECIALIST TRAINEE/I/II  SOCIAL SERVICES AIDE  SENIOR SERVICES SUPERVISOR  SENIOR SERVICES COOK/DRIVER  DIRECTOR OF INFORMATION TECHNOLOGY  INFRASTRUCTURE MANAGER  SENIOR SYSTEM ADMINISTRATOR  BUSINESS OPERATIONS MANAGER  LEAD DEVELOPER  COMMUNICATIONS SPECIALIST I/II FLEX  INFORMATION TECHNOLOGY SPECIALIST I/II/III FLEX  GEOGRAPHIC INFORMATION SYSTEM SPECIALIST I/II/III	AT WILL MCPE MCPE MCPE AT WILL MCPE MCPE MCPE MCPE MCPE MCPE MCPE MCPE	11 86 70 18 14 82 82 79 78 74 72 63 71 60/64/68 59 55 63 45 21 88 84 81 81 75/77 75/77/79 75/77/79	1 1 3 1 1 1 1 1 1 1 2 1 2 1 2 3 4 4 3 1 3 65.8 1 1 1 1 1 1 1 1 1 1 1 1 1 1 1 1 1 1 1

EMERGENCY MEDICAL SERVICES	FISCAL & ADMINISTRATIVE SERVICES OFFICER I/II/III FL		76/78/80	1
EMERGENCY MEDICAL SERVICES	PARAMEDIC STATION CAPTAIN	PFRA	58	4
EMERGENCY MEDICAL SERVICES	PARAMEDIC TRAINING OFFICER	PFRA	56	1 7
EMERGENCY MEDICAL SERVICES	PARAMEDIC I/II FLEX	PFRA	50/54/58	15
EMERGENCY MEDICAL SERVICES	EMERGENCY MEDICAL TECHNICIAN	PFRA	40	4
				26
PROBATION	CHIEF PROBATION OFFICER	At Will	19	1
PROBATION	FISCAL & ADMINISTRATIVE SERVICES OFFICER I/II/III FL	МСРЕ	76/78/80	1
PROBATION	DEPUTY PROBATION OFFICER FLEX IV/V FLEX	MCPOA	63/67	4
PROBATION	BEHAVIORAL HEALTH SERVICES COORDINATOR I/II/III F	MCPOA	62/66/70	1
PROBATION	PROBATION AIDE II/II FLEX	MCPOA	51/53	1
PROBATION	DEPUTY PROBATION OFFICER I/II/III FLEX	MCPOA	51/55/59	5
				13
PUBLIC WORKS	DIRECTOR OF PUBLIC WORKS	At Will	20	1
PUBLIC WORKS	ADMINISTRATIVE SERVICES SPECIALIST	MCPE	69	1
PUBLIC WORKS-ENGINEERING	COUNTY ENGINEER	At Will	15	1
PUBLIC WORKS-ENGINEERING	ASSOCIATE ENGINEER	MCPE	84	2
PUBLIC WORKS-ENGINEERING	ENGINEER TECHNICIAN I/II/III FLEX	MCPE	66/70/74	1
PUBLIC WORKS-ENGINEERING	PUBLIC WORKS PROJECT MANAGER	At Will	9	1
PUBLIC WORKS-ENGINEERING	OUTDOOR RECREATION MANAGER	At Will	9	1
PUBLIC WORKS-ENGINEERING	EASTERN SIERRA RECREATION SEASONAL	MCPE	51	1
PUBLIC WORKS-PARKS/FACILITIES	PARKS & FACILITIES SUPERINTENDENT	At Will	11	1
PUBLIC WORKS-PARKS/FACILITIES  PUBLIC WORKS-PARKS/FACILITIES	PARKS & FACILITIES SUPERVISOR	MCPE	73	1
	MAINTENANCE CRAFTSWORKER			2
PUBLIC WORKS-PARKS/FACILITIES		MCPE	63	2
PUBLIC WORKS-PARKS/FACILITIES	MAINTENANCE LEADWORKER	MCPE	63	2
PUBLIC WORKS-PARKS/FACILITIES	MAINTENANCE WORK ORDER TECHNICIAN	MCPE	61	1
PUBLIC WORKS-PARKS/FACILITIES	MAINTENANCE WORKER I/II/III FLEX	MCPE	51/55/59	4
PUBLIC WORKS-PARKS/FACILITIES	LEAD CUSTODIAN	MCPE	51	1
PUBLIC WORKS-PARKS/FACILITIES	CUSTODIAN I/II FLEX	MCPE	43/47	2
PUBLIC WORKS-ROAD DEPT	ROAD OPERATIONS SUPERINTENDENT	At Will	11	1
PUBLIC WORKS-ROAD DEPT				
PUBLIC WORKS-ROAD DEPT	FLEET MAINTENANCE MANAGER	MCPE	76	1
PUBLIC WORKS-ROAD DEPT	LEAD EQUIPMENT MECHANIC	MCPE	72	1
PUBLIC WORKS-ROAD DEPT	EQUIPMENT MECHANIC I/II/III FLEX	MCPE	60/64/68	4
PUBLIC WORKS-ROAD DEPT	ROAD SUPERVISOR	MCPE	67	4
PUBLIC WORKS-ROAD DEPT	INVENTORY AND PURCHASING TECHNICIAN	MCPE	61	1
PUBLIC WORKS-ROAD DEPT	FISCAL TECHNICAL SPECIALIST IV	MCPE	63	3
PUBLIC WORKS-ROAD DEPT	MAINTENANCE WORKER I/II/III FLEX	MCPE	51/55/59	13
PUBLIC WORKS-SOLID WASTE	SOLID WASTE SUPERINTENDENT	At Will	11	1
PUBLIC WORKS-SOLID WASTE	SOLID WASTE SUPERVISOR	MCPE	73	1
PUBLIC WORKS-SOLID WASTE	SOLID WASTE EQUIPMENT OPERATOR	MCPE	61	2
PUBLIC WORKS-SOLID WASTE	FISCAL TECHNICAL SPECIALIST I/II/III FLEX	MCPE	51/55/59	1
PUBLIC WORKS-SOLID WASTE	SOLID WASTE MAINTENANCE WORKER	MCPE	59	3
2 CDDIC II OILLD BOLLD WINDIL	TODA WILLIAM WELL WORKER	TIOI E	37	<u>59</u>
SHERIFF	SHERIFF-CORONER	At Will/Elected	21	1
SHERIFF	UNDERSHERIFF	At Will	19	1
		At WIII	19	2
SHERIFF	LIEUTENANT I/II FLEX	DCA	<i>(</i> 0	2
SHERIFF	SERGEANT  FIGGAL AND ADMINISTRATIVE SERVICES OFFICER	DSA	60	4
SHERIFF	FISCAL AND ADMINISTRATIVE SERVICES OFFICER	DCA	79	1 7
SHERIFF	DEPUTY SHERIFF I/II FLEX	DSA	50/54	17
SHERIFF	PUBLIC INFORMATION OFFICER	MCPE	69	1
SHERIFF	RECORDS MANAGER	MCPE	61	1
SHERIFF	COURT SCREENER I/II FLEX		N/A	10
SHERIFF - JAIL	CORRECTIONAL SERGEANT I/II FLEX	CDSA	58/59	3
SHERIFF - JAIL	CORRECTIONAL DEPUTY I/II FLEX	CDSA	47/49	17
SHERIFF - JAIL	FOOD SERVICE MANAGER	CDSA	51	1
SHERIFF - JAIL	COOK (CORRECTIONAL)	CDSA	45	1
				60
			TOTAL	346.75

Range #	Period	Step A	Step B	Step C	Step 5	Step E
	Hourly	\$ 25.89	\$ 27.18	\$ 28.54	\$ 29.97	\$ 31.47
1	Annual	\$ 53,849	\$ 56,542	\$ 59,369	\$ 62,337	\$ 65,454
~	Hourly	\$ 27.18	\$ 28.54	\$ 29.97	\$ 31.47	\$ 33.04
2	Annual	\$ 56,542	\$ 59,369	\$ 62,337	\$ 65,454	\$ 68,727
3	Hourly	\$ 28.54	\$ 29.97	\$ 31.47	\$ 33.04	\$ 34.69
3	Annual	\$ 59,369	\$ 62,337	\$ 65,454	\$ 68,727	\$ 72,163
4	Hourly	\$ 29.97	\$ 31.47	\$ 33.04	\$ 34.69	\$ 36.43
-	Annual	\$ 62,337	\$ 65,454	\$ 68,727	\$ 72,163	\$ 75,772
5	Hourly	\$ 31.47	\$ 33.04	\$ 34.69	\$ 36.43	\$ 38.25
J	Annual	\$ 65,454	\$ 68,727	\$ 72,163	\$ 75,772	\$ 79,560
6	Hourly	\$ 33.04	\$ 34.69	\$ 36.43	\$ 38.25	\$ 40.16
U	Annual	\$ 68,727	\$ 72,163	\$ 75,772	\$ 79,560	\$ 83,538
7	Hourly	\$ 34.69	\$ 36.43	\$ 38.25	\$ 40.16	\$ 42.17
,	Annual	\$ 72,163	\$ 75,772	\$ 79,560	\$ 83,538	\$ 87,715
8	Hourly	\$ 36.43	\$ 38.25	\$ 40.16	\$ 42.17	\$ 44.28
	Annual	\$ 75,772	\$ 79,560	\$ 83,538	\$ 87,715	\$ 92,101
9	Hourly	\$ 38.25	\$ 40.16	\$ 42.17	\$ 44.28	\$ 46.49
	Annual	\$ 79,560	\$ 83,538	\$ 87,715	\$ 92,101	\$ 96,705
10	Hourly	\$ 40.16	\$ 42.17	\$ 44.28	\$ 46.49	\$ 48.82
	Annual	\$ 83,538	\$ 87,715	\$ 92,101	\$ 96,705	\$ 101,541
11	Hourly	\$ 42.17	\$ 44.28	\$ 46.49	\$ 48.82	\$ 51.26
	Annual	\$ 87,715	\$ 92,101	\$ 96,705	\$ 101,541	\$ 106,618
12	Hourly	\$ 44.28	\$ 46.49	\$ 48.82	\$ 51.26	\$ 53.82
	Annual	\$ 92,101	\$ 96,705	\$ 101,541	\$ 106,618	\$ 111,949
13	Hourly	\$ 46.49	\$ 48.82	\$ 51.26	\$ 53.82	\$ 56.51
	Annual	\$ 96,705	\$ 101,541	\$ 106,618	\$ 111,949	\$ 117,547
14	Hourly	\$ 48.82	\$ 51.26	\$ 53.82	\$ 56.51	\$ 59.34
	Annual	\$ 101,541	\$ 106,618	\$ 111,949	\$ 117,547	\$ 123,424
15	Hourly	\$ 51.26	\$ 53.82	\$ 56.51	\$ 59.34	\$ 62.31
	Annual	\$ 106,618	\$ 111,949	\$ 117,547	\$ 123,424	\$ 129,595
16	Hourly	\$ 53.82	\$ 56.51	\$ 59.34	\$ 62.31	\$ 65.42
	Annual	\$ 111,949	\$ 117,547	\$ 123,424	\$ 129,595	\$ 136,074
17	Hourly	\$ 56.51	\$ 59.34	\$ 62.31	\$ 65.42	\$ 68.69
	Annual	\$ 117,547	\$ 123,424	\$ 129,595	\$ 136,074	\$ 142,879
18	Hourly	\$ 59.34	\$ 62.31	\$ 65.42	\$ 68.69	\$ 72.13
	Annual	\$ 123,424	\$ 129,595	\$ 136,074	\$ 142,879	\$ 150,023
19	Hourly	\$ 62.31	\$ 65.42	\$ 68.69	\$ 72.13	\$ 75.73
	Annual	\$ 129,595	\$ 136,074	\$ 142,879	\$ 150,023	\$ 157,524

20	Hourly	\$ 65.42	\$ 68.69	\$ 72.13	\$ 75.73	\$ 79.52
20	Annual	\$ 136,074	\$ 142,879	\$ 150,023	\$ 157,524	\$ 165,399
21	Hourly	\$ 68.69	\$ 72.13	\$ 75.73	\$ 79.52	\$ 83.49
<b>41</b>	Annual	\$ 142,879	\$ 150,023	\$ 157,524	\$ 165,399	\$ 173,669
22	Hourly	\$ 72.13	\$ 75.73	\$ 79.52	\$ 83.49	\$ 87.67
	Annual	\$ 150,023	\$ 157,524	\$ 165,399	\$ 173,669	\$ 182,353
23	Hourly	\$ 75.73	\$ 79.52	\$ 83.49	\$ 87.67	\$ 92.05
25	Annual	\$ 157,524	\$ 165,399	\$ 173,669	\$ 182,353	\$ 191,470
24	Hourly	\$ 79.52	\$ 83.49	\$ 87.67	\$ 92.05	\$ 96.66
<b>4</b>	Annual	\$ 165,399	\$ 173,669	\$ 182,353	\$ 191,470	\$ 201,044
25	Hourly	\$ 83.49	\$ 87.67	\$ 92.05	\$ 96.66	\$ 101.49
	Annual	\$ 173,669	\$ 182,353	\$ 191,470	\$ 201,044	\$ 211,096
26	Hourly	\$ 87.67	\$ 92.05	\$ 96.66	\$ 101.49	\$ 106.56
	Annual	\$ 182,353	\$ 191,470	\$ 201,044	\$ 211,096	\$ 221,651
27	Hourly	\$ 92.05	\$ 96.66	\$ 101.49	\$ 106.56	\$ 111.89
,	Annual	\$ 191,470	\$ 201,044	\$ 211,096	\$ 221,651	\$ 232,733
28	Hourly	\$ 96.66	\$ 101.49	\$ 106.56	\$ 111.89	\$ 117.49
20	Annual	\$ 201,044	\$ 211,096	\$ 221,651	\$ 232,733	\$ 244,371
29	Hourly	\$ 101.49	\$ 106.56	\$ 111.89	\$ 117.49	\$ 123.36
	Annual	\$ 211,096	\$ 221,651	\$ 232,733	\$ 244,371	\$ 256,589
30	Hourly	\$ 106.56	\$ 111.89	\$ 117.49	\$ 123.36	\$ 129.53
30	Annual	\$ 221,651	\$ 232,733	\$ 244,371	\$ 256,589	\$ 269,419

#### MONO COUNTY SALARY SCHEDULE

#### **Correctional Deputy Sheriffs' Association (CDSA)**

Effective January 1, 2023, or first full payroll following ratification of MOU

POSITION TITLE	GRADE	A	В	C	D	Е	
Correctional Deputy I							
Annual	47				\$55,680.00	\$58,476.00	
Bi-weekly	4/		Not Applicable	;	\$2,141.54	\$2,249.08	
Hourly					\$26.7692	\$28.1135	
Correctional Deputy II							
Annual	49	\$61,400.00	\$64,470.00	\$67,694.00	\$71,078.00	\$74,632.00	
Bi-weekly	49	\$2,361.54	\$2,479.62	\$2,603.60	\$2,733.78	\$2,870.47	
Hourly		\$29.5192	\$30.9952	\$32.5450	\$34.1723	\$35.8809	
Correctional Sergeant I							
Annual	58	\$78,364.00	\$82,282.00	\$86,396.00	\$90,716.00	\$95,252.00	
Bi-weekly	36	\$3,013.99	\$3,164.69	\$3,322.92	\$3,489.06	\$3,663.52	
Hourly		\$37.6749	\$39.5586	\$41.5365	\$43.6133	\$45.7940	
Correctional Sergeant II							
Annual	59	\$82,282.00	\$86,396.00	\$90,716.00	\$95,252.00	\$100,014.00	
Bi-weekly	39	\$3,164.69	\$3,322.92	\$3,489.06	\$3,663.52	\$3,846.70	
Hourly		\$39.5586	\$41.5365	\$43.6133	\$45.7940	\$48.0837	

#### MONO COUNTY SALARY SCHEDULE

#### **Deputy Sheriff Association (DSA)**

Effective January 1, 2022

				STEPS		
POSITION TITLE	GRADE	A	В	С	D	Е
Deputy I						
Monthly	50	\$5,851.00	\$6,144.00	\$6,451.00	\$6,774.00	\$7,113.00
Bi-Weekly	30	\$2,700.47	\$2,835.70	\$2,977.39	\$3,126.47	\$3,282.93
Hourly		\$33.7564	\$35.4468	\$37.2180	\$39.0815	\$41.0373
Deputy II						
Monthly	54	\$6,459.00	\$6,782.00	\$7,121.00	\$7,477.00	\$7,851.00
Bi-Weekly	34	\$2,981.09	\$3,130.16	\$3,286.63	\$3,450.93	\$3,623.55
Hourly		\$37.2642	\$39.1277	\$41.0835	\$43.1374	\$45.2951
Seargeant						
Monthly	60	\$7,490.00	\$7,865.00	\$8,258.00	\$8,671.00	\$9,105.00
Bi-Weekly	00	\$3,456.93	\$3,630.01	\$3,811.40	\$4,002.01	\$4,202.32
Hourly		\$43.2124	\$45.3759	\$47.6432	\$50.0260	\$52.5299
Sheriff Safety Officer						
(Boating)						
Monthly	53	\$5,125.00	\$5,381.00	\$5,650.00	\$5,933.00	\$6,230.00
Bi-Weekly		\$2,365.39	\$2,483.55	\$2,607.70	\$2,738.32	\$2,875.39
Hourly		\$29.5679	\$31.0448	\$32.5968	\$34.2295	\$35.9430

# MONO COUNTY SALARY SCHEDULE Deputy Sheriff Association (DSA)

Effective January 1, 2023, all classificiations receve a COLA of 2%.

Effective January 1, 2023

		STEPS						
POSITION TITLE	GRADE	A	В	С	D	Е		
Deputy I								
Monthly	50	\$5,968.00	\$6,267.00	\$6,580.00	\$6,909.00	\$7,255.00		
Bi-Weekly	30	\$2,754.47	\$2,892.47	\$3,036.93	\$3,188.78	\$3,348.47		
Hourly		\$34.4314	\$36.1565	\$37.9623	\$39.8604	\$41.8566		
Deputy II								
Monthly	54	\$6,588.00	\$6,918.00	\$7,263.00	\$7,627.00	\$8,008.00		
Bi-Weekly	34	\$3,040.63	\$3,192.93	\$3,352.17	\$3,520.17	\$3,696.01		
Hourly		\$38.0084	\$39.9123	\$41.9027	\$44.0028	\$46.2009		
Seargeant								
Monthly	60	\$7,640.00	\$8,022.00	\$8,423.00	\$8,844.00	\$9,287.00		
Bi-Weekly	00	\$3,526.17	\$3,702.47	\$3,887.55	\$4,081.86	\$4,286.32		
Hourly		\$44.0778	\$46.2817	\$48.5952	\$51.0241	\$53.5799		
Sheriff Safety Officer								
(Boating)								
Monthly	53	\$5,228.00	\$5,489.00	\$5,763.00	\$6,052.00	\$6,355.00		
Bi-Weekly		\$2,412.93	\$2,533.39	\$2,659.86	\$2,793.24	\$2,933.09		
Hourly		\$30.1621	\$31.6679	\$33.2487	\$34.9161	\$36.6642		

## MCPE Pay Matrix - 2023

Reflects a 2% COLA effective January 1, 2023

		Steps						
Grade	Pay Rate	Α	В	С	D	E		
38	Annual	29,924	31,420	32,991	34,641	36,373		
30	Hrly	14.39	15.11	15.86	16.65	17.49		
39	Annual	30,672	32,206	33,816	35,507	37,282		
39	Hrly	14.75	15.48	16.26	17.07	17.92		
40	Annual	31,439	33,011	34,662	36,395	38,214		
40	Hrly	15.11	15.87	16.66	17.50	18.37		
41	Annual	32,225	33,836	35,528	37,305	39,170		
41	Hrly	15.49	16.27	17.08	17.93	18.83		
42	Annual	33,031	34,682	36,416	38,237	40,149		
42	Hrly	15.88	16.67	17.51	18.38	19.30		
43	Annual	33,856	35,549	37,327	39,193	41,153		
43	Hrly	16.28	17.09	17.95	18.84	19.78		
44	Annual	34,703	36,438	38,260	40,173	42,182		
44	Hrly	16.68	17.52	18.39	19.31	20.28		
45	Annual	35,570	37,349	39,216	41,177	43,236		
	Hrly	17.10	17.96	18.85	19.80	20.79		
46	Annual	36,460	38,283	40,197	42,207	44,317		
40	Hrly	17.53	18.41	19.33	20.29	21.31		
47	Annual	37,371	39,240	41,202	43,262	45,425		
47	Hrly	17.97	18.87	19.81	20.80	21.84		
40	Annual	38,305	40,221	42,232	44,343	46,560		
48	Hrly	18.42	19.34	20.30	21.32	22.38		
49	Annual	39,263	41,226	43,288	45,452	47,725		
49	Hrly	18.88	19.82	20.81	21.85	22.94		
	Annual	40,245	42,257	44,370	46,588	48,91		
50	Hrly	19.35	20.32	21.33	22.40	23.52		
	Annual	41,251	43,313	45,479	47,753	50,14		
51	Hrly	19.83	20.82	21.86	22.96	24.11		
	Annual	42,282	44,396	46,616	48,947	51,39		
52 —	Hrly	20.33	21.34	22.41	23.53	24.71		
	Annual	43,339	45,506	47,781				
53	Hrly	20.84	21.88	22.97	24.12	25.33		
	Annual	44,423	46,644	48,976				
54	Hrly	21.36	22.42	23.55				

55	Annual	45,533	47,810	50,200	52,710	55,346
	Hrly	21.89	22.99	24.13	25.34	26.61
56	Annual	46,671	49,005	51,455	54,028	56,729
	Hrly	22.44	23.56	24.74	25.98	27.27
57	Annual	47,838	50,230	52,742	55,379	58,148
	Hrly	23.00	24.15	25.36	26.62	27.96
58	Annual	49,034	51,486	54,060	56,763	59,601
	Hrly	23.57	24.75	25.99	27.29	28.65
59	Annual	50,260	52,773	55,412	58,182	61,091
	Hrly	24.16	25.37	26.64	27.97	29.37
60	Annual	51,517	54,092	<b>56,7</b> 97	59,637	62,619
	Hrly	24.77	26.01	27.31	28.67	30.11
61	Annual	52,804	55,445	58,217	61,128	64,184
	Hrly	25.39	26.66	27.99	29.39	30.86
62	Annual	54,125	56,831	59,672	62,656	65,789
02	Hrly	26.02	27.32	28.69	30.12	31.63
63	Annual	55,478	58,252	61,164	64,222	67,433
	Hrly	26.67	28.01	29.41	30.88	32.42
64	Annual	56,865	59,708	62,693	65,828	69,119
04	Hrly	27.34	28.71	30.14	31.65	33.23
65	Annual	58,286	61,201	64,261	67,474	70,847
	Hrly	28.02	29.42	30.89	32.44	34.06
66	Annual	59,743	62,731	65,867	69,160	72,618
	Hrly	28.72	30.16	31.67	33.25	34.91
67	Annual	61,237	64,299	67,514	70,889	74,434
	Hrly	29.44	30.91	32.46	34.08	35.79
68	Annual	62,768	65,906	69,202	72,662	76,295
	Hrly	30.18	31.69	33.27	34.93	36.68
69	Annual	64,337	67,554	70,932	74,478	78,202
	Hrly	30.93	32.48	34.10	35.81	37.60
70	Annual	65,946	69,243	72,705	76,340	80,157
	Hrly	31.70	33.29	34.95	36.70	38.54
71	Annual	67,594	70,974	74,523	78,249	82,161
/1	Hrly	32.50	34.12	35.83	37.62	39.50
72	Annual	69,284	72,748	76,386	80,205	84,215
	Hrly	33.31	34.98	36.72	38.56	40.49
73	Annual	71,016	74,567	78,295	82,210	86,321
/3	Hrly	34.14	35.85	37.64	39.52	41.50
74	Annual	72,792	76,431	80,253	84,265	88,479
/4	Hrly	35.00	36.75	38.58	40.51	42.54

75	Annual	74,611	78,342	82,259	86,372	90,691
	Hrly	35.87	37.66	39.55	41.52	43.60
76	Annual	76,477	80,300	84,315	88,531	92,958
	Hrly	36.77	38.61	40.54	42.56	44.69
77	Annual	78,389	82,308	86,423	90,745	95,282
	Hrly	37.69	39.57	41.55	43.63	45.81
78	Annual	80,348	84,366	88,584	93,013	97,664
	Hrly	38.63	40.56	42.59	44.72	46.95
79	Annual	82,357	86,475	90,799	95,338	100,105
	Hrly	39.59	41.57	43.65	45.84	48.13
80	Annual	84,416	88,637	93,069	97,722	102,608
	Hrly	40.58	42.61	44.74	46.98	49.33
81	Annual	86,526	90,853	95,395	100,165	105,173
01	Hrly	41.60	43.68	45.86	48.16	50.56
82	Annual	88,689	93,124	97,780	102,669	107,803
OZ.	Hrly	42.64	44.77	47.01	49.36	51.83
83	Annual	90,907	95,452	100,225	105,236	110,498
	Hrly	43.71	45.89	48.18	50.59	53.12
84	Annual	93,179	97,838	102,730	107,867	113,260
04	Hrly	44.80	47.04	49.39	51.86	54.45
85	Annual	95,509	100,284	105,298	110,563	116,092
	Hrly	45.92	48.21	50.62	53.16	55.81
86	Annual	97,897	102,791	107,931	113,327	118,994
	Hrly	47.07	49.42	51.89	54.48	57.21
87	Annual	100,344	105,361	110,629	116,161	121,969
	Hrly	48.24	50.65	53.19	55.85	58.64
88	Annual	102,853	107,995	113,395	119,065	125,018
	Hrly	49.45	51.92	<b>54.</b> 52	57.24	60.10
89	Annual	105,424	110,695	116,230	122,041	128,143
	Hrly	50.68	53.22	55.88	58.67	61.61
90	Annual	108,059	113,462	119,136	125,092	131,347
	Hrly	51.95	54.55	57.28	60.14	63.15
91	Annual	110,761	116,299	122,114	128,220	134,631
<b>J1</b>	Hrly	53.25	55.91	58.71	61.64	64.73
92	Annual	113,530	119,206	125,167	131,425	137,996
32	Hrly	54.58	57.31	60.18	63.19	66.34
93	Annual	116,368	122,187	128,296	134,711	141,446
	Hrly	55.95	58.74	61.68	64.76	68.00
94	Annual	119,277	125,241	131,503	138,079	144,982
34	Hrly	57.34	60.21	63.22	66.38	69.70

95	Annual	122,259	128,372	134,791	141,530	148,607
33	Hrly	58.78	61.72	64.80	68.04	71.45

## MONO COUNTY SALARY SCHEDULE Deputy Sheriff Association (DSA)

Effective January 1, 2023, all classificiations receve a COLA of 3%.

Effective January 1, 2023

		STEPS						
POSITION TITLE	GRADE	A	В	C	D	Е		
Emergency Medical								
Technician								
Annual	40				\$46,866.00	\$49,209.00		
Hourly			Not Applicable	:	\$16.0941	\$16.8987		
Annual Regular OT					\$6,695.14	\$7,029.85		
Paramedic I								
Annual	50	\$51,839.00	\$54,430.00	\$57,152.00	\$60,009.00	\$63,009.00		
Hourly	30	\$17.8019	\$18.6916	\$19.6264	\$20.6075	\$21.6377		
Annual Regular OT		\$7,405.56	\$7,775.71	\$8,164.56	\$8,572.71	\$9,001.28		
Paramedic II								
Annual	54	\$57,202.00	\$60,062.00	\$63,066.00	\$66,219.00	\$69,530.00		
Hourly	34	\$19.6435	\$20.6257	\$21.6573	\$22.7400	\$23.8771		
Annual Regular OT		\$8,171.71	\$8,580.28	\$9,009.42	\$9,459.85	\$9,932.85		
Training Officer								
Annual	56	\$62,923.00	\$66,069.00	\$69,373.00	\$72,842.00	\$76,484.00		
Hourly	30	\$21.6082	\$22.6885	\$23.8231	\$25.0144	\$26.2651		
Annual Regular OT		\$8,988.99	\$9,438.42	\$9,910.42	\$10,405.99	\$10,926.27		
Station Captaon								
Annual	58	\$65,775.00	\$69,064.00	\$72,517.00	\$76,143.00	\$79,950.00		
Hourly	30	\$22.5876	\$23.7170	\$24.9028	\$26.1480	\$27.4554		
Annual Regular OT		\$9,396.42	\$9,866.28	\$10,359.56	\$10,877.56	\$11,421.42		

Regular Overtime - 16 hours per week, calculated as an annual amount and paid in equal amounts over 26 bi-weekly periods using the following formula: (hourly rate  $\times$  .50)  $\times$  832.

	A Pay Ma /2022 to F	trix Effective				
07/01/	2022 to F	Tesent				
Grade	Pay Rate	A	В	С	D	Е
47	Annual	\$ 44,594.40	\$ 46,824.12	\$ 49,165.33	\$ 51,623.59	\$ 54,204.77
	Hrly	\$ 21.44	\$ 22.51	\$ 23.64	\$ 24.82	\$ 26.06
51	Annual	\$ 51,101.90	\$ 53,656.99	\$ 56,339.84	\$ 59,156.83	\$ 62,114.68
	Hrly	\$ 24.57	\$ 25.80	\$ 27.09	\$ 28.44	\$ 29.86
55	Annual	\$ 56,406.93	\$ 59,227.28	\$ 62,188.64	\$ 65,298.08	\$ 68,562.98
	Hrly	\$ 27.12	\$ 28.47	\$ 29.90	\$ 31.39	\$ 32.96
59	Annual	\$ 62,262.70	\$ 65,375.84	\$ 68,644.63	\$ 72,076.86	\$ 75,680.70
	Hrly	\$ 29.93	\$ 31.43	\$ 33.00	\$ 34.65	\$ 36.38
63	Annual	\$ 68,726.37	\$ 72,162.69	\$ 75,770.82	\$ 79,559.37	\$ 83,537.33
	Hrly	\$ 33.04	\$ 34.69	\$ 36.43	\$ 38.25	\$ 40.16
65	Annual	\$ 72,205.64	\$ 75,815.93	\$ 79,606.72	\$ 83,587.06	\$ 87,766.41
	Hrly	\$ 34.71	\$ 36.45	\$ 38.27	\$ 40.19	\$ 42.20
67	Annual	\$ 75,861.05	\$ 79,654.11	\$ 83,636.81	\$ 87,818.65	\$ 92,209.59
	Hrly	\$ 36.47	\$ 38.30	\$ 40.21	\$ 42.22	\$ 44.33
69	Annual	\$ 79,701.52	\$ 83,686.60	\$ 87,870.93	\$ 92,264.47	\$ 96,877.70
	Hrly	\$ 38.32	\$ 40.23	\$ 42.25	\$ 44.36	\$ 46.58

### CAPITAL ASSET SCHEDULE FISCAL YEAR 2023-24

Department/Budget Unit	Fund	Description	New	Replace	# Units	Cost Per Unit	Total cost
EMS 100-42-855 (EMS)	100	EMS training Manikins		х	2	\$5,000	\$10,000
		Ambulance load systems		х	2	\$37,667	\$75,334
		Ambulance Gurneys		х	2	\$38,667	\$77,334
SH 100-22-440 (Sheriff)	100	Alaska Bulkhead for patrol boat, camera/dvr - Crowley Sub and Bridgeport	х		1	\$40,000	\$40,000
SH 100-22-440 (Sheriff)	100	Aardvark tactical NDAA Interior Drone and Evidence Locker Upgrade (Bridgeport/Crowley)	х		1	\$33,600	\$33,600
SH 100-22-445 (Boating Law Enforcement)	100	New patrol boat to replace damaged and older model patrol boat		х	1	\$109,580	\$109,850
	1	T	1	TOTAL CA		NERAL FUND	
BH 121-41-841 (Mental Health Service Act)	121	Parcel Phase 1 (the Sawyer) 13 units of permanent supportive housing.			13	\$121,317	\$1,577,124
CA 160-10-225 (CSA 1)	160	Crowley Tennis Court		х	1	\$100,000	\$100,000
		Crowley Skate Park Shade	х		1	\$100,000	\$100,000
		Crowley Community Center Pergola	Х		1	\$100,000	\$100,000
		Crowley Water Fountains	х		1	\$50,000	\$50,000
CA 1C2 10 227 /CCA E\	163	Crowley trails	X		1	\$50,000	\$50,000
CA 163-10-227 (CSA 5)	163	Banner Structure Engineering	X		1	\$50,000 \$70,000	\$50,000 \$70,000
		Banner Structure Memorial Hall Flag Pole	x		1	\$20,000	\$70,000
		Misc. Projects	x		1	\$15,000	\$15,000
CA 163-10-227 (CSA 5)	163	Memorial Hall - HVAC	X	x	1	\$200,000	\$200,000
CA 103-10-227 (C3A 3)	103	Memorial Hall - Zoom / Video / Sound		×	1	\$100,000	\$100,000
		Misc projects - to be identified and approved		×	1	\$35,000	\$35,000
		during the year		r	1	755,000	<b>433,000</b>
CA 188-27-251 (Affordable Housing)	188	Housing	х		1	\$100,000	\$100,000
CD 107-27-194 (Geothermal)	107	Annual geothermal monitoring		х	1	\$200,000	\$200,000
FN 194-10-001 (Local Assistance Resource) ARPA & LATCF	194	Parking lots/sidewalks		x	1	\$250,000	\$250,000
,		Medic 7		x	1	\$500,000	\$500,000
		Civic Center Gutters	х		1	\$100,000	\$100,000
		Annex 2 HVAC		х	1	\$180,000	\$180,000
		Blinds Mono Lake Room	х		1	\$10,000	\$10,000
		Software - ERP		х	1	\$100,000	\$100,000
		EMS Heart Rate Monitors		х	х	\$175,000	\$175,000
FN 655-10-305 (Copier Pool)	655	Copy machines		х	6	\$5,333	\$32,000
SS 10-51-868 (Social Services)	110	Security controls	х		1	\$6,901	\$6,901
IT 653-17-150 (Tech Refresh)	653	Network switches		х	20	\$1,500	\$30,000
		Mammoth SAN Replacement		х	1	\$55,000	\$55,000
		Server Replacements		х	6	\$5,000	\$30,000
	1	Security controls	х		1	\$152,715	\$152,715
IT CIP 191-18-001 (CIP Emergency Communications System)	191	CRIS Dispatch integrations	х		1	\$89,000	\$89,000
PW 181-31-725 (State & Fed Construction Funds)	181	Highway Safety Improvement Projects (HSIP) guardrails striping county wide		x	1	\$1,400,000	\$1,400,000
		Slurry Seal		х	1	\$500,000	\$300,000
		Environmental for Benton Crossing Rd		х	1	\$50,000	\$50,000
		Eastside Lane		х	1	\$350,000	\$350,000
		Plan Specs Survey: Eastside/Benton/Slurry		х	3	\$100,000	\$300,000
PW 615-44-755 (Solid Waste Enterprise)	615	Pumice Valley Landfill Improvements including a gatehouse, scale, and HHW canopy	х		1	\$350,000	\$350,000
PW 650-10-723 (Fleet)	650	Ambulance for EMS		х	1	\$280,000	\$280,000
		Sheriff: Patrol vehicles		х	4	\$100,000	\$400,000
		Sheriff: Admin vehicle		х	1	\$70,000	\$70,000
		Truck: Public Works		х	1	\$75,000	\$75,000
		Suburu - Senior Services	х		1	\$45,000	\$45,000
		Service Truck	ļ	х	1	\$355,000	\$355,000
		Water truck	ļ	х	1	\$262,928	\$262,928
		Compactor	ļ	х	1	\$900,000	\$900,000
		Shop high pressure air system	ļ	х	1	\$15,000	\$15,000
		Shop lift instalation	<u> </u>	х	1	\$25,000	\$25,000
		Specialized vehicle upfitting	ļ	Х	1	\$10,000	\$10,000
		Kubota Tractor attachments	<b> </b>	X	1	\$10,000	\$10,000
		Vehicle purchases		X	5	\$39,014	\$195,070
		Equipment	<u> </u>	Х	1	\$60,000	\$60,000

### CAPITAL ASSET SCHEDULE FISCAL YEAR 2023-24

PW CIP 190-18-725 (CIP)	190	Painting Courthouse		х	1	\$385,000	\$385,000
		Prop 68 Park projects: Walker		х	1	\$75,000	\$75,000
		Prop 68 Park projects: Bridgeport Memorial		х	1	\$200,000	\$200,000
		Prop 68 Park projects: Mono Lake Park		х	1	\$80,000	\$80,000
		Prop 68 Park projects: Lee Vining		х	1	\$45,000	\$45,000
		Clean Ca Bridgeport Banner		х	1	\$307,000	\$307,000
PW CIP 192-22-460 (CIP Criminal Justice Facility)	192	Site Prep	х		1	\$20,000	\$20,000
		Rapid Impact Compaction (RIC) site prep	х		1	\$600,000	\$600,000
		Construction management	х		1	\$100,000	\$100,000
		Construction	х		1	\$330,000	\$330,000
		Architecture	х		1	\$250,000	\$250,000

### CAPITAL PROJECT SCHEDULE FISCAL YEAR 2023-24

		FY 2023-24	
		Recommended	
Departmetn/Budget Unit	Account Name	Budget	Description
			,
IT CIP 191-18-001 (CIP Emergency Communications System)	Capital Equipment, \$5,000+	\$ 89,000	Dispatch integrations with CRIS
CIP 190-18-725 (CIP)	Buildings & Improvements	\$ 385,000	Painting for Courthouse
CIP 190-18-725 (CIP)	Fixed Assets: Land	\$ 400,000	Prop 68 Parks projects
CIP 190-18-725 (CIP)	Fixed Assets: Land	\$ 307,000	Clean CA Bridgeport Banner
FN 194-10-001 (Local Assistance Resource) ARPA & LATCF	Building/Land Maint & Repair	\$ 200,000	Annex 1 Roof repair
FN 194-10-001 (Local Assistance Resource) ARPA & LATCF	Building/Land Maint & Repair	\$ 150,000	Annex 1 Paint
FN 194-10-001 (Local Assistance Resource) ARPA & LATCF	Building/Land Maint & Repair	\$ 120,000	Annex 1 & 2 Carpet
FN 194-10-001 (Local Assistance Resource) ARPA & LATCF	Special Dept - Loan Disbursements		Sunny slopes firehouse design
FN 194-10-001 (Local Assistance Resource) ARPA & LATCF	Special Dept - Loan Disbursements	\$ 1,000,000	Special district Loan
			Parking walks /sidewalks may
FN 194-10-001 (Local Assistance Resource) ARPA & LATCF	Land & Improvements		spread into 2024/25
FN 194-10-001 (Local Assistance Resource) ARPA & LATCF	Buildings & Improvements		Medic 7
FN 194-10-001 (Local Assistance Resource) ARPA & LATCF	Buildings & Improvements	\$ 100,000	Civic Center Gutters
FN 194-10-001 (Local Assistance Resource) ARPA & LATCF	Buildings & Improvements		Annex 2 HVAC
FN 194-10-001 (Local Assistance Resource) ARPA & LATCF	Capital Equipment, \$5,000+	.,	Blinds Mono Lake Room
FN 194-10-001 (Local Assistance Resource) ARPA & LATCF	Capital Equipment, \$5,000+		ERP Software
FN 194-10-001 (Local Assistance Resource) ARPA & LATCF	Capital Equipment, \$5,000+	\$ 175,000	Heart Rate Monitors
			Ambulance Replacement to
FN 194-10-001 (Local Assistance Resource) ARPA & LATCF	Operating Transfers Out		Motor Pool 650
CIP 192-22-460 (CIP Criminal Justice Facility)	Building Expense - Non-Capital Expense	\$ 200,000	HAZMAT
CIP 192-22-460 (CIP Criminal Justice Facility)	Building Expense - Non-Capital Expense	\$ 300,000	
CIP 192-22-460 (CIP Criminal Justice Facility)	Building Expense - Non-Capital Expense	\$ 100,000	Bid Process
CIP 192-22-460 (CIP Criminal Justice Facility)	Building Expense - Non-Capital Expense	\$ 100,000	Misc
CIP 192-22-460 (CIP Criminal Justice Facility)	Fixed Assets: Buildings	\$ 1,300,000	Building
			SB1 fund to TOML affordable
PW 181-31-725 (State & Fed Construction Funds)	Contributions To Other Governm	\$ 2,000,000	housing projects roads
PW 181-31-725 (State & Fed Construction Funds)	Land & Improvements	\$ 1,400,000	HSIP Project
PW 181-31-725 (State & Fed Construction Funds)	Land & Improvements	\$ 500,000	Slurry Seal
			Environmental for Benton
PW 181-31-725 (State & Fed Construction Funds)	Land & Improvements	\$ 50,000	crossing road
PW 181-31-725 (State & Fed Construction Funds)	Land & Improvements	\$ 350,000	Eastside lane
PW 181-31-725 (State & Fed Construction Funds)	Land & Improvements	\$ 100,000	Plans specs survey Eastside lane

# Policy Items for Board of Supervisors consideration FY 2023-24 Budget Hearings

										Other	CAO	
			one-time or on-	GF	F Request	Ot	ther Fund			Fund	Recommen	Board
#	Title	Department	going	FY	2023-24		Sources	Ar	nual Cost	Source	dation	Action
1	Mortgage Assistance Program	CAO/Housing	one-time			\$	500,000			Local Asst	Yes	
										fund		
2	Benton Crossing Road		one-time	\$	400,000					General	Yes	
										Fund		
3	Engineering Study for Peterson	Public Works	one-time	\$	10,000					General	Yes	
	Tract Roads									Fund		
4	Short-term rental study	Community	one-time	\$	70,870					General	Yes	
		Development								Fund		
5	Security plan implementation	CAO/Risk/IT/PW	one-time	\$	60,000	\$	15,000			General	Yes	
										fund/Trin		
										del Safety		
										Funds		
6	Community Center Zoom	Board of	one-time	\$	30,000					Local Asst	Yes	
		Supervisors								fund		
7	Tri-Valley Groundwater	Board of	one-time	\$	5,000					General	Yes	
	Management District Request	Supervisors								Fund		
8	Contribution to National	Board of	one-time	\$	-	\$	55,886			Local Asst	Yes	
	Center for Public Lands	Supervisors								fund		
9	Environmental Health	Health and Human	annual review	\$	154,817					General	Yes	
	subsidize Indirect Cost Plan	Services								Fund		
	costs											
10	Replace Clinical Supervisor	Behavioral Health	on-going	\$	-	\$	4,740	\$	6,320	120, 121	Yes-at will	
	with Director of Clinical										position	
	Services											
11	New position-Staff Services	Behavioral Health	on-going	\$	-	\$	80,101	\$	106,801	120, 121	Yes	
	Analyst III											

# Policy Items for Board of Supervisors consideration FY 2023-24 Budget Hearings

#	Title	Department	one-time or on-	F Request ' 2023-24	ther Fund Sources	Ar	nual Cost	Other Fund Source	CAO Recommen dation	Board Action
12	New positions-5 Wellness Center Associates (part-time, no benefits)	Behavioral Health	on-going	\$ -	\$ 136,500	\$	182,000	121	Yes	
13	New position-Case Manager III	Behavioral Health	on-going	\$ -	\$ 62,069	\$	82,758	121	Yes	
14	New position-Management Analyst	CAO	on-going	\$ 100,000	\$ 150,000	\$	200,000	General Fund	Yes-at will position-approve for 6 months	
15	New position-Fiscal and Technical Specialist IV	Clerk/Recorder	on-going	\$ 47,903		\$	68,433	General Fund	Yes	
16	New Position-Assistant Director-Community Development	Community Development	on-going	\$ 145,600		\$	208,000	General Fund	Yes-at will position	
17	Position reclassification- replace Administrative Services Specialist with County Counsel Office Manager	County Counsel	on-going	\$ 4,022		\$	-	General Fund	Yes-at will position	
18	Health and Human Services Consolidation	Health and Human Services	on-going	\$ -	\$ (35,505)	\$	(47,340)	General/o ther	Yes	
19	General Fund Subsidy-25% of Chief Equity Officer for JEDI	Health and Human Services	on-going	\$ 33,996		\$	33,996	General Fund	Yes	
20	Position reclassification- replace Communications Specialist III with Communications Manager	Information Technology	on-going	\$ 3,500		\$	5,000	Tech Refresh fund	Yes	

# Policy Items for Board of Supervisors consideration FY 2023-24 Budget Hearings

										Other	CAO	
			one-time or on-	GF	Request	Ot	her Fund			Fund	Recommen	Board
#	Title	Department	going	FY	2023-24	S	Sources	An	nual Cost	Source	dation	Action
21	Position reclassification-	Information	on-going	\$	3,500			\$	5,000	Tech	Yes	
	replace GIS Analyst with GIS	Technology								Refresh		
	Specialist I									fund		
22	New position-Fiscal and	Information	on-going	\$	47,903			\$	68,433	General	Yes	
	Technical Specialist I/II/III/IV	Technology								Fund		
23	New position-Communications	Information	on-going	\$	50,000			\$	100,000	Tech	Yes-approve	
	Specialist-CRIS Radio System	Technology								Refresh	for 6	
										fund	months	
24	New position-Assistant	Public Works	on-going	\$	152,600			\$	218,000	General/o	Yes-at will	
	Director-Public Works									ther	position	
25	Move from custodial-services	Public Works	on-going	\$	3,989			\$	5,698	General	Yes	
	contract to in-house custodial									Fund		
	services for remote locations											
26	New position-Fiscal and	Sheriff (with	on-going	\$	31,476	\$	31,476	\$	83,937	GF/	Yes	
	Technical Specialist I/II/III/IV	funding from								Probation		
		Probation)								Funds		
27	Unfreeze 2 vacant Correctional	Sheriff-Jail	on-going			\$	150,000	\$	200,000	Early	Yes	
	Deputy positions									Access		
										and		
										Stabilizati		
										on		
										Services		
										Funds		

Housing has been identified as a priority for the Board of Supervisors, and in support of this priority, appointed Supervisors Kreitz and Gardner to a Housing Ad Hoc to work with staff on a variety of strategies to address the need for affordable and workforce housing in the County.

While the County has grant funding to provide mortgage assistance to low-income individuals and families, there are fewer resources to support middle-income families. On July 18, 2023 the Board directed staff to develop a Mortgage Assistance Program for Mono County. Staff is requesting appropriation of \$500,000 from the Local Assistance Fund, Housing Designation, to fund this program for the first year.

On August 1, 2023 staff requested the Board approve emergency findings to repair damage to Benton Crossing Road before winter weather prevents work from happening. While there is some risk that the California Office of Emergency Services (CalOES) and the Federal Emergency Management Agency (FEMA) will not fund this work, staff is working with these agencies to maximize the potential of full reimbursement. Based on those discussions, staff recommends General Fund funds be used for this work, to reinforce the emergency nature of the work.

The exact cost will not be known until bids are received but are estimated at \$350,000. Staff recommends appropriations of \$400,000 to ensure the work can proceed promptly without a budget adjustment. Unspent funds will become part of year-end fund balance.

The Peterson Tract, in the June Lake loop, has roads that are maintained through a Zone of Benefit, which is funded through assessments paid by property owners through their property tax bill. The assessments are not sufficient to properly maintain the roads, and as a result, the roads are deteriorating, resulting in access challenges for public safety personnel, and potential increased vehicle repair costs for anyone who uses the roads. The roads are not part of the County Road system, because they do not meet the County's Road standards.

Staff proposes conducting an initial engineering study to determine the feasibility and cost of bringing the roads up to the County standard that is in place for June Lake village. The study will look at Right of Way issues, drainage issues, pavement condition, and what would be required to meet all these areas to improve the roads. This study would be shared with the property owners in the tract, who would be asked to approve an assessment to bring the roads up to County standards, at which time, the County could bring them into the County Road system.

The benefits of this would be improved roads for this community, improved public safety access, and increased property values. The County would bring good quality roads into the system and have time to build reserves for major maintenance in the future.

The Peterson Tract is not unique in having roads that are not County maintained and need additional resources to bring them up to a reasonable standard. If successful in the Peterson Tract, this is a model that could be used for other neighborhoods throughout the County.



### Mono County

# SHORT-TERM RENTAL HOUSING STUDY SCOPE OF SERVICES

July 6, 2023

MIG, Inc., is pleased to submit this proposal to support Mono County with a Short-Term Rental Housing Study. We approach our project assignments as a partnership and will work with County staff to support, promote, and uphold Mono County's goals and standards.

#### **ABOUT MIG, Inc.**

MIG, Inc., improves, adapts, and creates organizations, environments, and tools for human development. We are a community of designers, planners, engineers, scientists, and storytellers who engage people in creative problem-solving and collective action. We believe that the physical and social environment around us have a profound impact on our lives, and this belief shapes the principles that guide our work:

- Communities can plan their own futures.
- The world needs an ecological perspective.
- Great projects work for everyone.
- Elegant design inspires new thinking.
- Every project presents an opportunity to advance racial and social equity.
- All work must be context driven.

Our staff has assisted mountain communities facing regional, housing, economic, and equity issues, including balancing workforce housing with short-term rentals.

#### **BAE**

BAE Urban Economics, Inc., is a national urban economics and real estate consulting practice with staff based in the Lake Tahoe region. BAE provides a broad range of services focused on the nexus of market economics and feasibility and community-based planning. Key practice areas include affordable and workforce housing needs, market and financial feasibility analyses, and public policy analysis and strategy development.

BAE's passion for the "triple bottom-line" of sustainable economics, community equity and social justice, and environment sustainability is unique among urban economists. BAE believes practical solutions exist to help achieve this triple bottom-line. BAE considers environmental impacts, social benefits, and financial returns to create the best overall value and the highest quality outcomes for clients and their communities.

BAE staff's recent Short-Term Rental research experience includes the Eastern Placer County Short-Term Rental Economic Study, Truckee Short-Term Rental Housing Token Program Valuation Study, and Mariposa County Short-Term Rental Study.

#### **PROJECT UNDERSTANDING**

MIG and BAE will support Mono County with the analysis of the impacts of short-term rentals (STR) on workforce housing, using existing literature, case studies, and available Mono County and regional data. The scope for this effort includes in-person stakeholder interviews, preparation of policy and regulatory options, and a presentation of findings and options to the Board of Supervisors. We understand Mono County adopted an emergency moratorium on permitting new STRs since May 3, 2022, which will expire on May 3, 2024. The moratorium is intended to allow the County to develop a comprehensive housing strategy to address the lack of affordable housing for the workforce and loss of long-term housing rentals. The Board further directed County staff to analyze the impacts of short-term and transient rentals on long-term housing availability and evaluate possible modifications to Chapters 25 and 26 of the Mono County General Plan and other applicable regulations.

Prior to the moratorium, the County allowed STRs rentals in limited geographic areas, subject to a Use Permit and Annual Activity Permit. The County believes its activity permit requirements address the safety and operational issues associated with short-term rentals. The purpose of this project is to identify what impact(s), if any, STRs have on workforce housing supply and affordability in the county and whether any modifications to the current regulatory structure should be considered.

#### **TASK 1: PROJECT COORDINATION AND MANAGEMENT**

MIG and BAE will work closely with County staff to analyze impacts and identify options associated with STRs relative to workforce housing availability and affordability. The budget assumes regular team coordination, attendance on eight team conference calls, and ongoing project management during the assumed six-month process.

#### Deliverable(s)

- Meeting Notes/Discussion Summaries (PDF)
- Invoicing (PDF)

#### **TASK 2: KICK-OFF MEETING**

To kick off the project, MIG and BAE (Consultant Team) will participate in a virtual meeting with County staff (Client) to discuss the scope of work, budget, and schedule, and to confirm the project goals and desired outcomes. Town of Mammoth Lakes staff (Town) may be invited to participate in the meeting, pending County direction. The Client will provide an overview of the existing policy framework, noting aspects that are working well and ways the policy is falling short. The Client will also provide direction regarding stakeholders to engage as part of Stakeholder Interviews to be held during Task 7. MIG anticipates stakeholders may include representatives from affordable housing providers, housing developers, lodging industry, local managers of STRs, hotel/motel/lodging industry/association, tourism sector, and real estate industry.

The Consultant Team will also request available data and relevant background materials from the Client.

#### Deliverable(s)

- Kick-Off Meeting Agenda (PDF)
- Kick-Off Meeting Summary PDF)

#### **TASK 3: LITERATURE REVIEW/BEST PRACTICES**

BAE will leverage previously-conducted research regarding the current empirical research on relationships between the prevalence of STRs and long-term housing availability and pricing, both rental and for-sale. BAE will identify additional research conducted in recent months and will prepare an updated analysis that accounts for more recent findings from the academic literature. BAE will also update the literature review to include key findings from recent professional research conducted for peer communities throughout the Mountain West. BAE will conduct a review of the available literature regarding the impact of STRs on the viability (e.g., pricing and occupancy) of new and existing hotel properties, recognizing that STRs represent a competing form of visitor accommodations. BAE will then prepare a table and narrative summarizing the key findings from the literature review.

#### Deliverable(s)

Key Findings and Best Practices Summary (Excel/PDF)

#### TASK 4: STRS IMPACTS ON VISITOR SPENDING AND WORKFORCE HOUSING DEMAND - OPTIONAL

To estimate the value of STRs to the local economy, as well as the extent to which creation of new STR units results in the creation of new workforce housing demand, BAE will collect data on the economic impacts of overnight tourist visitation from Dean Runyan and Associates<sup>1</sup> and will calculate a county-specific visitor spending-jobs multiplier.

Using this multiplier value, BAE will estimate the number of jobs supported based on visitor spending originating from persons staying overnight in hotel, motel, or vacation rental accommodations. Based on the total number of overnight visitor stays in hotel, motel, and vacation rental accommodations in Mono County, BAE will calculate the average number of visitor nights per job supported. BAE will apply the nights per job multiplier to the average STR occupancy in Mono County to estimate the number of STR units required to support one full-time equivalent job. BAE will leverage data from the U.S. Census Bureau's Public Use Microdata Sample (PUMS) dataset to calculate the average number of workers per resident workforce household and will calculate the number of STRs needed to generate demand for one new workforce housing unit. As part of this process, BAE will also calculate the total estimated visitor spending resulting from overnight stays in STR units and will estimate the indirect and induced

<sup>&</sup>lt;sup>1</sup> <u>Dean Runyan and Associates</u> are private data vendors that have developed and maintain an economic impact model specific to the tourism industry. They sell data to a wide variety of economic development and tourism improvement agencies throughout the country, including to the State of California. Dean Runyan is the author of the <u>Economic Impacts of Travel in California</u> as the basis for the induced workforce housing demand analysis.

economic output and employment that results based on data from Dean Runyan, as well as from the IMPLAN<sup>2</sup> economic impact model.

Following the research, the Consultant Team will meet virtually with County staff to review the preliminary findings.

#### Deliverable(s)

- Preliminary Findings/Estimate of STR Impact on Visitor Spending and Workforce Housing Demand Memo (Word/PDF)
- Team Meeting (virtual)

#### TASK 5: STR AND HOTEL INVENTORY, OCCUPANCY, AND PRICING TRENDS

BAE will review the available transient occupancy tax (TOT) certificate and STR permits data provided by the Client to assess changes in the number of active STRs and hotel/motel rooms by county sub-area. BAE will also compare the number of known STRs and hotel/motel rooms in the market with the estimated trend in tourist visitation over time, as documented by Dean Runyan and Associates, as well as total number of housing units as documented by the Department of Finance and the U.S. Census Bureau (Census). BAE will collect data on homeowner's exemptions from the Mono County Assessor's Office and information on recent residential relocations from the U.S. Postal Service (USPS) National Change of Address (NCOA) data set for ZIP Codes within Mono County between 2018 and 2022.

Under this task, BAE will review trends in the number of STRs and other types of visitor accommodations (including hotel/motel and Bed-and-breakfast establishments) over time and will compare those trends to changes in how the housing stock is being utilized.

#### 1. Change in the Prevalence of STRs

BAE will review the available TOT certificate and STR permits data provided by the Client to assess changes in the number of active STRs and hotel/motel rooms throughout the county and within up to four county sub areas. In addition, BAE will evaluate the unit type (STR, hotel/motel, bed and breakfast, etc.), unit size (e.g., number of bedrooms), average daily rate (ADR), and occupancy characteristics to the extent possible based on the available data.

#### 2. Changes in Housing Composition

BAE will collect information on the total number of housing units in Mono County by sub area from the California Department of Finance (DOF) and the U.S. Census Bureau (Census). This will facilitate a comparison between the number of STRs and other visitor accommodation units

<sup>&</sup>lt;sup>2</sup> IMPLAN is a software and data package that is commonly used by local government agencies to evaluate the economic impacts of proposed projects and/or policy interventions. While other economic modeling software packages exist in the market, such as REMI, the IMPLAN model is one of the most frequently used due to its relative cost-effectiveness. The model is based on a robust data set of national and regional economic accounts that document purchasing relationships between industries through multiple iterations or rounds of spending. The software also incorporates institutional demand and inter-institutional transfers, which reflect purchases made by households and government agencies, as well as transfers made between institutions. The IMPLAN software is frequently used by a wide variety of private organizations and government agencies, including the numerous state and local agencies, as well as the U.S. Bureau of Economic Analysis and the U.S. Environmental Protection Agency, among others. Data for use with the IMPLAN model area available at the County or ZIP Code level.

compared to changes in the housing stock by type. BAE will also collect data on residential vacancy over time, with a focus on identifying housing held vacant for seasonal and occasional use. This portion of the analysis will also include evaluation of data on homeowner's exemptions provided by the Mono County Assessor's Office to identify changes in owner occupancy rates, both overall and for housing that has changed hands (i.e., been sold) within the last five years.

#### 3. Evaluating COVID Migration Impacts

Recognizing the significant impact that pandemic-induced migration has had on many tourist economies, BAE will compare the available statistics on population and household growth from the DOF and Census, with data on household and business relocations published by the U.S. Postal Service (USPS). BAE will compile and analyze data from the National Change of Address (NCOA) data set for ZIP Codes within Mono County, including for up to four specific breakout areas, and will evaluate the flow of households in to and out of Mono County ZIP Codes between 2018 and 2022. BAE will also collect information on school enrollment within the applicable school district to identify any discernible changes in the size of the local school-age population.

#### Deliverable(s)

- STR and Hotel Inventory, Occupancy, and Pricing Trends memo (Word/PDF)
- Team Meeting (virtual)

#### TASK 6: POLICY AND REGULATORY FRAMEWORK

MIG will research and analyze other Mountain West jurisdictions' policy and regulatory approaches to STRs. This task will include summarizing the County's existing and historical regulatory process based on information provided as part of Task 2. The analysis will identify policy rationales or purposes for regulating STRs and methods for preserving or constructing workforce housing. The analysis will include case studies and best practices for model ordinances, based on communities with similar economics and demographics (e.g., mountain and tourist economies). MIG will prepare an administrative summary of its findings, which will be used in the final report. As part of this task, MIG will also prepare draft questions for stakeholder interviews for County staff review and feedback and will schedule stakeholder interview sessions. At the end of this task, MIG will meet with County staff virtually to review the policy analysis, to receive feedback on draft questions, and to finalize details on next steps.

#### <u>Deliverable(s)</u>:

- Administrative Draft Policy Analysis (Word/PDF)
- Draft Questions for Stakeholder Interviews (Word/PDF)

#### **TASK 7: STAKEHOLDER DISCUSSIONS**

MIG will conduct up to six in-person stakeholder group interviews over a two-day period to review preliminary findings and receive feedback about STR regulation to date and policy options for the future. Based on feedback from Task 2, stakeholders may include representatives from tourism/lodging, housing, community support organizations, and the business community. MIG will finalize questions

based on County review and feedback in advance of the interviews. Following the interviews, MIG will prepare an administrative summary of stakeholder interview key findings.

#### Deliverable(s)

- Stakeholder Meetings (up to six in-person during a two-day period)
- Summary of Stakeholder Interviews (Word/PDF)

#### **TASK 8: FINAL STR HOUSING STUDY**

MIG and BAE will prepare a consolidated report based on the materials and information prepared during earlier tasks.

#### Deliverable(s)

Draft and Final STR Housing Study (Word/PDF)

#### TASK 9: BOS MEETING (in-person)

MIG and BAE will prepare a presentation to the Board of Supervisors for staff use and/or for Consultant presentation. The presentation will include BAE's summary of key findings as well as the policy framework analysis and options for the BOS to consider and discuss. MIG and BAE staff will attend one Board of Supervisors meeting to present the findings and recommendations, answer questions regarding the analysis, and support the discussion on next steps.

#### Deliverable(s)

- Attendance at one Board of Supervisors Meeting (in-person)
- Board of Supervisors Presentation (PowerPoint/PDF)

#### OPTIONAL TASK: PHASE II ESTIMATE SUPPLY SIDE IMPACTS OF STR EXPANSION

As an optional second phase, BAE will investigate the feasibility of estimating the causal impact of an increase in the number of STRs in the market with changes in the availability of long-term housing in Mono County, both rental and for-sale, based on methods implemented within the academic literature and comparable professional studies.

The scope of work for Phase II includes three main steps:

- Identification and evaluation of the available data sets within the local, regional, and statewide context.
- 2. Evaluation of methodological options considering the available data and development of a preferred methodological approach along with identification of limitations to that methodology.
- 3. If the County chooses to proceed based on the findings from the first two steps: Implementation of the preferred methodology and generation of estimates of the number of housing units converted from long-term occupancy, both rental and for-sale, because of a specified increase in the number of STRs.

Due to uncertainties regarding the availability of data pertaining to relevant variables (e.g., can needed data for the relevant variables be obtained?), the quality and completeness of that data (e.g., does the data leave out important records; is it accurate; is it reliable, etc.?), as well as the relevance of that data

to the subject area of study (i.e., is the data specific to Mono County, the broader Central Sierra Nevada region, the State of California?), BAE proposes to check in with County staff and, if needed, local decision makers, regarding decisions to move forward with the research after completion of the first two steps. BAE will present relevant concerns regarding the available data and its geographic applicability, as needed, and will rely on local stakeholders to make the go/no-go decisions on whether to proceed with the third step based on their understanding as to whether the outcome of the statistical modeling process will provide the types of answers the community is seeking.

At this time, no budget has been assigned to these tasks. If the County elects to move forward with the Phase II analysis, BAE will work with County staff to develop a budget reflective of the required level of effort involved in the process. The cost is anticipated to be significantly above the proposed baseline cost for the Phase I research effort.

#### **Budget**

MIG proposes to complete the above scope of work, excluding optional tasks, with a not to exceed budget of \$70,870 without Optional Task 4, inclusive of expenses. The attached budget spreadsheet provides a breakdown of estimated hours by staff and direct costs for each project task. Billing rates are subject to revision on or after January 1, 2024. Expenses are passed through to the client with no markup. Consultant reserves the right to reallocate budget between line items as needed to best meet the needs of the project.



# MONO COUNTY SHORT-TERM RENTAL HOUSING STUDY

### **ESTIMATED BUDGET**

July 6, 2023

	MIG, Inc.												ВА					
	<b>D. Am</b> Principal-ii				Project Associate		<b>L. Maness</b> Project Administrator		MIG TOTAL		A. Nousaine Principal		M. Fairris Senior Associate		BAE TOTAL		Direct Costs	TOTAL FEES
	Hrs@	\$205	Hrs@	Hrs@ \$205		\$115	Hrs@	\$125	Hours	Amount	Hrs@ \$300		Hrs@	\$170	Hours Amoun			
PHASE 1 SUMMARY																		
Task 1 Project Coordination and Management	8	\$1,640	12	\$2,460	0	\$0	8	\$1,000	28	\$5,100	8	\$2,400	4	\$680	12	\$3,080	\$0	\$8,180
Task 2 Kick-Off Meeting (virtual)	2	\$410	2	\$410	4	\$460	0	\$0	8	\$1,280	2	\$600	2	\$340	4	\$940	\$0	\$2,220
Task 3 Literature Review/Best Practices	2	\$410	2	\$410	0	\$0	0	\$0	4	\$820	8	\$2,400	0	\$0	8	\$2,400	\$0	\$3,220
Task 4 STR Impacts on Visitor Spending and Workforce Housing Demand - Optional	2	\$410	4	\$820	8	\$920	0	\$0	14	\$2,150	4	\$1,200	0	\$0	4	\$1,200	\$1,500	\$4,850
Task 5 STR and Hotel Inventory, Occupancy, and Pricing Trends	2	\$410	6	\$1,230	4	\$460	0	\$0	12	\$2,100	40	\$12,000	28	\$4,760	68	\$16,760	\$0	\$18,860
Task 6 Policy and Regulatory Framework	2	\$4,920	6	\$1,230	20	\$2,300	0	\$0	28	\$8,450	0	\$0	0	\$0	0	\$0	0	\$8,450
Task 7 Stakeholder Discussions (in-person)	24	\$410	4	\$820	24	\$2,760	0	\$0	52	\$3,990	0	\$0	0	\$0	0	\$0	\$1,500	\$5,490
Task 8 Summary Report	2	\$410	4	\$820	20	\$2,300	0	\$0	26	\$3,530	20	\$6,000	16	\$2,720	36	\$8,720	\$0	\$12,250
Task 9 BOS Meeting (in-person)	16	\$3,280	20	\$4,100	8	\$920	0	\$0	44	\$8,300	8	\$2,400	0	\$0	8	\$2,400	\$1,500	\$12,200
Subtotal - no optional tasks	58	\$11,890	56	\$11,480	80	\$9,200	8	\$1,000	202	\$33,570	86	\$25,800	50	\$8,500	136	\$34,300	\$3,000	\$70,870
TOTAL PHASE 1 HOURS AND COSTS	60	\$12,300	60	\$12,300	88	\$10,120	8	\$1,000	216	\$35,720	90	\$27,000	50	\$8,500	140	\$35,500	\$4,500	\$75,720

In November 2021, at the request of the County Administrative Officer (CAO), Risk Management staff led the effort to conduct a security assessment and presented the CAO with a report of these recommendations. Since that time, very little action has been taken regarding the recommendations in that report. At least 2 separate incidents during the last 2-3 months lead the Interim CAO to ask staff to develop a workplan based on those recommendations, focused primarily on providing public access to the departments in the Civic Center, while not leaving the hallway doors unlocked during business hours.

In addition, during the last 4 months, several counties in Southern California have had the kiosks used for Child Support payments stolen, in what appears to be a very organized and planned effort. The Child Support kiosk in the Civic Center is not covered by cameras, which increase the risk.

Staff has developed a workplan, and is working through meet and confer with the bargaining units, because the plan does include the installation of cameras. We are requesting \$75,000 towards the implementation of security measures during FY 2023-24.

Several Board members have voiced an interest in having "Zoom Room" capability at the community centers throughout the County. Staff has researched the options and believe the most cost effective will be the purchase of 2 portable set-ups that staff can take to meetings in the remote community centers.

While this won't provide Zoom capabilities in the Community Centers for non-County meetings, should the Board wish to provide this capacity to community organizations, the Board could adopt fees to cover this service for outside entities.

#### MONO COUNTY TRI-VALLEY GROUNDWATER MANAGEMENT DISTRICT

123B Valley Road Chalfant, California 93514 www.tvgmd.org

#### 2023-2024 District Budget

Office supplies: \$250.00

Publication/Advertising costs \$300.00

Newsletter: \$500.00

Zoom/year \$250.00

Well Monitoring \$500.00

Web Site: \$200.00

Insurance \$3000.00

**ITotal:** \$5,000.00

The members of the Tri-Valley Groundwater Management District and Advisory Board have covered \$1600.00 +- per year in costs for the District. Members of the community have also donated many items to the District.



# **National Center for Public Lands Counties**

Advancing the policy and practice study of America's public lands counties

Powered by the Western Interstate Region and the NACo Research Foundation

# FURTHER THE FEDERAL GOVERNMENT'S UNDERSTANDING OF THE COUNTY ROLE IN RESPONSIBLE LAND, WATER AND RESOURCE MANAGEMENT

- County governments are leaders in the intergovernmental partnership with federal lands management agencies
- We work with officials from all levels of government, private stakeholders and other interested parties to reduce fuel loads on federal lands, prudently develop our natural resources to meet the nation's economic needs, improve local economies, enhance recreational access to public lands, and conserve our lands and waters for future generations
- With improved understanding of our unique role, **Congress has invested record sums recently to support public lands counties,** including Payments In-Lieu of Taxes (PILT), Secure Rural Schools (SRS), and other revenue sharing programs
- Congress also granted new authorities to federal lands agencies to broaden the scope, pace and scale of their on-the-ground resource management work with local governments
- **HOWEVER, we must continue to tell the county story,** research innovation practices, nurture and build new relationships and networks, and address the mounting challenges and opportunities facing public lands counties

### NATIONAL CENTER FOR PUBLIC LANDS COUNTIES

- Counties must research, evaluate and share lessons learned about the critical county contribution to
  sustainable resource management and evidenced-based practices for developing and enhancing collaborative
  partnerships, including public-private-community collaborations and intergovernmental coordination
- Therefore, the NACo and WIR Boards of Directors both moved at the 2022 NACo Annual Conference in July 2022 to proceed with developing the **National Center for Public Lands Counties**
- The Center will weave together the narrative around public lands counties and the national interest in our prosperity by showing how public lands are interconnected with the country's needs. For example, a wildfire on federal land near a major water source could jeopardize water quality in a large urban region
- The National Center for Public Lands Counties will be an essential resource for public lands counties by sharing these stories with county officials, intergovernmental partners, the media, think tanks and other key influencers to demonstrate how prosperous public lands counties create a prosperous America

### MISSION AND OBJECTIVES

- MISSION: Advance the policy and practice study, research, and learning networks for America's public lands counties
- IMPERATIVE: Enhance the long-term policy and practice research, capacity and information exchange of elected and appointed leaders from America's public lands counties, including with federal and state policymakers, key stakeholders and influencers, the media, and the general public

#### **OBJECTIVES:**

- **Enhance the understanding of national, state and county policymakers and influencers** of the unique policy and practice issues facing America's county officials in areas with federal public lands
- Develop the policy and practice research, case studies, public forums, and learning networks necessary to advance and inform our nation's policies and practices (including at the federal, state and local levels) impacting public lands counties
- Foster intergovernmental relationships and dialogue on the intersection of federal, state and local policymaking and practices across the broad range of issues facing public lands counties, such as: landscape health, wildfire risk mitigation, watershed protection, economic competitiveness and job creation, enhanced public access to federal lands and waters, species management, and biodiversity health
- FUNDRAISING GOAL: \$15 million over two years to establish a new research fund, known as the National Center for Public Lands Counties, within the NACo Research Foundation and co-governed with NACo's Western Interstate Region (WIR) and Public Lands Steering Committee leadership

### **FUNDRAISING GOAL**

- For the National Center for Public Lands Counties to meet its mission and serve as a long-term tool for public lands counties, a voluntary investment from state associations representing public lands counties is needed
- NACo staff, state associations of counties executives and county officials set a fundraising goal of \$15 million over the next two years to build the staff capacity and partnerships to conduct this critical research and keep the Center on a sustainable financial course. These funds should come from county general funds.
- State association executives are asked to meet with their members and determine by the 2023 NACo **Annual Conference** what their state association can pledge as a voluntary contribution to the Center
- These funds will be managed under a 501(c)(3) within the NACo Research Foundation to support WIR's **collaboration** with the National Center for Public Lands Counties. *These funds will not be used for any* partisan political purposes
- Initially, the Center will need 1-2 hard-working, passionate and talented writers who can help us tell the county story and conduct and develop key research to meet the National Center's goals. We will then build staffing capacity, unique programming and impactful resources as appropriate

## **FUNDRAISING STATUS**

# \$4,720,116 pledge or collected so far

- Arizona: \$1,003,693 (13/15 counties)
- California: \$632,435
- Minnesota: \$108,295
- Montana: \$927,967 (51/56 counties)
- Nevada: \$164,367
- Utah: \$815,331 (all counties pledged)
- Washington: \$204,821
- Wyoming: \$425,354

### **GOVERNANCE**

- National Center's Governing Board will consist of:
  - WIR Executive Committee (President, 1st VP, 2nd VP, Immediate Past President)
  - NACo Public Lands Steering Committee Chair
  - NACo Public Lands Steering Committee Subcommittee Chairs
  - NACo West Region Representative
  - NACo Executive Director
  - Executive Director from WIR Immediate Past President's home state
  - NACo Public Lands Legislative Director and WIR Liaison, serving as NACo staff liaison to the governing board
- Governing Board will meet on a regular basis and develop an annual workplan based on the research priorities selected by the WIR Board of Directors and NACo Public Lands Steering Committee. At the WIR Annual Conference each May, the WIR Board of Directors and the NACo Public Lands Steering Committee will review the activities and performance of the Center and consider and adopt the proposed workplan for the next year.

### **NEXT STEPS**

- Beginning in August, NACo should collect the pledged funds from state associations and start the process of hiring a director to run the Center on a full-time basis, oversee the finances and take the lead in hiring support staff.
- Considering the PILT Fly-In in September and the WIR Board of Directors meeting the first week of October,
   NACo should use the August to early October timeline to collect the funds and begin the formal hiring process.
- An initial step for hiring a director should include soliciting input from the state association executive directors.
- The new director should immediately work with the governing board to draft formal bylaws and make decisions on initial research priorities and plans to be finalized at the WIR Conference in May 2024.
- The Center will be expected to present annual reports and seek approval from the governing board at WIR
  Conferences moving forward for annual budgets and research priorities, so this timeline works naturally within
  that framework.



STRONGER COUNTIES. STRONGER AMERICA.

National Association of Counties 660 North Capitol Street, N.W. | Suite 400 Washington, D.C. 20001 202.393.6226 • www.NACo.org

fb.com/NACoDC
@NACoTweets
youtube.com/NACoVideo
linkedin.com/company/NACoDC

#### **MEMO**

TO: MARY BOOHER, INTERIM CAO

FROM: Kathryn Peterson, Health and Human Services Director

SUBJECT: POLICY ITEM REQUEST - ENVIRONMENTAL HEALTH BUDGET

**DATE:** AUGUST 10, 2023

CC:

A General Fund contribution is requested for the Environmental Health fund to assist in offsetting the deficit.

This deficit, reflected in the fiscal year 2023/24 budget as \$803,094, is a burden on the Public Health operating fund and equates to approximately 50% of realignment use, Public Health's only discretionary revenue. The primary cause of this deficit is the lack of a fee study within in the last nine years, resulting in fees not keeping up with the service cost associated with the fee.

Another cause is the increase in the County Cost Plan allocation charge of \$295,467, which is a \$191,150 increase from fiscal year 2022/23, or 183.24%. The latest fee study, implemented in the 2023/24 fiscal year, is only estimated to result in an approximate 20% increase in service fees over fiscal year 2022/23 actuals, with an estimated increase of approximately \$53,732.

Using 20% as a reasonable administrative rate against salary and benefits, the HHS Department, Environmental Health Fund is requesting a General Fund contribution for the County Cost Plan charge in excess 20%, or \$154,817. Budgeted Salaries, Benefits, and contracted service costs for fiscal year 2023/24 are \$703,250. An administrative rate applied results in a cost of \$140,650. The amount in excess of what is being charged is \$154,817.

Thank you for your consideration.



Request for Pos	ition Allo	cation	Change				Fiscal Ye	ear	2	23/24
	navioral Healt						Date:	2/2/23		
	nical						Contac		Greenberg	
Bargaining Unit: MC							Phone			
Dai gaming wint.	71 L									
Type of Action Requ	uested (check	all that a	ipply):							
Add Position	n 🛛 Rec	lassifica	ation	Title C	Change/Cor	rection		Fund	UnF	und
Delete Posit	ion 🔲 Cha	ange Bu	ıdget #	Chang	e Fund #		Other:			
Classification Status	s: Ex	isting C	lassificatio	n	Current P	osition	is: Vacar	t Filled by:	formerly: H	leinlein
Position changes (co	omplete for cu	rrently (	allocated p	osition chai	naes only (m	narked w	ith * abov	re):		
Current Title:	simplete joi cu	1	al Supervis		1900 01117 (11				40-BHD-65	0-04
Requested Title: (If a	nnlicable)			cal Service	c				40-BHD-67	
Requested Title, (If a	ррпсавіе)	Direc	tor or cirri	car service	3		_	1 614. 6	10 0110 07	. 01
Requested Position: of expected job dutie through the BOS.  Title: Director of	es, and if avail	able the	e class spec	ification ar	nd estimate	d base s	alary. New	ffective Date	ust be appro	t 1, 2023
									nths Funded	
Pay Range:	I .	Salary:		Max Sala		# of pos	sitions:	# 1010	ntns runded 12	m et:
88		02,853	D Parel	\$125,01		ad Tarm	Evet			E 1.0
Position Status:	Regular F	/1:40	Regula	ar-P/T:	Limite	ed Term	Ехр:			. 1.0
spearhead large init and mobile crisis re of care. We would like to Ut Services is approved	sponse. This nFund the Cli	positior	n will also l	oe involved	d in the roll	l-out of	the depar	tment's Drug	g Medi-Cal s	system
Financial Analysis (	include all ne	scitions	hoing roa	uested on	thic form					
Fiscal Year		בווטווופק	being req	dested on			eimburse	ements		
		ount	Chana	e in Cost	Source	otting it				
Expense Type			Chang		Joanee					
Salary		3,395		\$5,592 728						
Benefits	\$3	3,442		720						
Operating Costs										
Equipment Costs				4		-		20		
Total		6,837		\$6,320	Net Fund	s Reque	sted \$6,3	20	-	
Budget Assignment	-			[ B   L   1			0/ -50	eneral Fund	% of Non G	on Fund
Fund #	Function/A		7	Budget l		1	% OI G			
121,120		41		] 8	340,845,84	1		0	10	
CAO/Human Reso	nurces Head	Only								
HR Approv		nied	Retur	n to Dent -	- Additional I	nfo Regue	ested	Date:	Initia	ls:
CAO Approv	_=	nied			- Additional I			Date:	Initia	ls:
			-			THO NEGUI	LUCCU.	Approve	d Den	ied
New Classifications (	Only: BOS	)	Agenua L	ate/Item i	7			T Whhinke		



Request for Pos	sition Allocation	n Change			Fiscal Y	'ear		23/24
Department: Bel	navioral Health				Date:	02/13/2	3	
Division: Fisc					Conta	ct: Jessica \	Norkm	an
Bargaining Unit: MC	CPE				Phone	e #: 760-924	-1742	
Type of Action Requ			Title (	Change/Correction	n	⊠ Fund	- n	UnFund
Add Position  Delete Posit			-	e Fund #	Other:	[ ] rund	<b>'</b> ⊔	Omana
Classification Status		Classification		Current Positio	1	nt Filled by:		
Classification Status	5. EXISTING	Classificatio	)11	Current i ositio	iiis. vaca	THE THIEGOTY		
Position changes (co	omplete for currently	allocated p	osition char	nges only (marked	with * abo	ve):		
Current Title:						PCN:		
Requested Title: (If a	pplicable)					PCN:		
Requested Position: of expected job dutie	Current and propos	ed organiza	tional chart	must be attached	d. For new	classifications	attach	a summary
through the BOS.	es, and it available ti	ie class spe	annoacron an	, , , , , , , , , , , , , , , , , , , ,				
				A	llocation I	Effective Date	::	07/01/23
Title: Staff Service	es Analyst III			E	stimated I	Hire Date:		08/01/23
Pay Range:	Min Salar	y:	Max Sala	ry: # of p	ositions:	# Mo		nded in FY:
74	\$72,792		\$88,47	_	1		12	
Position Status:	Regular F/T:	Regular-	P/T:	Limited Term E	xp:		FTE 9	6::1
with. This position with. This position with MediCal billing, star								
Financial Analysis (	include all position	s hoing roc	uuested on	this form)				
Fiscal Year		I semigree	acstea on		Reimburs	ements		
Expense Type	Amount	Chang	e in Cost	Source				
Salary	\$72,792		\$72,792					
Benefits	\$34,009		\$34,009					
Operating Costs								
Equipment Costs								
Total	\$106,801		\$106,801	Net Funds Reg	uested \$10	06,801		
Budget Assignment					M.			
Fund # XXX	Function/Activity	# XX	Departm	ent # XXX	% of (	General Fund	% of N	Non Gen Fund
120,121	41		8	340,841,845		0		100
CAO/Human Reso						Date:		Initials:
HR Appro			<u>.</u>	– Additional Info Rec		Date:		Initials:
CAO Appro		1		– Additional Info Red	quested.		, —	
New Classifications	Only: BOS	Agenda I	Date/Item i	#		Approve	d	Denied

dia	
Part.	l
35	
ONO	ļ
	A STONIO

<b>Request for Posit</b>	tion Allocation	Change			Fiscal Ye	ar		2023-2024
Department: Beha	avioral Health				Date:	02/14/20	023	
	ramming				Contac			
Bargaining Unit: N/A					Phone	#: (760) 965	5-674	18
- Can gamming Contact type								
Type of Action Reque	ested (check all that	apply):						
Add Position Delete Positio	Reclassific		=	hange/Correction	n Other:	Fund	L	UnFund
Classification Status:		Classification		<b>Current Positio</b>	<b>n is:</b> Vacan	t Filled by:		
Position changes (cor	nplete for currently	allocated po	sition chan	iges only (marked	with * abov	e):		
Current Title:						PCN:		
Requested Title: (If app	olicable)					PCN:		
Requested Position: Conference of expected job duties through the BOS.  Title: Wellness Cen	s, and if available th	e class speci	ification an	d estimated base	salary. New	classifications m	nust be	e approved 07/01/2023
Title: Welliess cen					stimated H			08/01/2023
Pay Range:	Min Salary	<b>':</b>	Max Salar	ry: # of p	ositions:	# Mon		unded in FY: L2
Hourly	\$25/hr	7 Decules D	\$35h	Limited Term I	+5 =vn*			%::.5
Position Status:	Regular F/T:	Regular-P	/1;		-xp+		112	701113
all be part-time, up to	·							
Financial Analysis (in	clude all positions	s being requ	uested on					
Financial Analysis (in Fiscal Year E		s being requ	uested on		; Reimburse	ements		
			uested on		; Reimburse	ements		
Fiscal Year E	xpenses:	Change		Offsetting	; Reimburse	ements		
Fiscal Year E Expense Type	xpenses: Amount	Change	e in Cost	Offsetting	; Reimburse	ements		
Fiscal Year E Expense Type Salary	xpenses:  Amount \$182,000	Change	in Cost \$182,000	Offsetting	; Reimburse	ements		
Fiscal Year E Expense Type Salary Benefits	xpenses:  Amount \$182,000	Change	in Cost \$182,000 0	Offsetting Source				
Fiscal Year E  Expense Type  Salary  Benefits  Operating Costs	xpenses:  Amount \$182,000	Change	in Cost \$182,000	Offsetting				
Fiscal Year E  Expense Type  Salary  Benefits  Operating Costs  Equipment Costs  Total  Budget Assignments	xpenses:  Amount \$182,000 0 \$182,000	Change	e in Cost \$182,000 0	Offsetting Source  Net Funds Req	uested \$18.	2,000		
Fiscal Year E  Expense Type  Salary  Benefits  Operating Costs  Equipment Costs  Total  Budget Assignments  Fund # XXX	xpenses:  Amount \$182,000 0 \$182,000 \$function/Activity	Change	e in Cost \$182,000 0	Offsetting Source  Net Funds Requent # XXX	uested \$18.	2,000 eneral Fund	% of	Non Gen Fund
Fiscal Year E  Expense Type  Salary  Benefits  Operating Costs  Equipment Costs  Total  Budget Assignments	xpenses:  Amount \$182,000 0 \$182,000	Change	e in Cost \$182,000 0	Offsetting Source  Net Funds Req	uested \$18.	2,000	% of	Non Gen Fund 100
Fiscal Year E  Expense Type  Salary  Benefits  Operating Costs  Equipment Costs  Total  Budget Assignments  Fund # XXX  121	xpenses:  Amount \$182,000 0 \$182,000 Function/Activity 41	Change	e in Cost \$182,000 0	Offsetting Source  Net Funds Requent # XXX	uested \$18.	2,000 eneral Fund	% of	
Fiscal Year E  Expense Type  Salary  Benefits  Operating Costs  Equipment Costs  Total  Budget Assignments  Fund # XXX  121  CAO/Human Resou	xpenses:  Amount \$182,000 0 \$182,000  \$182,000 Function/Activity 41  urces Use Only	Change S # XX	\$182,000 0 \$182,000 Departm	Offsetting Source  Net Funds Req ent # XXX 841	uested \$18.	2,000 eneral Fund	% of	
Fiscal Year E  Expense Type  Salary  Benefits  Operating Costs  Equipment Costs  Total  Budget Assignments  Fund # XXX  121	***xpenses:  **Amount** \$182,000  \$182,000  \$Function/Activity  41  **urces Use Only ed	Change S	\$182,000 0 \$182,000 Departm	Offsetting Source  Net Funds Requent # XXX	uested \$18. % of G	2,000 eneral Fund 0	% of	100



	osition Allocation	n Change	9		Fiscal Ye	ear		22/23
Department: B	ehavioral Health				Date:	02/13/2	3	
	linical Team				Contac	ct: Amanda	Gree	nberg
Bargaining Unit: N	ИСРЕ				Phone	#: 760-924	-1754	1
	quested (check all that							7
Add Position			=	Change/Correcti	_	Fund		UnFund
Delete Pos				e Fund #	Other:	ett. J. b. a.		
Classification Stat	us: Existing (	Classification	on	Current Position	on is: Vacar	it Filled by:		
Position changes	(complete for currently	allocated r	nosition char	ages only (marke	d with * abov	re):		
Current Title:	(complete for currently	unocatea	osition than	iges only (marke	a with abou	PCN:		
Requested Title: (I	f applicable)					PCN:		
requested Title. (I	таррисавіе)							
Requested Position of expected job du through the BOS.	n: Current and proposities, and if available th	ed organiza ne class spe	ational chart cification ar	: must be attache nd estimated bas	ed. For new o	classifications classifications r	attacl nust be	h a summary e approved
Title: Case Ma	nager III				Allocation E Estimated H	ffective Date lire Date:	:	07/01/23 08/01/23
Pay Range:	Min Salary	/:	Max Sala	ry: # of	positions:	# Mor	nths F	unded in FY:
60	\$51,517		\$62,61	9	1		1	12
Position Status:	Regular F/T:	Regular-	P/T: [	Limited Term	Exp:		FTE	%::1
						_		
Justification, Back								
	tground information	and Suppo	orting Docu	mentation (plea	ase attach):	# of Attach		
In an effort to ir	ncrease capacity to	serve the	orting Docu residents	mentation (plea of Mono Cour	nty, the Be			
In an effort to ir	crease capacity to	serve the	residents	of Mono Cou	nty, the Be	havioral Hea	alth c	lepartment
In an effort to ir recommending	ncrease capacity to the addition of one	serve the Case Ma	residents nager III –	of Mono Cou this change w	nty, the Be ill allow M	havioral Hea CBH to hire	alth c a sta	lepartment ff member
In an effort to in recommending t fulfill parent par	ncrease capacity to the addition of one tner duties on the	serve the Case Ma Mono Co	residents nager III – unty Wrap	of Mono Cou this change w around team,	nty, the Be ill allow Mo which is a	havioral Hea CBH to hire a requiremen	alth c a sta t to	lepartment ff member t the fidelity
In an effort to in recommending to fulfill parent parties the Wraparound	ncrease capacity to the addition of one tner duties on the d program. The exi	serve the Case Ma Mono Co isting Cas	residents nager III – unty Wrap e Manage	of Mono Cou this change w around team, r I/II/III positi	nty, the Be ill allow Mo which is a on encomp	havioral Hea CBH to hire a requiremen passes all re	alth c a sta t to spon	lepartment ff member t the fidelity sibilities of
In an effort to in recommending to fulfill parent parthe Wraparound "parent partner"	ncrease capacity to the addition of one tner duties on the	serve the Case Mar Mono Co isting Cas nd progra	e residents nager III – unty Wrap e Manage m and is a	of Mono Counthis change we haround team, r I/II/III position appropriate	nty, the Be ill allow Mo which is a on encomp position fo	havioral Hea CBH to hire a requirement passes all re or this work.	alth castar t to tas spon	lepartment ff member t the fidelity of sibilities of
In an effort to in recommending to fulfill parent parthe Wraparound "parent partner"	ncrease capacity to the addition of one tner duties on the d program. The exi " in the Wraparour	serve the Case Mar Mono Co isting Cas nd progra	e residents nager III – unty Wrap e Manage m and is a	of Mono Counthis change we haround team, r I/II/III position appropriate	nty, the Be ill allow Mo which is a on encomp position fo	havioral Hea CBH to hire a requirement passes all re or this work.	alth castar t to tas spon	lepartment ff member t the fidelity of sibilities of
In an effort to in recommending to fulfill parent par the Wraparound "parent partner" work with staff f	ncrease capacity to the addition of one tner duties on the d program. The exi in the Wraparour from Mono County	serve the Case Mar Mono Co isting Cas nd progra Departme	e residents nager III — unty Wrap e Manage m and is a ent of Socia	of Mono Counthis change we haround team, refulfill position appropriate al Services and	nty, the Be ill allow Mo which is a on encomp position fo	havioral Hea CBH to hire a requirement passes all re or this work.	alth castar t to tas spon	lepartment ff member t the fidelity of sibilities of
In an effort to in recommending to fulfill parent parthe "parent partner" work with staff for the control of th	ncrease capacity to the addition of one tner duties on the d program. The exi in the Wraparour from Mono County	serve the Case Mar Mono Co isting Cas nd progra Departme	e residents nager III — unty Wrap e Manage m and is a ent of Socia	of Mono Counthis change we haround team, in appropriate al Services and this form):	nty, the Be ill allow Mo which is a on encomp position fo	havioral Hea CBH to hire a requiremen passes all re or this work, nty Probatio	alth castar t to tas spon	lepartment ff member t the fidelity sibilities of
In an effort to in recommending to fulfill parent parthe wraparound "parent partner" work with staff for Financial Analysis	ncrease capacity to the addition of one ther duties on the d program. The exi in the Wraparour from Mono County is (include all position or Expenses:	serve the Case Man Co isting Cas deprogram Departments	e residents nager III — unty Wrap e Manage m and is a ent of Socia	of Mono Counthis change we haround team, refulfill position appropriate al Services and this form):  Offsettin	nty, the Be ill allow Mo which is a on encomp position fo Mono Cou	havioral Hea CBH to hire a requiremen passes all re or this work, nty Probatio	alth castar t to tas spon	lepartment ff member t the fidelity of sibilities of
In an effort to in recommending to fulfill parent partner work with staff for Financial Analysis Expense Type	the addition of one ther duties on the difference on the difference of the eximal program. The eximal program of the difference of the difference of the eximal program of the e	serve the Case Man Co isting Cas deprogram Departments	e residents nager III — unty Wrap e Manage m and is a ent of Socia quested on ge in Cost	of Mono Counthis change we haround team, in appropriate al Services and this form):	nty, the Be ill allow Mo which is a on encomp position fo Mono Cou	havioral Hea CBH to hire a requiremen passes all re or this work, nty Probatio	alth castar t to tas spon	lepartment ff member t the fidelity sibilities of
In an effort to in recommending to fulfill parent partner parent partner work with staff for Financial Analysis Fiscal Year Expense Type Salary	the addition of one ther duties on the diprogram. The eximal in the Wraparour from Mono County include all position or Expenses:  Amount \$51,517	serve the Case Man Co isting Cas deprogram Departments	e residents nager III — unty Wrap e Manage m and is a ent of Social quested on ge in Cost \$51,517	of Mono Counthis change we haround team, refulfill position appropriate al Services and this form):  Offsettin	nty, the Be ill allow Mo which is a on encomp position fo Mono Cou	havioral Hea CBH to hire a requiremen passes all re or this work, nty Probatio	alth castar t to tas spon	lepartment ff member the fidelity sibilities of
In an effort to in recommending to fulfill parent parthe Wraparound "parent partner work with staff for Financial Analysis Fiscal Year Expense Type Salary Benefits	the addition of one ther duties on the difference on the difference of the eximal program. The eximal program of the difference of the difference of the eximal program of the e	serve the Case Man Co isting Cas deprogram Departments	e residents nager III — unty Wrap e Manage m and is a ent of Socia quested on ge in Cost	of Mono Counthis change we haround team, refulfill position appropriate al Services and this form):  Offsettin	nty, the Be ill allow Mo which is a on encomp position fo Mono Cou	havioral Hea CBH to hire a requiremen passes all re or this work, nty Probatio	alth castar t to tas spon	lepartment ff member the fidelity sibilities of
In an effort to in recommending to fulfill parent partner work with staff for Financial Analysis  Financial Analysis  Fiscal Year  Expense Type  Salary  Benefits  Operating Costs	the addition of one ther duties on the diprogram. The eximal in the Wraparour from Mono County include all position or Expenses:  Amount \$51,517	serve the Case Man Co isting Cas deprogram Departments	e residents nager III — unty Wrap e Manage m and is a ent of Social quested on ge in Cost \$51,517	of Mono Counthis change we haround team, refulfill position appropriate al Services and this form):  Offsettin	nty, the Be ill allow Mo which is a on encomp position fo Mono Cou	havioral Hea CBH to hire a requiremen passes all re or this work, nty Probatio	alth castar t to tas spon	lepartment ff member the fidelity sibilities of
In an effort to in recommending to fulfill parent parthe Wraparound "parent partner" work with staff to Financial Analysis Fiscal Year Expense Type Salary Benefits Operating Costs Equipment Costs	crease capacity to the addition of one ther duties on the diprogram. The eximation of the Wraparour from Mono County of the Expenses:    Amount   \$51,517   \$31,241	serve the Case Mai Mono Co isting Cas nd progra Departme s being rec Chang	e residents nager III — unty Wrap e Manage m and is a ent of Social quested on ge in Cost \$51,517 \$31,241	of Mono Counthis change we haround team, r I/II/III position appropriate al Services and this form):  Offsettin  Source	nty, the Be ill allow Mo which is a on encomp position fo Mono Cou	havioral Hea CBH to hire a requirement passes all re or this work, nty Probation	alth castar t to tas spon	lepartment ff member t the fidelity sibilities of
In an effort to in recommending to fulfill parent parthe Wraparound "parent partner" work with staff to Financial Analysis  Financial Analysis  Fiscal Year  Expense Type  Salary  Benefits  Operating Costs  Equipment Costs  Total	the addition of one the duties on the diprogram. The eximation of the exim	serve the Case Mai Mono Co isting Cas nd progra Departme s being rec Chang	e residents nager III — unty Wrap e Manage m and is a ent of Social quested on ge in Cost \$51,517	of Mono Counthis change we haround team, refulfill position appropriate al Services and this form):  Offsettin	nty, the Be ill allow Mo which is a on encomp position fo Mono Cou	havioral Hea CBH to hire a requirement passes all re or this work, nty Probation	alth castar t to tas spon	lepartment ff member t the fidelity sibilities of
In an effort to in recommending to fulfill parent part the Wraparound "parent partner" work with staff for the Wraparound	che addition of one the addition of one ther duties on the diprogram. The eximation of the wind many in the Wraparour from Mono County is (include all position or Expenses:  Amount \$51,517 \$31,241  \$82,758	serve the Case Mai Mono Co isting Cas nd program Department Change	e residents nager III — unty Wrap e Manage m and is a ent of Social quested on ge in Cost \$51,517 \$31,241	of Mono Courthis change we haround team, r I/II/III position appropriate al Services and this form):  Offsettin  Source  Net Funds Reconstructions	nty, the Be ill allow Mo which is a on encomp position fo Mono Cou g Reimburse	havioral Hea CBH to hire a requirement passes all re or this work, nty Probation	alth casta tot spon This	lepartment ff member the fidelity sibilities of
In an effort to in recommending to fulfill parent part the Wraparound "parent partner work with staff for the Wraparound "parent partner work with staff for the Wraparound "parent partner work with staff for the Wraparound "Fiscal Analysis Fiscal Year Expense Type Salary Benefits Operating Costs Equipment Costs Total Budget Assignme Fund # XXX	crease capacity to the addition of one ther duties on the diprogram. The eximation of the wind program. The eximation of the wind program of the w	serve the Case Mai Mono Co isting Cas nd program Department Change	e residents nager III — unty Wrap e Manage m and is a ent of Social quested on ge in Cost \$51,517 \$31,241	of Mono Counthis change we haround team, r I/II/III position appropriate al Services and this form):  Offsettin  Source	nty, the Be ill allow Mo which is a on encomp position fo Mono Cou g Reimburse	havioral Hea CBH to hire a requirement passes all re or this work. nty Probation	alth casta tot spon This	lepartment  ff member  the fidelity  sibilities of  position w
In an effort to in recommending to fulfill parent part the Wraparound "parent partner" work with staff for the Wraparound	che addition of one the addition of one ther duties on the diprogram. The eximation of the wind many in the Wraparour from Mono County is (include all position or Expenses:  Amount \$51,517 \$31,241  \$82,758	serve the Case Mai Mono Co isting Cas nd program Department Change	e residents nager III — unty Wrap e Manage m and is a ent of Social quested on ge in Cost \$51,517 \$31,241	of Mono Counthis change we haround team, r I/II/III position appropriate al Services and this form):  Offsettin  Source  Net Funds Reconent # XXX	nty, the Be ill allow Mo which is a on encomp position fo Mono Cou g Reimburse	havioral Heace Tequirement passes all reporthis work inty Probation the ments	alth casta tot spon This	lepartment  ff member  the fidelity  sibilities of  position w
In an effort to in recommending to fulfill parent part the Wraparound "parent partner" work with staff to Financial Analysis Fiscal Year Expense Type Salary Benefits Operating Costs Equipment Costs Total Budget Assignme Fund # XXX 121	che addition of one the addition of one ther duties on the diprogram. The eximation of the wind in the Wraparour from Mono County (include all position or Expenses:  Amount \$51,517 \$31,241  \$82,758  nts  Function/Activity 41	serve the Case Mai Mono Co isting Cas nd program Department Change	e residents nager III — unty Wrap e Manage m and is a ent of Social quested on ge in Cost \$51,517 \$31,241	of Mono Counthis change we haround team, r I/II/III position appropriate al Services and this form):  Offsettin  Source  Net Funds Reconent # XXX	nty, the Be ill allow Mo which is a on encomp position fo Mono Cou g Reimburse	havioral Heace Tequirement passes all reporthis work inty Probation the ments	alth casta tot spon This	lepartment  ff member  the fidelity  sibilities of  position w
In an effort to in recommending to fulfill parent part the Wraparound "parent partner work with staff for the Wraparound "parent partner work with staff for the Wraparound "parent partner work with staff for the Wraparound Work with staff for the Wraparound Work with staff for the Wraparound Work with staff for the Work with staff for the Wraparound Work with staf	crease capacity to the addition of one ther duties on the diprogram. The eximation of the wind program. The eximation of the wind program of the w	serve the Case Mai Mono Co isting Cas nd progra Department Change # XX	e residents nager III — unty Wrap e Manage m and is a ent of Social quested on ge in Cost \$51,517 \$31,241  \$82,758  Departm	of Mono Counthis change we haround team, r I/II/III position appropriate al Services and this form):  Offsettin  Source  Net Funds Reconent # XXX	nty, the Be ill allow Mo which is a on encomp position fo Mono Cou g Reimburse quested \$82	havioral Heace Tequirement passes all reporthis work inty Probation the ments	alth casta tot spon This	lepartment  ff member  the fidelity  sibilities of  position w
In an effort to in recommending to recommending to the Wraparound "parent partner" work with staff to recommend the Wraparound "parent partner" work with staff to recommend to the work with the work with the work with staff to recommend to the work with the work with the work with	che addition of one the addition of one the duties on the diprogram. The eximation of the wind program. The eximation of the wind program of the w	serve the Case Mai Mono Co isting Cas nd program Department Change # XX	e residents nager III — unty Wrap e Manage m and is a ent of Socia quested on ge in Cost \$51,517 \$31,241  \$82,758  Departm	of Mono Counthis change we haround team, r I/II/III position appropriate al Services and this form):  Offsettin  Source  Net Funds Reconent # XXX  841	nty, the Be ill allow Mo which is a on encomp position for Mono Course Reimburse quested \$82	havioral Heace Tequirement of this work. This work of the probation of the	alth casta tot spon This	lepartment ff member the fidelity sibilities of s position w

#### August 10, 2023

When the Board appointed Mary Booher as Interim County Administrative Officer (CAO), one of the requests the Board made was that Mary assess staffing in the CAO's office and make recommendations in order to ensure the success of the future permanent CAO. One of the recommendations is to add the position of CAO Management Analyst, effective January 1, 2024.

The Management Analyst position is the entry level of the career ladder that leads to Deputy CAO, Assistant CAO, and eventually CAO. A professional level position, a Management Analyst is tasked with reviewing policy and budget requests, through the review of Board agenda items, budget requests, and through building relationships with departments. A Management Analyst can oversee projects, and allow the CAO and Assistant CAO to focus on the highest level tasks.

In Mono County, the County has obtained several grants over the last few years, but there is not coordinated effort to manage and oversee the grants to ensure compliance, which is necessary to support future grant applications. Grants are a key tool for the County to meet their strategic priorities. A management analyst can be assigned to this coordination role to ensure that the County is using a strategic approach to grants.

The position is recommended to begin on January 1, 2024 to give the incoming CAO and Assistant CAO time to work with Human Resources to develop a job description and recruitment to fit the needed skill set.

CAO

Approved

New Classifications Only:

Denied

BOS



Request for Pos	ition Alloca	tion Change			Fiscal Yo	ear	2023-2024
<b>Department:</b> Cle	rk-Recorder				Date:	02/02/20	)23
Division:					Contac	ct: Scheeree	n Dedman
Bargaining Unit: MC	PE				Phone	#: 5538	
of Antique Dans	and all the state of	at at an abili					
Type of Action Requ		ssification	Title C	hange/Corre	rtion	Fund	UnFund
Add Position				Fund #	Other:	Litaria	
Delete Positi		ge Budget #	Change		tion is: Vacar	nt Filled by:	
Classification Status	s: New	Classification		Current Pos	tion is. Vacan	it Tilled by.	
Position changes (co	omplete for curre	ently allocated po	sition chan	ges only (mar	ked with * abou	re):	
Current Title:						PCN:	
Requested Title: (If a	pplicable)					PCN;	
of expected job dution hrough the BOS.  Fitle: Contracts A	dministrator					ffective Date: lire Date:	7/1/2023 1/1/2024
					of positions:	# Mon	ths Funded in FY:
Pay Range:		Salary:	Max Salar		1	,,,,,,,,,,,,,,,,,,,,,,,,,,,,,,,,,,,,,,,	itiis ranaca iii i i
59A  Position Status:  Justification, Backg The process to man	\$50,2  Regular F/T  round Informa age contracts fully if there wa	tion and Support the entire Cos a person dedicate.	\$61,091 P/T: Erting Docuunty is a motated to the	Limited Termentation (proper robust per filing AND)	1 m Exp: lease attach): rocess that wo	# of Attachi	FTE %: : ments: ple to be racts. This person
59A Position Status:  Justification, Backg The process to man completed successf would also serve as Finance / Risk Mana position could also	Regular F/T  round Informa age contracts f fully if there wa the central pe agement have a complete this t	tion and Supportion the entire Costs a person dediction to process and a need for some task.	\$61,093 P/T: [ rting Docu unty is a m cated to the and manag	Limited Termentation (proper robust proper filing AND responds on the proper robust proper filing AND responds on the proper robust proper rob	1 Im Exp: Ilease attach): rocess that wo management o ords Act reque	# of Attachi ould only be all of county cont sts for the Cou	FTE %: : ments: ple to be racts. This person unty.
59A Position Status:  Justification, Backg The process to man completed successf would also serve as Finance / Risk Mana position could also	\$50,2 Regular F/T  round Informa age contracts filly if there wa the central per agement have a complete this t	tion and Supportion the entire Costs a person dediction to process and a need for some task.	\$61,093 P/T: [ rting Docu unty is a m cated to the and manag	Limited Termentation (property)  ge Filing AND rege Public Reconnage Vendor	1 Im Exp: Ilease attach): rocess that wo management o ords Act reque	# of Attachi build only be also of county cont sts for the Cou provide to a th	FTE %: : ments: ple to be racts. This person unty.
59A Position Status:  Justification, Backg The process to man completed successf would also serve as Finance / Risk Mana position could also  Financial Analysis ( Fiscal Year	Regular F/T round Informa age contracts f fully if there wa the central per agement have a complete this t include all pos Expenses:	tion and Support for the entire Coss a person dediction to process an eneed for some task.	\$61,093 P/T: [ rting Docu unty is a mand to the and manage one to mand to the mand to	Limited Termentation (proper robust proper problem of the following of the following of the form):  Offset:	1 Im Exp: Ilease attach): rocess that wo management o ords Act reque	# of Attachi build only be also of county cont sts for the Cou provide to a th	FTE %::  ments:  ple to be  racts. This person  unty.
59A Position Status:  Justification, Backg The process to man completed successf would also serve as Finance / Risk Mana position could also  Financial Analysis ( Fiscal Year  Expense Type	Regular F/T  round Informa age contracts fully if there wa the central per agement have a complete this t  include all pos  Expenses:  Amou	tion and Support the entire Consists a person dedicated for some task.	\$61,091  o/T:  rting Docu  unty is a m cated to the and manag  one to man  uested on	Limited Termentation (property)  ge Filing AND rege Public Reconnage Vendor	1 Im Exp: Ilease attach): rocess that wo management o ords Act reque	# of Attachi build only be also of county cont sts for the Cou provide to a th	FTE %::  ments:  ple to be  racts. This person  unty.
59A Position Status:  Justification, Backg The process to man completed successf would also serve as Finance / Risk Mana position could also  Financial Analysis ( Fiscal Year  Expense Type  Salary	Regular F/T  round Informa age contracts filly if there wa the central per agement have a complete this t  include all pos Expenses:  Amou \$50,266	tion and Support or the entire Costs a person dediction to process and aneed for some task.  itions being required Change (20,00) \$5	\$61,091 P/T:  Tring Docu Unty is a metated to the and manage one to manage Uested on  E in Cost 50,260.00	Limited Termentation (proper robust proper problem of the following of the following of the form):  Offset:	1 Im Exp: Ilease attach): rocess that wo management o ords Act reque	# of Attachi build only be also of county cont sts for the Cou provide to a th	FTE %::  ments:  ple to be  racts. This person  unty.
59A Position Status:  Justification, Backg The process to man completed successf would also serve as Finance / Risk Mana position could also  Financial Analysis ( Fiscal Year  Expense Type  Salary  Benefits	Regular F/T  round Informa age contracts fully if there wa the central per agement have a complete this t  include all pos  Expenses:  Amou	tion and Support or the entire Costs a person dediction to process and aneed for some task.  itions being required Change (20,00) \$5	\$61,091  o/T:  rting Docu  unty is a m cated to the and manag  one to man  uested on	Limited Termentation (proper robust proper problem of the following of the following of the form):  Offset:	1 Im Exp: Ilease attach): rocess that wo management o ords Act reque	# of Attachi build only be also of county cont sts for the Cou provide to a th	FTE %::  ments:  ple to be  racts. This person  unty.
Financial Analysis ( Fiscal Year Expense Type Salary Bosition Status:  Fosition Status:  Fundamental Analysis ( Fiscal Year  Expense Type Salary Benefits Operating Costs	Regular F/T  round Informa age contracts filly if there wa the central per agement have a complete this t  include all pos  Expenses:  Amou \$50,260 \$16,104	tion and Support or the entire Coas a person dedication to process an eneed for some task.  itions being required Change 1000 \$500 \$500 \$500 \$500 \$500 \$500 \$500	\$61,091  P/T:  Tring Docu  Unty is a m  Cated to the  and manag  one to mai  Uested on  e in Cost  50,260.00  16,104.00	Limited Termentation (proper robust proper problem of the following of the following of the form):  Offset	1 Im Exp: Ilease attach): rocess that wo management o ords Act reque	# of Attachi build only be also of county cont sts for the Cou provide to a th	FTE %::  ments:  ple to be  racts. This person  unty.
Justification, Backg The process to man completed successf would also serve as Finance / Risk Mana position could also  Financial Analysis ( Fiscal Year  Expense Type  Salary  Benefits Operating Costs Equipment Costs	Regular F/T  round Informa age contracts f fully if there wa the central per agement have a complete this t  include all pos Expenses:  Amou \$50,260 \$16,104	tion and Support or the entire Costs a person dediction to process and a need for some task.  itions being required Change 10.00 \$5.	\$61,093 P/T:   rting Docu unty is a m cated to the and manag one to mai  uested on  e in Cost 50,260.00 16,104.00	mentation (property)  The property of the prop	1 Im Exp: Ilease attach): rocess that wo management o ords Act reque Insurance to p	# of Attachiould only be about county continued as the county continued as the county of the county	FTE %: : ments: ple to be racts. This person unty.
Financial Analysis ( Fiscal Year Expense Type Salary Benefits Operating Costs Equipment Costs Total	Regular F/T  round Informa age contracts filly if there wa the central per agement have a complete this t  include all pos Expenses:  Amou \$50,260 \$16,104	tion and Support or the entire Costs a person dediction to process and a need for some task.  itions being required Change 10.00 \$5.	\$61,091  P/T:  Tring Docu  Unty is a m  Cated to the  and manag  one to mai  Uested on  e in Cost  50,260.00  16,104.00	mentation (property)  The property of the prop	1 Im Exp: Ilease attach): rocess that wo management o ords Act reque	# of Attachiould only be about county continued as the county continued as the county of the county	FTE %: : ments: ple to be racts. This person unty.
Financial Analysis ( Fiscal Year Expense Type Salary Benefits Operating Costs Equipment Costs Total Budget Assignmen	Regular F/T  round Informa age contracts f fully if there wa the central per agement have a complete this t  include all pos Expenses:  Amou \$50,260 \$16,104 \$2,060 \$68,43	tion and Support or the entire Costs a person dedictions being requests.  itions being requests.  itions being requests.	\$61,091  P/T:  Tring Docu  Unty is a mand manage  one to man  uested on  e in Cost  50,260.00  16,104.00  52,069.00  58,433.00	Limited Termentation (proper robust proper r	1 Im Exp: Ilease attach): rocess that wo management co ords Act reque Insurance to p	# of Attachiould only be about county continued to a the county content of the County content of the County content of the County count	FTE %::  ments: ple to be racts. This person unty.  ird party – this
Justification, Backg The process to man completed successf would also serve as Finance / Risk Mana position could also Financial Analysis ( Fiscal Year Expense Type Salary Benefits Operating Costs Equipment Costs	Regular F/T  round Informa age contracts fully if there wa the central per agement have a complete this t  include all pos Expenses:  Amout \$50,260 \$16,104 \$2,060 \$68,43: ts Function/Ac	tion and Support or the entire Costs a person dedictions being requests.  itions being requests.  itions being requests.	\$61,091  P/T:  Tring Docu  Unty is a mand manage  one to man  uested on  e in Cost  50,260.00  16,104.00  52,069.00  58,433.00	mentation (property)  The property of the prop	1 Im Exp: Ilease attach): rocess that wo management co ords Act reque Insurance to p	# of Attachiould only be about county continued to a the county content of the county contents at the county content of the county coun	FTE %: : ments: ple to be racts. This person unty.

Return to Dept – Additional Info Requested.

Agenda Date/Item #

Request for Position Allocation Change Form – 12/2022

Approved

Date:

Initials:

Denied

August 10, 2023

#### Assistant Director of Community Development position

Staff is requesting consideration for the creation of an Assistant Director to provide overall support and leadership, as well as continuity for Community Development. Community Development is responsible for Planning, Code Enforcement, Building Department, Local Agency Formation Commission (LAFCo), as well as administrative oversight of the Local Transportation Commission (LTC). The current organizational structure does not provide sufficient oversight for the broad range of programs, nor does it create any opportunities for succession planning for leadership roles in the department.

When Building and Planning were first consolidated into Community Development, there was a Director, an Assistant Director for Planning, and an Assistant Director/Building Official. Currently, there is a Director, and a part-time Building Official (shared with the Town of Mammoth Lakes). While the shared position is providing good oversight of the Building Division, it results in a significant administrative workload on the Director.

Good organizational structure provides a "2<sup>nd</sup> in command" for leadership positions, to ensure continuity of services, as well as provide for succession planning. Creation of an Assistant Director position will help support good organizational structure, and will make Community Development, one of the most public-facing departments, consistent with most other departments.



request for Pos	sition Allocatio	n Change			Fiscal Yo	ear	23/24
Department: Co	unty Counsel				Date:	02.13.23	
Division: N/					Contac		
Bargaining Unit: M					Phone		
Dai 6	or E (Garrent)						
Type of Action Req Add Position Delete Posit	n 🛮 Reclassifi	cation	Section 1	Change/Correcti	on Other:	Fund	UnFund
Classification Statu			ialist	Current Position	on is: Filled	Filled by:	Kevin Moss
Position changes (c	omplete for currently	, allocated po	osition char	nges only (marke	d with * abov	re):	
Current Title:	Adn	ninistrative S	Services Sp	ecialist		PCN:	
Requested Title: (If a	pplicable) Cou	nty Counsel	Office Ma	nager		PCN:	
Requested Position: of expected job dution through the BOS.  Title: County Cou		he class spec		nd estimated bas	e salary. <i>New</i>	classifications n	nust be approved
Pay Range:	Min Salar		Max Sala	ry: # of	positions:		nths Funded in FY:
9	\$79,560		\$96,70				12
Position Status:	Regular F/T:	Regular-P	P/T: [	Limited Term	Exp:		FTE %::
nis duties and responding the request is to ke be shared with ano many of the function	ords Act responses ep the A.S.S. positi ther department or	that involve on he currer r converted t	multiple on tly occupi to the FTS	lepartments (i.e ies, but it is reco level, since Kev	e., where no ognized that in has the ca	single depart that position pability to co	ment is in charge) could potentially ntinue to perforn
							ion.
		s being requ	uested on				ion.
Financial Analysis ( Fiscal Year		ns being requ	uested on		g Reimburse	ements	ion.
Fiscal Year			uested on		g Reimburse	ements	ion.
Fiscal Year Expense Type	Expenses:	Change	e in Cost 5,082.00	Offsettin Source Compared wit	h MCPE Ran	ge 69, Step D	
<b>Fiscal Year</b> Expense Type Salary	Expenses:  Amount	Change \$	e in Cost	Offsettin Source	h MCPE Ran	ge 69, Step D	
Fiscal Year Expense Type Salary Benefits	Expenses:  Amount \$79,560.00	Change \$	e in Cost 5,082.00	Offsettin Source Compared wit	h MCPE Ran	ge 69, Step D	
Fiscal Year Expense Type Salary Benefits Operating Costs	Expenses:  Amount \$79,560.00 \$19,916.00	Change \$	e in Cost 5,082.00	Offsettin Source Compared wit Calculated on	h MCPE Ran MCPE Range	ge 69, Step D e 69, Step D.	
Fiscal Year Expense Type Salary Benefits Operating Costs	Expenses:  Amount \$79,560.00 \$19,916.00 0	Change \$	e in Cost 5,082.00	Offsettin Source Compared wit	h MCPE Ran MCPE Range	ge 69, Step D e 69, Step D.	
Fiscal Year Expense Type Salary Benefits Operating Costs Equipment Costs Total Budget Assignment	### Amount	Change \$	e in Cost 5,082.00 \$661.00	Offsettin Source Compared wit Calculated on Net Funds Rec	h MCPE Range MCPE Range quested \$5,7	ge 69, Step D e 69, Step D.	
Fiscal Year Expense Type Salary Benefits Operating Costs Equipment Costs Total Budget Assignment	### Amount \$79,560.00 \$19,916.00 \$0 \$99,476	Change \$	e in Cost 5,082.00 \$661.00	Offsettin Source Compared wit Calculated on Net Funds Rec	h MCPE Range MCPE Range quested \$5,7	ge 69, Step D e 69, Step D. '46 eneral Fund	% of Non Gen Fun
Fiscal Year Expense Type Salary Benefits Operating Costs Equipment Costs Total Budget Assignment	### Amount	Change \$	e in Cost 5,082.00 \$661.00	Offsettin Source Compared wit Calculated on Net Funds Rec	h MCPE Range MCPE Range quested \$5,7	ge 69, Step D e 69, Step D.	
Fiscal Year Expense Type Salary Benefits Operating Costs Equipment Costs Total Budget Assignment Fund # XXX 100	### Amount	Change \$	e in Cost 5,082.00 \$661.00	Offsettin Source Compared wit Calculated on Net Funds Rec	h MCPE Range MCPE Range quested \$5,7	ge 69, Step D e 69, Step D. '46 eneral Fund	% of Non Gen Fun
Fiscal Year Expense Type Salary Benefits Operating Costs Equipment Costs Total Budget Assignment Fund # XXX 100  CAO/Human Reso	### Amount	Change \$	e in Cost 5,082.00 \$661.00 Departm	Offsettin Source Compared wit Calculated on Net Funds Receivent # XXX 120	h MCPE Range MCPE Range quested \$5,7	ge 69, Step D e 69, Step D. 46 eneral Fund 100	% of Non Gen Fun 0
Expense Type Salary Benefits Operating Costs Equipment Costs Total Budget Assignment Fund # XXX 100  CAO/Human Rese	Amount \$79,560.00 \$19,916.00 0 \$99,476 ts Function/Activity 13  Durces Use Only ved Denied	Change \$	e in Cost 5,082.00 \$661.00 Departm	Offsettin Source Compared wit Calculated on Net Funds Recent # XXX 120	h MCPE Range MCPE Range quested \$5,7  % of G	ge 69, Step De 69, Step D.  46  eneral Fund 100	% of Non Gen Fun O
Fiscal Year Expense Type Salary Benefits Operating Costs Equipment Costs Total Budget Assignment Fund # XXX 100  CAO/Human Reso	Amount \$79,560.00 \$19,916.00 0 \$99,476 ts Function/Activity 13  Durces Use Only ved Denied ved Denied	Change \$	e in Cost 5,082.00 \$661.00 Departm	Offsettin Source Compared wit Calculated on Net Funds Received: Pent # XXX 120  Additional Info Received: Additional Info Received: Additional Info Received: Additional Info Received:	h MCPE Range MCPE Range quested \$5,7  % of G	ge 69, Step D e 69, Step D. 46 eneral Fund 100	% of Non Gen Fun O Initials: Initials:

#### **Budget Policy Item- Health and Human Services**

This memo provides a summary of proposed position changes and rationale/funding behind them. We conducted ten (10) re-organization brainstorming sessions to devise the following proposed Health and Human Services consolidated organization recommendations.

- **1. Health and Human Services Director (Public Administrator/Public Guardian)**, formerly Social Services Director, At Will Range 24, approved by the Board on July 18, 2023.
  - a. Eliminate the Public Health Director position, use Public Health funding previously allocated to this position to fund part of the HHS Director position.
  - b. Allocate 50% of salary and benefits to Social Services and 40% to Public Health.
  - c. This position assumed the role of consolidated Office of the Public Guardian/Public Administrator in February of 2023. Allocate 10% of the HHS Director salary and benefits to the Public Guardian budget, a General Fund program.
- 2. Health and Human Services Deputy Director, new recruitment.

The deputy will report to the HHS Director and serve as day-to-day lead over core operations: Eligibility and Employment; Children's Services; Adult Services; Community Health; and Clinical Services.

- a. Eliminate the Social Services Director position.
- Allocate 57% of salary and benefits to Social Services and 33% to Public Health based on number of employees in each division, and 10% to the Public Guardian budget, a General Fund program.
   (36 employees in the Social Services Division and 24 employees in the Public Health Division)
- **3. Health and Human Services Chief Fiscal Officer**, At Will, (currently serving as the Public Health Fiscal and Administrative Officer)
  - a. Voluntarily move the current Social Services Staff Services Manager-Fiscal into the position of Fiscal and Administrative Officer.
  - b. Eliminate the Staff Services Manager Fiscal position in Social Services.
  - c. Allocate 67% of salary and benefits for the HHS Chief Fiscal Officer to Social Services and 33% to Public Health based on number of employees in each division.

#### 4. Managers non-At Will Managers over specific program areas to At Will

a. New position: Adult Services Manager, At Will

Currently the Child and Adult services divisions are merged under one division and one Program Manager, however these divisions have grown large and complex, taking on new assignments including the day-to-day Public Guardian/Public Administrator operations, such that they have become too complex to be managed as one division by one Program Manager.

Another example of increased workload impact results from the State Budget Act of 2021 which made statutory changes to the Adult Protective Services program by decreasing the elderly eligibility age from 65 to 60, and the age for dependent adults eligible for APS services from to 18-59 years of age, thus widening the populations we serve.

This re-organization proposal envisions that the current At Will Child and Adult Services Manager would become the At Will Children's Services Manager and a parallel At Will Adult Services Manager would be created.

#### b. Existing Manager positions: At Will

- i. Two existing Health Program Managers will move to At Will positions and will manage Community Health and Clinical Services day-to-day operations. Previously, a Director of Nursing and three Health Program Managers managed such operations. This move will consolidate services under two high-level, At Will Managers within the Public Health Division, and create a more cohesive and efficient management structure.
- ii. One existing Program Manager over Eligibility will move to an At Will position and will manage Eligibility and Employment Services.

The above actions will create parity across the manager level for those managers who supervise one or more manger/supervisors within their division.

#### 5. Additional Changes

Certain changes were recommended by staff to occur, regardless of the consolidation:

- a. New position request: ICW (Integrated Case Worker) Supervisor
  - i. The current ICW supervisor supervises eight (8) staff which creates span of control issues. Creating a second supervisor position will allow them to focus their time on employee oversight, training, and coaching as well as program corrective actions and case review for the employees within the division. Producing a solution to this will lead staff feeling better supported, increase program accuracy and timeliness rates, and lessen the risk of employee burnout and turnover.
- b. Eliminate a Fiscal Technical Specialist II position in the Bridgeport Health and Humans Services Office. The employee previously in this position accepted the Senior Services Supervisor position at the Antelope Valley Senior Center. With consolidation of the Public Health and Social Services Departments, staff at the Bridgeport Office will cover the Bridgeport-specific duties of the FTS II position, rather than filling this vacancy, while transferring most of the fiscal work to staff at the Walker HHS office.
- c. Promotion: FTS I/II to FTS III, Walker HHS Office.
  - i. Promote current FTS II employee to an FTS III so that they may absorb some of the fiscal duties of the position being eliminated at the Bridgeport HHS Office.

**Conclusion:** The above recommendations and changes result in a \$47,339 decrease to current workforce (salary and benefit) projections.

#### August 10, 2023

On October 13, 2020 the Board of Supervisors adopted Resolution 20-93, which stated, "The County Administrative Officer and County staff are directed to develop a workplan that includes committing adequate financial resources toward Justice, Equity, Diversity, and Inclusion work, the formation of a Justice, Equity, Diversity, and Inclusion (JEDI) Commission that would guide this effort, recognizing that the burden of education and transformation must not be placed solely on communities of color."

Since that time, leadership for the JEDI initiative was assigned to Scheeren Dedman. With Ms. Dedman's resignation, staff has evaluated the best way to continue this important effort. With the Covid-19 Emergency, the County received funding to recruit and hire a Public Health Equity Officer. The JEDI work coordinates well with the health equity work to better serve the public. While the Equity Officer will continue with grant funding from other sources that will cover a portion of the salary and benefits, staff believe that the General Fund could support 25% of the funding for this position to continue the work of JEDI.

In May 2023, the JEDI team conducted a survey of County staff, and the results are currently being evaluated. The Equity Officer will be developing a workplan for 2023-24, based on the survey results, and will work with the County Administrative Officer to bring that plan to the Board for approval.



Request for Po	sition Allo	cation	Change				Fiscal \	/ear		2023
Department: In	formation Te	chnolog	У				Date:	01,	/12/23	
	frastructure						Conta	act: Mi	lan Salva	a .
Program:							Phon	<b>e #:</b> 760	0-924-16	596
			T C U C U C							
Type of Action Rec				Mari	16				E I	□ Lla Franci
Add Position  Delete Pos		oolish/Es nange Bu		Reclass	Fund #		le Change ther:		Fund	UnFund
Classification Stat			lassificatio		Current F			nt last	Name	Bucklin
Classification Stat	15; E.	xisting C	lassificatio	'II	Current	OSILIUI	iis. vaca	iii Last	ivairie.	DUCKIIII
Position changes (	complete for c	urrently	allocated p	osition chan	aes only (r	narked	with * abo	ve):		
Current Title:		1		Specialist					CN: IT-IE	C2
Requested Title: (If	applicable)	-	munication	-				PC	CN: IT-IE	C4
reducated ritier (	арриосотс,									
Requested Position summary of expect approved through the	ed job duties,					d estima		salary. Ne	w classifi	
Title: Communic	ation Manag	er					timated			7.01.23
Base Salary:	Sa	lary Step	:	Salary:		44	ositions:			s Funded in FY:
84	-	D		101,645	5		1			6
Position Status:	Hou	rs per w	eek:		⊠ Regu	lar	L	imited Te	rm Exp:	
Justification, Back Eric Bucklin took a									ttachme	
been stepped out responders and all is going to take 3-3 old system. Erics we we need to make a time and \$ in train	our radio inf years, not o orkload and sure we are co	rastruct nly do w respons ompens	ure. He als ve need to ibility will i ating appro	o assists wi transition t increase col opriately. T	th server o a new s nsiderably he County	and net ystem, v. Radio v and Er	twork ma but we w Techs ar ic have ir	nagemer ill also ne e very dif nvested a	nt. The to eed to de fficult to conside	ransition to CRIS ecommission ou recruit for and rate amount of
Financial Analysis		ositions	being req	uested on 1			Reimburs	oments		
	Expenses:		Office atting	de	Source	etting	Keliliburs	ements		
Expense Type	Total Amo	unt	Offsetting	g Fullus	Source					
Salary										
Benefits										
Operating Costs	-									
Equipment Costs					N . 5	L D				
Grand Total					Net Fund	is Kequ	ested			
Budget Assignmen	- 1	-4       - !A		Lund #			0/ = 1/	General Fu	and 0/	of Non Gen Fund
Budget Unit #	% of Budg	et Unit		Fund #			70 01	aenerdi Fl	anu   %	or Non Gen runa
**************************************										
CAO/Human Res	ources Hee	Only								
HR Appro	-	nied	Dotum	n to Dept –	Additional	Info Pos	unstad	Date:		Initials:
CAO Appro		nied	=	n to Dept –				Date:		Initials:
				_		inio Reqi	uesteu.		roved	Denied
New Classifications	Only: BO	3	Agenda L	Pate/Item #				☐ wbb	Toved	☐ perilled



Request for Po	sition Alloc	ation Cha	ange				Fi	scal Y	ear		2023
Department: In	formation Tec	hnology						Date:	01/12/	23	
Division: GI								Contac	t: Milan S	Salva	
Program:								Phone	#: 760-92	4-169	)6
	A STATE OF THE STATE OF										
Type of Action Rec				N .			711 0			ا ا	UnFund
Add Position  Delete Posi		olish/Establi ange Budget		Reclas			Title Cl Other	_	Fun	a l	OnFund
Classification Statu		isting Classif				ent Posi	ition is:	Vacar	nt Last Nar	ne: M	oore
Position changes (	complete for cu			sition char	nges o	nly (mar	ked with	* abov			
Current Title:		GIS Analys	st						PCN:		
Requested Title: (If	applicable)	GIS Specia	ılist I						PCN:	IT-GIS	55
Requested Position summary of expect opproved through the little: GIS Specia	ed job duties, a BOS.						Alloca	base s ation E		assifica	
		wy Chon:		Salary:		# .	of position			onths	Funded in FY:
Base Salary: 75	Sala	ary Step:		70,308		и.	1	0113.	" "	5116115	6
Position Status:	Hour	s per week:	-			Regular		Li	mited Term I	хр:	
Financial Analysis	(include all po	sitions beir	ng requ	uested on	this f	form):					
	r Expenses:						ing Reir	mburse	ements		
Expense Type	Total Amou	int Offs	etting	Funds	Sou	rce					
Salary											
Benefits											
Operating Costs											
Equipment Costs											
<b>Grand Total</b>					Net	Funds R	equeste	ed			
Budget Assignmer										-	
Budget Unit #	% of Budge	t Unit		Fund #				% of G	eneral Fund	% c	of Non Gen Fund
										1	
CAO/II	aumana Usa C	) mls.									
CAO/Human Res			Potus	n to Dept -	: ابراد ۸	tional Info	Doguasta	nd T	Date:	-	Initials:
HR Appro				n to Dept -					Date:		Initials:
CAO Appro			_		-	cional Info	nequeste	eu.	Approve	ad [	Denied
New Classifications	Only: BOS	Age	maa D	ate/Item #	H				☐ Abbroxe	u L	Dellied



Reques	t for Posi	tion	Alloca	ation	Cł	nange				F	iscal Year		
Departn	nent:										Date:		
Division	•										Contact:		
Bargaini	ng Unit:										Phone #:		
<b>-</b> (	A .1' D	•	11										
	Action Requal Add Position			all that assific			П т:-	Ho Cl	nange/Corre	oction	`		
	Delete Positi					et/Fund		d/De	_	_	her:		
	ation Status		спа	iige be	Jug	ctyrunt		_	Position is:	_		lled by:	
Ciassilio	ation status	<u>,,                                   </u>							1 03111011 131	•	•	nea by	
Position	changes: (A	Add, D	elete, Ch	nange,	Upo	date)							
Current	Title:								Rai	nge:		PCN:	
Request	ed Title: (If a	oplicable	e)						Ra	nge:		PCN:	
												<u> </u>	
-	ted job dutie		-	•		_							s attach a summary s must be approved
Title:											ation Effect		e:
Pay	Range:		Min	Salary	:		Max Sala	ıry:	# of	positi	ons:	# Mo	onths Funded in FY:
Position	Status:	☐ R	egular F	/T: [		Regula	ır-P/T:		Limited Te	rm Ex	p:	Tempo	rary:
Justifica	tion, Backgı	round	Inform	ation	and	l Suppo	rting Docu	ımer	ntation (plea	ase at	tach): # c	f Attac	hments:
Financia	l Analysis (i	nclud	e all no	sitions	he	ing rea	uested on	this	form):				
	Fiscal Year I		•			8	<u> </u>	******		g Reir	nbursemen	its	
Expense		•	Amo	unt		Chang	e in Cost	Soi	ırce				
Salary													
Benefits													
Operatir	ng Costs												
Equipme	ent Costs												
	Total								Funded	Non-f	unded Net F	unds Req	uested:
Budget /	Assignment	S											
Fund # X	XX	Fund	ction/Ac	tivity	# X	X	Departm	ent	# XXX		% of Genera	l Fund	% of Non Gen Fund
Dudset	/ House are 5		mags 14		la-	Onles							
	/ Human R				se	<del> </del>	n to Dont	Α Ι . Ι	itional lafe D		ed. Date:	Signat	ro:
Budget HR	Approv Approv		Deni		┾	=	•		itional Info Re itional Info Re	•		Signatu	
CAO:	Approv		Deni		F	=			litional Info Re			Signatu	



#### INSTRUCTIONS FOR REQUEST FOR POSITION ALLOCATION CHANGE FORM

Purpose: Every department is required to complete this form when making any change to a position allocation.

#### **Instruction Sheet & Definitions:**

**Departmental Information:** Include Department, Division, and Bargaining unit. Be sure to include the contact person and their phone number.

**Type of Action Requested:** Check type of action; definitions are below. If type is "other" give brief description of action and detail further in the justification section below. You may select more than one action; for instance title change and change budget # may be appropriate.

- Add Position Addition to allocation of an existing or new classification.
- <u>Delete Position</u> Remove/decrease the allocation of an existing classification.
- Title Change Change the title of an existing classification for one or more positions.
- Change Budget # Change the budget number of an existing position.
- Change Fund #- Change the fund number of an existing position.
- <u>Reclassification</u> For encumbered positions only. Change the classification of an assigned position based on the
  recommendation from a classification review or job analysis. Reclassification is used when the employee is
  transitioning with the position and a competitive process is <u>not</u> involved.

Classification Status: Existing Classification or New Classification.

Please mark if it is an existing classification or a new classification then mark if the position is vacant or filled. In the section immediately following ("Last Name") please identify the last name of the current incumbent or if vacant, the previous incumbent.

**Position Changes:** This section is only required for "Add/Delete/Change/Update" "Reclassification," "Title Change" and potentially "Other" changes. For identification of the specific position use the position control number (PCN) assigned and established by Human Resources. If you do not have this number please leave the field blank.

**Requested Position:** Complete all requested information, including the allocation effective date and estimated hire date. For Salary Step, use A for all entry-level positions (i.e. Office Assistant) and/or open recruitments and for high level classifications and/or promotional recruitments use Step F. A Departmental Organization Chart must be attached to every form. Please note the type of position. For new classifications: You must attach a brief description of job duties, and if available, the class specification and estimated base salary.

**Justification & Background:** This section must be completed in detail; attach additional sheets if necessary and cite the number of sheets attached.

**Financial Analysis:** Provide first year expenses and offsetting reimbursements, if applicable. These fields are required and if they are omitted the form will be returned to the department. The financial analysis must reflect the total expenses for all positions requested. If you are requesting three positions on this form, the financial analysis must reflect the sum of expenses for ALL of the positions.

Budget Assignments: Enter (Fund) (Function/Activity) (Department #) and % of Generals Funds and non-general funds.

Submit the completed form, an organizational chart, and any applicable attachments to the Human Resources Department at <a href="https://new.nc.en.gov">hr@mono.ca.gov</a> for review. The Human Resources department may require a meeting with the requesting department.

Once Human Resources, Budget and CAO have reviewed the form, the requesting department will be notified of the outcome. If the allocation change requires an action by the Board of Supervisors, it is the requesting department's responsibility to complete the necessary Staff Reports and/or notify affected employees of the outcome of any actions. A copy of the Staff Report must be provided to the Human Resources & Budget. The requesting department must coordinate these efforts with the Human Resources Department.



Request for Pos	ition	Allocation	on C	hange	!		F	iscal Year		
Department:								Date:		
Division:								Contact:		
Bargaining Unit:								Phone #:		
										-
Type of Action Rec							_			
Add Positio		Reclass				tle Change/Co	_			
Delete Posi		Cnange	Bua	get/Fun		d/Delete rent Position		her:	الما الممالة	
Classification Statt	is:				Curi	rent Position	15:		illed by:	
Position changes:	(Add. D	elete. Chand	ie. Ur	odate)						
Current Title:	1 1 1 2 2 7 2 1		,-, - <sub>F</sub>	<b>,</b>		1	Range:		PCN:	
Requested Title: (If	applicable	2)					Range:		PCN:	
									1	-1
Requested Position of expected job dut through the BOS.				_			oase sala	ary. New clas	sifications	must be approved
Title:								ation Effec nated Hire I		:
Pay Range:		Min Sala	ary:		Max Sala	ary: #	of positi	ons:	# Mo	nths Funded in FY:
Position Status:	Re	egular F/T:		Regula	ar-P/T:	Limited	Term Ex	p:	Tempor	ary:
Justification Back										
Justification, backs	ground	Informatio	n an	d Suppo	orting Docu	umentation (p	lease at	tach): # (	of Attach	ments:
Justification, Back	ground	Informatio	on an	d Suppo	orting Docu	umentation (p	olease at	tach): # (	of Attach	ments:
					J		olease at	tach): # (	of Attach	ments:
Financial Analysis	(include	e all positio			J	this form):		,		ments:
Financial Analysis	(include	e all positio	ons b	eing req	uested on	this form): Offsett		mburseme		ments:
Financial Analysis Fiscal Year Expense Type	(include	e all positio	ons b	eing req	J	this form):		,		ments:
Financial Analysis Fiscal Year Expense Type Salary	(include	e all positio	ons b	eing req	uested on	this form): Offsett		,		ments:
Financial Analysis Fiscal Year Expense Type Salary Benefits	(include	e all positio	ons b	eing req	uested on	this form): Offsett		,		ments:
Financial Analysis Fiscal Year Expense Type Salary Benefits Operating Costs	(include	e all positio	ons b	eing req	uested on	this form): Offsett		,		ments:
Financial Analysis Fiscal Year Expense Type Salary Benefits	(include	e all positio	ons b	eing req	uested on	this form): Offsett	ing Rei	mburseme	nts	
Financial Analysis Fiscal Year Expense Type Salary Benefits Operating Costs Equipment Costs	(include Expen	e all positio	ons b	eing req	uested on	this form): Offsett Source	ing Rei	,	nts	
Financial Analysis Fiscal Year Expense Type Salary Benefits Operating Costs Equipment Costs Total	(include Expension	e all positio	ons b	eing req	uested on	this form): Offsett Source	ing Rei	mburseme	<b>nts</b> -unds Requ	
Financial Analysis Fiscal Year Expense Type Salary Benefits Operating Costs Equipment Costs Total Budget Assignmen	(include Expension	e all positionses:  Amount	ons b	eing req	uested on	this form): Offsett Source Funded	ing Rei	mburseme	<b>nts</b> -unds Requ	ested:
Financial Analysis Fiscal Year Expense Type Salary Benefits Operating Costs Equipment Costs Total Budget Assignmen Fund # XXX	Expension of the second of the	e all positionses:  Amount	ons b	eing req	uested on	this form): Offsett Source Funded	ing Rei	mburseme	<b>nts</b> -unds Requ	ested:
Financial Analysis Fiscal Year Expense Type Salary Benefits Operating Costs Equipment Costs Total Budget Assignment Fund # XXX	(include Expension of the second of the seco	e all positionses:  Amount  etion/Activi	ons b	eing req	pe in Cost  Departm	this form): Offsett Source Funded	Non-f	mbursemer	nts Funds Requ	ested: % of Non Gen Fund
Financial Analysis Fiscal Year Expense Type Salary Benefits Operating Costs Equipment Costs Total Budget Assignmen Fund # XXX	ts Func	e all positionses:  Amount	ons b	eing req Chang	Departm	this form): Offsett Source Funded	Non-f	mburseme	<b>nts</b> -unds Requ	ested: % of Non Gen Fund e:



#### INSTRUCTIONS FOR REQUEST FOR POSITION ALLOCATION CHANGE FORM

Purpose: Every department is required to complete this form when making any change to a position allocation.

#### **Instruction Sheet & Definitions:**

**Departmental Information:** Include Department, Division, and Bargaining unit. Be sure to include the contact person and their phone number.

**Type of Action Requested:** Check type of action; definitions are below. If type is "other" give brief description of action and detail further in the justification section below. You may select more than one action; for instance title change and change budget # may be appropriate.

- Add Position Addition to allocation of an existing or new classification.
- <u>Delete Position</u> Remove/decrease the allocation of an existing classification.
- Title Change Change the title of an existing classification for one or more positions.
- Change Budget # Change the budget number of an existing position.
- Change Fund #- Change the fund number of an existing position.
- <u>Reclassification</u> For encumbered positions only. Change the classification of an assigned position based on the recommendation from a classification review or job analysis. Reclassification is used when the employee is transitioning with the position and a competitive process is <u>not</u> involved.

Classification Status: Existing Classification or New Classification.

Please mark if it is an existing classification or a new classification then mark if the position is vacant or filled. In the section immediately following ("Last Name") please identify the last name of the current incumbent or if vacant, the previous incumbent.

**Position Changes:** This section is only required for "Add/Delete/Change/Update" "Reclassification," "Title Change" and potentially "Other" changes. For identification of the specific position use the position control number (PCN) assigned and established by Human Resources. If you do not have this number please leave the field blank.

**Requested Position:** Complete all requested information, including the allocation effective date and estimated hire date. For Salary Step, use A for all entry-level positions (i.e. Office Assistant) and/or open recruitments and for high level classifications and/or promotional recruitments use Step F. A Departmental Organization Chart must be attached to every form. Please note the type of position. For new classifications: You must attach a brief description of job duties, and if available, the class specification and estimated base salary.

**Justification & Background:** This section must be completed in detail; attach additional sheets if necessary and cite the number of sheets attached.

**Financial Analysis:** Provide first year expenses and offsetting reimbursements, if applicable. These fields are required and if they are omitted the form will be returned to the department. The financial analysis must reflect the total expenses for all positions requested. If you are requesting three positions on this form, the financial analysis must reflect the sum of expenses for ALL of the positions.

Budget Assignments: Enter (Fund) (Function/Activity) (Department #) and % of Generals Funds and non-general funds.

Submit the completed form, an organizational chart, and any applicable attachments to the Human Resources Department at <a href="https://new.nc.en.gov">hr@mono.ca.gov</a> for review. The Human Resources department may require a meeting with the requesting department.

Once Human Resources, Budget and CAO have reviewed the form, the requesting department will be notified of the outcome. If the allocation change requires an action by the Board of Supervisors, it is the requesting department's responsibility to complete the necessary Staff Reports and/or notify affected employees of the outcome of any actions. A copy of the Staff Report must be provided to the Human Resources & Budget. The requesting department must coordinate these efforts with the Human Resources Department.

August 10, 2023

#### Assistant Director of Public Works position

Staff is requesting consideration for the creation of an Assistant Director to provide overall support and leadership, as well as continuity for Public Works. Public Works is responsible for Roads, Facilities, Engineering, Fleet, Cemeteries, Campgrounds, Solid Waste, Sustainable Recreation, Airports, and Zones of Benefit. The current organizational structure does not provide sufficient oversight for the broad range of programs, nor does it create any opportunities for succession planning for leadership roles in the department.

Good organizational structure provides a "2<sup>nd</sup> in command" for leadership positions, to ensure continuity of services, as well as provide for succession planning. Creation of an Assistant Director position will help support good organizational structure, and will make Public Works, one of the largest departments in the County, consistent with most other departments.



	sition Allocation	<b>Change</b>			Fiscal \	rear		23/24
Department: Sh	eriff / Probation				Date:	02/10/2	023	
Division:					Conta	act: Ingrid Br	aun	
Program:					Phon	<b>e #:</b> 760-932	-7549	
Type of Action Req	uested (check all that	apply):		201.00				
Add Positio	n Abolish/E	stablish	Reclas	sification 🔲	Title Change	Fund	U	InFund
Delete Posi	tion 🔲 Change B	udget #	Chang	e Fund #	Other:			
Classification Statu	us: New Clas	sificationFT:	S III	Current Posit	ion is: Vaca	ant Last Nam	e:	
Position changes (	complete for currently	allocated po	sition char	nges only (mark	ed with * abo	ove):		
Current Title:						PCN:		
Requested Title: (If a	applicable)					PCN:		
summary of expecte approved through the E		vailable the o			imated base		sifications	
Title: Fiscal and	Technical Specialist II				Estimated			8/01/23
Base Salary:	Salary Step	):	Salary:		f positions:	# Mor	nths Fund	led in FY:
\$50,260	A		\$50,26		1		11	
Position Status:	Hours per w	еек:		□ Regular		imited Term Ex	η,	
The Sheriff's Office whom are responsi	ground Information at and Probation Department of the Information Department of the Information of the Infor	rtment eacl	h have a F from P-ca	iscal and Adm ard entries to b	nistrative Se udget devel	ervices Officer opment, and e	(FASO), k verything	g in
The Sheriff's Office whom are responsibetween. With the Office and Probatic sufficient to allevia	and Probation Depa	rtment each ransactions in budget do the routine provide rec	h have a F from P-ca evelopme e duties. A lundancy	iscal and Adm ard entries to b ent and quarte a shared position during vacatio	nistrative Se udget devel ly reporting on between ns and sick l	ervices Officer opment, and e , the FASOs for the two depar eave. The dution	(FASO), keep the verything the potential of the very the	g in e Sheriff': vould be
The Sheriff's Office whom are responsibetween. With the Office and Probatic sufficient to allevia characteristics, and	and Probation Depa ible for all financial to increased demands on need assistance in te the workload and d qualifications as de	ortment each ransactions in budget do the routine provide rec scribed with	h have a F from P-ca evelopme e duties. A lundancy hin the FTS	iscal and Adm and entries to b ent and quarter a shared position during vacation S III Job Descrip	nistrative Se udget devel ly reporting on between ns and sick l	ervices Officer opment, and e , the FASOs for the two depar eave. The dution	(FASO), keep the verything the potential of the very the	g in e Sheriff': vould be
The Sheriff's Office whom are responsibetween. With the Office and Probatic sufficient to allevia characteristics, and	and Probation Depaible for all financial to increased demands on need assistance in the the workload and qualifications as de	ortment each ransactions in budget do the routine provide rec scribed with	h have a F from P-ca evelopme e duties. A lundancy hin the FTS	iscal and Adm and entries to be that and quarter a shared position during vacation S III Job Descrip this form):	nistrative Se udget devel ly reporting on between ns and sick l otion would	ervices Officer opment, and e , the FASOs for the two depar eave. The dution apply to this p	(FASO), keep the verything the potential of the very the	g in e Sheriff': vould be
The Sheriff's Office whom are responsibetween. With the Office and Probatic sufficient to allevia characteristics, and Financial Analysis (Fiscal Year	and Probation Depaible for all financial to increased demands on need assistance in the the workload and qualifications as de (include all positions Expenses:	rtment each ransactions in budget do the routine provide rec scribed with	h have a F from P-ca evelopme e duties. A lundancy hin the FTS	iscal and Admird entries to be not and quarter shared position during vacation of this form):  Control  Control	nistrative Se udget devel ly reporting on between ns and sick l	ervices Officer opment, and e , the FASOs for the two depar eave. The dution apply to this p	(FASO), keep the verything the potential of the very the	g in e Sheriff' vould be
The Sheriff's Office whom are responsibetween. With the Office and Probatic sufficient to allevia characteristics, and Financial Analysis (Fiscal Year Expense Type	and Probation Depaible for all financial to increased demands on need assistance in the the workload and qualifications as de (include all positions Expenses:  Total Amount	ortment each ransactions in budget do the routine provide rec scribed with	h have a F from P-ca evelopme e duties. A dundancy nin the FTS rested on	iscal and Admird entries to be not and quarter shared position during vacations III Job Descripthis form):  Offsetti  Source	nistrative Se udget devel ly reporting on between ns and sick l otion would ng Reimburs	ervices Officer opment, and e , the FASOs for the two depar eave. The dution apply to this p	(FASO), keep the verything the potential of the very the	g in e Sheriff' vould be
The Sheriff's Office whom are responsibetween. With the Office and Probatic sufficient to allevia characteristics, and Financial Analysis (Fiscal Year Expense Type)	and Probation Depaible for all financial to increased demands on need assistance in the the workload and qualifications as de finclude all positions Expenses:  Total Amount 50,260	rtment each ransactions in budget do the routine provide rec scribed with	h have a F from P-ca evelopme e duties. A lundancy nin the FTS rested on Funds 25,130	iscal and Admird entries to be not and quarter shared position during vacation SIII Job Descripthis form):  Control  Con	nistrative Se udget devel ly reporting on between ns and sick lotion would ng Reimburs	ervices Officer opment, and e , the FASOs for the two depar eave. The dution apply to this p	(FASO), keep the verything the potential of the very the	g in e Sheriff' vould be
The Sheriff's Office whom are responsibetween. With the Office and Probatic sufficient to allevia characteristics, and Financial Analysis Fiscal Year Expense Type Salary Benefits	and Probation Depaible for all financial to increased demands on need assistance in the the workload and qualifications as de (include all positions Expenses:  Total Amount	rtment each ransactions in budget do the routine provide rec scribed with	h have a F from P-ca evelopme e duties. A dundancy nin the FTS rested on	iscal and Admird entries to be not and quarter shared position during vacations III Job Descripthis form):  Offsetti  Source	nistrative Se udget devel ly reporting on between ns and sick lotion would ng Reimburs	ervices Officer opment, and e , the FASOs for the two depar eave. The dution apply to this p	(FASO), keep the verything the potential of the very the	g in e Sheriff' vould be
The Sheriff's Office whom are responsibetween. With the Office and Probatic sufficient to allevia characteristics, and Financial Analysis Fiscal Year Expense Type Salary Benefits Operating Costs	e and Probation Depaible for all financial to increased demands on need assistance in the the workload and display qualifications as de control of the contr	rtment each ransactions in budget do the routine provide rec scribed with	h have a F from P-ca evelopme e duties. A lundancy nin the FTS rested on Funds 25,130 15,539	iscal and Admird entries to be entries and quarter shared position of the shared	nistrative Se udget devel ly reporting on between ns and sick lotion would ng Reimburs 6B 678	ervices Officer opment, and e , the FASOs for the two depar eave. The dution apply to this p	(FASO), keep the verything the potential of the very the	g in e Sheriff' vould be
The Sheriff's Office whom are responsibetween. With the Office and Probatic sufficient to allevia characteristics, and Financial Analysis Fiscal Year Expense Type Salary Benefits Operating Costs Equipment Costs	e and Probation Depaible for all financial to increased demands on need assistance in the the workload and qualifications as de (include all positions). Expenses:  Total Amount 50,260 31,078	rtment each ransactions in budget do the routine provide rec scribed with	h have a F from P-ca evelopme e duties. A lundancy nin the FTS rested on Funds 25,130 15,539	iscal and Admird entries to be ent and quarter shared position during vacation SIII Job Description Source  Probation — Source  Probation — Source	nistrative Se udget devel ly reporting on between ns and sick l otion would ng Reimburs 6B 678	ervices Officer opment, and e the FASOs for the two depar eave. The dution apply to this p	(FASO), keep the verything the potential of the very the	g in e Sheriff' vould be
The Sheriff's Office whom are responsibetween. With the Office and Probatic sufficient to allevia characteristics, and Financial Analysis Fiscal Year Expense Type Salary Benefits Operating Costs Equipment Costs Grand Total	e and Probation Depaible for all financial trincreased demands on need assistance in the the workload and qualifications as de (include all positions Expenses:  Total Amount 50,260 31,078 2,599 83,937	rtment each ransactions in budget do the routine provide rec scribed with	h have a F from P-ca evelopme e duties. A lundancy nin the FTS rested on Funds 25,130 15,539	iscal and Admird entries to be entries and quarter shared position of the shared	nistrative Se udget devel ly reporting on between ns and sick l otion would ng Reimburs 6B 678	ervices Officer opment, and e the FASOs for the two depar eave. The dution apply to this p	(FASO), keep the verything the potential of the very the	g in e Sheriff' vould be
The Sheriff's Office whom are responsibetween. With the Office and Probatic sufficient to allevia characteristics, and Financial Analysis Fiscal Year Expense Type Salary Benefits Operating Costs Equipment Costs Grand Total Budget Assignmen	c and Probation Depaible for all financial to increased demands on need assistance in the the workload and display qualifications as described by the control of the contro	rtment each ransactions in budget do the routine provide rec scribed with	h have a F from P-ca evelopme e duties. A fundancy in the FTS rested on 55,130 15,539 1,299 41,968	iscal and Admird entries to be ent and quarter shared position during vacation SIII Job Description Source  Probation — Source  Probation — Source	nistrative Se udget devel ly reporting on between ns and sick lotion would ng Reimburs 6B 678 6B 678 cquested 41,	ervices Officer opment, and e , the FASOs for the two depar eave. The dutic apply to this p	(FASO), to verything a control of the very thing a control	g in e Sheriff' vould be guishing
The Sheriff's Office whom are responsibetween. With the Office and Probatic sufficient to allevia characteristics, and Financial Analysis Fiscal Year Expense Type Salary Benefits Operating Costs Equipment Costs Grand Total Budget Assignmen Budget Unit #	e and Probation Depaible for all financial trincreased demands on need assistance in the the workload and qualifications as de (include all positions Expenses:  Total Amount 50,260 31,078 2,599 83,937 ats % of Budget Unit	rtment each ransactions in budget do the routine provide rec scribed with	h have a F from P-ca evelopme e duties. A lundancy nin the FTS rested on Funds 25,130 15,539	iscal and Admird entries to be ent and quarter shared position during vacation Sill Job Description — Sill Source  Probation — Sill Probation	nistrative Se udget devel ly reporting on between ns and sick lotion would ng Reimburs 6B 678 6B 678 cquested 41,	ervices Officer opment, and e the FASOs for the two depare eave. The dutic apply to this p sements  General Fund	(FASO), to verything rooth the the the the the the the the the t	g in e Sheriff' vould be guishing
The Sheriff's Office whom are responsibetween. With the Office and Probatic sufficient to allevia characteristics, and Financial Analysis Fiscal Year Expense Type Salary Benefits Operating Costs Equipment Costs Grand Total Budget Assignmen	c and Probation Depaible for all financial to increased demands on need assistance in the the workload and display qualifications as described by the control of the contro	rtment each ransactions in budget do the routine provide rec scribed with	h have a F from P-ca evelopme e duties. A fundancy in the FTS rested on 55,130 15,539 1,299 41,968	iscal and Admird entries to be ent and quarter shared position during vacation SIII Job Description Source  Probation — Source  Probation — Source	nistrative Se udget devel ly reporting on between ns and sick lotion would ng Reimburs 6B 678 6B 678 cquested 41,	ervices Officer opment, and e , the FASOs for the two depar eave. The dutic apply to this p	(FASO), to verything rooth the the the the the the the the the t	g in e Sheriff' vould be guishing
The Sheriff's Office whom are responsibetween. With the Office and Probatic sufficient to allevia characteristics, and Financial Analysis Fiscal Year Expense Type Salary Benefits Operating Costs Equipment Costs Grand Total Budget Assignmen Budget Unit # 440	c and Probation Depaible for all financial to increased demands on need assistance in the the workload and display qualifications as defined all positions as Expenses:  Total Amount 50,260 31,078 2,599 83,937 ats % of Budget Unit .01%	rtment each ransactions in budget do the routine provide rec scribed with	h have a F from P-ca evelopme e duties. A fundancy in the FTS rested on 55,130 15,539 1,299 41,968	iscal and Admird entries to be ent and quarter shared position during vacation Sill Job Description — Sill Source  Probation — Sill Probation	nistrative Se udget devel ly reporting on between ns and sick lotion would ng Reimburs 6B 678 6B 678 cquested 41,	ervices Officer opment, and e the FASOs for the two depare eave. The dutic apply to this p sements  General Fund	(FASO), to verything rooth the the the the the the the the the t	g in e Sheriff' vould be guishing
The Sheriff's Office whom are responsibetween. With the Office and Probatic sufficient to allevia characteristics, and Financial Analysis Fiscal Year Expense Type Salary Benefits Operating Costs Equipment Costs Grand Total Budget Assignmen Budget Unit # 440  CAO/Human Res	cand Probation Depaible for all financial trincreased demands on need assistance in the the workload and qualifications as de (include all positions Expenses:  Total Amount 50,260 31,078 2,599 83,937 ats % of Budget Unit .01% ources Use Only	rtment each ransactions in budget do the routine provide reconscribed with seeing requirements.	h have a F from P-ca evelopme e duties. A fundancy nin the FTS ested on Funds 25,130 15,539 1,299 41,968 Fund #	iscal and Admird entries to be ent and quarter shared position during vacation Sill Job Description — Sill Source  Probation — Sill Probation	nistrative Secudget development on between on sand sick lotion would on the secundary of th	ervices Officer opment, and e the FASOs for the two depare eave. The dutic apply to this p sements  General Fund	(FASO), be verything r both the tments wees, distinguished osition.	g in e Sheriff' vould be guishing
The Sheriff's Office whom are responsibetween. With the Office and Probatic sufficient to allevia characteristics, and Financial Analysis Fiscal Year Expense Type Salary Benefits Operating Costs Equipment Costs Grand Total Budget Assignmen Budget Unit # 440  CAO/Human Res	cand Probation Departure increased demands on need assistance in the the workload and qualifications as de control of the the workload and qualifications as de control of the the workload and qualifications as de control of the the workload and qualifications as de control of the the workload and qualifications as de control of the the workload and qualifications as de control of the the workload and the work	rtment each ransactions in budget do the routine provide reconscribed with seeing requirements of the control o	h have a F from P-ca evelopme e duties. A fundancy nin the FTS eested on Funds 25,130 15,539 1,299 41,968 Fund #	iscal and Admird entries to be ent and quarter shared position during vacation Sill Job Description — Sill Job Des	nistrative Secudget development on between the sand sick lotion would be secuested 41, where secuested 41,	ervices Officer opment, and e the FASOs for the two depare eave. The dutic apply to this p sements  General Fund 50%	(FASO), keyerything rooth the theorem were the theorem we	g in e Sheriff' vould be guishing n Gen Fun 50%

DATE: July 25, 2023

TO: Mary Booher, Interim County Administrative Officer

FROM: Ingrid Braun, Sheriff-Coroner

SUBJECT: Early Access and Stabilization Services Funding for Incompetent to Stand Trial

When a person awaiting trial who is held in county jail is deemed "Incompetent to Stand Trial" (IST) by the court, they are sent to the California Department of State Hospitals (DSH) for treatment to restore competency. However, there is a lengthy waitlist of patients in California deemed IST, and it can take months until they can be admitted to a DSH program. In those intervening months, the person usually remains in custody, but most county jails are not equipped to provide the restoration services. For that reason, DSH contracted directly with California Health and Recovery Solutions (CHRS), a subsidiary of Wellpath, a jail medical provider, to provide restoration services either virtually, in-person, or a combination thereof for felony IST patients who are awaiting placement in a DSH program. The services are designated as "Early Access & Stabilization Services" (EASS), and patients who are not restored to competency in the EASS program will be admitted to a DSH program.

To allow EASS to be provided at the Mono County Jail, the Sheriff's Office entered into a Memorandum of Understanding (MOU) with CHRS. In exchange for the County facilitating the provision of EASS at the Jail, CHRS shall make monthly payments in the amount of \$16,666.67 to the County, equaling \$200,000 per year. The payments shall continue in full force and effect for a period of three (3) years, and shall be coterminous with the DSH Agreement. As such, this MOU shall automatically renew for two (2) additional three (3) year terms, unless CHRS delivers written notice to the County that the DSH Agreement has terminated.

Housing and caring for IST patients requires additional staff time and attention. A person deemed IST is often disruptive, can occasionally be violent, and distracts from the regular operation of the Jail. In years prior, I have authorized out of class pay and overtime for the correctional deputies who had regular interaction with a particularly disruptive IST patient. I am requesting that the funding of \$200,000 per year be used to "unfreeze" the two (2) Correctional Deputy positions that were frozen several years ago. Adding two Correctional Deputies will alleviate the burden on staff, providing the IST patient the attention they require without detracting from the level of care we are required to provide to the other incarcerated persons. The annual cost, including salary and benefits, for a starting Correctional Deputy I, Step D, is \$93,130.60.

Respectfully submitted,

Ingrid Braun Sheriff-Coroner

# Animal Services General Fund

NET

		FY 2022-2023 Adopted Budget	FY 2023-2024 Budget	Increase (Decrease)	% change
Animal Services					
7 illiniai oci vices	Revenues	29,000	24,000	(5,000)	-17.24%
	Expenses	639,685	652,984	13,298	2.08%
	Net Cost	610,685	628,984	18,298	3.00%
				NET	
Non-General Fund	_	FY 2022-2023 Adopted Budget	FY 2023-2024 Budget	Increase (Decrease)	% change
Spay Neuter Trust	•			_	
	Revenues	-	1,000	1,000	0.00%
	Expenses	2,000	2,000	-	0.00%
	Net Cost	2,000	1,000	(1,000)	-50.00%
Animal Welfare					
	Revenues	-	-	-	0.00%
	Expenses	-	-	-	0.00%
	Net Cost	-	-	-	0.00%
TOTAL NET COST	•	\$ 612,685	\$ 629,984	\$ 17,298	2.82%

# **Animal Services**

#### Significant Variances to Budget from FY 2022-23:

None

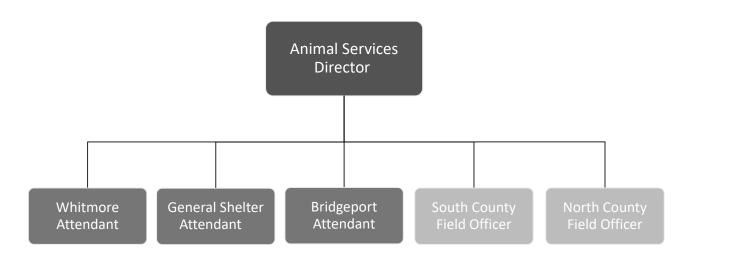
#### Update on FY 2022-23 Department Goals:

Due to staff turnover the primary focus has been recruitment, training, and animal care. FY2022-23 Goals have been carried over to FY2023-24.

#### Goals for FY 2023-24 focusing on Mono County Strategic Plan:

- Explore program to enhance life of children and aging population with pets.
- Develop a more structured foster and volunteer program and bring in more fosters and volunteers to engage the community and ensure emotionally healthy animals by providing more time outside the kennels.
- Develop a humane education program for elementary schools covering two topics, empathy for animals and dog bite prevention.
- Explore strategies to reduce adoptable animals' length of stay by placing them in their new homes faster. Examples of strategies include, but are not limited to, social media exposure, utilizing volunteers to help promote our animals by taking them out and spending time with them, and providing basic training to enhance adaptability.
- Reduce the number of animals being placed in the adoption program through pet owner support efforts and reuniting lost pets with owners.
- Animal Services will implement strategies to place animals, already in adoption programs throughout California, into homes by utilizing the PetPoint transfer network module. This program allows shelters to view animals in other shelters, and request transfers. Our shelters will work with the community seeking specific sizes or breeds by taking in and discussing requests, we can then look at pictures and information about the dog to find the best match. When we have found that match, we can then work with transport volunteers, sometimes the other shelter is able to provide transport, to bring the animals to our shelters for immediate placement in their new home.
- Develop a department emergency action plan, a handbook, and a training schedule for emergency workers, and recruit volunteers.
- Develop a livestock care plan to better serve the livestock of the community. This livestock care plan would include better response time, and to provide more efficiency with emergency evacuations.





DIVISIONS

Shelter Operations

Field Operations

### Assessor General Fund

NET

		FY 2022-2023 Adopted Budget	F۱	/ 2023-2024 Budget	Increase Decrease)	% change
Assessor						
	Revenues	430,350		350,767	(79,583)	-18.49%
	Expenses	1,308,630		1,644,287	335,657	25.65%
	Net Cost	878,280		1,293,520	415,240	47.28%
	•		-		 	
TOTAL NET COST		\$ 878,280	\$	1,293,520	\$ 878,280	100.00%

# Assessor

#### Significant Variances to Budget from FY 2022-23:

• Expenses have increased primarily due to increase in General Liability Insurance as well as full funding of all positions.

#### Update on FY 2022-23 Department Goals:

- Completed the assessment roll on time, the highest in Mono County history.
- Resolved pending appeals.
- Assisted the Clerk-Recorder in the collection of Documentary Transfer Tax.
- Eliminate new construction backlog-in progress due to very high workload.
- Integrate data collection software into fieldwork-n progress with software vendor.
- Deliver value notices to all owners of taxable parcels in Mono County-in progress with contract print facility, will be complete by the end of July 2023.

#### Goals for FY 2023-24 focusing on Mono County Strategic Plan:

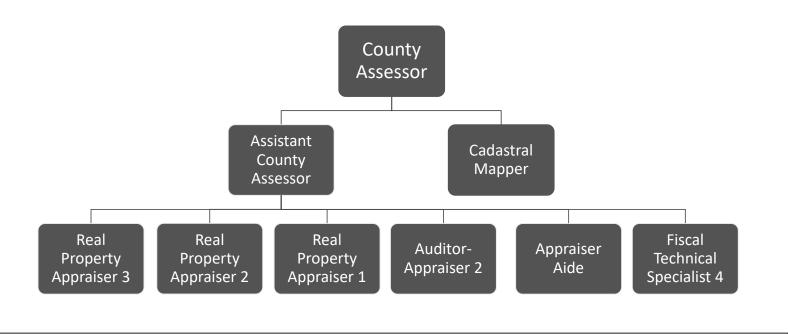
All work completed by the Assessor's Office contributes to the Mono County Strategic Plan as approximately 70% of the General Fund income originates from property tax assessments.

#### Workload data:

19,410 taxable parcels were included in assessment roll turnover.

1,286 supplemental assessments were generated, adding over \$343 million in incremental value.





**DIVISIONS** 

Assessor

### **Behavioral Health**

Non-General Fund

NET

	FY 2022-2023 Adopted Budget	FY 2023-2024 Budget	Increase (Decrease)	% change
Behavioral Health				
Revenues	1,614,164	1,607,730	(6,434)	-0.40%
Expenses	1,614,254	1,607,730	(6,524)	-0.40%
Net Cost	90	0	(90)	-99.52%
Alcohol and Drug Program				
Revenues	1,495,421	1,487,075	(8,346)	-0.56%
Expenses	1,495,529	1,487,075	(8,454)	-0.57%
Net Cost	108	-	(108)	-100.00%
Total Net Cost Fund 120	\$ 198	\$ 0	\$ (198)	-99.78%
Mental Health Service Act				
Revenues	2,382,358	4,051,498	1,669,140	70.06%
Expenses	4,542,715	5,770,947	1,228,232	27.04%
Net Cost	2,160,357	1,719,449	(440,908)	-20.41%
Behavioral Health 2011 Realignm	nent			
Revenues	560,254	622,631	62,377	11.13%
Expenses	1,091,384	1,288,766	197,382	18.09%
Net Cost	531,130	666,135	135,005	25.42%
TOTAL NET COST	\$ 2,691,685	\$ 2,385,584	\$ (306,100)	-11.37%

# **Behavioral Health**

#### Significant Variances to Budget from FY 2022-23:

#### Alcohol and Drug Program (non-General Fund):

- State Mental Health Revenue has decreased due to the expiration of the Substance Abuse Block Grant (SABG) Supplemental Coronavirus Response and Relief Supplemental Appropriations (CRRSA) grant.
- Salaries and benefits decreased due to changes in staff allocations between departments.
- Tech Refresh increased due to changing the allocation with the IT department to align better with staff costs.
- Software costs decreased because the new Electronic Health Record will be paid fully out of Mental Health Services Act Innovation funding.
- Contract services increased due to an increased need for residential treatment services, and two new contracts, both involving the implementation of Drug Medi-Cal (DMC). One contract is for a DMC consultant, and the other is for Intensive Outpatient Treatment which DMC requires.
- Rents & Leases increased due to an increased snow removal assessment and contracted yearly lease payments increase for our Sierra Wellness Center in Mammoth Lakes.

#### Behavioral Health (non-General Fund):

- State Mental Health Revenue is decreasing due to a decrease in Behavioral Health Quality Improvement Program (BHQIP) funding this fiscal year. Last year we also had a Telehealth grant that was not renewed this year.
- 1991 realignment increased due to an increase in Mental Health Sales Tax Base and Mental Health Vehicle License Fee Base.
- Operating Transfers In: Mental Health from 2011 realignment to cover reasonable expenses once 1991 realignment is exhausted. The transfer has decreased due to allocating more expenses to our other budget units and the increase in 1991 realignment.
- Salaries and Benefits have decreased due to allocating staff time to other budget units. This is due to the demand for increased Substance Use programing and Behavioral Health outreach.
- Beginning with FY 23/24, the IT department has aligned costs with where staff charges are allocated. This change has increased our Tech Refresh allocation in our Behavioral Health budget.

- Software costs decreased because the new Electronic Health Record will be paid fully out of Mental Health Services Act Innovation funding.
- Travel & Training Expense increased due to more travel occurring now that inperson trainings and conferences are in place post-COVID.

#### Mental Health Services Act (MHSA) (non-General Fund):

- State Miscellaneous Revenue increased due to the Mental Health Student Services Act (MHSSA).
- Miscellaneous revenue includes the amount paid by the Jail for telehealth services.
- Operating Transfers in has increased due to funding from Social Services to hire a parent partner.
- Salaries and Benefits have increased due to allocating staff time from other budget units. This increase reflects staff costs following where programming and outreach are needed.
- Beginning with FY 23/24, the IT department has aligned costs with where staff charges are allocated. This change has decreased our Tech Refresh budget within our Mental Health Services Act budget.
- Software costs decreased because the new Electronic Health Record, which is fully funded out of Mental Health Services Act Innovation funding, had the bulk of the costs incurred in FY 22/23.
- Contract services increased due to the Mental Health Student Services Act (MHSSA) payments to the Mono County Office of Education offset by increased revenue. Contract Services also increased due to services needed to implement CalAim, payment reform.
- Rents & Leases increased due to an increased snow removal assessment and contracted yearly lease payments increase for our Sierra Wellness Center in Mammoth Lakes.
- Spec Dept Expense increased due to increased programming. The budget also includes the funding going towards the permanent supportive housing subsidy inside the Parcel in Mammoth Lakes.
- Spec Dept Exp-student Loan amount increased due to using an outside funding source in FY 22/23. This county collaboration directly paid recipients through the CalMHSA Workforce Education Training (WET). In FY 23/24, we will go back to using Mono County Mental Health Service Act funding.
- Workforce Education Training (WET) funding for student loan expenses increased due to having more staff eligible for the program.

#### Update on FY 2022-23 Department Goals:

- Brought a comprehensive report to the Board of Supervisors detailing the prevention services and strategies related to suicides and overdose deaths in Mono County. (Completed)
- Worked with our partners in Social Services, Public Health, Probation, and others to address services and programs provided and create a report detailing needs that are not currently being addressed. (Ongoing)
- Increased Med-iCal revenues by 30% from FY22/23
- Implemented infrastructure changes required by CalAIM, including a new Electronic Health Record. (Completed)
- Implemented Drug Medi-Cal program which will be managed by the Substance Use Disorder Quality Improvement/Quality Assurance Coordinator. (Completed)
- Increased services in North County with hire of Case Manager to target this area. (Completed)
- Continued our work with the Early Psychosis Detection program through UC Davis and the Mental Health Services Oversight and Accountability Commission (MHSOAC). (Ongoing)
- Enhanced our data collection and analytics to support our systems, outreach, and outcomes. (Completed with new Electronic Health Record)
- Continued to work on our housing project at The Parcel. (Ongoing)
- Moved forward with Mental Health School Assistance grant with Mono County Office of Education to provide on campus mental health treatment to students throughout the county. (Completed first year, project ongoing)
- Continued to devote staff to the increased regulatory demands. (ongoing)
- Addressed Board of Supervisors related to Mono County Suicide and Overdose rates and plans for prevention. (Completed November 2022)
- Supported departmental fiscal staff related to the CalAIM payment reform, cost report regulations, changes in billing processes, and grant tracking by providing training, access to a consultant, and enhancing staff's ability to engage with what is known as a "fire hose of change" that we expect for the next two to three years. (ongoing)
- Continued to pursue grant monies that will address infrastructure change, student mental health and housing needs. (ongoing)
- Engaged with staff to support a culture that allows for support to do the very hard work, create an environment where professional development is central, and where there is a sense of purpose and understanding of how each staff member contributes to making Mono County the best place to live. (Ongoing)

Goals for FY 2023-24 focusing on Mono County Strategic Plan:

- Continue with ongoing goals from Fiscal Year 2022/2023.
- Work with Sheriff's Department and Emergency Medical Services to implement Mobile Crisis Response.
- Work with our partners in Health and Human Services, Probation, and others to address services and programs provided and create a report detailing the needs that are not currently being addressed. Report to the Board of Supervisors
- Continue to work with County and community partners to link clients to housing opportunities.
- Leverage Community Corrections Partnership funding to provide services in the jail and/or to send shared clients/probationers to Residential Treatment for Substance Use Disorder as needed.
- Address recruitment and retention for hard to fill positions within the department, in collaboration with Human Resources.
- Use new Electronic Health Record data collection to analyze service provision, programs, prevention, and outcomes.

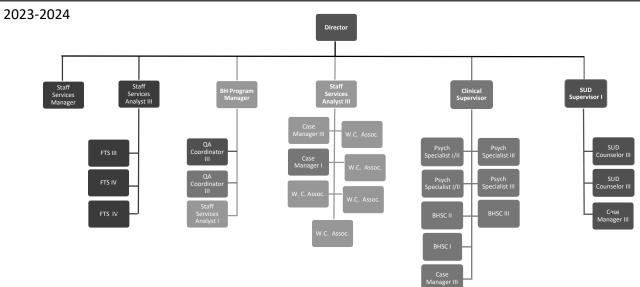
#### Workload data FY 22/23:

- Foro Latino (Spanish speaking event in Mammoth Lakes for community members and their families): attendance: 250+ participants
- Narcan Kits: Outreach: 581 attendees and Kits Distributed: 415
- Mental Health Clients receiving therapeutic services: 239
- Substance Use Disorder Outpatient Clients Served: 71
- Substance Use Disorder Clients Sent to Residential Treatment: 5
- Driving Under the Influence (DUI) mandated program: Clients Served 99
- Mandated Drug Diversion Program Clients Served: 4
- Batterers Intervention Clients Served: 10



# **Behavioral Health**

### Departmental Organizational Chart



DIVISIONS Fiscal Programs Clinical Substance Use Disorders

### Clerk Recorder General Fund

NET

	FY 2022-2023 Adopted Budget	FY 2023-2024 Budget	Increase (Decrease)	% change
Clerk Recorder				
Revenues	148,005	89,127	(58,878)	-39.78%
Expenses		587,995	35,081	6.34%
Net Cost	•	498,868	93,959	23.20%
Board of Supervisors				
Revenues	1,700	956	(744)	-43.76%
Expenses	692,456	710,739	18,283	2.64%
Net Cost		709,783	19,027	2.75%
Elections				
Revenues	70,098	16,440	(53,658)	-76.55%
Expenses	•	298,580	(63,984)	-17.65%
Net Cost		282,140	(10,326)	-3.53%
			NET	
	FY 2022-2023	FY 2023-2024	Increase	
Non-General Fund	Adopted Budget	Budget	(Decrease)	% change
Clerk Micrographics				
Revenues	12,000	7,000	(5,000)	-41.67%
Expenses	17,250	24,900	7,650	44.35%
Net Cost	5,250	17,900	12,650	240.95%
Clerk Modernization				
Revenues	32,000	32,000	-	0.00%
Expenses	•	86,400	(96,360)	-52.72%
Net Cost	•	54,400	(96,360)	-63.92%
TOTAL NET COST	<b></b>	<b></b>		4.000/
TOTAL NET COST	\$ 1,544,142	\$ 1,563,092	\$ 18,950	1.23%

# Clerk Recorder

#### Significant Variances to Budget from FY 2022-23:

- Recording Fees are expected to decrease significantly, by \$35,000 (52%) due to a decrease in recorded documents. This is related to the housing market slowing down. The same reason applies to Index Fees (decreased by \$11,500, 46%) and Electronic Recording Fee (decreased by \$1000, 17%).
- Board of Supervisors Auto Allowance is increasing by \$9,000 (31%) to include auto allowances for Board members, pursuant to Mono County Code, which was not included in the previous year's budget due to a clerical error.
- Board of Supervisors Permanent Salary and Wages will increase. A former Board member had waived the increase for Board members from 2021.
- Board members have taken advantage of many training and networking opportunities since Covid shutdowns have been eliminated. Travel and Training will increase by \$20,000 (67%).
- Motor Pool will increase by \$7,485 (160%) due to the increased rates, as well as increased travel by Board members.
- Secretary of State Voting System Replacement Reimbursement Grant will decrease by \$59,658 (85%), due to substantial completion of the project with one-time funds.
- Technology Expenses are the tech refresh rates provided by IT and have been updated to fully reflect the actual staffing.
- Technology Software is increasing by \$5,100 (14%) due to contractual annual increases for DFM Associates Monthly Election Management System (7%) and Dominion Annual Fees (5%).
- Special Department is decreasing by \$93,360 (86%) because the Voting System Replacement Grant
- due to substantial completion of the project with one-time funds.
- Vehicle Fuel is increasing by \$700 and Motor Pool by \$1,600 since use for elections had previously been charged to the Clerk-Recorder budget, and we want to accurately represent usage by budget unit. County vehicles are used to pick up ballots from Ballot Boxes, set up polling places, and on election day.
- This is the second year that the Clerk has been able to spend directly from the Modernization and Micrographic Special Revenue Funds prior to this, monies would be moved from these funds into the Clerk-Recorder budget. As such, last fiscal year's revenue reflected monies being moved from the holding account budget lines to the revenues budget line. This fiscal year's budget reflects only the income received from fees associated with recorded documents.
- Modernization Miscellaneous Revenue will decrease by \$3,000 (50%) due to a decrease in recorded documents, which is related to the housing market slowing down.
- Micrographic Miscellaneous Revenue will decrease by \$3,000 (50%) due to a decrease in recorded documents, which is related to the housing market slowing down.

- Micrographic Social Security Truncation Fee will decrease by \$3,000 (50%) due to a decrease in recorded documents, which is related to the housing market slowing down.
- The new recording software Eagle Recording continues to be implemented this fiscal year, with the costs being covered by the Modernization and Micrographic Funds.
- Last year, the Board approved the addition of a temporary employee in the Clerk-Recorder department, with the costs being covered by the Modernization and Micrographic Funds.

### Update on FY 2022-23 Department Goals:

- Successfully conducted November 8, 2022, General Election.
- Streamlined the election process now that all voters receive a mailed ballot.
- New records management program still in the process of being implemented. Anticipated December 2023 launch date.

### Goals for FY 2023-24 focusing on Mono County Strategic Plan:

- Fill vacant Assessment Appeals Board member positions.
- Streamline the process for tracking and updating Statements of Economic Interests filing requirements for elected officials, designated employees and Commissioners pursuant to the Political Reform Act.
- Upload all executed County contracts received by the Clerk's Office to Laserfiche.
- Begin the digitization and destruction of Board of Supervisors Resolutions, Minutes, Ordinances, agendas and packets, etc. in accordance with the County Retention and Destruction Policy.
- Implementation of the Restrictive Covenant Modification Program.
- Conduct November 7, 2023 Special District Election.
- Conduct March 5, 2024 Primary Election.

#### Workload data:

(Estimates based on FY 2022-2023 data)

• Recordings: 3,500

Vital Records Requests: 380Marriage Licenses Issued: 150

• Fictitious Business Name Statements Processed: 115

• Research Requests: 1,000

• California Environmental Quality Act (CEQA) Notices Processed: 50

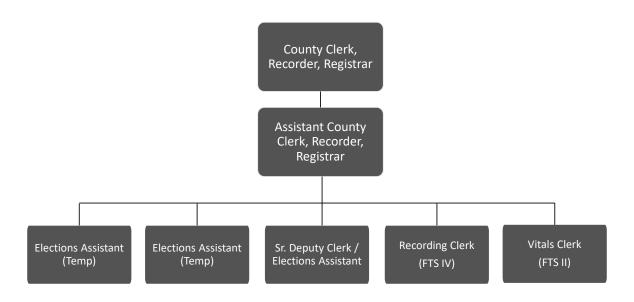
Contracts Entered into Laserfiche: 300Board of Supervisors Meetings: 36

- Elections Administered: 2
- Records to be Preserved and/or Digitized:
  - o 300 Record Books (1861-1989: approximately 150,000 Pages)
  - o Board of Supervisors Resolutions (1953-1990: approximately 3,000 records)
  - o Board of Supervisors Ordinances (1888-1984: approximately 1,000 records)
  - o Board of Supervisors Minutes, agendas and packets (1968-2008: approximately 3,500 records)
- Records to be Reviewed for Redaction in Line with the Restrictive Covenant Modification Plan: 600,000



# CLERK / RECORDER, REGISTRAR, CLERK OF THE BOARD

Departmental Organizational Chart



# **DIVISIONS**

# Community Development General Fund

General Fund NET

	FY 2022-2023 Adopted Budget	FY 2023-2024 Budget	Increase (Decrease)	% change
Planning				
•	185,000	271,000	86,000	46.49%
Revenues	•	•	·	
Expense:	s 1,178,949	1,524,849	345,900	29.34%
Net Cos	t 993,949	1,253,849	259,900	26.15%
Planning Commission				
Revenues	-	-	-	0.00%
Expense	s 17,798	16,011	(1,787)	-10.04%
Net Cos	·	16,011	(1,787)	-10.04%
Building Inspector				
Revenues	170,000	170,000	-	0.00%
Expense	•	624,692	48,542	8.43%
Net Cos		454,692	48,542	11.95%
Code Enforcement				
Revenues	31,290	16,290	(15,000)	-47.94%
Expense	•	309,133	29,291	10.47%
Net Cos		292,843	44,291	17.82%

# **Community Development**

NET

Non-General Fund	FY 2022-2023 Adopted Budget	FY 2023-2024 Budget	Increase (Decrease)	% change
Geothermal				
Revenues	200,000	200,000	-	0.00%
Expense	s 200,000	200,000	-	0.00%
Net Cos	st -	-	-	0.00%
Community Development Grar	nts		-	
Revenues	504,415	401,000	(103,415)	-20.50%
Expense	s 504,415	401,000	(103,415)	-20.50%
Net Cos	st -	-	-	0.00%
CASp			-	
Revenues	2,000	2,000	-	0.00%
Expense	s 2,000	2,000	-	0.00%
Net Cos	st -	-	-	0.00%
Community Beautification Fun	d		-	
Revenues		-	-	0.00%
Expense	S -	25,000	25,000	0.00%
Net Cos	st -	25,000	25,000	0.00%
TOTAL NET COST	\$ 1,666,447	\$ 2,042,394	\$ 375,947	22.56%

# **Community Development**

# Significant Variances to Budget from FY 2022-23:

## Building Inspector (General Fund):

• Contract Services are increasing by \$100,000, consistent with midyear budget adjustments, to fund storm damage assessments and to update prescriptive designs for Accessory Dwelling Units (ADU) and garages due to building code updates.

## Code Enforcement (General Fund):

• Travel and Training costs are increasing as more trainings returning to in-person.

## Planning (General Fund):

- Planning Fees are increasing to support potential increased permitting activity.
- Other Government Agencies Revenue reflects Community Development Block Grant funds to support staff time for the Special District Assessment.
- Salary and Benefits are increasing to reflect full funding for allocated positions.
- Contract services are increasing to support potential increased permitting activity.

## Community Development Grants (non-General Fund):

 Community Development did not include the housing-related grants in this budget for FY 2023-24. Staff will ensure these grants are included in the 2023-24 budget under Housing Development.

## Update on FY 2022-23 Department Goals:

- Work with Housing Opportunities Manager to update Board policies for affordable housing; including streamlined processes and options to incentivize building of units ongoing. Work completed in FY 22-23 includes release of prescriptive designs for accessory dwelling units, completion of Permanent Local Housing Allocation grant application (on behalf of the Housing Manager, funding received and project transferred to CAO's office), billing for the California Development Block Grant for the child care program, initiation of policy discussions to allow RVs as residences, completion of Annual Progress Report to state, development of a study on short-term rentals as directed under the moratorium, among other tasks.
- Through a current funding award, assess Special District Capacity and needs to support increased housing density ongoing. Work completed in FY 22-23 includes baseline studies and data collection of special district operations and analysis of the capacity for increased housing density is underway. Project will be completed in FY 23-24.
- Respond to public inquiries about land uses and other CDD programs ongoing. New
  inquiries are constantly being received and staff responses are constantly being
  completed every FY.
- Process development applications and CEQA, such as various planning permits, building

- permits, and related environmental analysis ongoing. New permit applications are received, processed, and completed every FY.
- Manage and participate in regulatory, community, and collaborative commissions and committees – ongoing. Most meetings are monthly or quarterly, with participation in targeted project meetings such as Towns to Trails or biomass development.
- Respond to code enforcement cases ongoing. New complaints are received and enforcement cases opened, and staff responds and resolves cases every FY.
- Manage and administer independent commissions including the Local Transportation Commission (LTC) and Local Agency Formation Commission (LAFCO). FY 22-23 completed work includes programs under the Overall Work Program (OWP), unmet transit needs process, adoption of FY 23-24 OWP, completion of the June Lake Active Transportation Plan, completed data collection for updating municipal service reviews, responded to multiple LAFCO inquiries, and adopted the FY 23-24 LAFCO budget, among other tasks. Specific goals for FY 23-24 include: program and adopt a new Regional Transportation Improvement Program (RTIP), update Memorandum of Understanding (MOU) projects, update Regional Transportation Plan (RTP), adopt FY 24-25 Overall Work Program, complete unmet transit needs process for FY 24-25, complete other elements of the FY 23-24 Overall Work Program (OWP), process any applications for district boundary adjustments, complete 15 municipal service reviews for LAFCO adoption.
- Complete grants and priorities, including the CDBG TA grant to study special district capacity to support increased housing density (underway, see above), support implementation and administration of the Eastern California Water Association (ECWA) grant for a Tri-Valley groundwater model (grant award approved by Board in 2023, staff working on implementation contracts), study the impact of short-term rentals on the long-term rental housing market (if funded – proposal is provided to Board as a budget policy item).

### Goals for FY 2023-24 focusing on Mono County Strategic Plan:

- As set forth in "Safe and Healthy Communities, Improve Rural Infrastructure," complete the Special District Capacity study funded by a California Development Block Grant by June 2024.
- As set forth in "A Thriving Economy, Address Shortage of Affordable Housing," update BOS policies for affordable housing by completing actions specified in the Housing Element and as identified by the Board in the previous housing policy workshops.
- Consist with "Workforce and Operational Excellence," evaluate and improve 1) employee recruiting and retention, and 2) internal training and accountability, and assess departmental structure for effectiveness and sustainability.

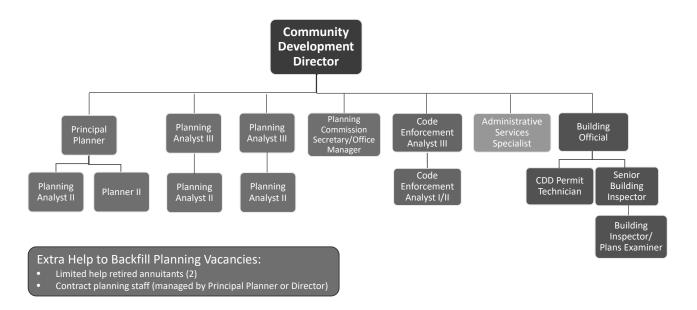
## Workload data:

- 1. Building Division: 183 applications received, 184 permits issued, 77 permits finaled.
- 2. Number of planning permits received and processed, includes General Plan amendments, specific plans, variances, use permits, appeals, cannabis operations permits, short term rental activity permits, director reviews, lot line adjustments/mergers, vacation home rental permits, permit renewals = 53 + 120 business license approvals.
- 3. CEQA filings completed, includes exemptions, 15183s, addendums, (mitigated) negative declarations, environmental impact reports = 14.
- 4. Code Enforcement: 50-70 complaint files being processed at any given time. In FY 22-23, 37 complaints received, 21 resolved/closed, 21 Notices of Violation issued, one administrative citation, four citations resolved/settled with one outstanding.
- 5. Staffed 97 Brown Act commission/committee meetings (average eight per month), does not include non-Brown Act meetings or meetings where CDD staff is a participant.



# **Community Development**

Departmental Organizational Chart



DIVISIONS Planning Code Enforcement Building Finance

# County Administration General Fund

General Fund NET

	FY 2022-2023 Adopted Budget	FY 2023-2024 Budget	Increase (Decrease)	% change
County Administration				
Revenues	2,800	2,800	_	0.00%
Expenses	2,429,105	1,476,555	(952,549)	-39.21%
Net Cost	2,426,305	1,473,755	(952,549)	-39.26%
Human Resources				
Revenues	-	-	-	0.00%
Expenses	-	569,849	569,849	0.00%
Net Cost	-	569,849	569,849	0.00%
Office of Emergecny Services				
Revenues	127,719	303,656	175,937	137.75%
Expenses	127,719	462,170	334,451	261.86%
Net Cost	255,438	158,514	158,514	62.06%
Housing				
Revenues	-	-	-	0.00%
Expenses	15,000	184,118	169,118	1127.45%
Net Cost	15,000	184,118	169,118	1127.45%
Public Defender				
Revenues	15,000	11,000	(4,000)	-26.67%
Expenses	1,021,868	750,000	(271,868)	-26.61%
Net Cost	1,006,868	739,000	(267,868)	-26.60%
Grand Jury				
Revenues	-	-	-	0.00%
Expenses	14,000	18,000	4,000	28.57%
Net Cost	14,000	18,000	4,000	28.57%
Veteran Services				
Revenues	-	-	-	0.00%
Expenses	50,000	63,000	13,000	26.00%
Net Cost	50,000	63,000	13,000	26.00%
Farm Advisor				
Revenues	-	-	-	0.00%
Expenses	52,497	50,427	(2,070)	-3.94%
Net Cost	52,497	50,427	(2,070)	-3.94%

# County Administration General Fund

General Fund NET

	FY 2022-2023 Adopted Budget	FY 2023-2024 Budget	Increase (Decrease)	% change
Agriculture Commission				_
Revenues	146,823	100,000	(46,823)	-31.89%
Expenses	253,214	245,000	(8,214)	-3.24%
Net Cost	106,391	145,000	38,609	36.29%
<b>County Administration</b>				
			NET	
	FY 2022-2023	FY 2023-2024	Increase	
Non-General Fund	Adopted Budget	Budget	(Decrease)	% change
Workforce Development	/F 000	(0.000	(F.000)	7.4004
Revenues	65,000	60,000	(5,000)	-7.69%
Expenses Net Cost	162,500 97,500	132,500	(30,000)	-18.46%
Net Cost	97,300	72,500	(25,000)	-25.64%
Affordable Housing			-	
Revenues	367,000	30,000	(337,000)	-91.83%
Expenses	276,200	260,000	(16,200)	-5.87%
Net Cost	(90,800)	230,000	320,800	-353.30%
CDBG/HOME Grants			-	
Revenues	500,000	500,000	-	0.00%
Expenses	500,000	500,000	-	0.00%
Net Cost	-	-	-	0.00%
CSA 1				
Revenues	212,900	211,000	(1,900)	-0.89%
Expenses	369,817	811,000	441,183	119.30%
Net Cost	156,917	600,000	443,083	282.37%
CSA 2				
Revenues	-	2,500	2,500	0.00%
Expenses	-	63,500	63,500	0.00%
Net Cost	-	61,000	61,000	0.00%
CSA 5				
Revenues	69,332	69,332	-	0.00%
Expenses	585,000	585,000	-	0.00%
Net Cost	515,668	515,668	-	0.00%
TOTAL NET COST	\$ 4,605,784	\$ 4,880,832	\$ 530,486	11.52%

# **County Administration**

# Significant Variances to Budget from FY 2022-23:

For better transparency, this budget is split into four main program areas, Administration, Emergency Management, Housing, and Human Resources. In aggregate, these budgets are increasing by \$480,535 (19%), primarily related to activities within Housing Development. The table below summarizes this breakdown of expenses.

	FY 2022- 23 Adopted	FY 2023-24 Administration	FY 2023-24 Emergency Management	FY 2023-24 Housing Development	FY 2023- 24 Human Resources	FY 2023- 24 Total
	Budget					
Salaries/	\$1,789,356	\$1,022,030	\$443,051	\$170,081	\$341,197	\$1,976,184
Benefits						
Services/	\$551,704	\$368,567	\$19,119	\$173,899	\$131,306	\$591,147
Supplies						
Capital	\$20,000			\$100,000		\$100,000
Assets						
Allocated	\$88,044	\$88,044				\$88,044
Costs						
Total	\$2,474,105	\$1,478,641	\$462,170	\$443,980	\$370,759	\$2,954,640

# Update on FY 2022-23 Department Goals:

Changes for public defender in anticipation of the Death Penalty case (Three public defenders and one investigator are on contract with corresponding budget).

During FY 2022-23, this case was moved to the Federal Court system.

Moves Eastern Sustainable Recreation Coordinator back into Public Works-completed.

Adjusted CSA 1 budget as per request in June-completed.

Contract Services for Human Resources support, policy manual creation, and organizational change management. As well as addition of translation services and JEDI.

Contracts for services are in place. A Chief People Officer was hired in March, reducing the need for contract Human Resources services.

Changes to accommodate new function of Office of Emergency Management-completed.

Addition of contact services for the Ferguson Group for lobbying-completed.

Move forward with our efforts to improve the housing opportunities in the County by creating a workplan on housing opportunities, including actionable and achievable goals.

While the Housing Opportunities Manager position has been vacant for much of FY 2022-23, progress continues to be made in this area. The Board established a Housing Ad Hoc Committee, who is developing recommendations for the full Board to address this priority.

Complete Countywide fee-study analysis and recommend increased fees where appropriate to the Board for consideration-completed.

Complete the transition of several of our software and hardware programs due to end-of-life issues, including our Innoprise staff interface and the Novus agenda management systems-ongoing. Staff in Human Resources did successfully implement NeoGov, to streamline the application process in recruiting.

Implement the Office of Emergency Operations by hiring the currently approved manager and planner for that office and creating a work plan and operations plan-completed.

### Goals for FY 2023-24 focusing on Mono County Strategic Plan:

# County Administration

- Provide for smooth transition for new County Administrative Officer.
- Fill vacancies in CAO office, including Assistant County Administrative Officer, Housing Opportunities Manager, and Administrative Services Specialist.
- Continue transition of budget process to CAO staff, outlining roles and responsibilities for all staff.
- Develop budget training for departmental budget staff to improve process and ensure quality budget data.

### **Emergency Services**

- Develop and maintain plans for major emergencies / disasters that build on and complement the existing operational policies and procedures of local emergency response agencies.
  - o Utilizing Emergency Management Preparedness Grant funding, update the Mono County Emergency Operations Plan and develop an All-Hazards Recovery Plan.

- Establish an annual training program that develops and maintains necessary emergency management skills, including conducting exercises to test emergency response plans and procedures.
  - o Schedule quarterly all-hazard ICS training classes and conduct at least two exercises annually.
- Provide the direction and coordination to identify and manage the additional resources needed for a major emergency / disaster response.
  - o Maintain current contact lists of both public and private cooperators to ensure resources can be mobilized as rapidly as possible.

# Housing

• Continue supporting the Housing Ad Hoc committee and implementing recommended strategies to increase access to workforce and affordable housing in Mono County.

#### **Human Resources**

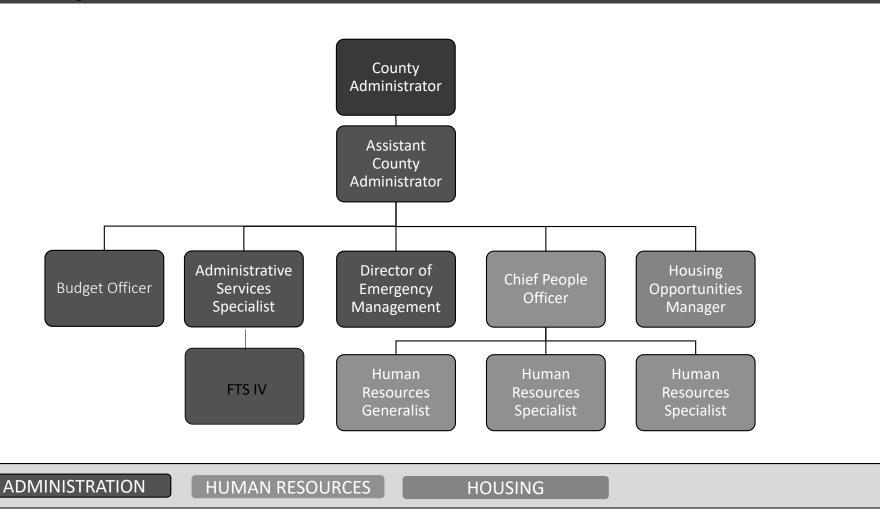
- Develop an internal training program designed to efficiently <u>onboard</u> and integrate employees into Mono County's work culture.
- Further grow the employee recognition program to recognize work anniversaries and major life events such as birth of children, marriage, graduations, and purchases of a home.
- Begin developing a comprehensive manager's training program to help our employees as they transition into leadership roles.



**DIVISIONS** 

# **ADMINISTRATION**

# **Departmental Organizational Chart**



# County Counsel General Fund

		FY 2022-2023 Adopted Budget	FY 2023-202 Budget	lncrease (Decrease)	% change
County Counsel					
·	Revenues	5,000	3,2	85 (1,715)	-34.30%
	Expenses	1,281,667	1,366,8	52 85,185	6.65%
	Net Cost	1,276,667	1,363,5	67 86,900	6.81%
				NET	
		FY 2022-2023	FY 2023-202	14 Increase	
Non-General Fund		Adopted Budget	Budget	(Decrease)	% change
Insurance ISF					
	Revenues	2,570,359	2,569,9	, ,	-0.02%
	Expenses	2,843,869	2,864,4	·	0.72%
	Net Cost	273,510	294,5	09 20,999	7.68%
Law Library					
Law Library	Revenues	3,000	3,0		0.00%
	Expenses	13,150	13,1		0.00%
	Net Cost	10,150	10,1		0.00%
TOTAL NET OCCT		4.5/0.000	<b>.</b>	0/ 4 407.000	/ 000/
TOTAL NET COST	:	\$ 1,560,328	\$ 1,668,2	26 \$ 107,899	6.92%

# **County Counsel**

# Significant Variances to Budget from FY 2022-23:

#### Insurance:

- Health insurance cost for Insurance ISF budget has increased from employee to employee plus one based on actual enrollment data.
- Contract Services costs have decreased based on the expected number of employees who use the Snow Creek Athletic Club County contribution.
- Dental Premiums have decreased based on the projected employee expenditures.

# County Counsel:

None.

# Update on FY 2022-23 Department Goals:

- Completed initial drafting/compilation and then final legal review of comprehensive policy and procedure manual consisting of review and updates to 18 existing County policies and drafting and/or review of 22 new policies.
- Participated in Governance workshop and provided ongoing support for the implementation of good governance strategies.
- Participated as an organizer and presenter in administrative skills training retreat for department heads.
- Hired new Assistant County Counsel, Christopher Beck.
- Provided sound legal representation and service to the County, the Board of Supervisors, County departments, commissions and agencies and some special districts.
- Performed human resources department functions during vacancy in the role of Chief People
  Officer and in process of providing support to a fully staffed and highly functional human
  resources department by working with new Chief People Officer and other HR staff on policy
  development and implementation, complex personnel matters, training programs and other
  initiatives.
- Provided legal support for various high priority County initiatives including the construction of a
  new jail facility, affordable housing (facilitated sale of two homes for affordable housing in
  Benton, facilitated creation of four affordable units on Davison Street in Mammoth Lakes and
  supported County involvement in the Town of Mammoth Lakes' Parcel Project) and provided
  legal support for the County's transition to long-haul solid waste disposal.

# Goals for FY 2023-24 focusing on Mono County Strategic Plan:

## 1. Safe and Healthy Communities

- a. Continue legal representation of child and adult protective services in cases brought to protect those vulnerable populations from physical, psychological or financial abuse and/or neglect.
- b. Continue legal representation of code compliance and animal services divisions in cases seeking to prevent or eliminate community nuisances resulting from building or zoning violations (code compliance) and to address at-large, dangerous or abused/neglected animals (animal services).
- c. Continue representation of the Sheriff's Department with respect to jail management and operations, personnel and employment law issues, and other matters.
- d. Continue representation of health and human services, behavioral health, EMS and emergency services to enable them to carry out their essential functions.
- e. Draft or review contracts, resolutions, ordinances, policies, notices, employment agreements, bid packages, requests for proposals and other materials related to each of the community services Mono County provides, from Behavioral Health agreements with treatment centers, to contract documents for the new Mono County jail.

## 2. A Thriving Economy

- a. Provide staff support to the County's housing program until the Housing Coordinator position is filled, and thereafter support and aid in transition of tasks and responsibilities to the new staff person. Provide legal representation to the program throughout.
- b. Continue to receive, process and serve as the staff lead for all special event permit applications within the County. This involves coordinating with stakeholders (law enforcement, facilities, etc.) to ensure the safe and successful implementation of special events from weddings to motorcycle jamborees. (Risk Management.)
- c. Continue representation of the County's taxing agencies, including the Assessor, Tax-Collector and Assessment Appeals Board to ensure that property taxes used to support all County services are fairly, equitably and legally charged and collected.
- d. Continue representation of the County's Finance department to ensure that the County's financial transactions with employees, vendors, agency partners, fee payors and others are legally compliant and appropriately support the County's purposes and priorities.
- e. Continue representation of the County's Community Development Department to process applications for land development, including commercial and residential uses (among others) and to maintain legal compliance with general plan, housing and other state law requirements.
- f. Identify and, as directed by the Board, represent the County in litigation as a plaintiff that is in the financial interest of the County and its residents, such as the Opioid and Mountain View Fire cases, which provide funding to address past harms that have impacted the health and safety of our communities.

g. Represent the County in civil litigation brought by third parties (i.e., County as defendant) to defend the County's interests and financial resources.

# 3. Workforce and Operational Excellence

- a. Provide support to new County Administrative Officer to streamline and assist transition to new role and new subject matter areas.
- b. Continue to provide training to County employees regarding legal concepts they need to understand and follow in order successfully carry out their departmental functions.
- c. Shepherd through adoption and, thereafter, train and orient staff on the first comprehensive Mono County policies and procedures manual.
- d. Continue to work with human resources and applicable departments to avoid employment liability and reduce County and workplace risks by providing training, resources and support to avoid or, where necessary, address issues which do arise.
- e. Maintain existing (and update as needed) comprehensive library of legal research and model documents which streamlines county processes and enables departments to achieve their substantive goals more quickly and efficiently.
- f. Coordinate County efforts to address security in County facilities. Ultimate implementation to be carried out in cooperation with other departments, including Public Works and Information Technology (Risk Manager).

#### 4. Sustainable Public Lands

- a. Continue to provide legal guidance regarding contracts, employment issues and other matters necessary to the performance of the goals of the program as established by the Board.
- b. Provide sound risk management advice and legal counsel to decision-makers regarding proposed sustainable recreation programs in order to enhance decision making regarding priorities and program goals.

#### Workload data:

The primary goal of County Counsel and Risk Management is to identify, encourage and pursue preventative measures which can be taken by the County to reduce or avoid significant liability or exposure to significant liability. This ensures that the County's financial resources are protected for expenditure on the programs and activities that benefit the citizens and communities of Mono County, rather than spent on costly and time-consuming litigation. Accordingly, a large amount of the work we do is not reflected in the numbers of cases or projects handled – since the goal is to avoid escalation to those levels.

With that caveat, the office received 443 requests from County departments, boards and special districts for legal representation, research, advice or document drafting or review during the fiscal year, compared to an average of 368 requests annually over the prior six years. Of projects requested this year, 352 have been completed, 44 are on-hold awaiting action from the requesting department and 91 are pending. More projects were requested this year than any year since the office began tracking this

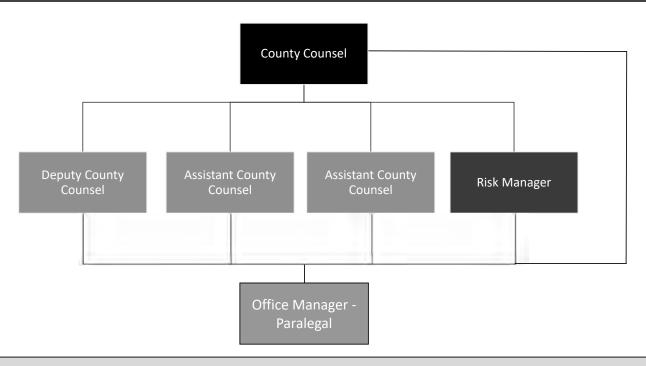
portion of its work in July of 2016. And these numbers do not include time spent by staff attending the many meetings we participate in, litigation matters, or time spent handling time-sensitive/urgent matters which are routinely responded to in the same day and are never entered into the County Counsel project tracking system.

The office represented the County in nine litigation matters, either solely or with insurance defense and outside counsel. Of those, four were finally resolved (in the County's favor) and five are ongoing. Of the ongoing cases, the County is the Plaintiff in two (Opioid and Mountain View Fire litigation). The office also represented the County in 12 conservatorship cases, 15 child welfare cases, three administrative proceedings before State agencies, 15 workers' compensation claims/cases and in responding to 9 claims for damages under California's Government Claims Act.

County Counsel staff attended all meetings of the Board of Supervisors, the Mono County Planning Commission and the Tri-Valley Groundwater Management District in order to provide legal guidance and support. Staff also attended meetings of other County boards and commissions as needed or upon request.

Finally, the Risk Management division (consisting of one individual) managed over 100 different safety reports, incidents, and insurance claims on behalf of the County, reviewed over 200 contracts and insurance documents, processed over 55 special event and film permits, reviewed over 200 safety meetings, monitored over 20 quarterly random DOT drug test, drafted 5 policies and policy recommendations, facilitated over 50 leadership and management trainings, and completed insurance renewals for 9 insurance policies.





**DIVISIONS** 

# District Attorney General Fund

		FY 2022-2023 Adopted Budget	FY 2023-2024 Budget	Increase (Decrease)	% change
District Attorney					
_	Revenues	392,929	313,449	(79,480)	-20.23%
	Expenses	2,071,621	2,273,543	201,922	9.75%
	Net Cost	1,678,692	1,960,094	281,402	16.76%
Victim Witness					
	Revenues	251,646	258,386	6,740	2.68%
	Expenses	251,668	258,505	6,837	2.72%
	Net Cost	22	119	97	433.49%
				NET	
		FY 2022-2023	FY 2023-2024	Increase	
Non-General Fund	-	Adopted Budget	Budget	(Decrease)	% change
District Attorney CalMe	et Program	1			
3	Revenues	125,000	125,000	-	0.00%
	Expenses	125,000	70,000	(55,000)	-44.00%
	Net Cost	-	(55,000)	(55,000)	0.00%
District Attorney Divers	sion Proar	am			
	Revenues	7,000	7,000	-	0.00%
	Expenses	7,000	7,000	-	0.00%
	Net Cost	-	-	-	0.00%
Unfair Competition Fur	nd				
·	Revenues	-	-	-	0.00%
	Expenses	-	-	-	0.00%
	Net Cost	-	-	-	0.00%
TOTAL NET COST	-	\$ 1,678,714	\$ 1,905,213	\$ 226,499	13.49%

# **District Attorney**

# Significant Variances to Budget from FY 2022-23:

District Attorney (General Fund):

- Cash-outs are increasing this year for the anticipated retirement of an Investigator and cash-outs for each eligible employee per contractual obligations.
- Technology expenses are increasing due to the following:
  - o Anticipates a one-time expense of \$10,000 for eCourt integration with Karpel.
  - o \$2000 for annual court integration maintenance fee.
  - o \$4000 for additional Karpel case management storage.
  - o \$2000 increase for Lexipol contracts.
- Contract Services include the following:
  - o Contract with Washoe County, Nevada Sheriff's Office for crime scene investigation, forensic services, and testimony, has been reduced from \$30,000 annually to \$5,358.00 with a portion of that reimbursed by Mammoth Lakes Police Department.
  - o \$75,000 for year one of a 2-year contract with Sicuro Data Analytics to comply with our obligations under PC 745, not exceeding \$150,000 in total. PC 745 was enacted to ensure racial equity within criminal charging and sentencing and places the burden on district attorney offices throughout the state to have verifiable data concerning racial equity. Additionally, it is of the utmost importance to the District Attorney's Office that we are treating everyone fairly and equitably, and it is important to root out any unconscious bias that may exist through the data received from the analysis.
- Publications & Legal Notices are increasing to cover the Westlaw subscriptions for each attorney. This also includes the cost of updating each attorney's legal code books, which are several years out of date.
- Special Department Expense: This covers the cost of blood draws and blood alcohol analysis for DUI cases, which are expected to increase based on the previous year's trends.
- Travel/training expenses are increasing substantially due to the return to in-person training requirements previously suspended due to COVID measures. This total amount covers mandatory Continuing Legal Education (CLE) for attorneys, mandatory Peace Officer Standards and Training (POST) training for investigators, as well as certification trainings and basic academies for the new deputy DA and new DA investigator.
- Motor pool expenses are decreasing due to reimbursement by the Victim/Witness grant for three vehicles which are covered under the grant.

District Attorney-Victim Witness Program (non-General Fund):

- Budget was not included for several expense accounts but will be included in FY 2023-24.
- Budgets for Workers' Compensation, General Liability, and Civic Center rent are no longer included in this budget due to grant guidelines.

# Update on FY 2022-23 Department Goals:

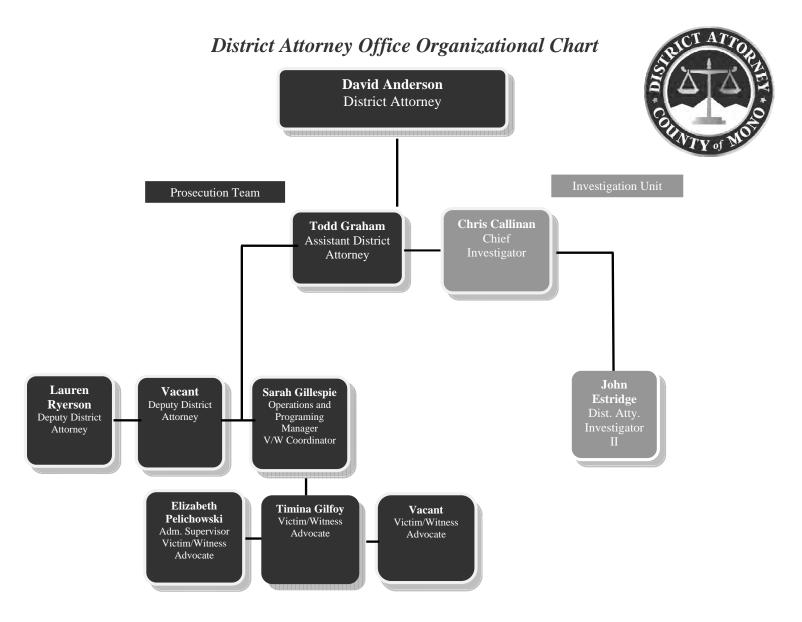
• Goals for FY 2022-23 were to carry out essential mandated functions of the Office. These goals were met as cases were handled in an efficient and proactive manner while delivering a high level of service to victims of crime.

# Goals for FY 2023-24 focusing on Mono County Strategic Plan:

- Begin process of statistical analysis of case data to correct or ensure racial equity within the District Attorney's Office's charging and sentencing decisions. Results of analysis are not expected until FY 2024-25.
- Begin process of establishing an Eastern Sierra Advocacy Center. This is likely a multiyear process which ultimately will likely be grant-funded when the grant becomes available again in 2025.
- Ensure a high level of customer service to victims of crimes.
- Recruit and retain a new Deputy District Attorney. Recruitment was very difficult in FY 2022-23 as we received no applicants outside of current Mono County residents/employees for the first time in known department history.
- Become a more transparent and engaged department with the Community, which includes establishing social media accounts, outreach in the community via forums and events, and continuation of using DA Diversion funds in order to engage the community.

#### Workload data:

- FY 2022-23 total cases referred 549
- FY 2022-23 total cases filed 401
- Total open cases at the end of FY 2022-23 549
- Average open caseload per attorney (if all positions filled) 137



# Economic Development General Fund

General Fund NET

	FY 2022-2023 Adopted Budget	FY 2023-2024 Budget	Increase (Decrease)	% change
Economic Development				
Revenues	20,000	<u>-</u>	(20,000)	-100.00%
Expenses	625,204	605,963	(19,241)	-3.08%
Net Cost	605,204	605,963	759	0.13%
			NET	
Non-General Fund	FY 2022-2023 Adopted Budget	FY 2023-2024 Budget	Increase (Decrease)	% change
Tourism				
Revenues	334,825	335,000	175	0.05%
Expenses	372,340	372,540	200	0.05%
Net Cost	37,515	37,540	25	0.07%
Community Support Program				
Revenues	62,500	62,500	-	0.00%
Expenses	80,700	77,700	(3,000)	-3.72%
Net Cost	18,200	15,200	(3,000)	-16.48%
Fish Enhancement				
Revenues	100,250	100,250	-	0.00%
Expenses	129,250	129,250	-	0.00%
Net Cost	29,000	29,000	-	0.00%
Fish & Game Porpogation				
Revenues	7,900	7,900	-	0.00%
Expenses	87,456	46,339	(41,117)	-47.01%
Net Cost	79,556	38,439	(41,117)	-51.68%
Economic Development CDBG	yrants			
Revenues	-	-	-	0.00%
Expenses	-	-	-	0.00%
Net Cost	-	-	-	0.00%
TOTAL NET COST	\$ 769,475	\$ 726,142	\$ (43,333)	-5.63%

# **Economic Development**

# Significant Variances to Budget from FY 2022-23:

Economic Development (General Fund):

- Labor Reimbursement decreased by \$20,000 due to labor market conditions and low demand for the Workforce Innovation and Opportunity Act (WIOA) program, as well as limited staff capacity to implement the grant.
- Liability Insurance decreased by \$11,408 due to lower premiums.
- Vehicle Fuel increased by \$800 due to additional travel to trade shows, training events, and conferences with a new staff person, with post-COVID return to in-person formats, as well as new trade show opportunities.
- Motor Pool increased \$1,757 due to additional travel to trade shows, training events, and conferences with a new staff person, with post-COVID return to in-person formats, as well as new trade show opportunities.

Fish and Game Fine Fund (non-General Fund):

• Special Department Expenses decreased by \$41,117 due to the Board of Supervisors funding three projects in FY 22-23.

### Update on FY 2022-23 Department Goals:

- Completed five business appreciation events in Walker, Bridgeport, Lee Vining, June Lake, and Crowley Lake.
- Competed Community Development Block Grant (CDBG) Cares Act Funding (CV) 1-2-3 grant funds of \$363,622 to qualifying local businesses with financial assistance through forgivable loan program. Grant closeout expected in September 2023.
- Funded by the Golden State Financing Authority (part of Rural County Representatives of California), staff worked with Thomas P. Miller & Associates (TPMA) to create a draft 2023-2028 Eastern Sierra Region Comprehensive Economic Development Strategy (CEDS) with Inyo County, Alpine County, Town of Mammoth Lakes, and City of Bishop. Final version to be submitted to the Board of Supervisors for approval in September.
- Completed two Economic Data reports to the Board of Supervisors using local, state, and federal sources.
- Enhanced the tourism sector by implementing a marketing plan for Fall, Winter, and Spring shoulder seasons. Completed weekly Fall Color reports and sponsorship with CaliforniaFallColor.com. Completed and promoted winter recreation video and partnership with SnowBrains. Ongoing support and advertisement through our social media, public relations (PR),

email newsletter, visitor guide, calendar, tradeshows, websites, and marketing channels. Launched new "California's Great Beyond" video. Launched new tourism website blog.

- Completed international sales mission with Mammoth Lakes Tourism to India in December. Worked with Mammoth Lakes Tourism (MLT), Bishop Chamber of Commerce (Visit Bishop), Visit California, and the US Travel Association to attend IPW in San Antonio.
- Continued to promote sustainable tourism and advertised Camp Like a Pro (CLAP) campaign. Included messaging in annual visitor guide and on tourism website on wildfire safety, wildlife safety, Mountain Manners, wildflower etiquette, sustainable fishing, dog and pet best practices, and COVID-19 information. Staff participates on the CLAP Education Committee.
- Completed Mono County Trophy Trout Stocking program and delivered 17,460 pounds of fish to 18 bodies of water.
- Worked with the California Department of Fish and Wildlife (CDFW), marina operators, local tackle shops, and stakeholders to address sustainable fishing needs on the East Walker River, Parker Lake, and Rush Creek with possible regulation amendments in 2023-24.
- Continued work to promote Mono County as a film-friendly destination. Provided assistance and secured several productions with companies like Apple, TD Ameritrade, Ralph Lauren, Northface, as well as a Netflix show (postponed due to writer's strike) and scenes for a major motion picture (Flight Risk by Mel Gibson). Completed redesign of FilmMonoCounty.com.
- Provided small business support with grants, loans, and funding opportunities through state and federal partners including Housing & Community Development (HCD), United States Department of Agriculture (USDA), Small Business Administration (SBA), Economic Development Administration (EDA), Governor's Office of Economic Development (Go-Biz), Small Business Development Center (SBDC), Visit California, California Association for Local Economic Development (CALED), and California Travel Association.
- Executed three community grant support programs: Community Event Marketing Fund, Historical Societies Grant, and Performing and Visual Arts Grant. Supported 15 non-profit organizations with various projects and event marketing.
- Funded two projects with non-profit organizations Clean Up the Lake and Wildcare Eastern Sierra through the Fish and Game Fine Fund.
- Created Eastern Sierra Ale Trail with local breweries to promote indoor activities that are not reliant on outdoor recreation, weather or seasonality.
- Created the "Eastern Sierra Trail" (EST) to promote a new itinerary showcasing the best of the Eastern Sierra that includes stops at Death Valley, Mt. Whitney, Alabama Hills, Manzanar, Ancient Bristlecone Forest, Paiute Shoshone Cultural Center, Devils Postpile National Monument, Mono Lake, Bodie State Historic Park, and Yosemite National Park.

## Goals for FY 2023-24 focusing on Mono County Strategic Plan:

- Diversify the economy Develop and implement a plan that identifies opportunities for a flexible economy based on attracting businesses from sectors outside the tourism/recreation industry.
- Enhance and strengthen Mono County tourism sector utilizing responsible recreation messaging Collaborate with federal and state land management agencies, local agencies, partners, and tourism businesses, to educate visitors regarding sustainable and responsible recreation practices.
- Enhance and strengthen Mono County tourism sector utilizing responsible recreation messaging Focus tourism marketing efforts on shoulder seasons and less visited locations in the county to grow year-round business levels.
- Enhance and strengthen Mono County tourism sector utilizing responsible recreation messaging Work with Visit California and Mammoth Lakes Tourism to rebuild international visitation post pandemic.
- Support and retain the existing business community Continue to provide opportunities for business financial/technical assistance programs through local, state, and federal funding opportunities to aid in the post pandemic recovery.
- Support and retain the existing business community Create and annual business appreciation event to celebrate Mono County businesses.
- Fisheries Explore partnership agreement(s) with organizations to enhance and sustain sport and recreational fishing along with long-term ecological considerations.
- Drive overnight visitation to Mono County, focused on Q2, Q3, and Q4 (shoulder seasons), to increase Transient Occupancy Tax (TOT) revenues to 2019 pre-pandemic levels.
- Complete CDBG CV 1-2-3 grant funds of \$300,000 to qualifying local businesses with financial assistance through forgivable loan program.
- Continue to work with marina operators and local business to implement the most costeffective way to stock fish throughout Mono County.
- Work with regional economic development partners to leverage and implement California Economic Resilience Funds (CERF).
- Complete 2023-2028 Eastern Sierra Region Comprehensive Economic Development Strategy (CEDS) and submit to the Economic Development Authority (EDA) for approval.
- Advertise Mono County as a film friendly destination to bring feature films and commercials to Mono County. Work with our federal and state partners to streamline the film permit process.
- Implement Community Event Marketing Fund, Historical Societies Grant, and Performing and Visual Arts Grant.

• Promote Fish and Game Fine Fund funding and recommend funding requests to the Board of Supervisors.

### Workload data:

- 1) Implemented a \$313,000 tourism marketing plan (1/12 of TOT allocation) to market the county as a premier outdoor destination with emphasis on visitation in the Q1, Q2 and Q3 Fiscal Year seasons.
- 2) Advertised and permitted feature films and commercials operating in Mono County throughout the year including but not limited to: Apple, TD Ameritrade, Netflix, aviation documentary and numerous car companies.
- 3) Provided economic development small business support through grants, loans, and funding opportunities through our state and federal partners including Housing & Community Development (HCD), United States Department of Agriculture (USDA), Small Business Administration (SBA), Economic Development Administration (EDA), Governors office of Economic Development (Go-Biz), Small Business Development Center (SBDC), Visit California, California Association for Local Economic Development (CALED), and CalTravel. This resulted in over \$300,000 in direct grants to small businesses and an unknown amount of disaster loan and direct assistance through the Federal Emergency Management Agency (FEMA).
- 4) Completed 4 grant programs resulting in \$62,500 in local community benefits:

### Historical Societies Grant Program - \$9,500 total

- Mono County Hist. Society \$925.00
- June Lake Loop Hist. Society \$2,858.33
- Mono Basin Hist. Society \$2,858.33
- Historic Benton Hot Springs \$2,858.33

# Performing & Visual Arts Grant Program - \$18,000 total

- Little Loopers \$3,015.00
- June Lake Loop Chamber of Commerce \$1,297.00
- Chamber Music Unbound \$4,297.00
- Sierra Classic Theater \$2,797.00
- Eastern Sierra Arts Alliance \$2,797.00
- June Lake Loop Performing Arts Association \$2,797.00

#### Community Event Marketing Fund - \$25,000.00

- High Sierra Energy Foundation Earth Month \$4,000
- Bridgeport Fish Enhancement Foundation June trout tournament \$2,500.00
- Northern Mono Chamber of Commerce ATV Jamboree \$3,300.00
- Mammoth Mountain Community Foundation Wine Weekend \$2,500.00
- Sierra Classic Theater Shakespeare in the Woods \$2,500.00

- June Lake Loop Performing Arts Association June Lake Jam Fest 5,000.00
- Mammoth Lakes Recreation Crowley Lake Trail Run \$2,500.00
- Bridgeport Fish Enhancement Foundation Fall trout tournament \$2,700.00

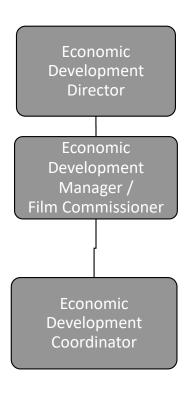
# Youth Sports Grant – Town of Mammoth Lakes - \$10,000

- 5) Funded Clean Up the Lake and Wildcare Eastern Sierra with \$15,548 out of the Fish and Game Fine Fund.
- 6) Completed \$100,000 fish stocking program resulting in 17,460 pounds of trout delivered to 18 bodies of water.
- 7) Completed Mono County exhibit at the California State Fair.
- 8) Completed five business appreciation events in Walker/Coleville, Bridgeport, Lee Vining, June Lake, and Crowley Lake.



# **ECONOMIC DEVELOPMENT**

Departmental Organizational Chart



**DIVISIONS** 

# Emergency Medical Services General Fund

General Fund NET

	FY 2022-2023 Adopted Budget	FY 2023-2024 Budget	Increase (Decrease)	% change
Emergency Medical Services				
Revenues	2,589,250	2,743,750	154,500	5.97%
Expenses	4,578,462	5,071,392	492,931	10.77%
Net Cost	1,989,212	2,327,642	338,431	17.01%
TOTAL NET COST	\$ 1,989,212	\$ 2,327,642	\$ 338,431	17.01%

# **Emergency Medical Services**

# Significant Variances to Budget from FY 2022-23:

Emergency Medical Services (General Fund):

- Stand-by Fees Revenue increased to include Mammoth Moto Cross and Mammoth Gran Prix, consistent stand-by events for Mono County EMS.
- Salaries and benefits have increased by \$283,000 (7.2%). This is based on a combination of increases and decreases, as described below:
  - Overall, salaries & pension-related costs have decreased due to vacancies created by the retirement of 5 long-time employees who were at the top step and tier 1 Classic pension, then filled with new employees at "A" step and PEPRA pension benefits.
  - The budget assumes the retirement of one long-time employee during FY 2023-24, and the costs associated with that cash-out is \$40,000.
  - Overtime is projected to increase by \$150,000 over 2022/23 adopted budget. This reflects 20% of salaries, which is a reasonable projection in a 24-7 operation. This assumes staff will take a reasonable amount of paid leave during the year and allows those shifts to be covered by overtime.
- Uniform/Safety Gear is increasing by \$8,000 to purchase three new turnouts for new staff members and replace outdated safety gear as required by the MOU.
- Household Expenses are increasing by \$2,000 to replace worn furnishings at one of the stations.
- Workers' Comp is decreasing by \$12,000 secondary to continued safety training and meetings to assure safe practices within the Department. More savings are possible with power load systems installed into the ambulances to limit back injuries.
- Liability Insurance decreases by \$38,000 secondary to the abovementioned areas regarding safety.
- Building/Land Maintenance is increasing by \$4,500 to improve the Walker (M1) garage. This cost will include installing an HVAC unit, insulation, and drywall. This garage is not big enough to house the ambulance, but it is where supplies and medications are kept and are not temperature regulated.
- Contract Services Decreased by \$33,000 with the decision not to outsource billing. In the past few months, we gained access to a system allowing in-house billing to obtain updated insurance information.
- Education & Training Increased by \$15,000 to achieve the training and classes needed for the new Captains, Training Officers, and EMS Chief. Years of leadership & instructor development have been lost with the retirement of two Captains, one Training Officer, and the loss of our previous EMS Chief to promotion to a different Department within the County. Projections also include the replacement of required training equipment that is outdated.

- Capital Equipment, \$5,000+ Request of \$162,688 for the following items:
  - o Feedback mannequins that train staff with the most up-to-date equipment.
  - O Two new power load systems and two new gurneys for existing ambulances, enhancing employee safety.

## **Update on FY 2022-23 Department Goals:**

- We continue to not only provide the treatment and skill necessary to promote the best outcome during times when help is needed most, but we also continue to monitor the promptness of our emergency response to the citizens of this County needing our help.
- Two new AEDs were ordered to enhance the coverage of available AEDs throughout the County. They will be installed in appropriate locations when they arrive. Also, all necessary equipment (batteries and monitor/defibrillation pads were purchased to ensure that when these AEDs are needed for an emergency, they are ready to go and functional.
- We have provided MUSD with Heartsaver/CPR instruction for their staff and have also instructed their graduating class on not only the importance of the AED and CPR, but most importantly how to provide those lifesaving measures correctly.
- We continue to work closely with our local fire departments and other agencies by providing medical training, CPR instruction, and instruction on how to not only use the AEDs but also our monitors and other equipment.
- We have been able to acquire the necessary training from the Marine Corps
  Mountain Warfare Training Center (MWTC) for our new hires, and in turn have been
  able to provide them with extra medical assistance for their events on base.
- Initiated steps to secure federal funding for the purchase of a new ambulance in the latter part of the 2023-24 fiscal year and will continue to look for grant funding to replace equipment as needed.
- With the retirement of the 2 Captains and 1 other by promotion to Chief, 1 Training Officer, and 1 long-standing staff member, we were able to hire 5 excellent new Paramedics that are all local.
- This winter has been difficult for all in Mono County to varying degrees. But with the closure of Hwy 395 that cut our County in half, staff still found a way to report to their assigned duty stations to assure that none of the stations throughout the County were shutdown. Whether they had to drive 5-6 hours to get there, or stay longer until their relief arrived, there wasn't a single time that this Department wasn't ready to provide the medical aid and service that the citizens of this County depend on.

## **Goals for FY 2023-24 focusing on Mono County Strategic Plan:**

- Continue to focus on training for not only our staff, but for the school districts throughout the County, Fire Departments, and other County agencies. With several new employees, and a new Training Officer, training has never been more important.
- The Director will also continue to attend the classes and conferences to promote the skills and knowledge needed to lead this Department.
- We will focus more on the maintenance and replacement of our fleet.
- The retention and safety of our staff is another priority. Providing them with equipment that will assist with the lifting of our patients into the ambulances will promote their safety, and the patients.
- Working with Public Works to develop a strategy for short-and long-term living quarters for the Bridgeport (Medic 7) staff.

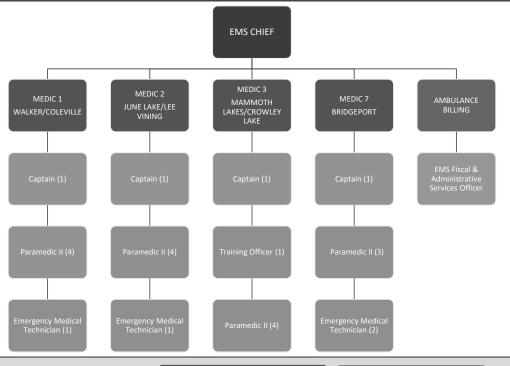
#### Workload data:

- During FY 2022-23, the Department responded to 2,229 calls.
- During FY 2022-23, the Department transported 1,219.
- 13 Mammoth Unified School District (MUSD) faculty have had certified Heartsaver instruction by this Department.
- Approximately 70 MUSD Seniors received CPR instruction from this Department.
- 24 Mammoth Lakes Fire Department personnel have had certified Basic Life Support (BLS)/CPR instruction from this Department.
- 8 June Lake Fire Department personnel have had certified BLS/CPR instruction from this Department.



## **EMERGENCY MEDICAL SERVICES – FY2023-24**

Departmental Organizational Chart



**DIVISIONS** 

EMERGENCY RESPONSE

REVENUE SERVICES

Finance General Fund

NET

		FY 2022-2023 Adopted Budget	FY 2023-2024 Budget	Increase (Decrease)	% change
Finance					
	Revenues	498,542	528,014	29,472	5.91%
	Expenses	2,255,999	2,399,576		6.36%
	Net Cost	1,757,457	1,871,562		6.49%
				NET	
Non-General Fund		FY 2022-2023 Adopted Budget	FY 2023-2024 Budget	Increase (Decrease)	% change
Copier Pool ISF					
·	Revenues	108,200	111,200	3,000	2.77%
	Expenses	112,724	117,539	4,815	4.27%
	Net Cost	220,924	6,339	1,815	0.82%
Local Assistance Re	sources				
	Revenues	-	2,866,518	2,866,518	0.00%
	Expenses	-	3,165,000	3,165,000	0.00%
	Net Cost	-	298,482	298,482	0.00%
Maddy EMS Fund					
	Revenues	43,000	68,000	25,000	58.14%
	Expenses	10,879	17,204	•	58.14%
	Net Cost	(32,121)	(50,796	) (18,675)	58.14%
TOTAL NET COST	•	\$ 1,729,860	\$ 2,125,587	\$ 395,728	22.88%

## **Finance**

#### Significant Variances to Budget from FY 2022-23:

Local Assistance (non-General fund):

One-time funds allocated for the following.

- Ambulance replacement allocated to Fleet budget \$280,000.
- Medic 7 replacement for \$500,000
- Parking lots and sidewalks for \$250,000
- Civic Center Gutters for \$100,000
- Annex 2 HVAC for \$180,000
- Annex 1 Roof Repair for \$200,000
- Annex 1 paint for \$150,000
- Annexes 1 & 2 carpet \$120,000
- Bridgeport Courthouse painting for \$10,000
- Sunny Slopes Firehouse design for \$100,000
- Mono Lake room Blinds for \$10,000
- Enterprise Resource Planning Software for \$100,000 the development of specifications and procurement process.

#### Maddy Fund (EMSA Funds) (non-General Fund):

• The Maddy Fund receives a portion of the Penalty Assessments that are applied to Court fines to be used for emergency medical care based on a specific formula. This program has not been administered in recent years, and staff are meeting to re-implement this program in accordance with the statute.

#### Update on FY 2022-23 Department Goals:

- Hold two (2) fiscal training workshops for department heads and fiscal staff.
  - 1. Provided training to fiscal staff on 1/25 and 1/26/2023 and presented on the following:
    - a. Vendor Requisites
    - b. Procurement
    - c. Expenditure Audit Documentation
  - 2. Led and participated in the Administrative Skills Retreat for Department Heads to present:
    - a. Essential Managing Skills
    - b. Managing Risk
    - c. Managing Finances
    - d. Managing Procurement
    - e. Policy Parameters and Constraints
    - f. Engaging with Governance
    - g. Legal Considerations

- h. Managing the Workforce
- Migration from Innoprise Suite of software to Harris City Suite application.
  - o Collaborating with Harris to set a date to discuss the logistics involved in migration to City Suite.
- Implementation of capital asset tracking and accounting using City Suite.
  - o Collaborating with Harris to set a date to discuss the logistics involved in migration to City Suite.
  - o Verifying asset information and replicating data on to City Suite import files to make asset migration seamless once migration to City Suite is complete.
- Complete the annual financial audit and reporting by January 31, 2023.
  - o Financial audit and reporting completed in March of 2023.
- Complete the preparation of the County's annual cost plan by March 31, 2023.
  - o FY 2024 cost plan submitted to the State Controller's Office for review on 5/25/2023, awaiting State review.
- Engage a third-party administrator to advise the County about management of Deferred Compensation Plans, including updating of the County's plan documents by June 30, 2023.
  - o A contract with Fiduciary Experts is in the review stages with an estimated start date of 8/1/2023.
- Continue exceeding 99% collection on the current secured property tax roll.
  - o Collection rate as of 6/28/2023 is 99.1%.
- Send two finance employees to the NACo Leadership Academy.
  - o Opted to use training budget funds to send staff to technical training (i.e., Megabyte User Group meetings, Property Tax Managers Forum, GFOA technical trainings, Cal State Association of County Auditors Accounting and Reporting Managers Committee Meetings/Training).

#### Goals for FY 2023-24 focusing on Mono County Strategic Plan:

**Implement Megabyte Transient Occupancy Tax Software,** which includes an online portal for operators.

Record and make available on the Mono County Intranet "How To" videos for fiscal staff to reference:

July 2023 – Financial Transaction Authorization Form (how to complete).

August 2023 – Payroll hours reconciliation.

September 2023 – New Vendor Request fundamentals.

October 2023 – How to enter an invoice in Innoprise.

November 2023 – Sales and Use Tax Adjustments.

December 2023 – PCard clearing account adjusting entries.

January 2024 – New PCard and PCard limit change requests.

February 2024 – How to run and interpret a General Ledger report.

March 2024 – How to enter a contract in the Innoprise Purchase Order module.

April 2024 – Payroll time entry fundamentals.

May 2024 – How to record a receipt for revenue.

June 2024 – How to complete a travel claim for reimbursement.

**Complete City Suite migration.** The migration will allow for enhanced ERP capability as Harris is no longer making updates to Innoprise.

**Implement the Fixed Asset Module in City Suite**. This will allow for automated and more timely reporting of capital asset information for the annual financial statements.

Collaborate with Risk Management to implement a third-party insurance tracking mechanism.

Complete testing phase with Public Health and Public Works to determine if the project will accomplish what is intended.

Complete and issue annual audit reports for FY 2023 by January 31, 2024.

Complete and submit the FY 2025 cost plan by March 31, 2024.

Workload data:

Accounts Payable (14%)

**Budgeting/Accounting (23%)** – budget control, recording receipts of revenue, accounting for assets, long-term debt, preparation of the County's financial statements, year-end closing and external audit preparation, State mandated reporting, review of all adjusting entries, and internal audits.

Business License Processing (1%)

**General Administration (19%)** – includes time attending training courses.

Payroll (11%)

Property Tax Administration (19%)

Special District Activities (5%)

TOT Administration (5%)

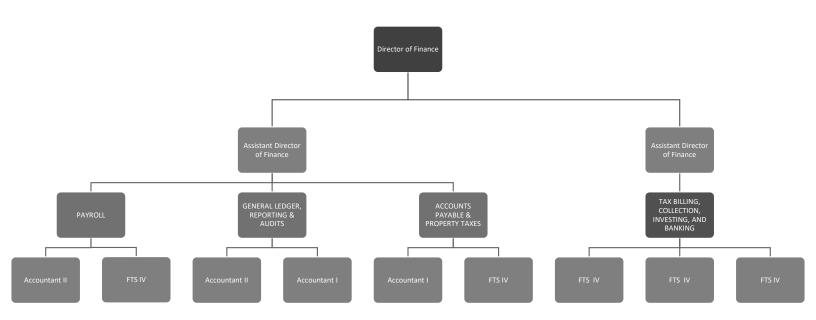
Treasury Management (1%)

Other (3%)



## **FINANCE**

### Departmental Organizational Chart



DIVISIONS Auditor - Controller Treasurer-Tax Collector

Non-General Fund NET

	FY 2022-2023 Adopted Budget	FY 2023-2024 Budget	Increase (Decrease)	% change
Public Health				
Revenues	4,791,422	4,653,213	(138,209)	-2.88%
Expenses	4,828,645	5,409,922	581,277	12.04%
Net Cost	37,224	756,709	719,486	1932.87%
Public Health Education				
Revenues	326,022	363,122	37,100	11.38%
Expenses	326,045	362,671	36,625	11.23%
Net Cost	23	(451)	(475)	-2042.03%
Bio-Terrorism				
Revenues	349,740	334,944	(14,796)	-4.23%
Expenses	349,763	314,427	(35,335)	-10.10%
Net Cost	23	(20,517)	(20,539)	-89574.72%
Environmental Health				
Revenues	999,184	1,198,603	199,419	19.96%
Expenses	999,254	1,198,603	199,349	19.95%
Net Cost	70	0	(70)	-99.29%
Prop 99 Public Health Education				
Revenues	150,000	150,000	-	0.00%
Expenses	150,000	165,000	15,000	10.00%
Net Cost	-	15,000	15,000	0.00%
Prop 56 Public Health Education				
Revenues	150,000	150,000	-	0.00%
Expenses	150,000	150,000	-	0.00%
Net Cost	-	-	-	0.00%
Social Services				
Revenues	6,935,781	7,212,115	276,334	3.98%
Expenses	6,090,184	6,454,843	364,659	5.99%
Net Cost	(845,597)	(757,272)	88,325	-10.45%
Aid Program				
Revenues			-	0.00%
Expenses	722,434	722,434	-	0.00%
Net Cost	722,434	722,434		0.00%

Non-General Fund NET

	FY 2022-2023 Adopted Budget	FY 2023-2024 Budget	Increase (Decrease)	% change
General Relief				
Revenues	15,000	15,000	-	0.00%
Expenses	15,000	15,000	-	0.00%
Net Cost	-	-	-	0.00%
Senior Program				
Revenues	640,209	579,295	(60,914)	-9.51%
Expenses	640,237	579,295	(60,943)	-9.52%
Net Cost	28	(0)	(29)	-100.65%
Public Guardian PAPG program				
Revenues	87,746	107,210	19,464	22.18%
Expenses	87,746	107,210	19,464	22.18%
Net Cost	-	-	-	0.00%
Total Net Fund 110	(123,135)	(34,839)	372,784	-302.75%
Workforce Investment Act				
Revenues	120,000	127,545	7,545	6.29%
Expenses	120,000	127,545	7,545	6.29%
Net Cost	-	-	-	0.00%
County Children's Trust Fund				
Revenues	27,037	27,037	-	0.00%
Expenses	27,037	27,037	-	0.00%
Net Cost	-	-	-	0.00%
WRAP				
Revenues	-	-	-	0.00%
Expenses	-	33,776	33,776	0.00%
Net Cost	-	33,776	33,776	0.00%
DSS 1991 Realignment				
Revenues	864,479	866,228	1,749	0.20%
Expenses	864,479	866,228	1,749	0.20%
Net Cost	-	-	-	0.00%
DSS 2011 Realignment				
Revenues	1,370,984	1,734,474	363,490	26.51%
Expenses	1,370,984	1,734,474	363,490	26.51%
Net Cost	-	-	-	0.00%

Non-General Fund NET

	FY 2022-2023 Adopted Budget	FY 2023-2024 Budget	Increase (Decrease)	% change
State/Fed Public Administration	Advances			
Revenues	4,157,987	4,078,375	(79,612)	-1.91%
Expenses	4,157,987	4,078,375	(79,612)	-1.91%
Net Cost	-	-	-	0.00%
State/Fed Public Program Advan	ices			
Revenues	275,577	265,326	(10,251)	-3.72%
Expenses	275,577	265,326	(10,251)	-3.72%
Net Cost	-	-	-	0.00%
TOTAL NET COST	\$ (85,794)	\$ 749,680	\$ 835,474	-973.81%

#### Significant Variances to Budget from FY 2022-23:

Social Services (non-General Fund):

- The Housing and Disability Advocacy Program (HDAP) revenue has been moved to the Operating Transfers In the budget line item to categorize the transfer appropriately.
- Salary and benefits decreased \$100,746 due to a 22/23 error in offset budgeting in non-workforce accounts, thereby creating an overbudget situation.
- Contract Services has increased \$330,000 (103%) due to a Family First Prevention Service Block Grant.
- Professional & Specialized Services decreased by \$103,778 (39%). Mono County Behavioral Health and Mono County Probation Family Urgent Response System (FURS) funds have been transferred to the Transfer Out account and the Mono County Behavior Health Family First Prevention Services Act (FFPSA) Part IV funding.
- Special Department Expenses decreased by \$71,232 (29%) because Project Room Key funding was not renewed for the 23/24 Fiscal Year.
- Adult Protective Services has a reduction of \$42,768 (29%) due to a reduction of grant funding for the Home Safe program.
- Operating Transfers Out has increased by \$146,536 (293%) because some Professional and Specialized Services have been moved to this account to categorize the expenditure appropriately.

Social Services Senior Services (non-General Fund):

- Eastern Sierra Area Aging Agency Contract revenue is based on an allocation received from Inyo County. It has been reduced by \$94,861 (41%) due to specific grants ending June 30, 2023, and will no longer be included in the budget.
- Operating Transfers In has been reduced by \$105,277 (33%) due to the Home and Community Based Services Senior Nutrition Infrastructure (HCBS-NI) grant expiration. The HCBS-NI grant was used for the Antelope Valley Senior Center kitchen upgrades and an expenditure offset is recognized in the Special Dept account.
- Special Dept expenses decreased by \$105,227 (96%) due to the Home and Community Based Services Senior Nutrition Infrastructure (HCBS-NI) grant expiration. The HCBS-NI grant was used for the Antelope Valley Senior Center kitchen upgrades.

Social Services Public Guardian (non-General Fund):

- Operating Transfers In is increasing by \$19,464 (22%) due to Public Guardian having additional responsibilities, thereby increasing the General Fund Contribution amount to balance the Public Guardian budget.
- Membership fees are increasing by \$1,575 (111%) due to an increase in the number of County staff who are members of the California Association of Public Administrators, Public Guardians, and Public Conservators and an increase in the Very Small County Membership Fee.

• Contract Services are decreasing by \$2,467 (12%) based on a reduction of billable hours with S. Hughes Consulting for consulting and technical services in support of the county Public Guardian and Public Administrators Office.

Social Services Administrative Advances (non-General Fund):

- Federal advances decreased by \$355,245 (23%). These revenues are based on an average of prior years' trending lower.
- State advances decreased by \$137,425 (5%). These revenues are based on an average of prior years' trending lower.

Social Services Workforce Investment Act (WIA) (non-General Fund):

- Salaries and benefits are increasing by \$12,000 (40%) due to a projected increase in staff time spent in the program.
- Professional and Specialized services have decreased by \$11,000 (60%) due to an anticipated reduction of Newsletter services provided by Mammoth Lakes Creative.
- Special Department expenses have increased by \$8,307 (21%) due to an anticipated increase in On-The-Job Training reimbursement.
- A-87 Indirect Cost expense has increased by \$1,661 (251%) and is a projection based on prior years.

Public Health (non-General Fund):

- State Home Visiting revenue has increased \$321,591 in order to house a new Maternal Child Adolescent Health Home Visiting Program Grant.
- State Misc. Grants revenue has increased \$393,459 in order to house new grants. This line item contains the Future of Public Health grant, the California Equitable Recovery Initiative grant, the California Strengthening Public Health Initiative grant, and the Disease Intervention Specialist grant.
- State Foster Care revenue has decreased by \$9,990 (50%) due to reduced foster care services needed. Allocations for 23/24 have not yet been released.
- State Immunization Grant revenue has decreased by \$225,666 (43%) due to COVID-specific funding sources that have been utilized and are diminishing.
- Federal CARES Act revenue has decreased by \$772,072 (43%) due to COVID-specific funding sources that have been utilized and are diminishing. This line item contains the Workforce Development grant, The Workforce Development School Immunization Champions grant, Epidemiology and Laboratory Capacity Enhancing Detection grant, and the Epidemiology and Laboratory Capacity Expansion grant.
- Federal Women, Infants, and Children revenue have decreased by \$23,075 (7%) due to a 23/24 projection of lowered expenditures.
- California Children's Services Administration revenue has decreased by \$98,826 (41%) due to reduced state funding. The budget estimate is based on the 22/23 allocation and 23/24 projection, as the 23/24 allocation has not yet been released.

- Operating Transfers In has increased by \$15,976 (12%) and is the offset to the General Administrative Public Health staff costs in the Environmental Health, Bioterrorism, and Public Health Education funds. This budget line item also includes a transfer from the Social Services fund to cover unfunded California Children's Services costs.
- Salaries and benefits decreased by \$103,297 (5%) due to personnel changes, including funding certain positions less than 100% due to COVID-funding limitations/changes.
- Medical/Dental & Lab Supplies are increasing by \$6,780 (123%) due to increased grant-funded expenditures through the Maternal, Child, and Adolescent Health (MCAH) program, Women, Infants, and Children (WIC) program, and Local Oral Health Program (LOHP), as well as an increase in travel clinic supplies (travel-related vaccines).
- Office Expense is decreasing by \$23,034 (58%) to better align with year-to-date actuals and 23/24 projections.
- Contract Services is increasing by \$303,217 (1685%) to account for the new Maternal Child Adolescent Health Home Visiting Program Grant contract, not to exceed \$300,000, with Mono County First 5 to perform the grant-related scope of services.
- Travel and Training is decreasing by \$87,846 (69%) to better align with year-to-date actuals and 23/24 projections.
- Operating Transfers Out are increasing by \$87,461 (13%) due to the anticipated additional amount needed to cover fund deficits in the Environmental Health, Bioterrorism, and Public Health Education funds.

#### Public Health Bio-Terrorism (non-General Fund):

- Salaries and benefits show a decrease of \$21,810 (10%) due to Public Health general administrative salaries and benefits being budgeted in Operating Transfers Out instead of a direct salary-benefit to salary-benefit transfer (due to Workforce).
- Contract Services are increasing by \$10,000 (1065%) to account for an anticipated consulting contract funded through the Public Health Emergency Preparedness program.
- Operating Transfers Out is increasing by \$5,679 (29%) due to an anticipated increase in general administration services from Public Health funded staff.

#### Environmental Health (non-General Fund):

Operating Transfers Out are increasing by \$7,729 (11%) due to an anticipated increase in general administration services from Public Health funded staff.

#### FY 2022-23 Department Accomplishments (July 1, 2022-June 30, 2023)

#### Social Services Department Accomplishments

 Approximately 1 out of every 3 Mono County residents received aid from one or more of Social Service's public assistance programs at some point during the year. The Department assisted 1,169 individuals in supplementing their diets through CalFresh benefits. Helped over 4,485 individuals receive healthcare through **Medi-Cal benefits**, 1,433 of whom were children under 18.

- Received and evaluated 197 allegations of **child abuse and neglect**, a 37% increase over last fiscal year. Responded timely 98% of the time (statewide goal is 90%).
- Fielded approximately 60 allegations of elder/dependent adult abuse and neglect, a 58% increase over last fiscal year. Responded timely for 100% of all reports that met criteria to investigate. Complied 100% with required face-to-face contacts with Adult Protectives Services clients.
- Achieved a 100% percent state compliance rate for conducting timely reassessment of **In-Home Supportive Services** (IHSS) clients, with a #1 ranking in the State.
- Provided over 14,000 **meals to seniors** throughout the county, mostly through home delivery.
- The Department set a goal to improve safety for approximately 10-20 vulnerable seniors through the Home Safe Program, a state-funded program which allocates \$250,000 to Mono County to provide direct housing supports to elders involved with Adult Protective Services. During the fiscal year, 18 individuals were served by the Home Safe program. Home Safe funds were used to: purchase groceries/food for 6 individuals; provide 52 weeks of caregiver services for Home Safe participants; pay past-due and current utility bills for 9 Home Safe households (including trash removal, trash fees, electricity, propane, phone, firewood, and stove pellets); pay for long and short-term motel stays for 5 individuals in need of permanent housing; provide rental assistance to an individual to maintain housing for 12 months in duration.
- Provided direct housing supports to families involved in the child welfare system through the Bringing Families Home program, a state-funded program which allocates \$250,000 to Mono County. Eight families participated in the Bringing Families Home program. The Program funded 28 months of rent for participant families at risk of homelessness; purchased furniture to make the home suitable for a child for 3 participating families; paid the security deposit for 4 families, allowing them to secure stable housing; and paid for long-term motel stays for 2 families in need of permanent housing.
- Housing and Disability Advocacy Program (HDAP) This Program was established in 2016 to assist
  people experiencing or at risk of homelessness who are likely eligible for disability benefits by
  providing advocacy for disability benefits as well as housing supports. The Department provided
  disability benefits advocacy, intensive case management in coordination with Behavioral Health,
  and a variety of housing assistance for 3 HDAP Clients in FY 2022-2023 decreasing the likelihood
  of homelessness for these individuals.
- Family First Prevention Services Act (FFPSA) is federal legislation that will allow Child Welfare and Probation to draw down Title IVE foster care dollars for prevention (rather than out-of-home placement) to reduce the risk of children being placed into foster care. Mono County opted into a one-time Block Grant (\$375,000) which was made available to counties to prepare

for implementation of FFPSA. These funds were allocated to a variety of prevention interventions including a contract with Wild Iris to provide Supervised Visitation to high-risk families; staffing to maintain a Children's Well-Being "Dashboard" in Mono County; and Mental Health evaluations for parents involved in the Probation system. Data/outcomes on these expenses will be available at the end of FY 2023-24. Mono County DSS is working on a Comprehensive Prevention Plan (required for future drawdown of Title IVE dollars for prevention) with partners at Behavioral Health, Probation, and the Child Abuse Prevention Council.

• Implemented a Rural County Emergency Response (ER) Stipend for 4 Social Workers and 2 Supervisors responsible for investigating reports of suspected child abuse. The stipend is a strategy to recognize the unique demands of rural Social Worker staff who are expected to acquire a wider breadth of expertise, such as ER investigation, than their counterparts in more urban communities where staff specialize in specific areas of practice. The stipend is intended to promote job retention and incentivize future recruitment of rural social workers to Mono County.

This salary stipend has resulted in Mono County Social Worker (SW)'s being recognized for the extra duties they assume in rural areas. The stipend has improved the Department's recruitment capacity by enhancing SW salaries at a time when there is a severe shortage of child welfare SW's in California and making Mono's salaries more comparable and competitive with neighboring counties. The Department experienced two SW vacancies during this FY and the Department was able to fill these positions quickly.

Outcome measures for the Emergency Response enhancement funds have been met and/or ontarget to be met: All child welfare SW staff are trained to facilitate Child and Family Team Meetings and implement Safety Organized Practices (SOP) techniques during Emergency Response. Half of the child welfare staff are trained to conduct Child Forensic Interviews, with the goal being that all child welfare staff receive this specialized training.

- Established the consolidated **Public Administrator/Public Guardian/Conservator Office** in the Department of Social Services. The Public Guardian/Conservator provides mandated conservatorship and estate administration services as specified under state law. The Public Administrator manages the disposition of deceased estates for persons without a will at the time of death and without an appropriate/willing person to act as an administrator.
- Tri-Valley Senior Services: Enhanced the quality of life for seniors in the Tri-Valley area by
  expanding and reclassifying the job of the Senior Services staff to allow for more hours to
  supports to identify and meet the social needs of seniors, which had a positive impact on
  mental health and isolation prevention for seniors. Increased in-home meal delivery from 2 to 3
  days for vulnerable seniors in the Tri-Valley, provided increased transportation to and from
  medical appointments and other activities of daily living.

During this fiscal year, the Aide started-up a monthly Bingo night at the Chalfant Community

Center which has been a large success with anywhere from 10-25 community members (mostly seniors) participating. This has also become a time for community partners to join and share resources with seniors related to community services, including Mono County nurses to screen seniors for health issues, offer vaccinations, and provide important health outreach (oral health and tobacco cessation included). Lastly, the Aide identified seniors who are eligible for the Access to Technology grant resources such as Grandpads and/or need help navigating technology.

- Antelope Valley Senior Services: Staff implemented the Access to Technology Grant which serves to reduce isolation through the use of technology. Deployed 6 GrandPad units to seniors from the Walker area and 2 units to seniors in the Chalfant area. Instructed seniors on how to utilize applications on the GrandPad units, plus ensured units were set up in alignment with their intended use scenario. Staff also continued to partner with Public Health nurses and staff to provide seniors with monthly screenings, information, and connections to services related to medical needs.
- Made progress towards completion of a comprehensive Community Self-Assessment (CSA),
  required every 5 years under the California Child and Family Services Review (C-CFSR) process,
  which assessed the effectiveness of Mono County's array of child welfare services by looking at
  data, getting input from stakeholders, including current and former clients, and getting input
  from peer counties through case reviews. The CSA will inform the development of system
  improvement plan goals for the 2023-2028 C-CFSR cycle.
- The federal government lifted the Continuous Coverage Requirement for Medi-Cal. The requirement for all Medi-Cal Beneficiaries to complete Medi-Cal Renewals resumed effective April 1, 2023. The department began sending out Renewal Packets to Beneficiaries on April 13, 2023. Eligibility Specialists and Integrated Case Workers began processing Medi-Cal Renewals on 6/1/23 and initiated discontinuances effective 7/1/2023. Department staff processed 147 Medi-Cal Renewals during the month of 6/2023.
- The California CalWORKS Outcomes and Accountability Review (Cal-OAR) Continuous Quality Improvement Project was implemented successfully. The Department conducted stakeholder engagement, client satisfaction surveys, and completed the Cal-OAR County Self-Assessment Draft. The assessment included a full analysis of Performance Measures of the CalWORKS and Employment Services Programs offered by the Department. The result of the analysis provides a baseline for goals for improvement during the Cal-OAR System Improvement Plan. The Department established partnerships with Modoc and San Benito Counties for the Peer Review requirement of the Cal-OAR process.
- As part of the Presidential Declaration of Major Disaster with Individual Assistance, the
  department administered the Disaster CalFresh Program in Mono County in 2023. The
  department processed Disaster CalFresh and issued \$2,618 in federal benefits for Mono County
  residents.

- Workforce Innovation and Opportunity Act (WIOA) The department successfully enrolled 3 individuals and signed contracts with 2 employers in the WIOA On The Job (OTJ) program in 2022-2023. The department issued OTJ payments totaling \$6,000, and provided case management and training, building skills and increasing employability for participants.
- Implemented a Tri-County VOAD coalition for Mono, Inyo, and Alpine Counties. VOAD is a partnership with local and statewide non-profit agencies and organizations that share knowledge and resources throughout a disaster cycle (preparation, response, and recovery) to support government and emergency operations in the event of a disaster. The following milestones were met: held planning meetings and a formal Kick-Off meeting for the Eastern Sierra VOAD in June 2022; approved Eastern Sierra VOAD By-laws and Mission Statement; developed a quarterly meeting schedule; voted in an Executive Chair, Vice Chair and Secretary; and membership chose what potential sub-committees are to be established (feeding, mass care, emotional/spiritual care).

#### **Public Health Department Accomplishments**

#### Clinic Services:

- Vaccines and screening services including sexual health screening, pregnancy testing, covid testing, and Tb assessments were provided at the Mammoth Lakes Public Health Office. Three new staff were trained to be able to provide a full range of services so that services were provided Monday through Friday including during lunchtimes.
- Services were provided in Bridgeport every Thursday. On Tuesdays, vaccine and testing was provided in other areas of the county including Walker/Coleville, Lee Vining, June Lake, Crowley Lake, Benton and Chalfant on a rotating basis through much of the year until the demand for vaccines and testing decreased in March.

#### **Covid Related Services:**

- The Covid team mobilized in Mammoth and throughout the county to provide updated information, vaccines, and testing along with the provision of home tests, masks and other PPE both to individuals and businesses. Just under 1,000 Covid vaccines were given in FY22-23.
- As treatments became available, Mono County in collaboration with the state implemented a test-to-treat program to make treatment more accessible to rural residents.
- A wastewater treatment surveillance program was also initiated to monitor for SARS-CoV-2 as well as other infectious diseases three times a week and to monitor trends in disease.

#### Immunizations- Vaccine Preventable Disease:

- Influenza vaccine was provided throughout the county with over 1,300 vaccines given in FY 2022-23.
- Vaccines for Children and Adults were provided with 162 VFC vaccines given; an

- increase from 133 last year. Vaccines for adults without insurance were provided to 43 individuals.
- A worldwide outbreak of Monkey Pox occurred in the last year. Mono County received vaccine and was provided it to 9 individuals.
- A *Shots for Schools* grant to assess for students who have missed required and recommended vaccines over the last few years has been used to identify and inform hundreds of students/families of needed vaccines.

#### Substance Use Prevention and Treatment:

 Approximately 355 clients received substance use related resources related to Narcan, tobacco cessation, harm reduction education and information on local harm reduction/substance use services through the Eastern Sierra Substance Use project in collaboration with Behavioral Health.

#### Oral Health:

- Oral Health Assemblies were presented at the Antelope Valley, Lee Vining, and Edna Beaman Elementary Schools reminding students of the importance of caring for their teeth. Each child in these schools as well as Bridgeport and Mammoth Elem received an Oral Health Kit, lunch bag and water bottle. Approximately 1,000 kits were provided.
- Information and approximately 200 Oral Health kits were provided at the Kindergarten Round Ups throughout the county, and dental assessments in collaboration with Mammoth Hospital were provided to 25 students in Mammoth.
- A bilingual story hour on the importance of taking care of teeth was provided at the library with about 25 kits given to preschoolers and more kits provided for a resource library for families coming to the library.
- An Oral Health Billboard, Transit Bus board, regular social media and radio spots were used to remind residents about taking care of their teeth.

#### **Emergency Preparation and Response:**

- The Access and Functional Needs Registry was promoted, updated and utilized to check on residents with special needs during winter storms.
- Department staff participated in implementation and extensive promotion of the Zone Haven program, designed to quickly notify residents within a defined zone or area in the county of any alerts or emergencies. Staff also participated in promotion of the ReadyMono website which provided valuable information for resources and recovery especially through the storms of this past season.
- A Neighborfest Program was initiated to increase resilience, relationships, and emergency response readiness within neighborhoods.
- Increased collaboration and strengthened relationships with local/regional/state Office of Emergency Management and other EMS partners.

#### **Environmental Health:**

- Successfully updated and implemented a Certified Unified Program Agencies (CUPA)
   Area Plan. This Area Plan is a requirement of CalEPA and the California Office of
   Emergency Services.
- Effectively worked with a variety of internal and external partners to implement an updated fee schedule for Environmental Health services.

#### **Public Health Equity:**

- Increased knowledge of equity principles and the use of equity tools through trainings
  for county and health department staff: Hispanic/Latinx Heritage Month, Disability
  Awareness Panel Discussion, 2SLGBTQIA+ Language, The Impact of Intergenerational
  Trauma on the Two-Spirit & Native LGBTQ+ Community, GARE Racial Equity Toolkit in
  Program Planning.
- Completed county-wide racial equity survey, providing baseline equity measurements, and highlighting areas for improvement.
- Increased partnerships with historically marginalized populations and community-based organizations (Wild Iris, Eastern Sierra Pride, and 2SLGBTQIA+).

#### FY 2023-24 Health and Human Services Goals (July 1, 2023-June 30, 2024)

- 1. Establish new 5-year Goals for the 2023-2028 Child Welfare System Improvement Plan and begin implementation.
- 2. Complete the Family First Prevention Services Act (FFPSA) Comprehensive Prevention Plan in collaboration with Community System of Care partners.
- 3. With the consolidation of Social Services and Public Health into the Department of Health and Human Services, establish a coordinated outreach and prevention plan to target and prioritize health/wellness messaging and programming, in partnership with Behavioral Health.
- 4. Access to Technology Grant Following the initial roll-out of this initiative in the most isolated areas of Mono county (Walker/Coleville and Tri-Valley areas), work with Behavioral Health and other partners to identify at least 5-10 seniors in the Mammoth Lakes region to provide one-on-one technology support to reduce isolation. Identify communities of seniors that would benefit from group and individual sessions to address common themes within technology (how to use my device/phone/laptop; how to stay secure on the internet, and how to identify and avoid scams/phishing).
- 5. Complete Medi-Cal Continuous Coverage Requirement Renewals for all 4,000 Medi-Cal Beneficiaries in Mono County by completing an average of 177 Medi-Cal Renewals per month during FY 2023-24.

- 6. Issue a monthly community newsletter from the Eligibility Division with Medi-Cal program updates and post to our Mono County social media accounts. Receive updated contact information for MediCal recipients from the county Medical Navigator, Community Service Solutions (CSS). CSS conducts outreach and helps clients apply for MediCal. Coordinate with Managed Care Plans operating in Mono County and other stakeholders on a bi-weekly basis; obtain updated contact information for our recipients.
- 7. Continue progress in the 5-year cycle of the California CalWORKs Outcomes and Accountability Review (Cal-OAR) Continuous Quality Improvement (CQI) Program. Complete at least two Host Reviews and two Peer Reviews with Modoc County and San Benito County. Draft the System Improvement Plan (Cal-SIP) and Obtain Mono County Board of Supervisors Approval.
- 8. Workforce Innovation and Opportunity Act (WIOA). Expand the number of individual and employer participants, improve outreach efforts, collaborate with the Kern, Inyo, Mono Workforce Development Board to explore development of additional programs and opportunities.
- 9. Employment Services Complete step by step guidance for Integrated Case Workers to use in their engagement of Welfare to Work Participants. Develop and implement a Work Experience Program and the Expanded Subsidized Employment Program. Establish monthly Job Skills classes and creative Job Development opportunities.
- 10. Continue to recruit and grow the membership of the Eastern Sierra VOAD (Voluntary Organizations Active in Disasters); Establish Committees for like-minded agencies and establish resource list for services VOAD can offer (e.g., volunteers for feeding, mass care, emotional/spiritual care, etc.); plan and schedule trainings for VOAD committees.
- 11. Conduct a Community Health Needs Assessment with a special focus on underserved areas and vulnerable populations. Use the results to guide future fiscal and program efforts.
- 12. Improve Public Health clinical protocols, supervision, and training to develop a more comprehensive system of care for our community focusing on underserved populations.
- 13. Continue to collaborate with Behavioral Health on harm reduction/substance use interventions such as enhancing substance use data and developing strategies to reach isolated clients through community health outreach.
- 14. Work with stakeholders in unincorporated Mono County on creating smoke free multi-unit housing.
- 15. Explore enforcement barriers and opportunities related to passage of an ordinance creating smoke free multi-unit housing.
- 16. Implement a school-linked dental screening, referral, and sealant program in elementary schools within the county.

- 17. Continue to prevent and control vaccine preventable disease through the promotion and provision of vaccines for children and adults.
- 18. Improve client services by developing an in-house Public Health Electronic Health Record in coordination with the IT Department.
- 19. Implement and track use of equity toolkits by staff in program planning, and increase community engagement and input in program planning.
- 20. Participate in coordinated statewide efforts (beginning with training) with our county partners and others to work toward an intentional shift to a trauma-informed, anti-racist, anti-stigma, and implicit bias-aware culture in county California Work Opportunity and Responsibility to Kids (CalWORKs) and CalFresh programs. This effort is geared towards positive outcomes for child and family health and well-being.
- 21. Continue to improve and promote preparation and response of communities for emergencies through educating, monitoring vulnerable populations, increasing outreach, and collaboration and communication with our partners.

## Information Technology General Fund

General Fund NET

		FY 2022-2023 Adopted Budget	FY 2023-2024 Budget	Increase (Decrease)	% change
Information Technol	oav				
	Revenues	297,000	281,500	(15,500)	-5.22%
	Expenses	1,980,220	2,068,870	88,650	4.48%
	Net Cost	1,683,220	1,787,370	104,150	6.19%
IT Radio	1101 0031	1,000,220	1,707,370	101,130	0.1770
TI Radio	Revenues	19,100	20,100	1,000	5.24%
	Expenses	394,284	484,929	90,646	22.99%
	Net Cost	375,184	464,829	89,646	23.89%
	1101 0031	373,104	707,027	07,040	23.0770
				NET	
		FY 2022-2023	FY 2023-2024	Increase	
Non-General Fund	_	Adopted Budget	Budget	(Decrease)	% change
Tech Refresh ISF	•				
	Revenues	892,925	836,684	(56,241)	-6.30%
	Expenses	892,925	1,062,366	169,441	18.98%
	Net Cost	-	225,682	225,682	0.00%
TOTAL NET COST	-	\$ 2,058,403	\$ 2,477,881	\$ 419,478	20.38%
IOIAL NEI COSI		Ψ 2,000,400	ψ 2,477,001	ψ 417,470	20.3070

## Information Technology

#### Significant Variances to Budget from FY 2022-23:

Tech Refresh Information Technology:

- The Special Department Expense budget includes funding to create a Zoom Room in the Bridgeport Board of Supervisors closed session chamber.

  Information Technology Radio (General Fund):
- The telephone/communications budget is increasing to cover expenses for connection to Digital 395 for remote locations, including repeaters sites and the new CRIS radio system.
- Rents and leases are increasing to cover the costs of repeater sites previously budgeted in other budget units.

#### Update on FY 2022-23 Department Goals:

- Completed several projects that furthered the maturity of the County's information security, including retaining resources to assist with monitoring for and responding to incidents.
- Preparing for the implementation of the statewide CRIS radio system in Mono County
- Furthered staff capability through hiring, retention, training, and development
- Supported the implementation of new critical business systems in Probation, Clerk-Recorder, Behavioral Health, and Laserfiche as an enterprise record management system
- Completed the implementation of the Mono Lake Conference Room A/V in the Civic Center

#### Goals for FY 2023-24 focusing on Mono County Strategic Plan:

- Continue to enhance existing broadband access/affordability in Mono County by leveraging the Federal Funding Account grant and other grant opportunities.
- Further staff capability through hiring, retention, training, and development
- Complete the implementation of the statewide CRIS radio system in Mono County
- Implement door access controls on all main county buildings
- Support the implementation of new critical business systems in Clerk-Recorder, and Behavioral Health.

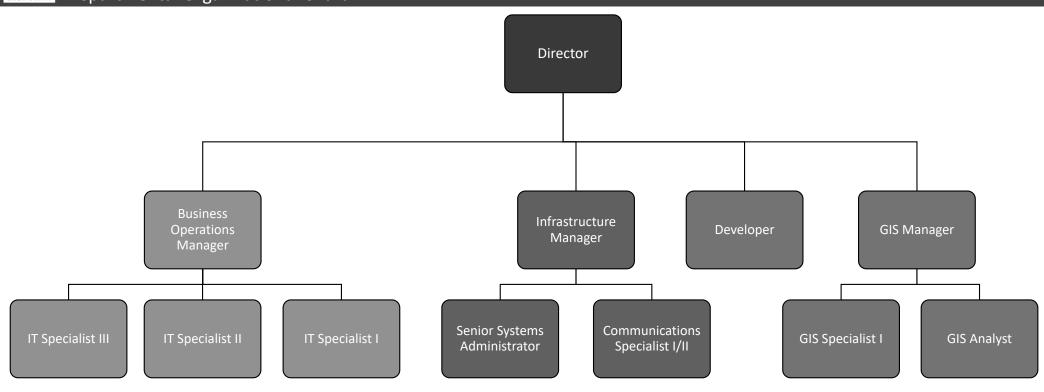
#### Workload data:

- Received and closed 2,664 support requests in FY 22/23.
- Onboarded 35 projects in FY 22/23.
- Life cycle replacement of approximately 80 end-user PCs and infrastructure devices in FY 22/23.
- Managed and maintained 539 PCs, and network/servers/storage devices.



## **INFORMATION TECHNOLOGY**

Departmental Organizational Chart



DIVISIONS Services Infrastructure Applications / GIS

## Non-Departmental General Fund

General Fund NET

		FY 2022-2023 Adopted Budget	FY 2023-2024 Budget	Increase (Decrease)	% change
Contributions and T	ransfers				
	Revenues	150,000	150,000		0%
	Expenses	2,936,000	2,0 <b>3</b> 6,458	(899,542)	-30.64%
	Net Cost	2,786,000	1,8 <b>8</b> 6,458	(899,542)	-30.64%
General Revenues					
	Revenues	36,013,292	39,218,691	(3,205,399)	-8.90%
	Expenses	-	-	-	0.00%
	Net Cost	(36,013,292)	(39,218,691)	3,205,399	-8.90%
General Fund Contin	ngency				
	Revenues	-	-		0.00%
	Expenses	(463,660)	(801,807)	338,147	-72.93%
	Net Cost	(463,660)	(801,807)	338,147	-72.93%
Court MOE					
	Revenues	-	-		0.00%
	Expenses	(728,880)	(618,880)	(110,000)	15.09%
	Not Coot	(700,000)	(/10 000)	(110 000)	15.09%
	Net Cost	(728,880)	(618,880)	(110,000)	13.09%
	ivet Cost	(728,880)	(618,880)	(110,000) <b>NE</b> T	13.09%
Non-General Fund		(728,880)  FY 2022-2023  Adopted Budget	(618,880) FY 2023-2024 Budget	, ,	% change
		FY 2022-2023	FY 2023-2024	NET Increase	
Non-General Fund Economic Stabilizat		FY 2022-2023 Adopted Budget	FY 2023-2024	NET Increase (Decrease)	
	ion	FY 2022-2023	FY 2023-2024	NET Increase	% change
	i <b>on</b> Revenues	FY 2022-2023 Adopted Budget	FY 2023-2024	NET Increase (Decrease)	% change -100.00%
Economic Stabilizat	ion Revenues Expenses	FY 2022-2023 Adopted Budget 500,000	FY 2023-2024	NET Increase (Decrease)  (500,000)	% change -100.00% 0.00%
	ion Revenues Expenses Net Cost	FY 2022-2023 Adopted Budget  500,000 - (500,000)	FY 2023-2024 Budget - -	NET Increase (Decrease)  (500,000)  - 500,000	% change -100.00% 0.00% -100.00%
Economic Stabilizat	ion Revenues Expenses Net Cost Revenues	FY 2022-2023 Adopted Budget  500,000 (500,000)	FY 2023-2024 Budget	NET Increase (Decrease)  (500,000)  500,000	% change -100.00% 0.00% -100.00%
Economic Stabilizat	ion Revenues Expenses Net Cost Revenues Expenses	FY 2022-2023 Adopted Budget  500,000 (500,000)  2,139,748 1,895,644	FY 2023-2024 Budget  2,018,052 1,781,738	NET Increase (Decrease)  (500,000)  500,000  (121,696) (113,906)	% change -100.00% 0.00% -100.00% -5.69% -6.01%
Economic Stabilizat	ion Revenues Expenses Net Cost Revenues	FY 2022-2023 Adopted Budget  500,000 (500,000)	FY 2023-2024 Budget	NET Increase (Decrease)  (500,000)  500,000	% change -100.00% 0.00% -100.00%
Economic Stabilizat	ion Revenues Expenses Net Cost  Revenues Expenses Net Cost	FY 2022-2023 Adopted Budget  500,000 (500,000)  2,139,748 1,895,644	FY 2023-2024 Budget  2,018,052 1,781,738	NET Increase (Decrease)  (500,000)  500,000  (121,696) (113,906)	% change  -100.00%
Economic Stabilizat  Debt Service Fund	ion Revenues Expenses Net Cost  Revenues Expenses Net Cost  Revenues	FY 2022-2023 Adopted Budget  500,000 (500,000)  2,139,748 1,895,644	FY 2023-2024 Budget  2,018,052 1,781,738	NET Increase (Decrease)  (500,000)  500,000  (121,696) (113,906)	% change  -100.00%
Economic Stabilizat  Debt Service Fund	ion Revenues Expenses Net Cost  Revenues Expenses Net Cost	FY 2022-2023 Adopted Budget  500,000 (500,000)  2,139,748 1,895,644	FY 2023-2024 Budget  2,018,052 1,781,738	NET Increase (Decrease)  (500,000)  500,000  (121,696) (113,906)	% change  -100.00%

## Non-Departmental

NET

Non-General Fund	FY 2022-2023 Adopted Budget	FY 2023-2024 Budget	Increase (Decrease)	% change
Disaster Assistance Fund				
Revenues	81,000	703,125	622,125	768.06%
Expense	s 93,702	500,000	406,298	433.60%
Net Cos	t 12,702	(203,125)	(215,827)	-1699.10%
Cannabis Tax Fund				
Revenues	61,900	40,400	(21,500)	-34.73%
Expense	s 2,500	3,000	500	20.00%
Net Cos	t (59,400)	(37,400)	22,000	-37.04%
TOTAL NET COST	\$ (32,825,554)	<u>\$ (36,388,385)</u>	\$ 2,391,673	-7.29%

# Probation General Fund

NET

	FY 2022-2023 Adopted Budget	FY 2023-2024 Budget	Increase (Decrease)	% change
Probation				
Revenues	375,123	448,962	73,839	19.68%
Expenses	1,740,118	2,147,802	407,683	23.43%
Net Cost	1,364,995	1,698,840	333,844	24.46%
Juvenile Probation				
Revenues	11,000	22,500	11,500	104.55%
Expenses	11,000	20,000	9,000	81.82%
Net Cost	-	(2,500)	(2,500)	0.00%
			NET	
	FY 2022-2023	FY 2023-2024	Increase	
Non-General Fund	Adopted Budget	Budget	(Decrease)	% change
Probation CCP 2011	077.700	4 040 405	07.700	0.7/0/
Revenues	976,722	1,013,405	36,683	3.76%
Expenses	733,424	860,471	127,047	17.32%
Net Cost	(243,298)	(152,934)	90,364	-37.14%
Probation YOBG 2011				
Revenues	137,229	119,616	(17,613)	-12.83%
Expenses	129,000	138,208	9,208	7.14%
Net Cost	(8,229)	18,592	26,820	-325.93%
Probation SB 678 2011				
Revenues	227,576	257,466	29,890	13.13%
Expenses	307,130	325,228	18,098	5.89%
Net Cost	79,554	67,762	(11,792)	-14.82%
Probation JJCPA 2011				
Revenues	63,199	67,016	3,817	6.04%
Expenses	48,012	67,016	19,004	39.58%
Net Cost	(15,187)	(0)	15,187	-100.00%
Probation PRCS 2011				
Revenues	10,250	10,250	-	0.00%
Expenses	10,250	10,250	-	0.00%
Net Cost	-	-	-	0.00%
Probation BSCC 2011				
Revenues	100,000	100,000	-	0.00%
Expenses	100,000	100,000	-	0.00%
Net Cost	-	-	-	0.00%

NET

	FY 2022-2023	FY 2023-2024	Increase	0/ 1
Non-General Fund	Adopted Budget	Budget	(Decrease)	% change
Probation Juvenile Activities	40.00=	40.750	070	
Revenues	18,887	19,759	872	4.62%
Expenses	18,887	19,759	872	4.62%
Net Cost	-	(0)	(0)	0.00%
Drug Court Grant				
Revenues	62,500	-	(62,500)	-100.00%
Expenses	62,500	-	(62,500)	-100.00%
Net Cost	-	-	-	0.00%
Local Innovation 2011 Realignm	ent			
Revenues	6,144	1,000	(5,144)	-83.72%
Expenses	50,000	50,000	-	0.00%
Net Cost	43,856	49,000	5,144	11.73%
Public Health and Safety Grant (	Prop 64)			
Revenues	296,908	302,482	5,574	1.88%
Expenses	296,908	302,482	5,574	1.88%
Net Cost	-	-	-	0.00%
Pretrial Release Program				
Revenues	329,601	253,759	(75,842)	-23.01%
Expenses	329,601	253,759	(75,842)	-23.01%
Net Cost	0	<del>-</del>	-	0.00%
SB 823 Juv Justice Realign Bloc	k Grant			
Revenues	250,000	250,000	-	0.00%
Expenses	-	1,250	1,250	0.00%
Net Cost	(250,000)	(248,750)	1,250	-0.50%
TOTAL NET COST	\$ 971,692	\$ 1,430,009	\$ 458,317	47.17%

## **Probation**

#### Significant Variances to Budget from FY 2022-23:

#### Probation (General Fund):

- Salaries and Benefits are increasing by \$361,283 (25.7%) due to including full funding for all allocated positions for FY 2023-24, including filling two vacant positions under hard-to-fill authorization.
- Vehicle Fuel is increasing by \$5,000 (33%) due to more training being held in person in 2023-24, increase
  cost of fuel, 14 cents per gallon added for fuel system surcharge, and filling two vacant allocated position
  will increase travel for core training.
- Motor Pool is increasing by \$56,802 (98%). Of which \$36,400.00 is from the new annual contribution fee
  The additional increase is for more travel for in-person training and in-person home contacts with
  probationer's post-pandemic.

#### Juvenile Probation (General Fund):

- Title IV-E Revenues are decreasing by \$3,500 (58%) due to currently having no Juveniles in placement.
- Youthful Offender Block Grant (YOBG) Transfer In is increasing by \$15,000 (300%) due to reduced Title IV E revenues and increased food, fuel, and motor pool expenses.
- Food Expenses are increasing by \$1,300 (108%) due to the increased cost of bottled water and increased usage at both offices.
- Vehicle Fuel is increasing by \$2,700 (56%) due to more in-person training in 2023-24. The increased cost of fuel, .14 cents per gallon added for fuel system surcharge, and filling one vacant allocated position (Juvenile Officer/School Resource Officer) will increase travel for core training.
- Motor Pool is increasing by \$5,000 (100%). The additional increase is for more travel for in-person training and filling vacant allocated Juvenile Officer/School Resource Officer.

#### Probation Community Corrections Partnership (CCP) (non-General Fund):

- Base revenues are increasing by \$80,540 (8.7%). The increase is due to growth in sales tax revenues to the State.
- Operating Transfer Out is increasing by \$100,000 (400%). CCP Executive Committee approved assisting with bond debt service for the replacement jail project.

#### Probation Youthful Offenders Block Grant (YOBG) (non-General Fund):

- Revenues are decreasing by \$17,613 (13%). This is partly due to FY 2022-2023 estimated revenues being too optimistic and anticipating higher sales tax revenues allocated to YOBG. The amount of estimated growth is lower than in recent years.
- Technology/Software is increasing by \$8,708 (435%) for the Juvenile portion of the case management system annual fee.
- Professional and Specialized Services is increasing by \$5,000 (67%) to provide counseling services to Juveniles.

- Special Department Expense is decreasing by \$7,500 (25%) due to reducing the funds budgeted for Community Work Service Program for Juveniles.
- Operating Transfers Out is increasing by \$3,000(18%) to offset reduced revenues in Title IV-E for Juvenile Probation General Fund.

#### Probation SB678 (non-General Fund):

- Revenues are increasing by \$29,890 (13%). AB 200 (2022) extends the statutory formula freeze through 2023-24. Funding is consistent with FY 2021-22.
- Technology/Software is increasing by \$29,025 (100%). This expense is a portion of our case management system annual fee. Last year it was fully paid by the pretrial program.
- Professional and Specialized Services is decreasing by \$10,000 (20%). FY 2022-2023included costs for a file scanning contract that was completed.
- Special Department Expense is increasing by \$7,500 (30%) for a community service program for probationers with community service terms and conditions. Examples of some projects include painting and landscaping the Bridgeport Probation Office and painting the Bridgeport Paramedic Station. Projects were started last summer and will be completed this summer.
- Operating Transfers Out decreased by \$28,000 (22%), as this amount was for a 1-time purchase of a vehicle in FY 2022-23.

Probation Juvenile Justice Crime Prevention Act (JJCPA) (non-General Fund):

Salaries and Benefits are increasing by \$6,530 (20%) to help offset costs for Juvenile Officers.

Special Department Expense is increasing by \$12,474 (81%) to fund Juvenile related expenditures typically budgeted in YOBG, freeing YOBG funds to transfer to the Juvenile Probation General fund.

Probation Drug Court Enhancement Grant (non-General Fund):

• Revenues and expenditures are not included in the FY 2023-24 budget, as the Drug Court Enhancement Grant ended December 31, 2022.

#### Probation SB129 Pretrial (non-General Fund):

- Revenue is decreasing based on multi-year one-time funding received in previous years.
- Salaries and Benefits are increasing by \$44,111 (28%) due to increased numbers of pretrial clients on supervision and increased time spent by our Behavioral Health Services Coordinator with mental health evaluations and therapy.
- Technology/Software expenses decreased by \$103,055 (88%). Pretrial revenues were budgeted to assist with purchasing our new case management system; the initial cost was paid entirely in FY 2022-2023. The amount budgeted for FY 2023-2024 is to assist with the annual software fees.

Probation Juvenile Justice Realignment Block Grant (SB 823) (non-General Fund):

Juvenile Justice Realignment Block Grant (DJJ Realignment): Purpose – to provide county-based custody, care, and supervision of youth who are realigned from the state Division of Juvenile Justice or who were otherwise eligible for commitment to the Division of Juvenile Justice before its closure. Allocation – 50% adjudications for "DJJ-eligible crimes"; 30% prior admissions to DJJ; 20% population ages 10-17; minimum \$250,000 base per county. Welfare and Institutions Code section 1990.

This year we do not anticipate needing to allocate funds for county-based custody, care, and supervision of youth committed to a juvenile long-term secure care facility. We will continue to build the fund balance for potential future commitments.

The Office of Youth and Community Restoration (OYCR) advised funds can be used for any purpose so as to assist youth from being committed to a secure care facility.

#### Update on FY 2022-23 Department Goals:

Enhance the Quality of Life for our Children by collaborating with justice partners and community members to ensure systems and programs are implemented to minimize the number of youth involved in the justice system by:

- Expanding the Proposition 64 Cohorts 2 and 3 Afterschool Program to north county Eastern Sierra Unified School District.
- Expanding behavioral Health Services through contracted counselors in north and south county.
- Continue-ing engagement with the community and schools to provide prevention services (e.g., Health and Safety Fair, Every 15 minutes, County Fair, Law Related Education, etc.).

#### Additional update on FY 2022-2023 Department Goals

- Migration and implementation of the new case management system is complete.
- Record retention and destruction project is complete.
- Continue to collaborate with justice partners to ensure youth receive early services and supportive care.
- Foundation building for transitional housing and community support program for FY2023-2024.
- To view additional goals and objectives, please see the Mono County Community Corrections Partnership Annual Plan.

#### Goals for FY 2023-24 focusing on Mono County Strategic Plan:

Probation Services will continue its focus on the 2022-23 Department Goal and Objectives.

Enhance the Quality of Life for our Children by collaborating with justice partners and community members to ensure systems and programs are implemented to minimize the number of youth involved in the justice system.

#### Workload data:

95% of pretrial defendants appeared for court

The pretrial caseload averages 30 defendants per month.

45 referrals were made to Behavioral Health.

225 appointments were made with the North American Mental Health Services (NAHMS).

#### Probation ensured that:

- 98% of clients on adult probation completed their probation without being convicted of new crimes.
- 100% of clients on Mandatory Supervision completed their supervision without being convicted of new crimes.
- 100% of clients on Post Release Community Supervision completed their supervision without being convicted of new crimes.

# Felony Presentence Investigation completed = 22

# Misdemeanor Sentencing Reports = 7

# Juvenile Dispositional Reports = 4

# field/home/office/phone (or any other type of interaction with probationer or persons being supervised such as pretrial) contacts = 403

# of batterers intervention meetings by our officers = 158

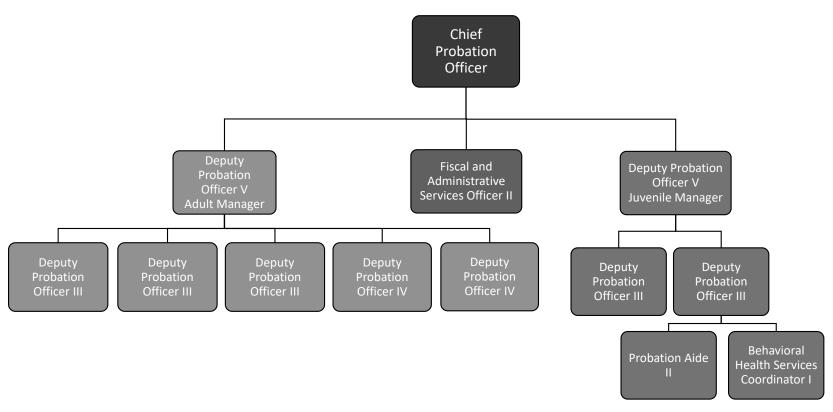
# of Pretrial Supervisions = 51

# of Juvenile Traffic Referrals = 34



## **Probation**

### **Departmental Organizational Chart**



DIVISIONS Adult Division Finance Juvenile Division

### Public Works General Fund

NET

	FY 2022-2023 Adopted Budget	FY 2023-2024 Budget	Increase (Decrease)	% change
Engineering				
Revenues	110,000	70,000	(40,000)	-36.36%
Expenses	1,056,277	1,134,018	77,741	7.36%
Net Cos	946,277	1,064,018	117,741	12.44%
Facilities				
Revenues	50,000	60,000	10,000	20.00%
Expenses	3,135,837	3,694,997	559,161	17.83%
Net Cost	3,085,837	3,634,997	549,161	17.80%
			NET	
	FY 2022-2023	FY 2023-2024	Increase	
Non-General Fund	Adopted Budget	Budget	(Decrease)	% change
Road				
Revenues	4,313,591	4,214,500	(99,091)	-2.30%
Expenses	4,638,028	5,102,380	464,353	10.01%
Net Cos	324,437	887,880	563,444	173.67%
Zones of Benefit				
Revenues	146,000	164,000	18,000	12.33%
Expenses	325,000	85,000	(240,000)	-73.85%
Net Cos	179,000	(79,000)	(258,000)	-144.13%
State & Federal Road Construc	tion			
Revenues	6,078,476	4,726,186	(1,352,290)	-22.25%
Expenses	6,891,000	4,400,000	(2,491,000)	-36.15%
Net Cos	812,524	(326,186)	(1,138,710)	-140.14%
Airport Enterprise				
Revenues	25,200	22,842	(2,358)	-9.36%
Expenses	39,899	90,471	50,572	126.75%
Net Cos	14,699	67,629	52,930	360.09%
Cemetery Enterprise Fund				
Revenues	5,300	6,200	900	16.98%
Expenses	22,200	25,000	2,800	12.61%
Net Cos	16,900	18,800	1,900	11.24%

### **Public Works**

NET

	FY 2022-2023	FY 2023-2024	Increase	
Non-General Fund	Adopted Budget	Budget	(Decrease)	% change
Campground Enterprise Fund				
Revenues	41,000	42,000	1,000	2.44%
Expenses	40,168	47,528	7,360	18.32%
Net Cost	(832)	5,528	6,360	-764.42%
	,	·	•	
Public Safety Power Shutoff				
Revenues	-	-	-	0.00%
Expenses	45,000	-	(45,000)	-100.00%
Net Cost	45,000	-	(45,000)	-100.00%
Solid Waste Enterprise Fund				
Revenues	1,625,713	2,222,400	596,687	36.70%
Expenses	3,181,743	3,176,717	(5,026)	-0.16%
Net Cost	1,556,030	954,317	(601,713)	-38.67%
Solid Waste Accelerated Landfil		450,000		0.000/
Revenues	150,000	150,000	150,000	0.00%
Expenses	- (1E0 000)	150,000	150,000	0.00%
Net Cost	(150,000)	-	150,000	-100.00%
Solid Waste Parcel Fees				
Revenues	825,000	825,000	-	0.00%
Expenses	825,000	825,000	-	0.00%
Net Cost	-	-	-	0.00%
Conway Ranch				
Revenues	67,300	40,453	(26,847)	-39.89%
Expenses	71,133	40,469	(30,664)	-43.11%
Net Cost	3,833	16	(3,817)	-99.59%
	,,,,,		(-1 /	
Fleet Services ISF				
Revenues	2,718,117	3,188,357	470,240	17.30%
Expenses	4,294,729	4,312,760	18,031	0.42%
Net Cost	1,576,612	1,124,403	(452,209)	-28.68%
Eastern Sierra Sustainable Recr	eation			
Revenues	351,586	409,125	57,539	16.37%
Expenses	371,222	441,397	70,175	18.90%
Net Cost	19,636	32,272	12,636	64.35%

## **Public Works**

NET

Non-General Fund	FY 2022-2023 Adopted Budget			% change
Development Impact Fees				
Revenues	-	2,000	2,000	0.00%
Expenses	-	· -	· -	0.00%
Net Cost	-	2,000	2,000	0.00%
DIF - Mitigate Impact of Provate	Road Creation			
Revenues	-	-	-	0.00%
Expenses	-	-	-	0.00%
Net Cost	-	-	-	0.00%
CIP				
Revenues	301,602	917,000	605,398	200.73%
Expenses	332,002	1,092,000	749,998	225.90%
Net Cost	30,400	175,000	144,600	475.66%
CIP Criminal Justice Facility				
Revenues	25,000,000	-	(25,000,000)	-100.00%
Expenses	30,937,152	2,000,000	(28,937,152)	-93.54%
Net Cost	5,937,152	2,000,000	(3,937,152)	-66.31%
CIP Emergency Communication	s System			
Revenues	-	-	-	0.00%
Expenses	91,000	89,000	(2,000)	-2.20%
Net Cost	91,000	89,000	(2,000)	-2.20%
TOTAL NET COST	\$ 14,488,504	\$ 9,650,673	\$ (4,837,831)	-33.39%

## **Public Works**

#### Significant Variances to Budget from FY 2022-23:

#### • Facilities (General Fund):

- o Rental revenue is increasing due to more in-person events being scheduled.
- Travel and Training are increasing due to new staff and ensuring existing staff are trained in new systems and updated code requirements.
- Consulting Services are increasing as Engineering does not have time to work on Facilities projects.
   Additionally, the impact of the winter storms on facilities increases the demand.
- o Equipment maintenance and repairs are increasing in order to be able to maintain aging.
- o Increase in IT costs to provide all employees capacity to do their own timecard entry.

#### • Engineering and State and Federal

- Prop 1B revenue reflects projects planned for FY 2023-24.
- o STIP funding revenue reflects project worked planned for FY 23-24.

#### • Road Fund (non-General Fund):

- o Contract Services are being increased for mechanical work. Newer machines and vehicles often need proprietary repairs, and extreme use causes need for more maintenance.
- o Interfund revenue is decreasing, as the revenue (and corresponding expenditures) associated with fuel for the Motor Pool is now included in the Motor Pool budget.
- o Capital Equipment purchases are part of the Board discussion around the use of one-time funds and are not yet included in the departmental budget.
- o Increase of one-time funds for \$250,000 from Fund 194 Local Assistance for Storm Repairs.
- Increase in IT costs to provide all employees capacity to do their own timecard entry.

#### Fleet (non-General Fund)

- o One-time funds for Ambulance replacement from Fund 194 Local Assistance.
- Increase in IT costs to provide all employees capacity to do their own timecard entry.

#### • Airport Enterprise Fund:

- State and Federal Revenues are projected to decrease due to no state or federal projects scheduled.
- Revenues are scheduled to decrease due to inoperable airport fuel systems.
- Building/Land Maintenance and Repair is increasing due to the need to repair large cracks at the Lee Vining Airport.

#### • Solid Waste Enterprise Fund:

- o Tipping fees (revenues) are increasing by \$400,000 (40%) due to new tipping fee rates and slightly more tonnage than projected the previous year.
- Miscellaneous revenue is decreasing by approximately \$50,000 (91%) as our metal stockpiles are not worth as much on the commodities market.
- Uniforms and safety gear is increasing by \$4,000 (80%) so that all staff can be appropriately equipped with personal protective equipment, which includes specially designed items for landfill workers.
- Equipment maintenance and repairs are increasing by \$15,000 (21%) due to an aging heavy equipment fleet getting heavy usage.
- Contract Services are increasing by \$66,000 (19%) due to new contracts providing comprehensive solid waste services and including annual adjustments in line with the Consumer Price Index and Producer Price Index.
- Professional and specialized services are decreasing by \$53,000 (26%) due to less need for consultant assistance with reports and documents in the coming year. This budget amount is more consistent with the FY 2020-21 budget.
- Special Department Expenses are decreasing by \$245,538 (67%) as efforts are being made to reduce expenses and spread the development of Pumice Valley over several years instead of all at once.
- Operating transfers out are decreasing by \$30,000 (100%) due to landfill closure funds being moved through a separate account.

#### Solid Waste Special Revenue Fund:

- Landfill closure costs are decreasing by \$50,000 (100%) as the funds will be re-directed to Pumice Valley Landfill development.
- Operating transfer out is decreasing by \$500,000 (100%) due to funds being utilized in operations rather than set aside for accelerated closure.

#### • Solid Waste Accelerated Landfill Closure Fund (non-General Fund):

 Operating transfer out is decreasing by \$150,000 (100%) as those funds will be directed to Landfill development and operations at Pumice Valley Landfill.

#### Motor Pool:

- Salaries and benefits are increasing by \$19,274 (6%) due to regular promotions and salary adjustments.
- Equipment maintenance and repairs are increasing by \$34,000 (14%) due to an aging fleet with increased maintenance demands and supply costs.
- Capital equipment is decreasing by \$120,000 (70%) as capital equipment needs have mainly been addressed in the previous fiscal year.

#### Conway Ranch (Public Works) (non-General Fund):

- Contract services are increasing by \$31,500 (61%) as these expenses are directly related to onetime project expenses related to grant funding.
- Other government agency revenue is decreasing by \$50,000 (100%) as this was one-time grant revenue acquired the previous year.
- Operating transfer in is increasing by \$22,953 (60%) due to the cattle grazing contract revenue rising with additional animal unit months as previously authorized.

#### CIP

- Prop 68 revenue and expenses to reflect the projects planned for FY 2023-24, amount of approximately \$400,000.
- Courthouse fund revenue and expenses to reflect restoration and paint at Courthouse amount of approximately \$375,000.
- o Clean California Funds revenue and expenses to reflect construction of approximately \$307,000.

#### Sustainable Outdoors and Recreation

- o Increase in purchasing for Personal Protective Equipment to meet OSHA guidelines.
- o Variation in part time crew costs due to late start after winter.
- o Increase in contract work due to winter damage.

#### FY 2023-24 Department Goals:

#### Roads

- Develop better operations to provide better snow removal service, including strategies to deal with Highway Closures.
- Develop strategies for faster equipment repairs including coordination with Town of Mammoth Lakes on parts availability.
- o Work with Engineering to develop more permanent repairs on areas that wash out frequently.

#### Facilities

- Acquire system in Facilities to track and monitor work orders. Develop the Facilities department to include predictive analysis of potential failures on long lead items such as roofs and HVAC equipment to meet sustainable objectives in support of the County Workforce and services.
- Purchase software extension to support added use of county facilities for special events.
- Continue on path toward construction of new jail and stay on target for completion in Fall of 2025, including immediate work to Complete demolition of the existing Hospital at the New Bridgeport Jail Site.
- Complete improvements to the Civic Center as noted on the strategic plan Focus diagram to increase access to services.
- Work with partners such as the Town of Mammoth Lakes to support improvements in quality of life in their affordable housing programs.
- o Complete small-scale maintenance and improvement projects as identified in Facilities budget.
- o Implement grant-funded projects including Prop 68 and CSA projects to offset labor costs within Facilities Division.

o Incorporate requested work into Community Services Areas.

#### Engineering

- Using Pavement Management System, develop clear program for long-term maintenance of Mono County Roads.
- Expand Engineering capacity to improve safety with Mono County Roads, Bridges and Airports.
- o Continue to implement County-wide road improvement projects as funding opportunities present themselves.
- Develop clear program for maintaining Zones of Benefits.
- o Incorporate SB1 funding into county road preservation projects.
- o Continue work toward rehabilitation of Eastside Lane and Benton Crossing Road.
- o Initiate Bridge replacement program.
- o Increase efforts to support Airport maintenance and repair funding.
- Support Emergency Medical Services in replacement of MEDIC 7 building which is presently located at the New Jail Site.
- Prepare new Project Study Reports on projects within a 5-year outlook.

#### Solid Waste

- Monitor and adjust operations to continue to meet the needs of solid waste removal.
- o Continue remediation of the Benton Crossing Landfill through December of 2027.
- o Continue Development of Pumice Valley for its expanded operations.

#### Fleet

- Reevaluate Fleet, Motor Pool, Heavy equipment to be sustainable supporting strategic focus on Quality of Life and a reduction of carbon footprint and supporting public safety aiding in emergency operations and response times, and further improve fiscal resiliency.
- o Implement and execute a centralized maintenance strategy for the County's fleet of pool vehicles and equipment.
- Develop internal purchase request system to make sure all departments conform to Fleet Policy.

#### • Sustainable Outdoors and Recreation

- o Continue to build program following the direction provided by the Board.
- o Search for and apply for grants to continue to support the recreation program.

#### Goals for FY 2023-24 focusing on Mono County Strategic Plan:

- Safe and Affordable Housing coordinated with Town of Mammoth Lakes to include SB1 funding to support the Shady Rest affordable housing development, through efforts by the Engineering Division.
- Continue to develop County Road Safety Plan, maintenance and restoration of infrastructure through Engineering Division.
- Preservation of Lands and Quality of Life for Children efforts to increase through the Sustainable Outdoors and Recreation Division.
- Roads Division to work on strategies to support Emergency Preparedness, including getting new snow removal equipment, prepare for Highway 395 road closures and strategies for repairs in winter conditions.
- Roads Division to work with the Forest Service in support of their programs for Fuel Reduction in support of Preservation of Lands.
- Facilities continue strategies to support other departments in Winter efforts in maintaining and operating Emergency Shelters.
- Solid Waste Division to work on long term solutions for processing of solid waste so that future needs in support of the goal of Preservation of Lands.

#### Workload data:

#### Engineering and State and Federal Funds

- o New Mono County Jail in Bridgeport.
- County Road Safety, Engineering and analysis of 626 miles of roadways.
- Airports at Lee Vining and Bryant Field in Bridgeport.
- o Cemetery Management.
- o Bridge analysis and Projects.
- o Project management of CIP construction.
- o Development and management of pavement projects for rehabilitation or reconstruction.
- o Review of all building permits for easements and any permits for grading, encroachment or flood plain issues.
- o County Surveyor Management.
- o Zone of Benefit Management for the 10 zones of benefit.
- County drainage design and analysis.
- o Grant applications and management.
- o Consultant Contract Administration.
- o Conformance to Local Assistance Procedures.
- o Right of Way, CEQA, NEPA, environmental and general Permit work.
- Local Transportation Commission funding management.

#### Solid Waste

- With two operating Landfills/transfer stations and four additional transfer stations, Mono County manages annually:
  - 20,000 total tons of solid waste
    - 6000 tons of Municipal Solid Waste.
    - 10,000 tons of Construction Debris.
    - 4,000 tons of wood and vegetation.
- Development of the Pumice Valley site to include new scale house, scales and household hazardous waste facility.
- o Final Closure construction for the recently closed Benton Crossing Landfill.
- o Approximately 24 contracts, managed and executed for Solid Waste.

#### Road Department

- Road maintenance on 626 miles of County Roads including:
  - Road Repairs, crack fill, patching, etc.
  - Storm drainage repairs.
  - Bridge maintenance.
  - Vegetation management.
  - Striping and signage.
  - Flood repairs.
  - Dirt Road grading and repairs.
- Snow removal:
  - Equipment Maintenance.

Clear snow according to priority on Mono County Roads.

#### **Facilities**

- o In over 100 facilities as follows:
  - 10 office buildings with 77,000 square feet
  - 13 Community Centers, Seniors, Museum with 48,000 square feet
  - 4 Road Shops with 13,400 square feet
  - 60 Storage, Restrooms, and miscellaneous with 47,000 square feet
  - 2 housing units with 1276 square feet
  - 2 animal shelters at 3870 square feet
  - 3 medical or Emergency Medical Services facilities with 7650 square feet
  - 4 sheriff's offices or substations at 18,500 square feet
  - 2 maintenance buildings with 13,000 square feet
  - 12 parks with 68 acres
- Facilities performs work as follows:
  - Maintenance, electrical, plumbing, HVAC
  - Concrete work, landscape
  - custodial
  - Snow shoveling and removal
  - Trash removal

#### Fleet

- o Operates the purchase, management and maintenance of
  - 80 heavy equipment
  - 120 road vehicles
  - 40 minor equipment (generators, mowers, trailers, snowblowers, etc)
  - 3 electric cars
  - Approximately 15 contracts, managed and executed for Solid Waste

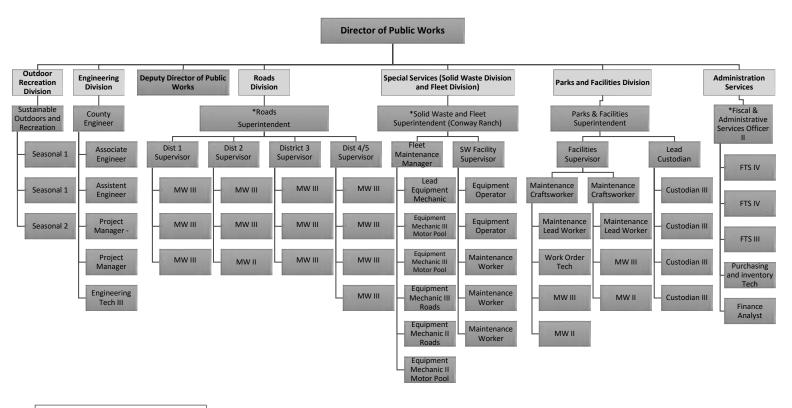
#### Mono County Sustainable Outdoors and Recreation

- o Grant applications and management
- o Assist Land Managers (USFS and BLM) of opening trails and front country vehicle routes.
- o Outdoor trails management.
- o Partnership and Agency Agreements Management
- o Field work and management of Field crews.



## **PUBLIC WORKS**

Departmental Organizational Chart – FY 2023/2024 Budget



\*Position change requests as of 12-14-2022 Plus 2 added custodians on 07/12/2023

NOTES: Increase Craftworker to paygrade 67 (from 63) –

Sheriff General Fund

	FY 2022-2023 Adopted Budget	FY 2023-2024 Budget	Increase (Decrease)	% change
Sheriff				
Revenues	1,710,637	1,904,463	193,826	11.33%
Expenses	7,651,968	8,488,856	836,888	10.94%
Net Cost	5,941,331	6,584,393	643,062	10.82%
Jail				
Revenues	455,756	688,710	232,954	51.11%
Expenses	3,549,743	3,975,947	426,204	12.01%
Net Cost	3,093,987	3,287,237	193,250	6.25%
Court Security				
Revenues	779,291	757,454	(21,837)	-2.80%
Expenses	767,757	757,963	(9,793)	-1.28%
Net Cost	(11,534)	509	12,044	-104.41%
Boating Law Enforcement				
Revenues	240,915	240,915	-	0.00%
Expenses	240,915	240,915	(0)	0.00%
Net Cost	0	-	(0)	-100.00%
Search and Rescue				
Revenues	-	-	-	0.00%
Expenses	39,332	39,332	-	0.00%
Net Cost	39,332	39,332	-	0.00%
Non-General Fund			NET	
	FY 2022-2023 Adopted Budget	FY 2023-2024 Budget	Increase (Decrease)	% change
Off Highway Vehicle Fund				
Revenues	49,515	52,888	3,373	6.81%
Expenses	49,515	52,888	3,373	6.81%
Net Cost	-	-	-	0.00%
Court Security 2011 Realignmen	t			
Revenues	606,128	618,770	12,642	2.09%
Expenses	779,291	757,454	(21,837)	-2.80%
Net Cost	173,163	138,684	(34,479)	-19.91%

Sheriff Non-General Fund

NET

	FY 2022-2023 Adopted Budget	FY 2023-2024 Budget	% change	
Inmate Welfare Trust	, ,	-	(Decrease)	
Revenues	37,500	27,000	(10,500)	-28.00%
Expenses	37,500	37,500	-	0.00%
Net Cost	-	10,500	10,500	0.00%
Medicated Assisted Treatment P	rogram			
Revenues	-	-	-	0.00%
Expenses	15,800	-	(15,800)	-100.00%
Net Cost	15,800	-	(15,800)	-100.00%
CalAim Path Grant				
Revenues	50,000	-	(50,000)	-100.00%
Expenses	50,000	50,000	-	0.00%
Net Cost	-	50,000	50,000	0.00%
Sheriff Auto Fingerprint (VC 9250	0.19)			
Revenues	-	-	-	0.00%
Expenses	-	-	-	0.00%
Net Cost	-	-	-	0.00%
Sheriff Wellness and Mental Hea	Ith			
Revenues	-	-	-	0.00%
Expenses	-	20,000	20,000	0.00%
Net Cost	-	20,000	20,000	0.00%
Mono ABX83 DNA ID				
Revenues	-	-	-	0.00%
Expenses	-	-	-	0.00%
Net Cost	-	-	=	0.00%
TOTAL NET COST	\$ 9,252,078	\$ 10,130,655	\$ 878,577	9.50%

## Sheriff

#### Significant Variances to Budget from FY 2022-23:

#### Sheriff (General Fund):

- Salary and Benefits increased \$851,755 (18%) due to increases in PERS and Health benefits and the recently ratified contracts of two Lieutenants and the Undersheriff.
- Workers' Compensation has decreased by \$47,868 (7%) due to reduced claims.
- Technology expenses have increased \$64,939 (91%) due to an increase in Tech Refresh, security camera upgrades to Bridgeport and Crowley Sub, and an upgrade to the WatchGuard body-worn camera system, new E911 system, and AT&T modems for nine vehicles.
- Technology Software increased by \$39,348 (44%) due to state-mandated civil portal software and license plate reader (LPR) licensing and maintenance.
- Professional and Specialized Services increased by \$19,000 (20%) due to increased autopsy and toxicology services fees.
- Travel and Training increased \$38,200 (33%) due to adding POST Academy training for two
  promoted Correctional Deputies and the increase in travel costs for mandatory and job
  enrichment training.
- Vehicle Fuel increased by \$72,000 (41%) due to under budgeting of FY 22/23, an increase in fuel costs, and the addition of a Fuel System Surcharge (.14 per gallon).
- Motor Pool increased \$65,148 (10%) rates and estimated mileage are determined by public works. The total MCSO budget projection (\$808,562.88) was reduced for SAR, Boat, OHV, Court, and Jail allocations.
- Capital Equipment one-time budget request of \$55,600 for an evidence locker upgrade in Bridgeport and Crowley, an Aardvark tactical interior drone, and an Alaska Bulkhead for a new patrol boat.

#### Sheriff-Jail (General Fund):

- Other Govt Agency Revenue is increasing by \$33,114 (8%) for Town of Mammoth Lakes
   Dispatch fees.
- Salary and Benefits are increasing by \$325,871 (14%) due to the recently ratified Correctional Deputies Sheriff's Association MOU.
- Workers' Compensation has increased by \$22,844 (68%) due to increased claims.
- Liability Insurance has increased by \$67,277 (327%) due to a favorable judgment on a medical malpractice lawsuit.
- Equipment is decreased by \$31,000 (61%) due to one-time purchases budgeted in FY 22/23.

- Travel and Training have increased by \$30,900 (38%) due to new hire employees' mandated training.
- Motor Pool has increased by \$17,128 (19%). Public works determine rates and estimated mileage.
- Utilities increased by \$29,440 (55%) to accommodate rate increases.

#### Sheriff Court Security (non-General Fund):

- Equipment is decreasing by \$12,000 due to one-time purchases budgeted in FY 22/23.
- Travel and Training are increasing by \$11,900 to accommodate new employees, 832 PC training, Court Security Seminars, and in-house group training.
- Vehicle Fuel is increasing by \$1,000 to cover Public Works fees.
- New State funding for Early Access and Stabilization Services in the amount of \$200,000, which will be used to "unfreeze" two positions with this funding.

#### Sheriff-Boating Law Enforcement (non-General Fund):

- Salary and benefits have changed to reflect a shift in a portion of overtime expenses into permanent salaries. The program currently operates with one patrol boat, creating less overtime need.
- Travel and Training In-house trainings and no scheduled in-person trainings for FY 23/24 require a reduced budget of \$6,000.

#### Sheriff Inmate Welfare (non-General Fund):

Revenue is decreasing by \$10,500 (39%) due to reduced inmate phone card commissions.

#### Sheriff's Office CalAIM PATH Grant (non-General Fund):

New revenue of \$50,000 for the new California Advancing & Innovating Medi-Cal (Cal AIM)
 Initiative. Providing Access and Transforming Health Supports (PATH) funding authorized by
 AB 133 (Chapter 143, Statutes 2021).

#### Sheriff's Office Medication Assisted Treatment (non-General Fund):

This grant will be expended in FY 23/24.

Sheriff Wellness and Mental Health Grant (non-General Fund):

- Revenue received in 2022-23 will be recognized in FY 2023-24 per Assembly Bill 178, Chapter 45, Statutes of 2022, Item 5227-121-0001. Mono County Sheriff's Office received \$20,000.
- Professional and Specialized Services of \$20,000 will be used for counseling and wellness services for all Sheriff's Office employees.

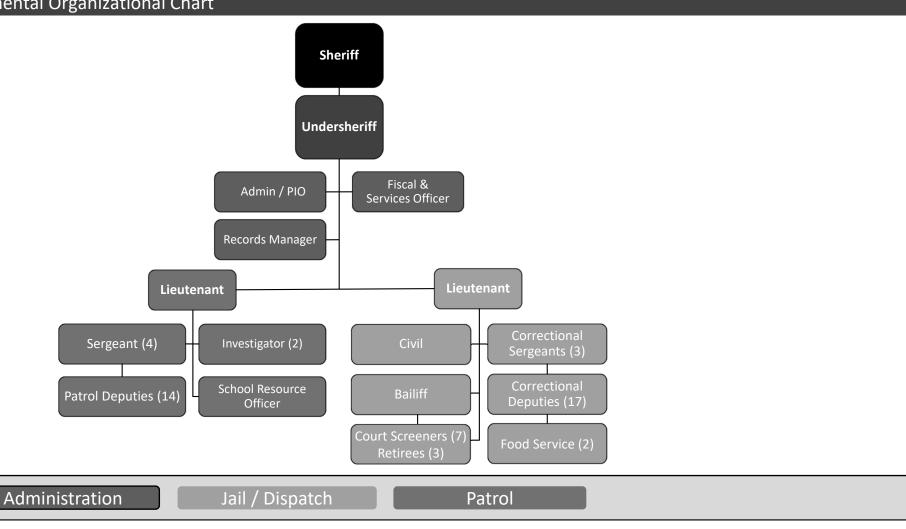
#### Update on FY 2022-23 Department Goals:

- Participate as needed in construction of new Jail.
- Continue to create safe and healthy communities by maintaining day to day operations of the Sheriff's Office.
- Continue progress toward building the Jail.
- Partner with Behavioral Health and Emergency Medical Services to implement the Crisis Response Team.
- Hire qualified candidates to fill vacant Correctional Deputy positions.
- Promote existing Correctional Deputies to Deputy Sheriff.
- Seek training opportunities for all staff to meet mandates and to enhance career development.

## SHERIFF MONO

**DIVISIONS** 

Departmental Organizational Chart



# APPENDIX I. DETAILED BUDGETS

#### **Animal Services**

FY 2020-21 FY 2021-22 Adopted Recommended Proposal Type **Account String** Account Name Actuals Actuals **Budget Budget** AN 100-27-205 (Animal Services) Revenues 100-27-205-12010 **Animal Licenses Fees** \$9.769 \$16.368 \$15.000 \$10,000 AN 100-27-205 (Animal Services) Revenues 100-27-205-16170 **Humane Services** \$7,457 \$9,084 \$10,000 \$10,000 AN 100-27-205 (Animal Services) Revenues 100-27-205-16900 Misc Charges For Services \$0 \$2,817 \$3,000 \$3,000 AN 100-27-205 (Animal Services) Revenues 100-27-205-17050 **Donations & Contributions** \$2,045 \$3,583 \$1,000 \$1,000 AN 100-27-205 (Animal Services) 100-27-205-21100 Permanent (\$186,679) (\$254,205) (\$287,864) (\$296,772) Expenses AN 100-27-205 (Animal Services) Expenses 100-27-205-21103 **Education Add-on Pay** \$0 \$0 \$0 \$0 \$0 AN 100-27-205 (Animal Services) Bilingual \$0 \$0 \$0 Expenses 100-27-205-21104 AN 100-27-205 (Animal Services) Expenses 100-27-205-21106 Cash-outs (Vac, SL, Comp) \$0 \$0 \$0 \$0 AN 100-27-205 (Animal Services) (\$7,140)(\$10,975) (\$5,000)Expenses 100-27-205-21120 Overtime (\$1,213)AN 100-27-205 (Animal Services) Expenses 100-27-205-21130 Auto Allowance \$0 \$0 \$0 \$0 AN 100-27-205 (Animal Services) Expenses 100-27-205-21410 Holiday Pay \$0 \$0 \$0 \$0 (\$21,882)(\$28,260) (\$10,628) AN 100-27-205 (Animal Services) 100-27-205-22100 Other Employee Benefits \$0 Expenses (\$4,303)AN 100-27-205 (Animal Services) Expenses 100-27-205-22101 Medicare \$0 \$0 \$0 AN 100-27-205 (Animal Services) Expenses 100-27-205-22102 Social Security (FICA) \$0 \$0 \$0 \$0 \$0 \$0 \$0 AN 100-27-205 (Animal Services) Expenses 100-27-205-22103 401a Contributions (\$2,721)100-27-205-22105 State Disability \$0 \$0 \$0 (\$3,561)AN 100-27-205 (Animal Services) Expenses 100-27-205-22106 Unemployment \$0 \$0 \$0 (\$683)AN 100-27-205 (Animal Services) Expenses \$0 \$0 \$0 AN 100-27-205 (Animal Services) Expenses 100-27-205-22109 Cellphone Stipends (\$1,320)AN 100-27-205 (Animal Services) Expenses 100-27-205-22110 Health (Medical-Dental-Vision) (\$56,776)(\$55,488) (\$91,656) (\$82,577)AN 100-27-205 (Animal Services) Expenses 100-27-205-22120 Pension (\$54,600) (\$66,859) (\$83,347) (\$87,696)AN 100-27-205 (Animal Services) Expenses 100-27-205-22125 **PRST Contribution** \$0 \$0 (\$21,185)(\$20,503)AN 100-27-205 (Animal Services) 100-27-205-30120 Uniform Allowance (\$4,000)(\$800) \$0 Expenses (\$2,000) Telephone/Communications AN 100-27-205 (Animal Services) Expenses 100-27-205-30280 (\$3,802)(\$4,228)(\$4,980)(\$3,000)AN 100-27-205 (Animal Services) Expenses 100-27-205-30500 Workers' Comp Ins Expense (\$7,554)(\$8,468) (\$7,649) (\$6,593)AN 100-27-205 (Animal Services) Expenses 100-27-205-30510 Liability Insurance Expense (\$4,700)(\$3,951)(\$4,307)(\$5,244)AN 100-27-205 (Animal Services) Expenses 100-27-205-31700 Membership Fees (\$375)(\$375)(\$150)(\$150)(\$3,000) AN 100-27-205 (Animal Services) 100-27-205-32000 Office Expense Expenses (\$3,668)(\$3,684)(\$3,000)AN 100-27-205 (Animal Services) 100-27-205-32010 **TECHNOLOGY EXPENSES** (\$5,623)(\$6,350) (\$11,489)Expenses (\$21.314) AN 100-27-205 (Animal Services) 100-27-205-32030 Copier Pool (\$2,100)Expenses \$0 \$0 (\$1,431) AN 100-27-205 (Animal Services) Expenses 100-27-205-32360 **Consulting Services** \$0 \$0 \$0 \$0 AN 100-27-205 (Animal Services) 100-27-205-32450 **Contract Services** \$0 \$0 \$0 \$0 Expenses AN 100-27-205 (Animal Services) Expenses 100-27-205-32500 Professional & Specialized Ser (\$7,447)(\$11,665) (\$10,000) (\$12,000)Special Department Expense (\$8,968) (\$11,759) AN 100-27-205 (Animal Services) Expenses 100-27-205-33120 (\$13,000) (\$13,000) AN 100-27-205 (Animal Services) 100-27-205-33350 Travel & Training Expense (\$4,709) (\$3,228)Expenses (\$3,000)(\$3,000)AN 100-27-205 (Animal Services) Expenses 100-27-205-33351 Vehicle Fuel Costs (\$11,006) (\$18,799) (\$15,000) (\$15,000) AN 100-27-205 (Animal Services) 100-27-205-33360 Motor Pool Expense (\$26,686)Expenses (\$31,182)(\$33,199)(\$56,772) AN 100-27-205 (Animal Services) Expenses 100-27-205-33600 Utilities (\$10,578)(\$14,533) (\$15,000) (\$16,500) **Total Revenues** \$19.271 \$31,852 \$29,000 \$24,000 **Total Expenses** (\$420,267) (\$530,975) (\$639,685) (\$652,984)

Net Cost (\$400,996)

(\$499,123)

(\$610.685)

(\$628,984)

FY 2022-23 FY 2023-24

#### **Animal Services**

						FY 2022-23	FY 2023-24
				FY 2020-21	FY 2021-22	Adopted	Recommended
Proposal	Type	Account String	Account Name	Actuals	Actuals	Budget	Budget
AN 726-27-000 (Spray Neuter/Animal Welfare)	Revenues	726-27-000-17010	) Miscellaneous Revenue	\$0	\$1,170	\$0	\$1,000
AN 726-27-000 (Spray Neuter/Animal Welfare)	Expenses	726-27-000-20010	) Expenditures	\$0	(\$2,987)	(\$2,000)	(\$2,000)
			Total Revenues	\$0	\$1,170	\$0	\$1,000
			Total Expenses	\$0	(\$2,987)	(\$2,000)	(\$2,000)
			Net Cost	\$0	(\$1,817)	(\$2,000)	(\$1,000)

						FY 2022-23	FY 2023-24
				FY 2020-21	FY 2021-22	Adopted	Preliminary
Proposal	Туре	Account String	Account Name	Actuals	Actuals	Budget	Budget
AS 100-12-100 (Assessor)	Revenues	100-12-100-16010	Prop Tax Admin & Collection Fe	\$398,067	\$347,767	\$427,350	\$347,767
AS 100-12-100 (Assessor)	Revenues	100-12-100-16450	Map Fees	\$0	\$0	\$0	\$0
AS 100-12-100 (Assessor)	Revenues	100-12-100-16451	Application Fees	\$0	\$0	\$0	\$0
AS 100-12-100 (Assessor)	Revenues	100-12-100-16900	Misc Charges For Services	\$0	\$0	\$0	\$0
AS 100-12-100 (Assessor)	Revenues	100-12-100-17010	Miscellaneous Revenue	\$3,743	\$3,881	\$3,000	\$3,000
AS 100-12-100 (Assessor)	Revenues	100-12-100-18100	Operating Transfers In	\$0	\$0	\$0	\$0
AS 100-12-100 (Assessor)	Expenses	100-12-100-21100	Permanent	(\$529,935)	(\$532,485)	(\$673,358)	(\$727,182)
AS 100-12-100 (Assessor)	Expenses	100-12-100-22100	Other Employee Benefits	(\$76,482)	(\$65,567)	(\$29,791)	\$0
AS 100-12-100 (Assessor)	Expenses	100-12-100-22101	Medicare	\$0	\$0	\$0	(\$10,544)
AS 100-12-100 (Assessor)	Expenses	100-12-100-22102	Social Security (FICA)	\$0	\$0	\$0	\$0
AS 100-12-100 (Assessor)	Expenses	100-12-100-22103	401a Contributions	\$0	\$0	\$0	(\$11,184)
AS 100-12-100 (Assessor)	Expenses	100-12-100-22104	Life Insurance	\$0	\$0	\$0	(\$453)
AS 100-12-100 (Assessor)	Expenses	100-12-100-22105	State Disability	\$0	\$0	\$0	(\$8,551)
AS 100-12-100 (Assessor)	Expenses	100-12-100-22106	Unemployment	\$0	\$0	\$0	(\$1,560)
AS 100-12-100 (Assessor)	Expenses	100-12-100-22109	Cellphone Stipends	\$0	\$0	\$0	(\$300)
AS 100-12-100 (Assessor)	Expenses	100-12-100-22110	Health (Medical-Dental-Vision)	(\$92,295)	(\$88,154)	(\$127,514)	(\$190,945)
AS 100-12-100 (Assessor)	Expenses	100-12-100-22120	Pension	(\$173,169)	(\$187,012)	(\$199,905)	(\$214,882)
AS 100-12-100 (Assessor)	Expenses	100-12-100-22125	PRST Contribution	\$0	\$0	(\$50,680)	(\$50,289)
AS 100-12-100 (Assessor)	Expenses	100-12-100-30120	Uniform Allowance	\$0	\$0	\$0	\$0
AS 100-12-100 (Assessor)	Expenses	100-12-100-30280	Telephone/Communications	\$0	(\$636)	(\$270)	\$0
AS 100-12-100 (Assessor)	Expenses	100-12-100-30500	Workers' Comp Ins Expense	(\$11,231)	(\$12,314)	(\$11,778)	(\$9,703)
AS 100-12-100 (Assessor)	Expenses	100-12-100-30510	Liability Insurance Expense	(\$7,243)	(\$6,989)	(\$6,905)	(\$193,508)
AS 100-12-100 (Assessor)	Expenses	100-12-100-31200	Equip Maintenance & Repair	\$0	\$0	\$0	\$0
AS 100-12-100 (Assessor)	Expenses	100-12-100-31700	Membership Fees	(\$1,969)	(\$3,110)	(\$2,500)	(\$2,500)
AS 100-12-100 (Assessor)	Expenses	100-12-100-32000	Office Expense	(\$14,937)	(\$14,460)	(\$15,000)	(\$15,000)
AS 100-12-100 (Assessor)	Expenses	100-12-100-32010	TECHNOLOGY EXPENSES	(\$12,616)	(\$15,166)	(\$17,427)	(\$18,495)
AS 100-12-100 (Assessor)	Expenses	100-12-100-32020	Technology Expense-Software Licenses	(\$49,170)	(\$49,564)	(\$52,000)	(\$52,000)
AS 100-12-100 (Assessor)	Expenses	100-12-100-32030	Copier Pool	\$0	\$0	(\$6,502)	(\$8,478)
AS 100-12-100 (Assessor)	Expenses	100-12-100-32360	Consulting Services	\$0	\$0	\$0	\$0
AS 100-12-100 (Assessor)	Expenses	100-12-100-32390	Legal Services	(\$13,575)	\$0	(\$50,000)	(\$50,000)
AS 100-12-100 (Assessor)	Expenses	100-12-100-32450	Contract Services	\$0	(\$5,644)	(\$50,000)	(\$50,000)
AS 100-12-100 (Assessor)	Expenses	100-12-100-33120	Special Department Expense	(\$502)	\$0	(\$10,000)	(\$10,000)
AS 100-12-100 (Assessor)	Expenses	100-12-100-33350	Travel & Training Expense	(\$774)	(\$1,514)	(\$5,000)	(\$5,000)
AS 100-12-100 (Assessor)	Expenses	100-12-100-33351	Vehicle Fuel Costs	(\$632)	(\$1,206)	(\$5,000)	(\$5,000)
AS 100-12-100 (Assessor)	Expenses	100-12-100-33360	Motor Pool Expense	(\$1,477)	(\$2,939)	(\$4,266)	(\$8,712)
				\$401,810	\$351,648	\$430,350	\$350,767
			Total Expenses	(\$983,897)	(\$982,614)	(\$1,308,630)	(\$1,644,287)
			Fund Contribution	(\$582,088)	(\$630,966)	(\$878,280)	(\$1,293,520)

						EV 2022 22	FY 2023-24
				EV 2020 24	EV 2024 22	FY 2022-23	
					FY 2021-22		Recommended
Proposal	Type	Account String	Account Name	Actuals	Actuals	Budget	Budget
BH 122-41-840 (Behavioral Health Realignment)	Revenues	122-41-840-14010	Interest Income	\$40,577	\$38,731	\$0	\$38,000
BH 122-41-840 (Behavioral Health Realignment)	Revenues	122-41-840-15443	St: 2011 Realignment	\$535,081	\$588,543	\$560,254	\$584,631
BH 122-41-840 (Behavioral Health Realignment)	Revenues	122-41-840-18100	Operating Transfers In	\$0	\$0	\$0	\$0
BH 122-41-840 (Behavioral Health Realignment)	Expenses	122-41-840-21100	Permanent	\$0	\$0	\$0	\$0
BH 122-41-840 (Behavioral Health Realignment)	Expenses	122-41-840-21130	Auto Allowance	\$0	\$0	\$0	\$0
BH 122-41-840 (Behavioral Health Realignment)	Expenses	122-41-840-21410	Holiday Pay	\$0	\$0	\$0	\$0
BH 122-41-840 (Behavioral Health Realignment)	Expenses	122-41-840-22100	Other Employee Benefits	\$0	\$0	\$0	\$0
BH 122-41-840 (Behavioral Health Realignment)	Expenses	122-41-840-22110	Health (Medical-Dental-Vision)	\$0	\$0	\$0	\$0
BH 122-41-840 (Behavioral Health Realignment)	Expenses	122-41-840-22120	Pension	\$0	\$0	\$0	\$0
BH 122-41-840 (Behavioral Health Realignment)	Expenses	122-41-840-30120	Uniform Allowance	\$0	\$0	\$0	\$0
BH 122-41-840 (Behavioral Health Realignment)	Expenses	122-41-840-30280	Telephone/Communications	\$0	\$0	\$0	\$0
BH 122-41-840 (Behavioral Health Realignment)	Expenses	122-41-840-53030	Capital Equipment, \$5,000+	\$0	\$0	\$0	\$0
BH 122-41-840 (Behavioral Health Realignment)	Expenses	122-41-840-60100	Operating Transfers Out	(\$512,691)	(\$4,173)	(\$1,091,384)	(\$1,288,766)
BH 122-41-840 (Behavioral Health Realignment)	Expenses	122-41-840-60110	Civic Center Rent	\$0	\$0	\$0	\$0
			Total Revenues	\$575.657	\$627,273	\$560,254	\$622,631
			Total Expenses	,		(\$1,091,384)	
			Net Cost	\$62,966	\$623,100	(\$531,130)	(\$666,135)

						FY 2022-23	EV 2023-24
				FY 2020-21	FY 2021-22		Recommended
Proposal	Type	Account String	Account Name	Actuals	Actuals	Budget	Budget
CL 100-27-180 (Clerk Recorder)	Revenues	100-27-180-16010	Prop Tax Admin & Collection Fe	\$2,280	\$2,427	\$2,300	\$2,427
CL 100-27-180 (Clerk Recorder)	Revenues	100-27-180-16130	County Clerk Service Fees	\$7,538	\$11,866	\$7,500	\$7,000
CL 100-27-180 (Clerk Recorder)	Revenues	100-27-180-16131	Social Security Truncation Fee	\$0	\$0	\$7,500	\$0
CL 100-27-180 (Clerk Recorder)	Revenues	100-27-180-16161	Vital Stats - Child Welfare	\$0	\$0	\$0	\$0
CL 100-27-180 (Clerk Recorder)	Revenues	100-27-180-16163	SB 2 Reimbursement	\$62,654	\$77,064	\$40,000	\$40,000
CL 100-27-180 (Clerk Recorder)	Revenues	100-27-180-16200	Recording Fees	\$98,844	\$79,953	\$67,000	\$32,000
CL 100-27-180 (Clerk Recorder)	Revenues	100-27-180-16201	Index Fees	\$40,699	\$29,904	\$25,000	\$2,500
CL 100-27-180 (Clerk Recorder)	Revenues	100-27-180-16202	Electronic Recording Fee	\$9,666	\$7,084	\$6,000	\$5,000
CL 100-27-180 (Clerk Recorder)	Revenues	100-27-180-10202	Miscellaneous Revenue	\$141	\$254	\$205	\$200
CL 100-27-180 (Clerk Recorder)	Revenues	100-27-180-17010	Prior Year Revenue	\$141	\$0	\$203	\$200 \$0
CL 100-27-180 (Clerk Recorder)	Revenues	100-27-180-17020	Modernization/Micro-Graphic	\$0	\$0 \$0	\$0	\$0
CL 100-27-180 (Clerk Recorder)	Revenues	100-27-180-17130	Modernization/ Micro-Graphic	ŞÜ	<b>3</b> 0	<b>5</b> 0	ÇÜ
CL 100-27-180 (Clerk Recorder)	Expenses	100-27-180-21100	Permanent	(\$309,977)	(\$357,728)	(\$304,184)	(\$320,086)
CL 100-27-180 (Clerk Recorder)	Expenses	100-27-180-21103	Education Add-on Pay	\$0	\$0	\$0	(\$1,800)
CL 100-27-180 (Clerk Recorder)	Expenses	100-27-180-21106	Cash-outs (Vac, SL, Comp)	\$0	\$0	\$0	(\$4,000)
CL 100-27-180 (Clerk Recorder)	Expenses	100-27-180-21120	Overtime	(\$1,149)	(\$133)	(\$133)	(\$133)
CL 100-27-180 (Clerk Recorder)	Expenses	100-27-180-22100	Other Employee Benefits	(\$43,505)	(\$41,048)	(\$19,999)	\$0
CL 100-27-180 (Clerk Recorder)	Expenses	100-27-180-22101	Medicare	\$0	\$0	\$0	(\$4,641)
CL 100-27-180 (Clerk Recorder)	Expenses	100-27-180-22103	401a Contributions	\$0	\$0	\$0	(\$9,603)
CL 100-27-180 (Clerk Recorder)	Expenses	100-27-180-22105	State Disability	\$0	\$0	\$0	(\$3,841)
CL 100-27-180 (Clerk Recorder)	Expenses	100-27-180-22106	Unemployment	\$0	\$0	\$0	(\$711)
CL 100-27-180 (Clerk Recorder)	Expenses	100-27-180-22109	Cellphone Stipends	\$0	\$0	\$0	(\$2,055)
CL 100-27-180 (Clerk Recorder)	Expenses	100-27-180-22110	Health (Medical-Dental-Vision)	(\$61,837)	(\$47,112)	(\$39,431)	(\$45,518)
CL 100-27-180 (Clerk Recorder)	Expenses	100-27-180-22120	Pension	(\$87,938)	(\$87,418)	(\$88,072)	(\$94,585)
CL 100-27-180 (Clerk Recorder)	Expenses	100-27-180-22125	PRST Contribution	\$0	\$0	(\$22,101)	(\$21,817)
CL 100-27-180 (Clerk Recorder)	Expenses	100-27-180-30280	Telephone/Communications	(\$2,249)	(\$2,076)	(\$2,641)	\$0
CL 100-27-180 (Clerk Recorder)	Expenses	100-27-180-30500	Workers' Comp Ins Expense	(\$6,240)	(\$6,157)	(\$7,197)	(\$5,930)
CL 100-27-180 (Clerk Recorder)	Expenses	100-27-180-30510	Liability Insurance Expense	(\$3,472)	(\$3,611)	(\$4,148)	(\$4,486)
CL 100-27-180 (Clerk Recorder)	Expenses	100-27-180-31200	Equip Maintenance & Repair	(\$680)	\$0	(\$2,000)	(\$2,000)
CL 100-27-180 (Clerk Recorder)	Expenses	100-27-180-31700	Membership Fees	(\$1,250)	(\$1,150)	(\$1,200)	(\$1,550)
CL 100-27-180 (Clerk Recorder)	Expenses	100-27-180-32000	Office Expense	(\$8,198)	(\$13,442)	(\$10,000)	
CL 100-27-180 (Clerk Recorder)	Expenses	100-27-180-32010	TECHNOLOGY EXPENSES	(\$6,551)	(\$10,531)	(\$12,849)	
CL 100-27-180 (Clerk Recorder)	Expenses	100-27-180-32020	Technology Expense-Software Licenses	(\$12,028)	(\$7,529)	(\$14,013)	
CL 100-27-180 (Clerk Recorder)	Expenses	100-27-180-32030	Copier Pool	\$0	\$0	(\$3,546)	
CL 100-27-180 (Clerk Recorder)	Expenses	100-27-180-32860	Rents & Leases - Other	(\$4,906)	(\$6,333)	(\$18,200)	
CL 100-27-180 (Clerk Recorder)	Expenses	100-27-180-33120	Special Department Expense	(\$78)	(\$6,542)	(\$100)	
CL 100-27-180 (Clerk Recorder)	Expenses	100-27-180-33350	Travel & Training Expense	(\$183)	(\$1,530)	(\$3,000)	(\$4,000)
CL 100-27-180 (Clerk Recorder)	Expenses	100-27-180-33351	Vehicle Fuel Costs	(\$9)	(\$481)	\$0	(\$200)
CL 100-27-180 (Clerk Recorder)	Expenses	100-27-180-33360	Motor Pool Expense	(\$188)	\$0	(\$100)	• • •
2221 27 200 (0.0	p coco			(+200)	70	(+200)	(+200)
			Total Revenues	\$221,822	\$208,553	\$148,005	\$89,127
			Total Revenues Total Expenses	, ,-	\$208,553 (\$592,820)		

				FY 2020-21	FY 2021-22		Recommended
Proposal	Type	Account String	Account Name	Actuals	Actuals	Budget	Budget
CL 100-11-010 (Board of Supervisors)	Revenues	100-11-010-16010	Prop Tax Admin & Collection Fe	\$614	\$596	\$1,700	\$956
CL 100-11-010 (Board of Supervisors)	Revenues	100-11-010-17010	Miscellaneous Revenue	\$0	\$0	\$0	\$0
CL 100-11-010 (Board of Supervisors)	Expenses	100-11-010-21100	Permanent	(\$250,780)	(\$277,149)	(\$286,280)	(\$295,344)
CL 100-11-010 (Board of Supervisors)	Expenses	100-11-010-21103	Education Add-on Pay	\$0	\$0	\$0	\$0
CL 100-11-010 (Board of Supervisors)	Expenses	100-11-010-21104	Bilingual	\$0	\$0	\$0	\$0
CL 100-11-010 (Board of Supervisors)	Expenses	100-11-010-21106	Cash-outs (Vac, SL, Comp)	\$0	\$0	\$0	\$0
CL 100-11-010 (Board of Supervisors)	Expenses	100-11-010-21120	Overtime	\$0	\$0	\$0	\$0
CL 100-11-010 (Board of Supervisors)	Expenses	100-11-010-21130	Auto Allowance	(\$32,030)	(\$28,351)	(\$29,000)	(\$38,000)
CL 100-11-010 (Board of Supervisors)	Expenses	100-11-010-21410	Holiday Pay	\$0	\$0	\$0	\$0
CL 100-11-010 (Board of Supervisors)	Expenses	100-11-010-22100	Other Employee Benefits	(\$37,666)	(\$37,819)	(\$38,619)	\$0
CL 100-11-010 (Board of Supervisors)	Expenses	100-11-010-22101	Medicare	\$0	\$0	\$0	(\$4,282)
CL 100-11-010 (Board of Supervisors)	Expenses	100-11-010-22102	Social Security (FICA)	\$0	\$0	\$0	(\$3,655)
CL 100-11-010 (Board of Supervisors)	Expenses	100-11-010-22103	401a Contributions	\$0	\$0	\$0	(\$3,641)
CL 100-11-010 (Board of Supervisors)	Expenses	100-11-010-22105	State Disability	\$0	\$0	\$0	(\$3,544)
CL 100-11-010 (Board of Supervisors)	Expenses	100-11-010-22106	Unemployment	\$0	\$0	\$0	(\$679)
CL 100-11-010 (Board of Supervisors)	Expenses	100-11-010-22109	Cellphone Stipends	\$0	\$0	\$0	(\$1,201)
CL 100-11-010 (Board of Supervisors)	Expenses	100-11-010-22110	Health (Medical-Dental-Vision)	(\$67,447)	(\$74,799)	(\$85,184)	(\$77,873)
CL 100-11-010 (Board of Supervisors)	Expenses	100-11-010-22120	Pension	(\$37,328)	(\$60,865)	(\$66,999)	(\$69,855)
CL 100-11-010 (Board of Supervisors)	Expenses	100-11-010-22125	PRST Contribution	\$0	\$0	(\$21,546)	(\$20,853)
CL 100-11-010 (Board of Supervisors)	Expenses	100-11-010-30120	Uniform Allowance	\$0	\$0	\$0	\$0
CL 100-11-010 (Board of Supervisors)	Expenses	100-11-010-30280	Telephone/Communications	(\$1,337)	(\$1,724)	(\$1,800)	(\$500)
CL 100-11-010 (Board of Supervisors)	Expenses	100-11-010-30500	Workers' Comp Ins Expense	(\$6,240)	(\$6,841)	(\$6,543)	(\$9,036)
CL 100-11-010 (Board of Supervisors)	Expenses	100-11-010-30510	Liability Insurance Expense	(\$4,733)	(\$5,589)	(\$6,243)	(\$6,828)
CL 100-11-010 (Board of Supervisors)	Expenses	100-11-010-31200	Equip Maintenance & Repair	\$0	\$0	\$0	\$0
CL 100-11-010 (Board of Supervisors)	Expenses	100-11-010-31700	Membership Fees	(\$13,199)	(\$14,462)	(\$15,000)	(\$15,000)
CL 100-11-010 (Board of Supervisors)	Expenses	100-11-010-32000	Office Expense	(\$4,041)	(\$2,147)	(\$5,000)	(\$2,500)
CL 100-11-010 (Board of Supervisors)	Expenses	100-11-010-32010	TECHNOLOGY EXPENSES	(\$4,286)	(\$7,083)	(\$9,390)	(\$10,500)
CL 100-11-010 (Board of Supervisors)	Expenses	100-11-010-32020	Technology Expense-Software Licenses	\$0	\$0	\$0	\$0
CL 100-11-010 (Board of Supervisors)	Expenses	100-11-010-32030	Copier Pool	\$0	\$0	(\$2,000)	(\$2,200)
CL 100-11-010 (Board of Supervisors)	Expenses	100-11-010-32500	Professional & Specialized Ser	(\$3,011)	(\$6,599)	(\$8,000)	(\$5,000)
CL 100-11-010 (Board of Supervisors)	Expenses	100-11-010-32800	Publications & Legal Notices	(\$4,647)	(\$6,396)	(\$7,000)	(\$7,000)
CL 100-11-010 (Board of Supervisors)	Expenses	100-11-010-32860	Rents & Leases - Other	(\$177)	\$0	\$0	\$0
CL 100-11-010 (Board of Supervisors)	Expenses	100-11-010-32950	Rents & Leases - Real Property	(\$94)	\$0	\$0	\$0
CL 100-11-010 (Board of Supervisors)	Expenses	100-11-010-33120	Special Department Expense	(\$2,000)	(\$2,226)	(\$3,300)	(\$5,000)
CL 100-11-010 (Board of Supervisors)	Expenses	100-11-010-33350	Travel & Training Expense	(\$5,308)	(\$32,935)	(\$31,000)	(\$51,000)
CL 100-11-010 (Board of Supervisors)	Expenses	100-11-010-33351	Vehicle Fuel Costs	(\$192)	(\$1,610)	(\$1,600)	(\$2,500)
CL 100-11-010 (Board of Supervisors)	Expenses	100-11-010-33360	Motor Pool Expense	(\$1,190)	(\$5,597)	(\$4,700)	(\$12,186)
CL 100-11-010 (Board of Supervisors)	Expenses	100-11-010-33602	Civic Center Utilities	(\$3,134)	(\$3,637)	(\$4,595)	(\$5,600)
CL 100-11-010 (Board of Supervisors)	Expenses	100-11-010-47010	Contributions To Other Governm	\$0	\$0	\$0	\$0
CL 100-11-010 (Board of Supervisors)	Expenses	100-11-010-47020	Contributions To Non-Profit Or	\$0	\$0	\$0	\$0
CL 100-11-010 (Board of Supervisors)	Expenses	100-11-010-53030	Capital Equipment, \$5,000+	\$0	\$0	\$0	\$0
CL 100-11-010 (Board of Supervisors)	Expenses	100-11-010-60110	Civic Center Rent	\$0	\$0	(\$58,656)	(\$56,961)
CL 100-11-010 (Board of Supervisors)	Expenses	100-11-010-70500	Credit Card Clearing Account	\$0	\$0	\$0	\$0
CL 100-11-010 (Board of Supervisors)	Expenses	100-11-010-72960	A-87 Indirect Costs	\$0	\$0	\$0	\$0
			Total Revenue	\$ \$614	\$596	\$1,700	\$956
			Total Expense	(\$478,840)	(\$575,829)		(\$710,739)

**Fund Contribution** 

(\$478,226) (\$575,233) (\$690,756)

(\$709,783)

						FY 2022-23	FY 2023-24
			F	Y 2020-21	FY 2021-22		Recommended
Proposal Type	Account String	Account Name		ctuals	Actuals	Budget	Budget
CL 100-15-181 (Elections) Reven	•	Fed: Hava Reimbursements- Pass	,	\$3,500	\$0	\$0	\$0
CL 100-15-181 (Elections) Reven		St: Election Reimbursement		\$19,096	\$0	\$0	\$0
CL 100-15-181 (Elections)  Reven		St: Sec of State Voting System Replac Rei	imh Grant	\$22,808	\$21,902	\$70,098	\$10,440
CL 100-15-181 (Elections) Reven		St: Election Reimbursement Primary		\$0	\$0	\$0	\$0
CL 100-15-181 (Elections) Reven		Oth: Other Govt Agencies		\$11,765	\$0	\$0	\$0
CL 100-15-181 (Elections) Reven		Election Fees		\$21,668	\$200,723	\$0	\$6,000
CL 100-15-181 (Elections) Reven		Long Term Debt Proceeds		\$0	\$0	\$0	\$0
CE 100 15 161 (Elections)	c3 100 13 101 10130	Long Term Debt Frocecus		Ų	ÇÜ	ÇÜ	Ç
CL 100-15-181 (Elections) Expen	es 100-15-181-21100	Permanent		(\$65,914)	(\$157,663)	(\$95,662)	(\$101,933)
CL 100-15-181 (Elections) Expen	es 100-15-181-21103	Education Add-on Pay		\$0	\$0	\$0	(\$1,000)
CL 100-15-181 (Elections) Expen	es 100-15-181-21106	Cash-outs (Vac, SL, Comp)		\$0	\$0	\$0	(\$4,000)
CL 100-15-181 (Elections) Expen	es 100-15-181-21120	Overtime		(\$931)	(\$215)	(\$121)	(\$800)
CL 100-15-181 (Elections) Expen	es 100-15-181-22100	Other Employee Benefits		(\$8,454)	(\$15,941)	(\$5,635)	\$0
CL 100-15-181 (Elections) Expen	es 100-15-181-22101	Medicare		\$0	\$0	\$0	(\$1,478)
CL 100-15-181 (Elections) Expen	es 100-15-181-22103	401a Contributions		\$0	\$0	\$0	(\$2,122)
CL 100-15-181 (Elections) Expen	es 100-15-181-22104	Life Insurance		\$0	\$0	\$0	(\$135)
CL 100-15-181 (Elections) Expen	es 100-15-181-22105	State Disability		\$0	\$0	\$0	(\$1,223)
CL 100-15-181 (Elections) Expen	es 100-15-181-22106	Unemployment		\$0	\$0	\$0	(\$226)
CL 100-15-181 (Elections) Expen	es 100-15-181-22109	Cellphone Stipends		\$0	\$0	\$0	(\$586)
CL 100-15-181 (Elections) Expen	es 100-15-181-22110	Health (Medical-Dental-Vision)		(\$2,307)	(\$22,438)	(\$13,009)	(\$15,173)
CL 100-15-181 (Elections) Expen	es 100-15-181-22120	Pension		(\$14,644)	(\$21,077)	(\$19,351)	(\$24,743)
CL 100-15-181 (Elections) Expen	es 100-15-181-22125	PRST Contribution		\$0	\$0	(\$7,031)	(\$7,030)
CL 100-15-181 (Elections) Expen	es 100-15-181-30280	Telephone/Communications		(\$549)	(\$357)	(\$2,340)	\$0
CL 100-15-181 (Elections) Expen	es 100-15-181-30500	Workers' Comp Ins Expense		\$0	(\$1,573)	\$0	\$0
CL 100-15-181 (Elections) Expen	es 100-15-181-30510	Liability Insurance Expense		(\$623)	(\$701)	\$0	\$0
CL 100-15-181 (Elections) Expen	es 100-15-181-32000	Office Expense		(\$26,509)	(\$20,923)	(\$19,590)	(\$20,000)
CL 100-15-181 (Elections) Expen	es 100-15-181-32010	TECHNOLOGY EXPENSES		(\$229)	(\$850)	(\$6,594)	(\$7,794)
CL 100-15-181 (Elections) Expen	es 100-15-181-32020	Technology Expense-Software Licenses		(\$33,277)	(\$50,315)	(\$35,500)	(\$40,600)
CL 100-15-181 (Elections) Expen	es 100-15-181-32030	Copier Pool		\$0	\$0	(\$7,734)	(\$7,700)
CL 100-15-181 (Elections) Expen	es 100-15-181-32800	Publications & Legal Notices		(\$3,432)	(\$1,445)	(\$900)	(\$2,000)
CL 100-15-181 (Elections) Expen	es 100-15-181-33120	Special Department Expense		(\$33,460)	(\$9,367)	(\$108,098)	(\$14,738)
CL 100-15-181 (Elections) Expen	es 100-15-181-33122	Poll Worker Expenses		(\$9,582)	(\$19,264)	(\$11,000)	(\$11,000)
CL 100-15-181 (Elections) Expen	es 100-15-181-33124	Ballot Expenses		(\$29,383)	(\$51,118)	(\$25,000)	(\$26,000)
CL 100-15-181 (Elections) Expen	es 100-15-181-33350	Travel & Training Expense		(\$1,309)	(\$4,067)	(\$5,000)	(\$6,000)
CL 100-15-181 (Elections) Expen		Vehicle Fuel Costs		\$0	\$0	\$0	(\$700)
CL 100-15-181 (Elections) Expen		Motor Pool Expense		\$0	\$0	\$0	(\$1,600)
		F		,-	, ,	**	(, , , , , , , , , , , , , , , , , , ,
			<b>Total Revenues</b>	\$78,836	\$222,625	\$70,098	\$16,440
			<b>Total Expenses</b>	(\$230,602)	(\$377,315)	(\$362,564)	(\$298,580)
		Fu	nd Contribution	(\$151,766)	(\$154,691)	(\$292,466)	(\$282,140)

#### Clerk Recorder

Proposal Type	Account String	Account Name	FY 2020-21 Actuals	FY 2021-22 Actuals	Budget	FY 2023-24 Recommended Budget
CL 173-27-180 (Clerk Micrographics-Social Sec Revenues CL 173-27-180 (Clerk Micrographics-Social Sec Revenues	173-27-180-14010 173-27-180-16131	Interest Income Social Security Truncation Fee	\$1,268 \$9,717	\$1,418 \$7,228	\$0 \$6,000	\$1,000 \$3,000
, 3 !		•		. ,	. ,	
CL 173-27-180 (Clerk Micrographics-Social Sec Revenues	173-27-180-17010	Miscellaneous Revenue	\$9,776	\$7,352	\$6,000	\$3,000
CL 173-27-180 (Clerk Micrographics-Social Sec Expenses CL 173-27-180 (Clerk Micrographics-Social Sec Expenses	173-27-180-20010 173-27-180-21100	Expenditures Permanent	\$0 \$0	\$0 \$0	(\$17,250) \$0	(\$8,000) (\$13,500)
CL 173-27-180 (Clerk Micrographics-Social Sec Expenses	173-27-180-22100	Other Employee Benefits	\$0	\$0	\$0	(\$1,700)
CL 173-27-180 (Clerk Micrographics-Social Sec Expenses	173-27-180-30120	Uniform Allowance	\$0	\$0	\$0	\$0
CL 173-27-180 (Clerk Micrographics-Social Sec Expenses	173-27-180-33120	Special Department Expense	\$0	\$0	\$0	(\$1,700)
		Total Revenues	\$20,761	\$15,998	\$12,000	\$7,000
		Total Expenses	\$0	\$0	(\$17,250)	(\$24,900)
		Fund Contribution	\$20,761	\$15,998	(\$5,250)	(\$17,900)

#### Clerk Recorder

						FY 2022-23	FY 2023-24
				FY 2020-21	FY 2021-22	Adopted	Recommended
Proposal	Type	Account String	Account Name	Actuals	Actuals	Budget	Budget
CL 174-27-180 (Clerk Modernization)	Revenues	174-27-180-14010	Interest Income	\$2,399	\$2,802	\$1,000	\$1,000
CL 174-27-180 (Clerk Modernization)	Revenues	174-27-180-17010	Miscellaneous Revenue	\$49,664	\$35,678	\$31,000	\$31,000
CL 174-27-180 (Clerk Modernization)	Expenses	174-27-180-20010	Expenditures	\$0	\$0	(\$182,760)	(\$71,200)
CL 174-27-180 (Clerk Modernization)	Expenses	174-27-180-21100	Permanent	\$0	\$0	\$0	(\$13,500)
CL 174-27-180 (Clerk Modernization)	Expenses	174-27-180-22100	Other Employee Benefits	\$0	\$0	\$0	(\$1,700)
			Total Revenues	\$52,063	\$38,480	\$32,000	\$32,000
			Total Expenses	\$0	\$0	(\$182,760)	(\$86,400)
			Fund Contribution	\$52,063	\$38,480	(\$150,760)	(\$54,400)

						FY 2022-23	FY 2023-24
				FY 2020-21	FY 2021-22	Adopted	Recommended
Proposal	Type	Account String	Account Name	Actuals	Actuals	Budget	Budget
CD 100-27-250 (Planning)	Revenues	100-12-250-15819	Fed: Misc Fed Grants	\$0	\$0	\$0	\$0
CD 100-27-250 (Planning)	Revenues	100-27-250-15050	St: Gb Air Pollution Cntl Dist	\$0	\$0	\$0	\$0
CD 100-27-250 (Planning)	Revenues	100-27-250-15477	St: Dept Of Conservation	\$0	\$0	\$0	\$0
CD 100-27-250 (Planning)	Revenues	100-27-250-15819	Fed: Misc Fed Grants	\$0	\$0	\$0	\$1,000
CD 100-27-250 (Planning)	Revenues	100-27-250-15900	Oth: Other Govt Agencies	\$11,573	\$14,020	\$0	\$10,000
CD 100-27-250 (Planning)	Revenues	100-27-250-16060	Planning Permits	\$63,016	\$68,340	\$125,000	\$200,000
CD 100-27-250 (Planning)	Revenues	100-27-250-16220	Transportation Planning Servic	\$48,466	\$72,754	\$60,000	\$60,000
CD 100-27-250 (Planning)	Revenues	100-27-250-16240	Labor Reimbursement	\$0	\$0	\$0	\$0
CD 100-27-250 (Planning)	Revenues	100-27-250-17010	Miscellaneous Revenue	\$40	\$0	\$0	\$0
CD 100-27-250 (Planning)	Revenues	100-27-250-17020	Prior Year Revenue	\$33,264	\$0	\$0	\$0
CD 100-27-250 (Planning)	Revenues	100-27-250-18100	Operating Transfers In	\$0	\$0	\$0	\$0
CD 100-27-250 (Planning)	Expenses	100-27-250-21100	Permanent	(\$556,257)	(\$648,666)	(\$537,150)	(\$714,669)
CD 100-27-250 (Planning)	Expenses	100-27-250-21101	Temporary	\$0	\$0	\$0	\$0
CD 100-27-250 (Planning)	Expenses	100-27-250-21103	Education Add-on Pay	\$0	\$0	\$0	\$0
CD 100-27-250 (Planning)	Expenses	100-27-250-21104	Bilingual	\$0	\$0	\$0	\$0
CD 100-27-250 (Planning)	Expenses	100-27-250-21106	Cash-outs (Vac, SL, Comp)	\$0	\$0	\$0	(\$2,750)
CD 100-27-250 (Planning)	Expenses	100-27-250-21120	Overtime	(\$74)	(\$79)	(\$79)	(\$79)
CD 100-27-250 (Planning)	Expenses	100-27-250-21130	Auto Allowance	\$0	\$0	\$0	\$0
CD 100-27-250 (Planning)	Expenses	100-27-250-21410	Holiday Pay	\$0	\$0	\$0	\$0
CD 100-27-250 (Planning)	Expenses	100-27-250-22100	Other Employee Benefits	(\$82,588)	(\$77,708)	(\$31,101)	\$0
CD 100-27-250 (Planning)	Expenses	100-27-250-22101	Medicare	\$0	\$0	\$0	(\$10,403)
CD 100-27-250 (Planning)	Expenses	100-27-250-22102	Social Security (FICA)	\$0	\$0	\$0	\$0
CD 100-27-250 (Planning)	Expenses	100-27-250-22103	401a Contributions	\$0	\$0	\$0	(\$10,415)
CD 100-27-250 (Planning)	Expenses	100-27-250-22105	State Disability	\$0	\$0	\$0	(\$8,315)
CD 100-27-250 (Planning)	Expenses	100-27-250-22106	Unemployment	\$0	\$0	\$0	(\$1,549)
CD 100-27-250 (Planning)	Expenses	100-27-250-22109	Cellphone Stipends	\$0	\$0	\$0	\$0
CD 100-27-250 (Planning)	Expenses	100-27-250-22110	Health (Medical-Dental-Vision)	(\$59,081)	(\$79,492)	(\$97,179)	(\$138,464)
CD 100-27-250 (Planning)	Expenses	100-27-250-22120	Pension	(\$158,660)	(\$177,220)	(\$160,574)	(\$192,228)
CD 100-27-250 (Planning)	Expenses	100-27-250-22125	PRST Contribution	\$0	\$0	(\$43,719)	(\$49,121)
CD 100-27-250 (Planning)	Expenses	100-27-250-30120	Uniform Allowance	\$0	\$0	\$0	\$0
CD 100-27-250 (Planning)	Expenses	100-27-250-30280	Telephone/Communications	(\$49)	(\$396)	(\$320)	(\$420)
CD 100-27-250 (Planning)	Expenses	100-27-250-30500	Workers' Comp Ins Expense	(\$9,984)		(\$6,543)	(\$10,781)
CD 100-27-250 (Planning)	Expenses	100-27-250-30510	Liability Insurance Expense	(\$4,980)		(\$5,966)	
CD 100-27-250 (Planning)	Expenses	100-27-250-31200	Equip Maintenance & Repair	(\$619)		\$0	\$0
CD 100-27-250 (Planning)	Expenses	100-27-250-31400	Building/Land Maint & Repair	\$0	\$0	\$0	\$0
CD 100-27-250 (Planning)	Expenses	100-27-250-31700	Membership Fees	(\$350)		(\$500)	(\$500)
CD 100-27-250 (Planning)	Expenses	100-27-250-32000	Office Expense	(\$7,875)		(\$9,000)	
CD 100-27-250 (Planning)	Expenses	100-27-250-32010	TECHNOLOGY EXPENSES	(\$11,400)		(\$16,135)	
CD 100-27-250 (Planning)	Expenses	100-27-250-32020	Technology Expense-Software Licenses	(\$8,185)		(\$9,151)	
CD 100-27-250 (Planning)	Expenses	100-27-250-32030	Copier Pool	\$0	\$0	(\$4,000)	
CD 100-27-250 (Planning)	Expenses	100-27-250-32360	Consulting Services	\$0	\$0	\$0	\$0
CD 100-27-250 (Planning)	Expenses	100-27-250-32450	Contract Services	(\$70,962)		(\$100,000)	
CD 100-27-250 (Planning)	Expenses	100-27-250-32500	Professional & Specialized Ser	\$0	\$0	\$0	\$0
CD 100-27-250 (Planning)	Expenses	100-27-250-32800	Publications & Legal Notices	(\$1,295)		(\$500)	
CD 100-27-250 (Planning)	Expenses	100-27-250-32950	Rents & Leases - Real Property	(\$1,712)		\$0	\$0
CD 100-27-250 (Planning)	Expenses	100-27-250-33140	Recruiting Expenses	(\$325)		(\$500)	
CD 100-27-250 (Planning)	Expenses	100-27-250-33140	Travel & Training Expense	(\$4,074)		(\$8,000)	
CD 100-27-250 (Planning)	Expenses	100-27-250-33351	Vehicle Fuel Costs	(\$4,674)		(\$3,000)	
CD 100-27-250 (Planning)	Expenses	100-27-250-33351	Motor Pool Expense	(\$1,718)		(\$3,000)	
CD 100-27-250 (Planning)	Expenses	100-27-250-33602	Civic Center Utilities	(\$1,716)		(\$7,230) (\$7,679)	
CD 100-27-250 (Planning)	Expenses	100-27-250-53602	Civic Center Othities  Civic Center Rent	(37,180)			
CD 100-27-230 (Fidililing)	Expenses	100-71-720-00110	Civic Center Nent	<b>Ş</b> U	\$0	(\$130,596)	(\$126,766)
			Total Revenues	\$156,359	\$155,113	\$185,000	\$271,000
			Total Expenses			(\$1,178,949)	
			net Cost	(\$831,382)	(\$987,097)	(\$993,949)	(\$1,253,849)

				FY 2020-21	FY 2021-22	FY 2022-23 Adopted	FY 2023-24 Recommended
Proposal	Type	Account String	Account Name	Actuals	Actuals	Budget	Budget
CD 100-27-253 (Planning Commission)	Expenses	100-27-253-21100	Permanent	(\$4,175)	(\$3,825)	(\$8,325)	(\$6,300)
CD 100-27-253 (Planning Commission)	Expenses	100-27-253-21101	Temporary	\$0	\$0	\$0	\$0
CD 100-27-253 (Planning Commission)	Expenses	100-27-253-22100	Other Employee Benefits	(\$354)	(\$324)	(\$572)	(\$325)
CD 100-27-253 (Planning Commission)	Expenses	100-27-253-30500	Workers' Comp Ins Expense	(\$6,240)	(\$41)	(\$3,926)	(\$3,234)
CD 100-27-253 (Planning Commission)	Expenses	100-27-253-30510	Liability Insurance Expense	(\$3,113)	(\$18)	(\$1,590)	(\$1,920)
CD 100-27-253 (Planning Commission)	Expenses	100-27-253-32010	TECHNOLOGY EXPENSES	(\$420)	(\$446)	(\$1,385)	(\$732)
CD 100-27-253 (Planning Commission)	Expenses	100-27-253-32800	Publications & Legal Notices	(\$824)	(\$390)	(\$1,000)	(\$1,500)
CD 100-27-253 (Planning Commission)	Expenses	100-27-253-33350	Travel & Training Expense	(\$533)	(\$1,230)	(\$1,000)	(\$2,000)
			Total Revenues	\$0	\$0	\$0	\$0
			Total Expenses	(\$15,658)	(\$6,274)	(\$17,798)	(\$16,011)
			Net Cost	(\$15,658)	(\$6,274)	(\$17,798)	(\$16,011)

						FY 2022-23	FY 2023-24
				FY 2020-21	FY 2021-22	Adopted	Recommended
Proposal	Type	Account String	Account Name	Actuals	Actuals	Budget	Budget
CD 100-27-255 (Building Inspector)	Revenues	100-27-255-12050	Building Permits	\$111,585	\$114,325	\$80,000	\$80,000
CD 100-27-255 (Building Inspector)	Revenues	100-27-255-16150	Building Department Fees	\$111,214	\$135,591	\$90,000	\$90,000
CD 100-27-255 (Building Inspector)	Revenues	100-27-255-16151	Business License Casp Fee	\$0	\$0	\$0	\$0
CD 100-27-255 (Building Inspector)	Revenues	100-27-255-18100	Operating Transfers In	\$0	\$0	\$0	\$0
CD 100-27-255 (Building Inspector)	Expenses	100-27-255-21100	Permanent	(\$267,053)	(\$252,568)	(\$279,301)	(\$297,132)
CD 100-27-255 (Building Inspector)	Expenses	100-27-255-21103	Education Add-on Pay	\$0	\$0	\$0	\$0
CD 100-27-255 (Building Inspector)	Expenses	100-27-255-21104	Bilingual	\$0	\$0	\$0	\$0
CD 100-27-255 (Building Inspector)	Expenses	100-27-255-21106	Cash-outs (Vac, SL, Comp)	\$0	\$0	\$0	(\$1,702)
CD 100-27-255 (Building Inspector)	Expenses	100-27-255-21120	Overtime	(\$1,203)	(\$1,578)	(\$74)	(\$74)
CD 100-27-255 (Building Inspector)	Expenses	100-27-255-21130	Auto Allowance	\$0	\$0	\$0	\$0
CD 100-27-255 (Building Inspector)	Expenses	100-27-255-21410	Holiday Pay	\$0	\$0	\$0	\$0
CD 100-27-255 (Building Inspector)	Expenses	100-27-255-22100	Other Employee Benefits	(\$30,093)	(\$25,825)	(\$9,571)	\$0
CD 100-27-255 (Building Inspector)	Expenses	100-27-255-22101	Medicare	\$0	\$0	\$0	(\$4,333)
CD 100-27-255 (Building Inspector)	Expenses	100-27-255-22102	Social Security (FICA)	\$0	\$0	\$0	\$0
CD 100-27-255 (Building Inspector)	Expenses	100-27-255-22103	401a Contributions	\$0	\$0	\$0	\$0
CD 100-27-255 (Building Inspector)	Expenses	100-27-255-22105	State Disability	\$0	\$0	\$0	(\$3,586)
CD 100-27-255 (Building Inspector)	Expenses	100-27-255-22106	Unemployment	\$0	\$0	\$0	(\$687)
CD 100-27-255 (Building Inspector)	Expenses	100-27-255-22109	Cellphone Stipends	\$0	\$0	\$0	(\$1,440)
CD 100-27-255 (Building Inspector)	Expenses	100-27-255-22110	Health (Medical-Dental-Vision)	(\$16,623)	(\$15,466)	(\$36,180)	(\$36,921)
CD 100-27-255 (Building Inspector)	Expenses	100-27-255-22120	Pension	(\$63,178)	(\$66,779)	(\$70,875)	(\$76,333)
CD 100-27-255 (Building Inspector)	Expenses	100-27-255-22125	PRST Contribution	\$0	\$0	(\$20,271)	(\$20,134)
CD 100-27-255 (Building Inspector)	Expenses	100-27-255-30120	Uniform Allowance	\$0	\$0	\$0	\$0
CD 100-27-255 (Building Inspector)	Expenses	100-27-255-30280	Telephone/Communications	(\$1,999)	(\$1,951)	(\$1,785)	(\$1,785)
CD 100-27-255 (Building Inspector)	Expenses	100-27-255-30500	Workers' Comp Ins Expense	(\$4,992)	(\$4,364)	(\$4,188)	(\$3,450)
CD 100-27-255 (Building Inspector)	Expenses	100-27-255-30510	Liability Insurance Expense	(\$3,158)	(\$2,556)	(\$3,094)	(\$2,729)
CD 100-27-255 (Building Inspector)	Expenses	100-27-255-31200	Equip Maintenance & Repair	\$0	\$0	\$0	\$0
CD 100-27-255 (Building Inspector)	Expenses	100-27-255-31400	Building/Land Maint & Repair	\$0	\$0	\$0	\$0
CD 100-27-255 (Building Inspector)	Expenses	100-27-255-31700	Membership Fees	(\$1,093)	(\$220)	(\$1,200)	(\$1,200)
CD 100-27-255 (Building Inspector)	Expenses	100-27-255-32000	Office Expense	(\$1,809)	(\$2,610)	(\$3,000)	(\$3,000)
CD 100-27-255 (Building Inspector)	Expenses	100-27-255-32010	TECHNOLOGY EXPENSES	(\$6,366)	(\$5,916)	(\$9,535)	(\$8,836)
CD 100-27-255 (Building Inspector)	Expenses	100-27-255-32020	Technology Expense-Software Licenses	(\$11,159)	(\$11,159)	(\$11,742)	(\$13,040)
CD 100-27-255 (Building Inspector)	Expenses	100-27-255-32030	Copier Pool	\$0	\$0	(\$1,800)	(\$880)
CD 100-27-255 (Building Inspector)	Expenses	100-27-255-32360	Consulting Services	\$0	\$0	\$0	\$0
CD 100-27-255 (Building Inspector)	Expenses	100-27-255-32450	Contract Services	(\$42,777)	(\$75,922)	(\$85,000)	(\$100,000)
CD 100-27-255 (Building Inspector)	Expenses	100-27-255-32500	Professional & Specialized Ser	\$0	\$0	\$0	\$0
CD 100-27-255 (Building Inspector)	Expenses	100-27-255-33010	Small Tools & Instruments	\$0	\$0	\$0	\$0
CD 100-27-255 (Building Inspector)	Expenses	100-27-255-33120	Special Department Expense	\$0	\$0	\$0	\$0
CD 100-27-255 (Building Inspector)	Expenses	100-27-255-33350	Travel & Training Expense	(\$4,319)	(\$10,261)	(\$10,000)	(\$10,000)
CD 100-27-255 (Building Inspector)	Expenses	100-27-255-33351	Vehicle Fuel Costs	(\$5,171)	(\$7,616)	(\$6,000)	(\$7,860)
CD 100-27-255 (Building Inspector)	Expenses	100-27-255-33360	Motor Pool Expense	(\$17,917)	(\$26,852)	(\$22,534)	(\$29,570)
CD 100-27-255 (Building Inspector)	Expenses	100-27-255-53030	Capital Equipment, \$5,000+	(\$6,410)	\$0	\$0	\$0
CD 100-27-255 (Building Inspector)	Expenses	100-27-255-60110		\$0	\$0	\$0	\$0
CD 100-27-255 (Building Inspector)	Expenses	100-27-255-70500	Credit Card Clearing Account	\$0	\$0	\$0	\$0
CD 100-27-255 (Building Inspector)	Expenses	100-27-255-72960	A-87 Indirect Costs	\$0	\$0	\$0	\$0
			Total Rever	ues \$222,799	\$249,917	\$170,000	\$170,000
			Total Expe	nses (\$485,320)	(\$511,643)	(\$576,150)	(\$624,692)
			Net	Cost (\$262,521)	(\$261,726)	(\$406,150)	(\$454,692)

						FY 2022-23	FY 2023-24
				FY 2020-21	FY 2021-22	Adopted	Recommended
Proposal	Type	Account String	Account Name	Actuals	Actuals	Budget	Budget
CD 100-27-252 (Code Enforcement)	Revenues	100-27-252-12021	Business License - Code Enf	\$5,769	\$5,306	\$4,000	\$4,000
CD 100-27-252 (Code Enforcement)	Revenues	100-27-252-15750	Fed: Geothermal Royalties	\$25,000	\$25,000	\$25,000	\$10,000
CD 100-27-252 (Code Enforcement)	Revenues	100-27-252-16030	Code Enforcement Fees	\$1,411	\$3,383	\$1,500	\$1,500
CD 100-27-252 (Code Enforcement)	Revenues	100-27-252-16031	Permit fee renewals - cannabis	\$4,454	\$990	\$790	\$790
CD 100-27-252 (Code Enforcement)	Expenses	100-27-252-21100	Permanent	(\$147,873)	(\$94,703)	(\$158,010)	(\$164,525)
CD 100-27-252 (Code Enforcement)	Expenses	100-27-252-22100	Other Employee Benefits	(\$20,391)	(\$12,269)	(\$9,144)	\$0
CD 100-27-252 (Code Enforcement)	Expenses	100-27-252-22101	Medicare	\$0	\$0	\$0	(\$2,386)
CD 100-27-252 (Code Enforcement)	Expenses	100-27-252-22102	Social Security (FICA)	\$0	\$0	\$0	\$0
CD 100-27-252 (Code Enforcement)	Expenses	100-27-252-22103	401a Contributions	\$0	\$0	\$0	(\$4,936)
CD 100-27-252 (Code Enforcement)	Expenses	100-27-252-22105	State Disability	\$0	\$0	\$0	(\$1,974)
CD 100-27-252 (Code Enforcement)	Expenses	100-27-252-22106	Unemployment	\$0	\$0	\$0	(\$378)
CD 100-27-252 (Code Enforcement)	Expenses	100-27-252-22109	Cellphone Stipends	\$0	\$0	\$0	(\$300)
CD 100-27-252 (Code Enforcement)	Expenses	100-27-252-22110	Health (Medical-Dental-Vision)	(\$11,455)	(\$10,864)	(\$33,600)	(\$39,165)
CD 100-27-252 (Code Enforcement)	Expenses	100-27-252-22120	Pension	(\$43,435)	(\$39,861)	(\$45,749)	(\$48,617)
CD 100-27-252 (Code Enforcement)	Expenses	100-27-252-22125	PRST Contribution	\$0	\$0	(\$11,267)	(\$11,009)
CD 100-27-252 (Code Enforcement)	Expenses	100-27-252-30120	Uniform Allowance	\$0	\$0	\$0	(\$500)
CD 100-27-252 (Code Enforcement)	Expenses	100-27-252-30280	Telephone/Communications	(\$294)	(\$299)	(\$300)	(\$300)
CD 100-27-252 (Code Enforcement)	Expenses	100-27-252-30500	Workers' Comp Ins Expense	(\$2,496)	(\$2,736)	(\$2,617)	(\$2,156)
CD 100-27-252 (Code Enforcement)	Expenses	100-27-252-30510	Liability Insurance Expense	(\$1,245)	(\$1,220)	(\$1,060)	(\$1,280)
CD 100-27-252 (Code Enforcement)	Expenses	100-27-252-31700	Membership Fees	(\$95)	(\$95)	(\$100)	(\$200)
CD 100-27-252 (Code Enforcement)	Expenses	100-27-252-32000	Office Expense	(\$255)	(\$573)	(\$200)	(\$200)
CD 100-27-252 (Code Enforcement)	Expenses	100-27-252-32010	TECHNOLOGY EXPENSES	(\$3,094)	(\$3,442)	(\$5,976)	(\$4,264)
CD 100-27-252 (Code Enforcement)	Expenses	100-27-252-32020	Technology Expense-Software Licenses	(\$3,992)	(\$3,992)	\$0	(\$3,142)
CD 100-27-252 (Code Enforcement)	Expenses	100-27-252-32030	Copier Pool	\$0	\$0	(\$322)	(\$363)
CD 100-27-252 (Code Enforcement)	Expenses	100-27-252-33350	Travel & Training Expense	\$0	(\$1,058)	(\$2,000)	(\$3,000)
CD 100-27-252 (Code Enforcement)	Expenses	100-27-252-33351	Vehicle Fuel Costs	(\$1,215)	(\$3,066)	(\$2,500)	(\$5,375)
CD 100-27-252 (Code Enforcement)	Expenses	100-27-252-33360	Motor Pool Expense	(\$10,374)	\$1,549	(\$6,995)	(\$15,063)
			Total Revenue	\$36,633	\$34,679	\$31,290	\$16,290
			Total Expenses	s (\$246,213)	(\$172,628)	(\$279,841)	(\$309,133)
			Net Cos	t (\$209,580)	(\$137,949)	(\$248,551)	(\$292,843)

						FY 2022-23	FY 2023-24
				FY 2020-21	FY 2021-22	Adopted	Recommended
Proposal	Туре	Account String	Account Name	Actuals	Actuals	Budget	Budget
CD 107-27-194 (Geothermal)	Revenues	107-27-194-14010	Interest Income	\$0	\$0	\$0	\$0
CD 107-27-194 (Geothermal)	Revenues	107-27-194-15750	Fed: Geothermal Royalties	\$0	\$0	\$0	\$0
CD 107-27-194 (Geothermal)	Revenues	107-27-194-15800	Long Valley Monitoring	\$0	\$0	\$0	\$0
CD 107-27-194 (Geothermal)	Revenues	107-27-194-17010	Miscellaneous Revenue	\$181,831	\$137,740	\$200,000	\$200,000
CD 107-27-194 (Geothermal)	Expenses	107-27-194-52015	Geothermal Projects	(\$112,775)	(\$88,365)	(\$200,000)	(\$200,000)
CD 107-27-194 (Geothermal)	Expenses	107-27-194-60110	Civic Center Rent	\$0	\$0	\$0	\$0
			Total Revenues	\$181.831	\$137.740	\$200.000	\$200,000
			Total Expenses	(\$112,775)	(\$88,365)	(\$200,000)	• •
			Net Cost	\$69.056	\$49.375	\$0	\$0

				FY 2020-		FY 2022-23	FY 2023-24
				21	FY 2021-22	Adopted	Recommended
Proposal	Type	Account String	Account Name	Actuals	Actuals	Budget	Budget
CD 187-27-250 (CDD Grants)	Revenues	187-27-250-14010	Interest Income	\$813	\$463	\$0	\$0
CD 187-27-250 (CDD Grants)	Revenues	187-27-250-15202	St: Misc State Grants	\$0	\$0	\$0	\$229,000
CD 187-27-250 (CDD Grants)	Revenues	187-27-250-15819	Fed: Misc Fed Grants	\$2,179	\$1,381	\$0	\$150,000
CD 187-27-250 (CDD Grants)	Revenues	187-27-250-15900	Oth: Other Govt Agencies	\$2,891	\$73,322	\$504,415	\$0
CD 187-27-250 (CDD Grants)	Revenues	187-27-250-18100	Operating Transfers In	\$0	\$0	\$0	\$22,000
CD 187-27-250 (CDD Grants)	Expenses	187-27-250-21100	Permanent	(\$1,066)	\$0	(\$61,929)	\$0
CD 187-27-250 (CDD Grants)	Expenses	187-27-250-22100	Other Employee Benefits	\$0	\$0	\$0	\$0
CD 187-27-250 (CDD Grants)	Expenses	187-27-250-32450	Contract Services	\$0	(\$161,780)	(\$442,486)	(\$401,000)
CD 187-27-250 (CDD Grants)	Expenses	187-27-250-52011	Buildings & Improvements	\$0	\$0	\$0	\$0
			Total Revenues	\$5,883	\$75,166	\$504,415	\$401,000
			Total Expenses	(\$1,066)	(\$161,780)	(\$504,415)	(\$401,000)
			Net Cost	\$4,817	(\$86,614)	\$0	\$0

					FY 2022-23	FY 2023-24
			FY 2020-21	FY 2021-22	Adopted	Recommended
Proposal	Type	Account String Account Name	Actuals	Actuals	Budget	Budget
CD 148-27-250 (CASp)	Revenues	148-27-255-14010 Interest Income	\$36	\$62	\$0	\$0
CD 148-27-250 (CASp)	Revenues	148-27-255-16151 Business License Casp Fee	\$3,314	\$2,969	\$2,000	\$2,000
CD 148-27-250 (CASp)	Revenues	148-27-255-18100 Operating Transfers In	\$0	\$0	\$0	\$0
CD 148-27-250 (CASp)	Expenses	148-27-255-33350 Travel & Training Expense	(\$1,058)	\$0	(\$2,000)	(\$2,000)
CD 148-27-250 (CASp)	Expenses	148-27-255-60110 Civic Center Rent	\$0	\$0	\$0	\$0
		Total Revenue	s \$3,350	\$3,030	\$2,000	\$2,000
		Total Expense	s (\$1,058)	\$0	(\$2,000)	(\$2,000)
		Net Cos	t \$2.292	\$3.030	\$0	\$0

						FY 2022-23	FY 2023-24
				FY 2020-21	FY 2021-22	Adopted	Recommended
Proposal	Type	Account String	Account Name	Actuals	Actuals	Budget	Budget
CD 170-27-252 (Beautification Fund - Code)	Revenues	170-27-252-14010	Interest Income	\$1,160	\$1,349	\$0	\$0
CD 170-27-252 (Beautification Fund - Code)	Revenues	170-27-252-17010	Miscellaneous Revenue	\$14,250	\$28,000	\$0	\$0
CD 170-27-252 (Beautification Fund - Code)	Expenses	170-27-252-20010	Expenditures	\$1,583	\$0	\$0	\$25,000
			Total Revenues	\$15,410	\$29,349	\$0	\$0
			Total Expenses	\$1,583	\$0	\$0	\$25,000
			Net Cost	\$16.994	\$29,349	\$0	\$25,000

							FY 2022-23	FY 2023-24
					FY 2020-21	FY 2021-22	Adopted	Recommended
Proposal	Type	Account String	Account Name		Actuals	Actuals	Budget	Budget
CA 100-11-020 (County Administration)	Revenues	100-11-020-12060	Filming Permits		\$2,600	\$1,950	\$2,400	\$2,400
CA 100-11-020 (County Administration)	Revenues	100-11-020-14050	Rental Income		\$0	\$0	\$0	\$0
CA 100-11-020 (County Administration)	Revenues	100-11-020-16016	General Sale Of Goods		\$0	\$0	\$0	\$0
CA 100-11-020 (County Administration)	Revenues	100-11-020-16240	Labor Reimbursement		\$0	\$0	\$0	\$0
CA 100-11-020 (County Administration)	Revenues	100-11-020-16610	Insurance Loss Prevention	Subs	\$0	\$0	\$0	\$0
CA 100-11-020 (County Administration)	Revenues	100-11-020-16611	Special Event Insurance		\$0	\$0	\$400	\$400
CA 100-11-020 (County Administration)	Revenues	100-11-020-17010	Miscellaneous Revenue		\$40	\$0	\$0	\$0
CA 100-11-020 (County Administration)	Revenues	100-11-020-17130	Electronic Key Fee		\$30	\$0	\$0	\$0
CA 100-11-020 (County Administration)	Revenues	100-11-020-18100	Operating Transfers In		\$0	\$0	\$0	\$0
CA 100-11-020 (County Administration)	Revenues	100-11-020-18960	A-87 Indirect Costs		\$0	\$0	\$0	\$0
CA 100-11-020 (County Administration)	Expenses	100-11-020-21100	Permanent		(\$782,385)	(\$545,493)	(\$1,143,471)	(\$631,730)
CA 100-11-020 (County Administration)	Expenses	100-11-020-21120	Overtime		(\$5,891)	(\$10,660)	\$0	(\$10,000)
CA 100-11-020 (County Administration)	Expenses	100-11-020-22100	Other Employee Benefits		(\$88,694)	(\$65,226)	(\$37,434)	\$0
CA 100-11-020 (County Administration)	Expenses	100-11-020-22101	Medicare		\$0	\$0	\$0	(\$9,160)
CA 100-11-020 (County Administration)	Expenses	100-11-020-22102	Social Security (FICA)		\$0	\$0	\$0	(\$3,304)
CA 100-11-020 (County Administration)	Expenses	100-11-020-22103	401a Contributions		\$0	\$0	\$0	(\$5,487)
CA 100-11-020 (County Administration)	Expenses	100-11-020-22105	State Disability		\$0	\$0	\$0	(\$6,311)
CA 100-11-020 (County Administration)	Expenses	100-11-020-22106	Unemployment		\$0	\$0	\$0	(\$1,074)
CA 100-11-020 (County Administration)	Expenses	100-11-020-22109	Cellphone Stipends		\$0	\$0	\$0	(\$4,500)
CA 100-11-020 (County Administration)	Expenses	100-11-020-22110	Health (Medical-Dental-V	sion)	(\$74,586)	(\$73,650)	(\$198,647)	• • • • • • • • • • • • • • • • • • • •
CA 100-11-020 (County Administration)	Expenses	100-11-020-22120	Pension		(\$186,839)	(\$224,223)	(\$326,568)	
CA 100-11-020 (County Administration)	Expenses	100-11-020-22125	PRST Contribution		\$0	\$0 \$0	(\$83,236)	
CA 100-11-020 (County Administration)	Expenses	100-11-020-30120	Uniform Allowance		\$0	\$0 (\$5.040)	\$0 (\$0.700)	\$0 (\$5,000)
CA 100-11-020 (County Administration)	Expenses	100-11-020-30280	Telephone/Communication		(\$2,350)		(\$8,700)	• • • •
CA 100-11-020 (County Administration) CA 100-11-020 (County Administration)	Expenses	100-11-020-30500 100-11-020-30510	Workers' Comp Ins Expen		(\$27,102)	(\$28,854)	(\$27,297)	
CA 100-11-020 (County Administration)	Expenses Expenses	100-11-020-30310	Liability Insurance Expens Membership Fees	е	(\$6,616) (\$1,838)	(\$8,195) (\$1,563)	(\$7,123) (\$2,695)	
CA 100-11-020 (County Administration)	Expenses	100-11-020-31700	Office Expense		(\$1,838)	(\$1,303)	(\$2,093)	
CA 100-11-020 (County Administration)	Expenses	100-11-020-32000	TECHNOLOGY EXPENSES		(\$12,193)		(\$12,230)	
CA 100-11-020 (County Administration)	Expenses	100-11-020-32020	Technology Expense-Soft	ware Licenses	(\$12,646)	(\$17,420)	(\$25,584)	• • • • • • • • • • • • • • • • • • • •
CA 100-11-020 (County Administration)	Expenses	100-11-020-32030	Copier Pool	vare Elections	\$0	\$0	(\$4,240)	
CA 100-11-020 (County Administration)	Expenses	100-11-020-32360	Consulting Services		(\$53,094)	(\$26,126)	(\$35,000)	
CA 100-11-020 (County Administration)	Expenses	100-11-020-32450	Contract Services		(\$7,154)	(\$317,723)	(\$306,000)	
CA 100-11-020 (County Administration)	Expenses	100-11-020-33140	Recruiting Expenses		(\$10,281)		(\$60,000)	
CA 100-11-020 (County Administration)	Expenses	100-11-020-33350	Travel & Training Expense		(\$1,758)	(\$13,317)	(\$16,000)	
CA 100-11-020 (County Administration)	Expenses	100-11-020-33351	Vehicle Fuel Costs		(\$697)	(\$2,640)	(\$6,000)	(\$5,000)
CA 100-11-020 (County Administration)	Expenses	100-11-020-33360	Motor Pool Expense		(\$2,298)	(\$9,273)	(\$13,882)	(\$8,000)
CA 100-11-020 (County Administration)	Expenses	100-11-020-33602	Civic Center Utilities		(\$4,708)	(\$9,371)	(\$10,160)	(\$5,500)
CA 100-11-020 (County Administration)	Expenses	100-11-020-60110	Civic Center Rent		\$0	\$0	(\$88,044)	(\$85,516)
				Total Revenues	\$2,670	\$1,950	\$2,800	\$2,800
				Total Expenses			(\$2,429,105)	
			F	und Contribution			(\$2,426,305)	
					•		•	•

### **County Administration**

						FY 2022-23	FY 2023-24
				FY 2020-21	FY 2021-22	Adopted	Recommended
Proposal	Type	Account String	Account Name	Actuals	Actuals	Budget	Budget
CA 100-14-030 (Human Resources)	Expenses	100-14-030-21100	Permanent	\$0	\$0	\$0	(\$341,197)
CA 100-14-030 (Human Resources)	Expenses	100-14-030-22100	Other Employee Benefits	\$0	\$0	\$0	\$0
CA 100-14-030 (Human Resources)	Expenses	100-14-030-22101	Medicare	\$0	\$0	\$0	(\$4,947)
CA 100-14-030 (Human Resources)	Expenses	100-14-030-22103	401a Contributions	\$0	\$0	\$0	(\$2,501)
CA 100-14-030 (Human Resources)	Expenses	100-14-030-22105	State Disability	\$0	\$0	\$0	(\$3,919)
CA 100-14-030 (Human Resources)	Expenses	100-14-030-22106	Unemployment	\$0	\$0	\$0	(\$706)
CA 100-14-030 (Human Resources)	Expenses	100-14-030-22109	Cellphone Stipends	\$0	\$0	\$0	(\$660)
CA 100-14-030 (Human Resources)	Expenses	100-14-030-22110	Health (Medical-Dental-Vision)	\$0	\$0	\$0	(\$60,691)
CA 100-14-030 (Human Resources)	Expenses	100-14-030-22125	PRST Contribution	\$0	\$0	\$0	(\$23,921)
CA 100-14-030 (Human Resources)	Expenses	100-14-030-30500	Workers' Comp Ins Expense	\$0	\$0	\$0	(\$1,250)
CA 100-14-030 (Human Resources)	Expenses	100-14-030-30510	Liability Insurance Expense	\$0	\$0	\$0	(\$4,550)
CA 100-14-030 (Human Resources)	Expenses	100-14-030-32000	Office Expense	\$0	\$0	\$0	(\$7,272)
CA 100-14-030 (Human Resources)	Expenses	100-14-030-32010	TECHNOLOGY EXPENSES	\$0	\$0	\$0	(\$9,290)
CA 100-14-030 (Human Resources)	Expenses	100-14-030-32020	Technology Expense-Software Licenses	\$0	\$0	\$0	(\$24,494)
CA 100-14-030 (Human Resources)	Expenses	100-14-030-32030	Copier Pool	\$0	\$0	\$0	(\$200)
CA 100-14-030 (Human Resources)	Expenses	100-14-030-32360	Consulting Services	\$0	\$0	\$0	(\$35,000)
CA 100-14-030 (Human Resources)	Expenses	100-14-030-32450	Contract Services	\$0	\$0	\$0	\$0
CA 100-14-030 (Human Resources)	Expenses	100-14-030-33140	Recruiting Expenses	\$0	\$0	\$0	(\$42,250)
CA 100-14-030 (Human Resources)	Expenses	100-14-030-33360	Motor Pool Expense	\$0	\$0	\$0	(\$7,000)
			Total Revenues	<b>s</b> \$0	\$0	\$0	\$0
			Total Expense	<b>s</b> \$0	\$0	\$0	(\$569,849)
			Fund Contribution	<b>)</b> \$0	\$0	\$0	(\$569,849)

FY 2022-23 FY 2023-24 FY 2020-21 FY 2021-22 Adopted Recommended **Actuals Budget Budget Proposal** Type **Account String Account Name Actuals** 100-27-465-15499 St: Office Of Emergency Servic \$127,719 \$303,656 CA 100-27-465 (Office of Emergency Management) Revenues \$127,790 \$180,977 100-27-465-15900 \$0 CA 100-27-465 (Office of Emergency Management) Revenues Oth: Other Govt Agencies \$0 \$0 \$0 Prior Year Revenue CA 100-27-465 (Office of Emergency Management) Revenues 100-27-465-17020 \$0 \$0 \$0 \$0 \$0 (\$249,242)CA 100-27-465 (Office of Emergency Management) Expenses 100-27-465-21100 Permanent \$0 \$0 CA 100-27-465 (Office of Emergency Management) Expenses 100-27-465-21103 Education Add-on Pay \$0 \$0 \$0 \$0 CA 100-27-465 (Office of Emergency Management) Expenses 100-27-465-21104 \$0 \$0 \$0 \$0 Bilingual CA 100-27-465 (Office of Emergency Management) Expenses 100-27-465-21106 Cash-outs (Vac, SL, Comp) \$0 \$0 \$0 \$0 CA 100-27-465 (Office of Emergency Management) Expenses 100-27-465-21120 Overtime \$0 \$0 \$0 \$0 \$0 \$0 \$0 \$0 CA 100-27-465 (Office of Emergency Management) Expenses 100-27-465-21130 Auto Allowance 100-27-465-21410 Holiday Pay \$0 \$0 \$0 \$0 CA 100-27-465 (Office of Emergency Management) Expenses 100-27-465-22100 \$0 \$0 \$0 \$0 CA 100-27-465 (Office of Emergency Management) Expenses Other Employee Benefits CA 100-27-465 (Office of Emergency Management) Expenses 100-27-465-22101 Medicare \$0 \$0 \$0 (\$3,614)\$0 \$0 \$0 \$0 CA 100-27-465 (Office of Emergency Management) Expenses 100-27-465-22102 Social Security (FICA) 100-27-465-22103 401a Contributions \$0 \$0 \$0 \$0 CA 100-27-465 (Office of Emergency Management) Expenses \$0 \$0 \$0 CA 100-27-465 (Office of Emergency Management) Expenses 100-27-465-22105 State Disability (\$2,446)CA 100-27-465 (Office of Emergency Management) Expenses 100-27-465-22106 Unemployment \$0 \$0 \$0 (\$424) \$0 \$0 \$0 CA 100-27-465 (Office of Emergency Management) Expenses 100-27-465-22109 Cellphone Stipends (\$1,260)CA 100-27-465 (Office of Emergency Management) Expenses \$0 \$0 \$0 100-27-465-22110 Health (Medical-Dental-Vision) (\$21,526)CA 100-27-465 (Office of Emergency Management) Expenses 100-27-465-22120 Pension \$0 \$0 \$0 (\$147,531)CA 100-27-465 (Office of Emergency Management) Expenses 100-27-465-22125 PRST Contribution \$0 \$0 \$0 (\$17,008)100-27-465-30120 \$0 \$0 \$0 CA 100-27-465 (Office of Emergency Management) Expenses Uniform Allowance \$0 CA 100-27-465 (Office of Emergency Management) Expenses 100-27-465-30280 Telephone/Communications (\$79)\$0 \$0 \$0 \$0 CA 100-27-465 (Office of Emergency Management) Expenses 100-27-465-30500 Workers' Comp Ins Expense \$0 \$0 \$0 CA 100-27-465 (Office of Emergency Management) Expenses 100-27-465-30510 Liability Insurance Expense \$0 \$0 \$0 \$0 Equip Maintenance & Repair (\$25,669)(\$832) (\$127,719)CA 100-27-465 (Office of Emergency Management) Expenses 100-27-465-31200 \$0 CA 100-27-465 (Office of Emergency Management) Expenses \$0 \$0 \$0 (\$195)100-27-465-31700 Membership Fees CA 100-27-465 (Office of Emergency Management) Expenses 100-27-465-32000 Office Expense \$0 \$0 \$0 (\$250) (\$174,553) (\$127,790) CA 100-27-465 (Office of Emergency Management) Expenses 100-27-465-32010 **TECHNOLOGY EXPENSES** \$0 (\$4,272)100-27-465-32030 \$0 CA 100-27-465 (Office of Emergency Management) Expenses Copier Pool \$0 \$0 \$0 CA 100-27-465 (Office of Emergency Management) Expenses \$0 \$0 \$0 \$0 100-27-465-32450 Contract Services 100-27-465-32500 Professional & Specialized Ser CA 100-27-465 (Office of Emergency Management) Expenses \$0 \$0 \$0 \$0 CA 100-27-465 (Office of Emergency Management) Expenses 100-27-465-32860 \$0 \$0 \$0 \$0 Rents & Leases - Other CA 100-27-465 (Office of Emergency Management) Expenses 100-27-465-33100 **Education & Training** \$0 \$0 \$0 (\$500)CA 100-27-465 (Office of Emergency Management) Expenses \$0 \$0 \$0 100-27-465-33120 Special Department Expense \$0 CA 100-27-465 (Office of Emergency Management) Expenses 100-27-465-33350 Travel & Training Expense \$0 \$0 \$0 (\$1,500)CA 100-27-465 (Office of Emergency Management) Expenses 100-27-465-33351 \$0 \$0 \$0 (\$4,000)Vehicle Fuel Costs \$0 \$0 \$0 (\$8,402)CA 100-27-465 (Office of Emergency Management) Expenses 100-27-465-33360 Motor Pool Expense 100-27-465-53030 \$0 CA 100-27-465 (Office of Emergency Management) Expenses Capital Equipment, \$5,000+ \$0 \$0 \$0 CA 100-27-465 (Office of Emergency Management) Expenses 100-27-465-60110 Civic Center Rent \$0 \$0 \$0 \$0 100-27-465-70500 Credit Card Clearing Account \$0 \$0 \$0 \$0 CA 100-27-465 (Office of Emergency Management) Expenses 100-27-465-72960 A-87 Indirect Costs \$0 \$0 \$0 \$0 CA 100-27-465 (Office of Emergency Management) Expenses **Total Revenues** \$127,790 \$180,977 \$127,719 \$303,656 **Total Expenses** (\$200,301) (\$128,622) (\$127,719) (\$462,170)

**Net Cost** 

(\$72,511)

\$52,355

\$0

(\$158,514)

						FY 2022-23	FY 2023-24
				FY 2020-21	FY 2021-22	Adopted	Recommended
Proposal	Type	Account String	Account Name	Actuals	Actuals	Budget	Budget
CA 100-27-251 (Housing)	Expenses	100-27-251-21100	Permanent	\$0	\$0	\$0	(\$106,623)
CA 100-27-251 (Housing)	Expenses	100-27-251-22101	Medicare	\$0	\$0	\$0	(\$1,546)
CA 100-27-251 (Housing)	Expenses	100-27-251-22102	Social Security (FICA)	\$0	\$0	\$0	\$0
CA 100-27-251 (Housing)	Expenses	100-27-251-22103	401a Contributions	\$0	\$0	\$0	\$0
CA 100-27-251 (Housing)	Expenses	100-27-251-22104	Life Insurance	\$0	\$0	\$0	(\$252)
CA 100-27-251 (Housing)	Expenses	100-27-251-22105	State Disability	\$0	\$0	\$0	(\$1,279)
CA 100-27-251 (Housing)	Expenses	100-27-251-22106	Unemployment	\$0	\$0	\$0	(\$245)
CA 100-27-251 (Housing)	Expenses	100-27-251-22109	Cellphone Stipends	\$0	\$0	\$0	\$0
CA 100-27-251 (Housing)	Expenses	100-27-251-22110	Health (Medical-Dental-Vision)	\$0	\$0	\$0	(\$21,526)
CA 100-27-251 (Housing)	Expenses	100-27-251-22120	Pension	\$0	\$0	\$0	(\$31,507)
CA 100-27-251 (Housing)	Expenses	100-27-251-22125	PRST Contribution	\$0	\$0	\$0	(\$7,240)
CA 100-27-251 (Housing)	Expenses	100-27-251-30120	Uniform Allowance	\$0	\$0	\$0	\$0
CA 100-27-251 (Housing)	Expenses	100-27-251-30280	Telephone/Communications	\$0	\$0	\$0	\$0
CA 100-27-251 (Housing)	Expenses	100-27-251-30500	Workers' Comp Ins Expense	\$0	\$0	(\$2,809)	(\$1,250)
CA 100-27-251 (Housing)	Expenses	100-27-251-30510	Liability Insurance Expense	\$0	\$0	(\$1,530)	(\$909)
CA 100-27-251 (Housing)	Expenses	100-27-251-31200	Equip Maintenance & Repair	\$0	\$0	\$0	\$0
CA 100-27-251 (Housing)	Expenses	100-27-251-31400	Building/Land Maint & Repair	\$0	\$0	(\$10,661)	\$0
CA 100-27-251 (Housing)	Expenses	100-27-251-32000	Office Expense	\$0	\$0	\$0	(\$1,000)
CA 100-27-251 (Housing)	Expenses	100-27-251-32010	TECHNOLOGY EXPENSES	\$0	\$0	\$0	\$0
CA 100-27-251 (Housing)	Expenses	100-27-251-32030	Copier Pool	\$0	\$0	\$0	(\$2,000)
CA 100-27-251 (Housing)	Expenses	100-27-251-32360	Consulting Services	\$0	\$0	\$0	\$0
CA 100-27-251 (Housing)	Expenses	100-27-251-32450	Contract Services	\$0	\$0	\$0	(\$5,000)
CA 100-27-251 (Housing)	Expenses	100-27-251-32800	Publications & Legal Notices	\$0	\$0	\$0	\$0
CA 100-27-251 (Housing)	Expenses	100-27-251-33120	Special Department Expense	\$0	\$0	\$0	\$0
CA 100-27-251 (Housing)	Expenses	100-27-251-33350	Travel & Training Expense	\$0	\$0	\$0	(\$2,000)
CA 100-27-251 (Housing)	Expenses	100-27-251-33360	Motor Pool Expense	\$0	\$0	\$0	(\$1,740)
			Total Revenues	\$0	\$0	\$0	\$0

**Total Expenses** 

**Net Cost** 

\$0

(\$15,000)

(\$15,000)

(\$184,118)

(\$184,118)

				FY 2020-21	FY 2021-22	FY 2022-23 Adopted	FY 2023-24 Recommended
Proposal	Type	Account String	Account Name	Actuals	Actuals	Budget	Budget
CA 100-21-076 (Public Defender)	Revenues	100-21-076-13070	Small Claims Advice -Court Fin	\$322	\$246	\$0	\$0
CA 100-21-076 (Public Defender)	Revenues	100-21-076-15437	Realignment Backfill Support	\$376	\$0	\$0	\$0
CA 100-21-076 (Public Defender)	Revenues	100-21-076-15443	St: 2011 Realignment	\$6,499	\$10,321	\$6,000	\$8,000
CA 100-21-076 (Public Defender)	Revenues	100-21-076-16050	Legal Services	\$5,647	\$0	\$6,000	\$0
CA 100-21-076 (Public Defender)	Revenues	100-21-076-16980	Public Defender Contract Fees	\$8,820	\$5,865	\$3,000	\$3,000
CA 100-21-076 (Public Defender)	Revenues	100-21-076-18100	Operating Transfers In	\$0	\$0	\$0	\$0
CA 100-21-076 (Public Defender)	Expenses	100-21-076-32390	Legal Services	(\$7,556)	\$0	\$0	\$0
CA 100-21-076 (Public Defender)	Expenses	100-21-076-32450	Contract Services	(\$532,820)	(\$660,113)	(\$641,868)	(\$700,000)
CA 100-21-076 (Public Defender)	Expenses	100-21-076-32500	Professional & Specialized Ser	(\$132,557)	(\$94,585)	(\$130,000)	(\$50,000)
CA 100-21-076 (Public Defender)	Expenses	100-21-076-33120	Special Department Expense	\$0	(\$46,783)	(\$250,000)	\$0
CA 100-21-076 (Public Defender)	Expenses	100-21-076-72960	A-87 Indirect Costs	\$0	\$0	\$0	\$0
			Total Revenues	\$21,664	\$16,432	\$15,000	\$11,000
			Total Expenses	(\$672,932)	(\$801,481)	(\$1,021,868)	(\$750,000)
			Net Cost	(\$651,269)	(\$785,049)	(\$1,006,868)	(\$739,000)

						FY 2022-23	FY 2023-24
				FY 2020-21	FY 2021-22	Adopted	Recommended
Proposal	Type	Account String	Account Name	Actuals	Actuals	Budget	Budget
CA 100-21-077 (Grand Jury)	Expenses	100-21-077-31010	Jury And Witness Expense	(\$7,674)	(\$633)	(\$3,000)	(\$6,000)
CA 100-21-077 (Grand Jury)	Expenses	100-21-077-32000	Office Expense	(\$1,528)	(\$6,992)	(\$7,000)	(\$7,000)
CA 100-21-077 (Grand Jury)	Expenses	100-21-077-32010	TECHNOLOGY EXPENSES	\$0	(\$7,673)	\$0	\$0
CA 100-21-077 (Grand Jury)	Expenses	100-21-077-32020	Technology Expense-Software Licenses	(\$2,880)	(\$2,880)	(\$3,000)	(\$3,000)
CA 100-21-077 (Grand Jury)	Expenses	100-21-077-32030	Copier Pool	\$0	\$0	\$0	\$0
CA 100-21-077 (Grand Jury)	Expenses	100-21-077-32500	Professional & Specialized Ser	\$0	\$0	\$0	\$0
CA 100-21-077 (Grand Jury)	Expenses	100-21-077-33350	Travel & Training Expense	(\$2,200)	(\$360)	(\$1,000)	(\$2,000)
			Total Revenues	\$ \$0	\$0	\$0	\$0
			Total Expenses	s (\$14,282)	(\$18,538)	(\$14,000)	(\$18,000)
			Net Cost	(\$14,282)	(\$18,538)	(\$14,000)	(\$18,000)

						FY 2022-23	FY 2023-24
				FY 2020-21	FY 2021-22	Adopted	Recommended
Proposal	Type	Account String	Account Name	Actuals	Actuals	Budget	Budget
CA 100-55-073 (Veteran Services)	Revenues	100-55-073-15475	St: Office Of Veteran Affairs	\$0	\$0	\$0	\$0
CA 100-55-073 (Veteran Services)	Expenses	100-55-073-47010	Contributions To Other Governm	(\$39,157)	(\$53,316)	(\$50,000)	(\$63,000)
			Total Revenues	\$0	\$0	\$0	\$0
				•	•	•	, -
			Total Expenses	(\$39,157)	(\$53,316)	(\$50,000)	(\$63,000)
			Net Cost	(\$39,157)	(\$53,316)	(\$50,000)	(\$63,000)

						FY 2022-23	FY 2023-24
				FY 2020-21	FY 2021-22	Adopted	Recommended
Proposal	Type	Account String	Account Name	Actuals	Actuals	Budget	Budget
CA 100-63-072 (Farm Advisor)	Revenues	100-63-072-15029	Fed: Agriculture	\$1,175	\$872	\$0	\$0
CA 100-63-072 (Farm Advisor)	Expenses	100-63-072-32450	Contract Services	(\$44,925)	(\$47,777)	(\$52,497)	(\$50,427)
CA 100-63-072 (Farm Advisor)	Expenses	100-63-072-72960	A-87 Indirect Costs	\$0	\$0	\$0	\$0
			Total Revenues	\$1,175	\$872	\$0	\$0
			Total Expenses	(\$44,925)	(\$47,777)	(\$52,497)	(\$50,427)
			Net Cost	(\$43,750)	(\$46,905)	(\$52,497)	(\$50,427)

						FY 2022-23	FY 2023-24
				FY 2020-21	FY 2021-22	Adopted	Recommended
Proposal	Type	Account String	Account Name	Actuals	Actuals	Budget	Budget
CA 100-26-074 (Ag Commissioner)	Revenues	100-26-074-15430	St: Ag Comm/Weights & Measures	\$100,786	\$146,823	\$146,823	\$100,000
CA 100-26-074 (Ag Commissioner)	Expenses	100-26-074-32500	Professional & Specialized Ser	(\$241,107)	(\$261,605)	(\$253,214)	(\$245,000)
CA 100-26-074 (Ag Commissioner)	Expenses	100-26-074-72960	A-87 Indirect Costs	\$0	\$0	\$0	\$0
			Total Revenues	\$100,786	\$146,823	\$146,823	\$100,000
			Total Expenses	(\$241,107)	(\$261,605)	(\$253,214)	(\$245,000)
			Net Cost	(\$140,321)	(\$114,782)	(\$106,391)	(\$145,000)

				FY 2020-21	FY 2021-22	FY 2022-23 Adopted	FY 2023-24 Recommended
Proposal	Туре	Account String	Account Name	Actuals	Actuals	Budget	Budget
CA 659-10-300 (Workforce Development)	Revenues	659-10-300-14010	Interest Income	\$2,408	\$3,350	\$0	\$0
CA 659-10-300 (Workforce Development)	Revenues	659-10-300-16610	Insurance Loss Prevention Subs	\$0	\$0	\$0	\$0
CA 659-10-300 (Workforce Development)	Revenues	659-10-300-17010	Miscellaneous Revenue	\$60,000	\$60,000	\$60,000	\$60,000
CA 659-10-300 (Workforce Development)	Revenues	659-10-300-17011	Forfeiture Revenue	\$48,518	\$8,001	\$5,000	\$0
CA 659-10-300 (Workforce Development)	Expenses	659-10-300-32360	Consulting Services	\$0	\$0	\$0	\$0
CA 659-10-300 (Workforce Development)	Expenses	659-10-300-32450	Contract Services	(\$17,769)	(\$76,868)	(\$147,500)	(\$117,500)
CA 659-10-300 (Workforce Development)	Expenses	659-10-300-33120	Special Department Expense	\$0	\$0	(\$15,000)	(\$15,000)
CA 659-10-300 (Workforce Development)	Expenses	659-10-300-60110	Civic Center Rent	\$0	\$0	\$0	\$0
			Total Revenues	\$110,926	\$71,351	\$65,000	\$60,000
			Total Expenses	(\$17,769)	(\$76,868)	(\$162,500)	(\$132,500)
			Fund Contribution	\$93,157	(\$5,516)	(\$97,500)	(\$72,500)

						FY 2022-23	FY 2023-24
				FY 2020-21	FY 2021-22	Adopted	Recommended
Proposal	Type	Account String	Account Name	Actuals	Actuals	Budget	Budget
CA 188-27-251 (Affordable Housing)	Revenues	188-27-251-14010	Interest Income	\$18,620	\$9,994	\$10,000	\$10,000
CA 188-27-251 (Affordable Housing)	Revenues	188-27-251-15498	St: Misc State Revenue	\$0	\$0	\$0	\$0
CA 188-27-251 (Affordable Housing)	Revenues	188-27-251-17010	Miscellaneous Revenue	\$0	\$0	\$0	\$0
CA 188-27-251 (Affordable Housing)	Revenues	188-27-251-17160	Housing Mitigation/Fund 99	\$15,081	\$52,238	\$20,000	\$20,000
CA 188-27-251 (Affordable Housing)	Revenues	188-27-251-18050	Sale Of Real Property	\$0	\$0	\$137,000	\$0
CA 188-27-251 (Affordable Housing)	Revenues	188-27-251-18100	Operating Transfers In	\$0	\$0	\$200,000	\$0
CA 188-27-251 (Affordable Housing)	Expenses	188-27-251-21100	Permanent	\$0	(\$35,510)	\$0	\$0
CA 188-27-251 (Affordable Housing)	Expenses	188-27-251-21130	Auto Allowance	\$0	\$0	\$0	\$0
CA 188-27-251 (Affordable Housing)	Expenses	188-27-251-21410	Holiday Pay	\$0	\$0	\$0	\$0
CA 188-27-251 (Affordable Housing)	Expenses	188-27-251-22100	Other Employee Benefits	\$0	(\$4,399)	\$0	\$0
CA 188-27-251 (Affordable Housing)	Expenses	188-27-251-22110	Health (Medical-Dental-Vision)	\$0	(\$8,273)	\$0	\$0
CA 188-27-251 (Affordable Housing)	Expenses	188-27-251-22120	Pension	\$0	(\$23,853)	\$0	\$0
CA 188-27-251 (Affordable Housing)	Expenses	188-27-251-30120	Uniform Allowance	\$0	\$0	\$0	\$0
CA 188-27-251 (Affordable Housing)	Expenses	188-27-251-30280	Telephone/Communications	\$0	(\$407)	(\$1,200)	\$0
CA 188-27-251 (Affordable Housing)	Expenses	188-27-251-32390	Legal Services	(\$9,066)	(\$19,445)	(\$25,000)	(\$10,000)
CA 188-27-251 (Affordable Housing)	Expenses	188-27-251-32450	Contract Services	(\$153,431)	\$0	(\$150,000)	(\$150,000)
CA 188-27-251 (Affordable Housing)	Expenses	188-27-251-33135	Special Dept - Loan Disbursements	\$0	\$0	\$0	\$0
CA 188-27-251 (Affordable Housing)	Expenses	188-27-251-41100	Support & Care Of Persons	\$0	\$0	\$0	\$0
CA 188-27-251 (Affordable Housing)	Expenses	188-27-251-53022	Fixed Assets: Buildings	\$0	\$0	(\$100,000)	(\$100,000)
			Total Revenues	\$33,701	\$62,232	\$367,000	\$30,000
			Total Expenses	(\$162,497)	(\$91,886)	(\$276,200)	(\$260,000)
			Fund Contribution	(\$128,796)	(\$29,654)	\$90,800	(\$230,000)

						FY 2022-23	FY 2023-24
				FY 2020-21	FY 2021-22	Adopted	Recommended
Proposal	Type	Account String	Account Name	Actuals	Actuals	Budget	Budget
CA 185-00-000 (CDBG/HOME Grants)	Revenues	185-00-000-14010	Interest Income	(\$485)	\$2,085	\$0	\$0
CA 185-00-000 (CDBG/HOME Grants)	Revenues	185-00-000-15501	Fed: Cdbg Housing Grant	\$55,347	\$90,126	\$0	\$0
CA 185-00-000 (CDBG/HOME Grants)	Revenues	185-00-000-15505	Fed: FTHB Housing Grant	\$0	\$0	\$500,000	\$500,000
CA 185-00-000 (CDBG/HOME Grants)	Revenues	185-00-000-17500	Loan Repayments	\$0	\$0	\$0	\$0
CA 185-00-000 (CDBG/HOME Grants)	Expenses	185-00-000-21100	Permanent	(\$5,280)	(\$3,155)	\$0	\$0
• • • • • • • • • • • • • • • • • • • •	•				• • • • •		•
CA 185-00-000 (CDBG/HOME Grants)	Expenses	185-00-000-22100	Other Employee Benefits	\$0	\$0	\$0	\$0
CA 185-00-000 (CDBG/HOME Grants)	Expenses	185-00-000-32450	Contract Services	(\$50,066)	(\$145,646)	\$0	\$0
CA 185-00-000 (CDBG/HOME Grants)	Expenses	185-00-000-32506	Professional & Specialized Ser-Inmat	t \$0	\$0	\$0	\$0
CA 185-00-000 (CDBG/HOME Grants)	Expenses	185-00-000-33120	Special Department Expense	\$0	\$0	(\$500,000)	(\$500,000)
CA 185-00-000 (CDBG/HOME Grants)	Expenses	185-00-000-33135	Special Dept - Loan Disbursements	\$0	\$0	\$0	\$0
CA 185-00-000 (CDBG/HOME Grants)	Expenses	185-00-000-52011	Buildings & Improvements	\$0	\$0	\$0	\$0
CA 185-00-000 (CDBG/HOME Grants)	Expenses	185-00-000-60110	Civic Center Rent	\$0	\$0	\$0	\$0
			Total Revenues	\$54,862	\$92,211	\$500,000	\$500,000
			Total Expenses				
			Fund Contribution		(\$56,590)	\$0	\$0

						FY 2022-23	FY 2023-24
				FY 2020-21	FY 2021-22	Adopted	Recommended
Proposal	Type	Account String	Account Name	Actuals	Actuals	Budget	Budget
CA 160-10-225 (CSA 1)	Revenues	160-10-225-10020	Prop Tax -Current Secured	\$189,474	\$206,179	\$190,000	\$204,000
CA 160-10-225 (CSA 1)	Revenues	160-10-225-10030	Prop Tax -Current Unsecured	\$0	\$0	\$13,300	\$0
CA 160-10-225 (CSA 1)	Revenues	160-10-225-14010	Interest Income	\$5,620	\$7,442	\$2,000	\$4,000
CA 160-10-225 (CSA 1)	Revenues	160-10-225-14080	Repeater Tower Rent	\$3,618	\$4,746	\$0	\$3,000
CA 160-10-225 (CSA 1)	Revenues	160-10-225-15601	Fed: Fcc Grant	\$0	\$0	\$0	\$0
CA 160-10-225 (CSA 1)	Revenues	160-10-225-16055	Special Assessments	\$0	\$0	\$0	\$0
CA 160-10-225 (CSA 1)	Revenues	160-10-225-16215	Community Garden Fees	\$125	\$0	\$100	\$0
CA 160-10-225 (CSA 1)	Revenues	160-10-225-16216	Community Citizen Program Fees	\$0	\$0	\$0	\$0
CA 160-10-225 (CSA 1)	Revenues	160-10-225-17010	Miscellaneous Revenue	\$0	\$0	\$7,500	\$0
CA 160-10-225 (CSA 1)	Revenues	160-10-225-17050	Donations & Contributions	\$0	\$0	\$0	\$0
CA 160-10-225 (CSA 1)	Expenses	160-10-225-21100	Permanent	(\$1,063)	(\$8,861)	(\$12,313)	(\$17,000)
CA 160-10-225 (CSA 1)	Expenses	160-10-225-22100	Other Employee Benefits	(\$92)	(\$778)	(\$2,205)	(\$3,000)
CA 160-10-225 (CSA 1)	Expenses	160-10-225-30280	Telephone/Communications	\$0	\$0	\$0	\$0
CA 160-10-225 (CSA 1)	Expenses	160-10-225-31200	Equip Maintenance & Repair	\$0	\$0	\$0	\$0
CA 160-10-225 (CSA 1)	Expenses	160-10-225-31400	Building/Land Maint & Repair	\$0	(\$35,982)	(\$50,000)	(\$280,000)
CA 160-10-225 (CSA 1)	Expenses	160-10-225-32000	Office Expense	(\$713)	(\$591)	(\$600)	(\$1,000)
CA 160-10-225 (CSA 1)	Expenses	160-10-225-32010	TECHNOLOGY EXPENSES	\$0	\$0	\$0	\$0
CA 160-10-225 (CSA 1)	Expenses	160-10-225-32030	Copier Pool	\$0	\$0	\$0	\$0
CA 160-10-225 (CSA 1)	Expenses	160-10-225-32450	Contract Services	\$0	(\$1,560)	(\$10,000)	(\$10,000)
CA 160-10-225 (CSA 1)	Expenses	160-10-225-32500	Professional & Specialized Ser	(\$11,553)	(\$13,096)	(\$20,000)	(\$20,000)
CA 160-10-225 (CSA 1)	Expenses	160-10-225-32860	Rents & Leases - Other	(\$169)	\$0	\$0	\$0
CA 160-10-225 (CSA 1)	Expenses	160-10-225-32950	Rents & Leases - Real Property	(\$1,800)	(\$1,200)	(\$1,200)	(\$1,200)
CA 160-10-225 (CSA 1)	Expenses	160-10-225-33120	Special Department Expense	(\$1 <i>,</i> 795)	(\$3 <i>,</i> 967)	(\$5,000)	(\$10,500)
CA 160-10-225 (CSA 1)	Expenses	160-10-225-33600	Utilities	(\$2 <i>,</i> 767)	(\$2,632)	(\$1,000)	(\$6,800)
CA 160-10-225 (CSA 1)	Expenses	160-10-225-52010	Land & Improvements	\$0	\$0	(\$7,500)	(\$400,000)
CA 160-10-225 (CSA 1)	Expenses	160-10-225-53030	Capital Equipment, \$5,000+	\$0	\$0	(\$250,000)	\$0
CA 160-10-225 (CSA 1)	Expenses	160-10-225-60110	Civic Center Rent	\$0	\$0	\$0	\$0
CA 160-10-225 (CSA 1)	Expenses	160-10-225-91010	Contingency	\$0	(\$2,828)	(\$10,000)	(\$61,500)
			Total Revenues	\$198,837	\$218,368	\$212,900	\$211,000
			Total Expenses	. ,			
			Net Cost		\$146,873	(\$156,917)	

						FY 2022-23	FY 2023-24
				FY 2020-21	FY 2021-22	Adopted	Recommended
Proposal	Type	Account String	Account Name	Actuals	Actuals	Budget	Budget
CA 162-10-226 (CSA 2)	Revenues	162-10-226-10020	Prop Tax -Current Secured	\$0	\$0	\$0	\$0
CA 162-10-226 (CSA 2)	Revenues	162-10-226-14010	Interest Income	\$3,084	\$2,917	\$0	\$2,500
CA 162-10-226 (CSA 2)	Revenues	162-10-226-15601	Fed: Fcc Grant	\$0	\$0	\$0	\$0
CA 162-10-226 (CSA 2)	Revenues	162-10-226-16055	Special Assessments	\$1,697	\$119	\$0	\$0
CA 162-10-226 (CSA 2)	Revenues	162-10-226-17010	Miscellaneous Revenue	\$0	\$0	\$0	\$0
CA 162-10-226 (CSA 2)	Revenues	162-10-226-18010	Sale Of Surplus Assets	\$0	\$0	\$0	\$0
CA 162-10-226 (CSA 2)	Revenues	162-10-226-18020	Sale Of Surplus Supplies/Equip	\$0	\$0	\$0	\$0
CA 162-10-226 (CSA 2)	Expenses	162-10-226-21100	Permanent	\$0	\$0	\$0	\$0
CA 162-10-226 (CSA 2)	Expenses	162-10-226-22100	Other Employee Benefits	\$0	\$0	\$0	\$0
CA 162-10-226 (CSA 2)	Expenses	162-10-226-30280	Telephone/Communications	\$0	\$0	\$0	\$0
CA 162-10-226 (CSA 2)	Expenses	162-10-226-31200	Equip Maintenance & Repair	\$0	\$0	\$0	(\$10,000)
CA 162-10-226 (CSA 2)	Expenses	162-10-226-32010	TECHNOLOGY EXPENSES	\$0	\$0	\$0	\$0
CA 162-10-226 (CSA 2)	Expenses	162-10-226-32030	Copier Pool	\$0	\$0	\$0	\$0
CA 162-10-226 (CSA 2)	Expenses	162-10-226-32450	Contract Services	\$0	\$0	\$0	(\$50,000)
CA 162-10-226 (CSA 2)	Expenses	162-10-226-32500	Professional & Specialized Ser	\$0	\$0	\$0	\$0
CA 162-10-226 (CSA 2)	Expenses	162-10-226-33120	Special Department Expense	\$0	\$0	\$0	(\$2,500)
CA 162-10-226 (CSA 2)	Expenses	162-10-226-33600	Utilities	\$0	\$0	\$0	(\$1,000)
CA 162-10-226 (CSA 2)	Expenses	162-10-226-53030	Capital Equipment, \$5,000+	\$0	\$0	\$0	\$0
CA 162-10-226 (CSA 2)	Expenses	162-10-226-91010	Contingency	\$0	\$0	\$0	\$0
			Total Revenues	, ,	\$3,036	\$0	\$2,500
			Total Expenses		\$0	\$0	
			Net Cost	\$4,780	\$3,036	\$0	(\$61,000)

							FY 2022-23	FY 2023-24
					FY 2020-21	FY 2021-22	Adopted	Recommended
Proposal	Type	Account String	Account Name		Actuals	Actuals	Budget	Budget
CC 100-13-120 (County Counsel)	Revenues	100-13-120-15900	Oth: Other Govt Agencies		\$300	\$0	\$0	\$0
CC 100-13-120 (County Counsel)	Revenues	100-13-120-15900	Prop Tax Admin & Collection Fe		\$1,957	\$1,285	\$3,000	\$1,285
CC 100-13-120 (County Counsel)	Revenues	100-13-120-16016	SB 2 Reimbursement		\$1,937	\$1,285	\$3,000	\$1,283
CC 100-13-120 (County Counsel)	Revenues	100-13-120-16103	Professional Service Fees		\$19,464	\$2,796	\$2,000	\$2,000
CC 100-13-120 (County Counsel)	Revenues	100-13-120-10371	Miscellaneous Revenue		\$19,404	\$2,790	\$2,000	\$2,000 \$0
CC 100-13-120 (County Counsel)	Revenues	100-13-120-17010	A-87 Indirect Costs		\$0 \$0	\$0 \$0	\$0 \$0	\$0 \$0
cc 100-13-120 (county counsel)	Revenues	100-13-120-18900	A-67 munect costs		<b>J</b> U	<b>3</b> 0	ÇÜ	<b>3</b> 0
CC 100-13-120 (County Counsel)	Expenses	100-13-120-21100	Permanent		(\$616,902)	(\$653,101)	(\$686,856)	(\$730,567)
CC 100-13-120 (County Counsel)	Expenses	100-13-120-21103	Education Add-on Pay		\$0	\$0	\$0	\$0
CC 100-13-120 (County Counsel)	Expenses	100-13-120-21104	Bilingual		\$0	\$0	\$0	\$0
CC 100-13-120 (County Counsel)	Expenses	100-13-120-21106	Cash-outs (Vac, SL, Comp)		\$0	\$0	\$0	(\$5,878)
CC 100-13-120 (County Counsel)	Expenses	100-13-120-21130	Auto Allowance		\$0	\$0	\$0	\$0
CC 100-13-120 (County Counsel)	Expenses	100-13-120-21410	Holiday Pay		\$0	\$0	\$0	\$0
CC 100-13-120 (County Counsel)	Expenses	100-13-120-22100	Other Employee Benefits		(\$86,120)	(\$74,705)	(\$31,424)	
CC 100-13-120 (County Counsel)	Expenses	100-13-120-22101	Medicare		\$0	\$0	\$0	(\$10,678)
CC 100-13-120 (County Counsel)	Expenses		Social Security (FICA)		\$0	\$0	\$0	(\$440)
CC 100-13-120 (County Counsel)	Expenses	100-13-120-22103	401a Contributions		\$0	\$0	\$0	(\$13,316)
CC 100-13-120 (County Counsel)	Expenses	100-13-120-22104	Life Insurance		\$0	\$0	\$0	(\$815)
CC 100-13-120 (County Counsel)	Expenses	100-13-120-22105	State Disability		\$0	\$0 \$0	\$0 \$0	(\$7,146)
CC 100-13-120 (County Counsel)	Expenses	100-13-120-22106	Unemployment		\$0	\$0 \$0	\$0 \$0	(\$1,189)
CC 100-13-120 (County Counsel)	Expenses	100-13-120-22100	Cellphone Stipends		\$0 \$0	\$0 \$0	\$0 \$0	(\$6,300)
, , ,			•					
CC 100-13-120 (County Counsel)	Expenses	100-13-120-22110	Health (Medical-Dental-Vision)		(\$48,216)	(\$55,392)	(\$105,430)	** *
CC 100-13-120 (County Counsel)	Expenses	100-13-120-22120	Pension		(\$171,540)	(\$178,999)	(\$196,815)	
CC 100-13-120 (County Counsel)	Expenses	100-13-120-22125	PRST Contribution		\$0	\$0	(\$50,419)	
CC 100-13-120 (County Counsel)	Expenses	100-13-120-30280	Telephone/Communications		(\$3,162)	(\$2,262)	(\$1,800)	
CC 100-13-120 (County Counsel)	Expenses	100-13-120-30500	Workers' Comp Ins Expense		(\$6,240)	(\$6,841)	(\$6,543)	
CC 100-13-120 (County Counsel)	Expenses	100-13-120-30510	Liability Insurance Expense		(\$3,738)	(\$4,778)	(\$5,073)	
CC 100-13-120 (County Counsel)	Expenses	100-13-120-31200	Equip Maintenance & Repair		\$0	\$0	\$0	\$0
CC 100-13-120 (County Counsel)	Expenses	100-13-120-31400	Building/Land Maint & Repair		\$0	\$0	\$0	\$0
CC 100-13-120 (County Counsel)	Expenses	100-13-120-31700	Membership Fees		(\$4,661)	(\$4,501)	(\$6,500)	
CC 100-13-120 (County Counsel)	Expenses	100-13-120-32000	Office Expense		(\$5,974)		(\$7,000)	
CC 100-13-120 (County Counsel)	Expenses	100-13-120-32010	TECHNOLOGY EXPENSES		(\$5,765)	(\$9,487)	(\$10,378)	(\$11,257)
CC 100-13-120 (County Counsel)	Expenses	100-13-120-32020	Technology Expense-Software	icenses	\$0	\$0	\$0	\$0
CC 100-13-120 (County Counsel)	Expenses	100-13-120-32030	Copier Pool		\$0	\$0	(\$2,680)	(\$2,640)
CC 100-13-120 (County Counsel)	Expenses	100-13-120-32360	Consulting Services		\$0	\$0	\$0	\$0
CC 100-13-120 (County Counsel)	Expenses	100-13-120-32390	Legal Services		(\$65,106)	(\$81,612)	(\$50,000)	(\$50,000)
CC 100-13-120 (County Counsel)	Expenses	100-13-120-32450	Contract Services		(\$726)	\$0	(\$2,000)	(\$2,000)
CC 100-13-120 (County Counsel)	Expenses	100-13-120-32500	Professional & Specialized Ser		\$0	\$0	\$0	\$0
CC 100-13-120 (County Counsel)	Expenses	100-13-120-32950	Rents & Leases - Real Property		\$0	\$0	\$0	\$0
CC 100-13-120 (County Counsel)	Expenses	100-13-120-33120	Special Department Expense		(\$15,239)	(\$15,024)	(\$13,750)	(\$13,000)
CC 100-13-120 (County Counsel)	Expenses	100-13-120-33350	Travel & Training Expense		(\$4,313)	(\$10,318)	(\$15,000)	
CC 100-13-120 (County Counsel)	Expenses	100-13-120-33351	• .		(\$401)	(\$48)	(\$2,000)	
CC 100-13-120 (County Counsel)	Expenses		Motor Pool Expense		(\$1,716)			
CC 100-13-120 (County Counsel)	Expenses	100-13-120-33602	Civic Center Utilities		(\$4,385)	(\$4,943)	(\$6,223)	
CC 100-13-120 (County Counsel)	Expenses	100-13-120-53030	Capital Equipment, \$5,000+		\$0	\$0	\$0	\$0
CC 100-13-120 (County Counsel)	Expenses	100-13-120-60110			\$0	\$0	(\$78,316)	
20 200 10 120 (county country)	-Apenico	100 10 120 00110	Citie Content Neme		γo	ÇÜ	(7,0,010)	(7,7,332)
				<b>Total Revenues</b>	\$21,721	\$4,081	\$5,000	\$3,285
				<b>Total Expenses</b>	(\$1,044,205)	(\$1,109,139)	(\$1,281,667)	(\$1,366,852)
			F	und Contribution	(\$1,022,484)	(\$1,105,058)	(\$1,276,667)	(\$1,363,567)

						EV 2022 22	EV 2022 24
				EV 2020 24	EV 2024 22	FY 2022-23	FY 2023-24
Droposal	Tuno	Account String	Account Name	FY 2020-21 Actuals	FY 2021-22 Actuals	Adopted	Recommended
Proposal	Туре	Account String				Budget	Budget
CC 652-10-30 (Insurance ISF)	Revenues	652-10-300-14010	Interest Income	\$8,602	\$7,321	\$1,684	\$7,000
CC 652-10-30 (Insurance ISF)	Revenues	652-10-300-14020	Unrealized Gain/Loss	\$1,041,603	\$341,872	\$0	\$0
CC 652-10-30 (Insurance ISF)	Revenues	652-10-300-16610	Insurance Loss Prevention Subs	\$0	\$10,000	\$10,000	\$10,000
CC 652-10-30 (Insurance ISF)	Revenues	652-10-300-17110	Employee Wellness Contribution	\$30,899	\$33,115	\$27,000	\$20,000
CC 652-10-30 (Insurance ISF)	Revenues	652-10-300-17120	Miscellaneous Reimbursements	\$0	\$0	\$0	\$0
CC 652-10-30 (Insurance ISF)	Revenues	652-10-300-17121	Dept Insurance Revenue	\$2,159,441	\$2,214,025	\$2,261,675	\$2,300,274
CC 652-10-30 (Insurance ISF)	Revenues	652-10-300-17125	Dental Premium Revenue	\$0	\$361,531	\$270,000	\$232,685
CC 652-10-30 (Insurance ISF)	Expenses	652-10-300-21100	Permanent	(\$93,455)	(\$105,906)	(\$114,981)	(\$111,952)
CC 652-10-30 (Insurance ISF)	Expenses	652-10-300-22100	Other Employee Benefits	(\$14,126)	(\$13,810)	(\$6,263)	\$0
CC 652-10-30 (Insurance ISF)	Expenses	652-10-300-22101	Medicare	\$0	\$0	\$0	(\$1,623)
CC 652-10-30 (Insurance ISF)	Expenses	652-10-300-22103	401a Contributions	\$0	\$0	\$0	(\$3,359)
CC 652-10-30 (Insurance ISF)	Expenses	652-10-300-22105	State Disability	\$0	\$0	\$0	(\$1,343)
CC 652-10-30 (Insurance ISF)	Expenses	652-10-300-22106	Unemployment	\$0	\$0	\$0	(\$250)
CC 652-10-30 (Insurance ISF)	Expenses	652-10-300-22109	Cellphone Stipends	\$0	\$0	\$0	(\$1,260)
CC 652-10-30 (Insurance ISF)	Expenses	652-10-300-22110	Health (Medical-Dental-Vision)	(\$8,244)	(\$8,352)	(\$9,313)	(\$21,526)
CC 652-10-30 (Insurance ISF)	Expenses	652-10-300-22120	Pension	(\$26,615)	(\$29,009)	(\$30,264)	(\$33,082)
CC 652-10-30 (Insurance ISF)	Expenses	652-10-300-30280	Telephone/Communications	(\$882)	(\$897)	(\$900)	\$0
CC 652-10-30 (Insurance ISF)	Expenses	652-10-300-30500	Workers' Comp Ins Expense	(\$1,262,330)	(\$1,251,551)	(\$1,434,303)	(\$1,268,764)
CC 652-10-30 (Insurance ISF)	Expenses	652-10-300-30510	Liability Insurance Expense	(\$758,620)	(\$730,098)	(\$828,681)	(\$1,031,510)
CC 652-10-30 (Insurance ISF)	Expenses	652-10-300-32000	Office Expense	\$0	(\$54)	(\$100)	(\$200)
CC 652-10-30 (Insurance ISF)	Expenses	652-10-300-32010	TECHNOLOGY EXPENSES	\$0	\$0	(\$2,326)	(\$2,391)
CC 652-10-30 (Insurance ISF)	Expenses	652-10-300-32450	Contract Services	(\$24,387)	(\$51,939)	(\$70,000)	(\$55,000)
CC 652-10-30 (Insurance ISF)	Expenses	652-10-300-33120	Special Department Expense	(\$2,239)	(\$4,267)	(\$15,000)	(\$20,000)
CC 652-10-30 (Insurance ISF)	Expenses	652-10-300-33350	Travel & Training Expense	\$0	(\$446)	(\$3,500)	(\$3,500)
CC 652-10-30 (Insurance ISF)	Expenses	652-10-300-33360	Motor Pool Expense	\$0	(\$63)	(\$1,100)	(\$500)
CC 652-10-30 (Insurance ISF)	Expenses	652-10-300-35100	Liability Claims	\$228,330	(\$365,289)	\$0	\$0
CC 652-10-30 (Insurance ISF)	Expenses	652-10-300-35120	Dental Claims	\$0	(\$216,760)	(\$270,000)	(\$225,000)
CC 652-10-30 (Insurance ISF)	Expenses	652-10-300-72960	A-87 Indirect Costs	(\$54,417)	(\$37,072)	(\$57,138)	(\$83,208)
			Total Revenues	\$3,240,544	\$2,967,864	¢2 E70 2E0	\$2,569,959
						\$2,570,359	
			Total Expenses	(\$2,016,984)	(\$2,815,512)	(\$2,843,869)	
			Fund Contribution	\$1,223,560	\$152,352	(\$273,510)	(\$294,509)

# **County Counsel**

						FY 2022-23	FY 2023-24
				FY 2020-21	FY 2021-22	Adopted	Recommended
Proposal	Туре	Account String	Account Name	Actuals	Actuals	Budget	Budget
CC 156-21-078 (Law Library)	Revenues	156-21-078-14010	Interest Income	\$460	\$494	\$0	\$0
CC 156-21-078 (Law Library)	Revenues	156-21-078-17010	Miscellaneous Revenue	\$4,793	\$5,344	\$3,000	\$3,000
CC 156-21-078 (Law Library)	Revenues	156-21-078-18100	Operating Transfers In	\$0	\$0	\$0	\$0
CC 156-21-078 (Law Library)	Expenses	156-21-078-20010	Expenditures	\$0	(\$6,310)	(\$13,150)	(\$13,150)
			Total Revenues	\$5,253	\$5,838	\$3,000	\$3,000
			Total Expenses	\$0	(\$6,310)	(\$13,150)	(\$13,150)
			Fund Contribution	\$5,253	(\$472)	(\$10.150)	(\$10.150)

						FY 2022-23	FY 2023-24
				FY 2020-21	FY 2021-22	Adopted	Recommended
Proposal	Туре	Account String		Actuals	Actuals	Budget	Budget
DA 100-21-430 (District Attorney)		100-21-430-15091	St: Motor Veh-Theft Prevention	\$16,091	\$15,550	\$15,000	\$15,000
DA 100-21-430 (District Attorney)	Revenues	100-21-430-15300	St: Cops	\$5,895	\$6,127	\$5,900	\$5,000
DA 100-21-430 (District Attorney)	Revenues	100-21-430-15310	St: Pub Safety-Prop 172 Sales	\$172,156	\$199,543	\$198,338	\$233,663
DA 100-21-430 (District Attorney)	Revenues	100-21-430-15443	St: 2011 Realignment	\$6,499	\$10,321	\$7,166	\$8,000
DA 100-21-430 (District Attorney)	Revenues	100-21-430-16199	Charges for Services - Interfund Transfers	\$0	\$0	\$10,000	\$1,786
DA 100-21-430 (District Attorney)		100-21-430-16270	Welfare Fraud Investigation Re	\$50,000	\$50,000	\$50,000	\$50,000
DA 100-21-430 (District Attorney)		100-21-430-16280	Discovery Fees	\$190	\$215	\$200	\$0
DA 100-21-430 (District Attorney)	Revenues	100-21-430-18100	Operating Transfers In	\$0	\$0	\$106,325	\$0
DA 100-21-430 (District Attorney)	Expenses	100-21-430-21100	Permanent	(\$778,551)	(\$853,185)	(\$951,511)	(\$959,802)
DA 100-21-430 (District Attorney)		100-21-430-21103	Education Add-on Pay	\$0	\$0	\$0	\$0
DA 100-21-430 (District Attorney)	Expenses	100-21-430-21104	Bilingual	\$0	\$0	\$0	\$0
DA 100-21-430 (District Attorney)	Expenses	100-21-430-21106	Cash-outs (Vac, SL, Comp)	\$0	\$0	\$0	(\$70,934)
DA 100-21-430 (District Attorney)	Expenses	100-21-430-21120	Overtime	(\$784)	(\$2,552)	(\$6,000)	(\$6,000)
DA 100-21-430 (District Attorney)	Expenses	100-21-430-21130	Auto Allowance	\$0	\$0	\$0	\$0
DA 100-21-430 (District Attorney)	Expenses	100-21-430-21410	Holiday Pay	\$0	\$0	\$0	\$0
DA 100-21-430 (District Attorney)	Expenses	100-21-430-22100	Other Employee Benefits	(\$73,329)	(\$68,351)	(\$39,973)	\$0
DA 100-21-430 (District Attorney)	Expenses	100-21-430-22101	Medicare	\$0	\$0	\$0	(\$14,739)
DA 100-21-430 (District Attorney)	Expenses	100-21-430-22102	Social Security (FICA)	\$0	\$0	\$0	\$0
DA 100-21-430 (District Attorney)		100-21-430-22103	401a Contributions	\$0	\$0	\$0	(\$15,649)
DA 100-21-430 (District Attorney)	•	100-21-430-22105	State Disability	\$0	\$0	\$0	(\$11,211)
DA 100-21-430 (District Attorney)		100-21-430-22106	Unemployment	\$0	\$0	\$0	(\$1,894)
DA 100-21-430 (District Attorney)		100-21-430-22109	Cellphone Stipends	\$0	\$0	\$0	(\$5,100)
DA 100-21-430 (District Attorney)		100-21-430-22110	Health (Medical-Dental-Vision)	(\$116,768)	(\$116,428)	(\$120,143)	
DA 100-21-430 (District Attorney)		100-21-430-22120	Pension	(\$332,382)	(\$404,792)	(\$440,349)	
DA 100-21-430 (District Attorney)	•	100-21-430-22125	PRST Contribution	\$0	\$0	(\$69,071)	
DA 100-21-430 (District Attorney)		100-21-430-30120	Uniform Allowance	\$0 (\$6.366)	\$0 (\$6.180)	\$0 (\$9.311)	\$0 (\$3.500)
DA 100-21-430 (District Attorney)		100-21-430-30280	Telephone/Communications	(\$6,266)			
DA 100-21-430 (District Attorney) DA 100-21-430 (District Attorney)		100-21-430-30500 100-21-430-30510	Workers' Comp Ins Expense Liability Insurance Expense	(\$55,573)			
DA 100-21-430 (District Attorney)		100-21-430-30310	Jury And Witness Expense	(\$7,800) (\$2,024)	(\$10,323) (\$7,875)	(\$32,000)	
DA 100-21-430 (District Attorney)	•	100-21-430-31010	Equip Maintenance & Repair	\$0	(\$7,675) \$0	\$0	\$0
DA 100-21-430 (District Attorney)		100-21-430-31400	Building/Land Maint & Repair	\$0	\$0	\$0	\$0
DA 100-21-430 (District Attorney)		100-21-430-31700	Membership Fees	(\$5,873)		(\$5,800)	
DA 100-21-430 (District Attorney)		100-21-430-32000	Office Expense	(\$7,355)	(\$12,333)	(\$14,000)	
DA 100-21-430 (District Attorney)		100-21-430-32010	TECHNOLOGY EXPENSES	(\$12,123)	(\$16,040)	(\$19,783)	
DA 100-21-430 (District Attorney)	Expenses	100-21-430-32020	Technology Expense-Software Licenses	\$0	\$0	\$0	\$0
DA 100-21-430 (District Attorney)	Expenses	100-21-430-32030	Copier Pool	\$0	\$0	(\$5,417)	(\$5,187)
DA 100-21-430 (District Attorney)	Expenses	100-21-430-32360	Consulting Services	\$0	\$0	\$0	\$0
DA 100-21-430 (District Attorney)	Expenses	100-21-430-32450	Contract Services	(\$30,000)	\$0	(\$30,000)	(\$80,400)
DA 100-21-430 (District Attorney)	Expenses	100-21-430-32500	Professional & Specialized Ser	\$0	\$0	\$0	\$0
DA 100-21-430 (District Attorney)	Expenses	100-21-430-32800	Publications & Legal Notices	(\$11,826)	(\$10,690)	(\$12,500)	(\$17,500)
DA 100-21-430 (District Attorney)		100-21-430-32950	Rents & Leases - Real Property	\$51,325	\$0	\$0	\$0
DA 100-21-430 (District Attorney)		100-21-430-33120	Special Department Expense	(\$7,171)	(\$4,507)	(\$7,000)	(\$12,000)
DA 100-21-430 (District Attorney)		100-21-430-33125	Spec Dept-Da Public Relations	\$0	\$0	\$0	\$0
DA 100-21-430 (District Attorney)		100-21-430-33126	Spec Dept-Inmate Welfare	\$0	\$0	\$0	\$0
DA 100-21-430 (District Attorney)		100-21-430-33199	Special Dept Expense - Interfund Transfers	\$0	\$0	\$0	\$0
DA 100-21-430 (District Attorney)		100-21-430-33350	Travel & Training Expense	(\$10,177)		(\$15,000)	
DA 100-21-430 (District Attorney)		100-21-430-33351	Vehicle Fuel Costs	(\$8,037)			
DA 100-21-430 (District Attorney)		100-21-430-33360	Motor Pool Expense	(\$21,464)			
DA 100-21-430 (District Attorney) DA 100-21-430 (District Attorney)		100-21-430-33602 100-21-430-41111	Civic Center Utilities Support & Care of Others - Public Administrator	(\$9,689) \$0	(\$10,922) \$0	(\$13,786) \$0	(\$15,000) \$0
, ,,			• •	\$0 \$0		\$0 \$0	\$0 \$0
DA 100-21-430 (District Attorney) DA 100-21-430 (District Attorney)		100-21-430-53030 100-21-430-60110	Capital Equipment, \$5,000+ Civic Center Rent	\$0 \$0	\$0 \$0	ېن (\$173,079)	
DA 100-21-430 (District Attorney)		100-21-430-00110	Credit Card Clearing Account	\$0 \$0	\$0 \$0	(\$173,079)	(\$170,983)
DA 100-21-430 (District Attorney)		100-21-430-70300	A-87 Indirect Costs	\$0 \$0	\$0 \$0	\$0 \$0	\$0 \$0
	, 5565			70	70	Ţ0	40
			Total Revenues	\$250,830	\$281,756	\$392,929	\$313,449
			Total Expenses	(\$1,445,866)	(\$1,628,712)	(\$2,071,621)	(\$2,273,543)
			Net Cost	(\$1,195,036)	(\$1,346,956)	(\$1,678,692)	(\$1,960,094)

## District Attorney

Proposal	Туре	Account String		FY 2020-21 Actuals	FY 2021-22 Actuals	FY 2022-23 Adopted Budget	FY 2023-24 Recommended Budget
DA 100-56-433 (Victim Witness)	Revenues	100-56-433-15803	Fed: Victim/Witness Grant	\$310,391	\$285,155	\$251,646	\$258,386
DA 100-56-433 (Victim Witness)	Revenues	100-56-433-18100	Operating Transfers In	\$0	\$0	\$0	\$0
DA 100-56-433 (Victim Witness)	Expenses	100-56-433-21100	Permanent	(\$183,421)	(\$164,611)	(\$142,467)	(\$148,561)
DA 100-56-433 (Victim Witness)	Expenses	100-56-433-21120	Overtime	(\$930)	(\$2,750)	(\$1,760)	(\$3,575)
DA 100-56-433 (Victim Witness)	Expenses	100-56-433-22100	Other Employee Benefits	(\$21,440)	(\$19,239)	(\$6,045)	\$0
DA 100-56-433 (Victim Witness)	Expenses	100-56-433-22101	Medicare	\$0	\$0	\$0	(\$1,332)
DA 100-56-433 (Victim Witness)	Expenses	100-56-433-22102	Social Security (FICA)	\$0	\$0	\$0	\$0
DA 100-56-433 (Victim Witness)	Expenses	100-56-433-22103	401a Contributions	\$0	\$0	\$0	(\$1,977)
DA 100-56-433 (Victim Witness)	Expenses	100-56-433-22104	Life Insurance	\$0	\$0	\$0	(\$34)
DA 100-56-433 (Victim Witness)	Expenses	100-56-433-22105	State Disability	\$0	\$0	\$0	(\$1,103)
DA 100-56-433 (Victim Witness)	Expenses	100-56-433-22106	Unemployment	\$0	\$0	\$0	(\$211)
DA 100-56-433 (Victim Witness)	Expenses	100-56-433-22109	Cellphone Stipends	\$0	\$0	\$0	(\$660)
DA 100-56-433 (Victim Witness)	Expenses	100-56-433-22110	Health (Medical-Dental-Vision)	(\$24,087)	(\$23,597)	(\$25,245)	(\$28,797)
DA 100-56-433 (Victim Witness)	Expenses	100-56-433-22120	Pension	(\$52,053)	(\$21,396)	(\$33,721)	(\$19,471)
DA 100-56-433 (Victim Witness)	Expenses	100-56-433-22125	PRST Contribution	\$0	\$0	(\$10,419)	(\$6,319)
DA 100-56-433 (Victim Witness)	Expenses	100-56-433-30120	Uniform Allowance	\$0	\$0	\$0	\$0
DA 100-56-433 (Victim Witness)	Expenses	100-56-433-30280	Telephone/Communications	(\$1,487)	(\$1,519)	(\$1,089)	(\$1,320)
DA 100-56-433 (Victim Witness)	Expenses	100-56-433-30500	Workers' Comp Ins Expense	(\$2,034)	(\$2,004)	(\$2,120)	\$0
DA 100-56-433 (Victim Witness)	Expenses	100-56-433-30510	Liability Insurance Expense	(\$1,015)	(\$894)	(\$859)	\$0
DA 100-56-433 (Victim Witness)	Expenses	100-56-433-32000	Office Expense	(\$15,245)	(\$36,293)	(\$6,000)	(\$5,353)
DA 100-56-433 (Victim Witness)	Expenses	100-56-433-32010	TECHNOLOGY EXPENSES	\$0	\$0	(\$2,029)	(\$6,911)
DA 100-56-433 (Victim Witness)	Expenses	100-56-433-33351	Vehicle Fuel Costs	(\$538)	(\$4,988)	(\$10,798)	(\$10,000)
DA 100-56-433 (Victim Witness)	Expenses	100-56-433-33360	Motor Pool Expense	\$0	(\$16,847)	(\$9,116)	(\$22,881)
			Total Revenues	\$310,391	\$285,155	\$251,646	\$258,386
			Total Expenses	(\$302,250)	(\$294,139)	(\$251,668)	(\$258,505)
			Net Cost	\$8,141	(\$8,984)	(\$22)	(\$119)

#### District Attorney

Proposal DA 106-21-430 (CalMet Program)	Revenues Revenues Revenues	Account String 106-21-430-15530 106-21-430-15802 106-21-430-15819 106-21-430-15900 106-21-430-18100		FY 2020-21 Actuals \$0 \$123,060 \$0 \$0 \$0	FY 2021-22 Actuals \$0 \$123,060 \$0 \$0 \$0	FY 2022-23 Adopted Budget \$0 \$125,000 \$0 \$0	FY 2023-24 Recommended Budget \$0 \$125,000 \$0 \$0 \$0
DA 106-21-430 (CalMet Program)	Expenses Expenses Expenses Expenses Expenses Expenses Expenses Expenses Expenses Expenses Expenses	106-21-430-21100 106-21-430-21120 106-21-430-22100 106-21-430-22110 106-21-430-22120 106-21-430-30280 106-21-430-32000 106-21-430-32000 106-21-430-32030 106-21-430-32950 106-21-430-33120 106-21-430-33141 106-21-430-50100 106-21-430-60110	Permanent Overtime Other Employee Benefits Health (Medical-Dental-Vision) Pension Telephone/Communications Office Expense TECHNOLOGY EXPENSES Copier Pool Rents & Leases - Real Property Special Department Expense Confidential Funds Capital Equipment, \$5,000+ Operating Transfers Out Civic Center Rent  Total Revenues	(\$20,000) \$0 (\$32,000) \$0 \$0 \$0 (\$10,636) \$0 (\$51,325) (\$675) (\$10,643) \$0 \$0	(\$20,000) (\$3,000) (\$32,000) \$0 \$0 \$0 (\$5,845) \$0 \$0 (\$3,840) \$0 (\$51,325) \$0	\$0 \$0 \$0 \$0 \$0 \$0 (\$8,675) \$0 (\$5,000) (\$5,000) \$0 (\$106,325) \$0	\$0 \$0 \$0 (\$5,000) (\$5,000) \$0 \$0 \$0
			Total Expenses Net Cost	(\$125,279) (\$2,219)	(\$116,010) \$7,050	(\$125,000) \$0	(\$70,000) \$55,000

## District Attorney

Proposal	Туре	Account String	Account Name	FY 2020-21 Actuals	FY 2021-22 Actuals	FY 2022-23 Adopted Budget	FY 2023-24 Recommended Budget
DA 155-21-430 (DA Diversion Program)	Revenues	155-21-430-16051	Da Diversion Filing Fees	\$10,750	\$11,510	\$7,000	\$7,000
,			Ü	. ,	. ,	, ,	
DA 155-21-430 (DA Diversion Program)	Expenses	155-21-430-33120	Special Department Expense	(\$4,175)	(\$3,675)	(\$7,000)	(\$7,000)
			Total Revenues	\$10,750	\$11,510	\$7,000	\$7,000
			Total Expenses	(\$4,175)	(\$3,675)	(\$7,000)	(\$7,000)
			Net Cost	\$6,575	\$7,835	\$0	\$0

				EV 2020 21	FY 2021-22		FY 2023-24 Recommended
Proposal	Type	Account String	Account Name	Actuals	Actuals	Budget	Budget
ED 100-19-190 (Economic Development)	Revenues	100-19-190-15504	Fed: Cdbg Housing & Comm Devel	\$0	\$0	\$0	\$0
ED 100-19-190 (Economic Development)	Revenues	100-19-190-16240	Labor Reimbursement	\$2,271	\$0	\$20,000	\$0
LD 100-19-190 (Economic Development)	Nevenues	100-13-130-10240	Labor Kelinbursement	72,211	Ų	720,000	ŞÜ
ED 100-19-190 (Economic Development)	Expenses	100-19-190-21100	Permanent	(\$250,981)	(\$330,647)	(\$299,671)	(\$285,103)
ED 100-19-190 (Economic Development)	Expenses	100-19-190-22100	Other Employee Benefits	(\$38,142)	(\$39,602)	(\$17,236)	\$0
ED 100-19-190 (Economic Development)	Expenses	100-19-190-22101	Medicare	\$0	\$0	\$0	(\$4,134)
ED 100-19-190 (Economic Development)	Expenses	100-19-190-22102	Social Security (FICA)	\$0	\$0	\$0	\$0
ED 100-19-190 (Economic Development)	Expenses	100-19-190-22103	401a Contributions	\$0	\$0	\$0	(\$8,553)
ED 100-19-190 (Economic Development)	Expenses	100-19-190-22105	State Disability	\$0	\$0	\$0	(\$3,421)
ED 100-19-190 (Economic Development)	Expenses	100-19-190-22106	Unemployment	\$0	\$0	\$0	(\$622)
ED 100-19-190 (Economic Development)	Expenses	100-19-190-22109	Cellphone Stipends	\$0	\$0	\$0	(\$3,780)
ED 100-19-190 (Economic Development)	Expenses	100-19-190-22110	Health (Medical-Dental-Vision)	(\$64,956)	(\$61,399)	(\$61,161)	(\$67,470)
ED 100-19-190 (Economic Development)	Expenses	100-19-190-22120	Pension	(\$73,876)	(\$81,627)	(\$84,055)	(\$84,248)
ED 100-19-190 (Economic Development)	Expenses	100-19-190-22125	PRST Contribution	\$0	\$0	(\$21,196)	(\$19,535)
ED 100-19-190 (Economic Development)	Expenses	100-19-190-30120	Uniform Allowance	\$0	\$0	\$0	\$0
ED 100-19-190 (Economic Development)	Expenses	100-19-190-30280	Telephone/Communications	(\$3,604)	(\$3,693)	(\$3,285)	\$0
ED 100-19-190 (Economic Development)	Expenses	100-19-190-30500	Workers' Comp Ins Expense	(\$3,744)	(\$4,105)	(\$4,253)	(\$4,043)
ED 100-19-190 (Economic Development)	Expenses	100-19-190-30510	Liability Insurance Expense	(\$4,543)	(\$7,811)	(\$14,832)	(\$3,424)
ED 100-19-190 (Economic Development)	Expenses	100-19-190-31700	Membership Fees	\$0	(\$500)	(\$550)	(\$550)
ED 100-19-190 (Economic Development)	Expenses	100-19-190-32000	Office Expense	(\$5,924)	(\$2,081)	(\$2,000)	(\$2,000)
ED 100-19-190 (Economic Development)	Expenses	100-19-190-32010	TECHNOLOGY EXPENSES	(\$4,746)	(\$5,323)	(\$7,504)	(\$6,832)
ED 100-19-190 (Economic Development)	Expenses	100-19-190-32020	Technology Expense-Software Licenses	(\$1,005)	(\$1,410)	(\$5,400)	(\$5,400)
ED 100-19-190 (Economic Development)	Expenses	100-19-190-32030	Copier Pool	\$0	\$0	(\$868)	(\$1,098)
ED 100-19-190 (Economic Development)	Expenses	100-19-190-32360	Consulting Services	\$0	\$0	\$0	\$0
ED 100-19-190 (Economic Development)	Expenses	100-19-190-32450	Contract Services	(\$17,731)	(\$39,200)	(\$21,625)	(\$21,625)
ED 100-19-190 (Economic Development)	Expenses	100-19-190-32500	Professional & Specialized Ser	(\$23,037)	(\$3,423)	(\$16,951)	(\$16,951)
ED 100-19-190 (Economic Development)	Expenses	100-19-190-33120	Special Department Expense	(\$1,366)	\$0	\$0	\$0
ED 100-19-190 (Economic Development)	Expenses	100-19-190-33350	Travel & Training Expense	(\$569)	(\$1,300)	(\$9,700)	(\$9,700)
ED 100-19-190 (Economic Development)	Expenses	100-19-190-33351	Vehicle Fuel Costs	(\$835)	(\$996)	(\$1,200)	(\$2,000)
ED 100-19-190 (Economic Development)	Expenses	100-19-190-33360	Motor Pool Expense	(\$1,921)	(\$2,938)	(\$6,670)	(\$8,427)
ED 100-19-190 (Economic Development)	Expenses	100-19-190-33602	Civic Center Utilities	(\$2,401)	(\$2,707)	(\$3,415)	(\$3,415)
ED 100-19-190 (Economic Development)	Expenses	100-19-190-53030	Capital Equipment, \$5,000+	\$0	\$0	\$0	\$0
ED 100-19-190 (Economic Development)	Expenses	100-19-190-60110	Civic Center Rent	, \$0	\$0	(\$43,632)	(\$43,632)
ED 100-19-190 (Economic Development)	Expenses	100-19-190-70500	Credit Card Clearing Account	\$0	\$0	\$0	\$0
ED 100-19-190 (Economic Development)	Expenses	100-19-190-72960	A-87 Indirect Costs	\$0	\$0	\$0	\$0
,	•			, -	, -	, -	, -
			Total Revenues	\$2,271	\$0	\$20,000	\$0
			Total Expenses		(\$588,760)	(\$625,204)	(\$605,963)
			Net Cost	(\$497,110)	(\$588,760)	(\$605,204)	(\$605,963)
							,,,,,,,,,,,,,,,,,,,,,,,,,,,,,,,,,,,,,,,

FY 2022-23 FY 2023-24 FY 2020-21 FY 2021-22 Adopted Recommended Proposal Type **Account String Account Name** Actuals Actuals **Budget Budget** ED 105-19-191 (Tourism) 105-19-191-10100 **Transient Occupancy Tax** \$295,286 \$328,664 \$313,985 \$324,000 Revenues \$3,439 \$1,000 ED 105-19-191 (Tourism) Revenues 105-19-191-14010 Interest Income \$3,404 \$1,000 ED 105-19-191 (Tourism) Revenues 105-19-191-15476 St: Dept Of Parks & Rec \$0 \$0 \$0 \$0 ED 105-19-191 (Tourism) Revenues 105-19-191-15900 Oth: Other Govt Agencies \$0 \$9,840 \$0 \$0 ED 105-19-191 (Tourism) Revenues 105-19-191-16016 General Sale Of Goods \$0 \$0 \$0 \$0 ED 105-19-191 (Tourism) 105-19-191-16499 **Booking Fee Revenue** \$0 \$0 \$0 \$0 Revenues ED 105-19-191 (Tourism) Revenues 105-19-191-16500 Fees For Advertising Space \$25,790 \$0 \$0 \$0 ED 105-19-191 (Tourism) Revenues 105-19-191-17010 Miscellaneous Revenue \$0 \$0 \$9,840 \$0 ED 105-19-191 (Tourism) Revenues 105-19-191-17050 **Donations & Contributions** \$0 \$0 \$0 \$0 ED 105-19-191 (Tourism) 105-19-191-18100 Operating Transfers In \$5,000 \$10,000 \$10,000 \$10,000 Revenues ED 105-19-191 (Tourism) Expenses 105-19-191-30280 Telephone/Communications \$0 \$0 (\$458)(\$458)ED 105-19-191 (Tourism) Expenses 105-19-191-31700 Membership Fees (\$5,967)(\$3.046)(\$4,050)(\$4,899)ED 105-19-191 (Tourism) **Expenses** 105-19-191-32000 Office Expense (\$591)(\$499) (\$1,000)(\$1,000)ED 105-19-191 (Tourism) **Expenses** 105-19-191-32010 **TECHNOLOGY EXPENSES** \$0 \$0 \$0 \$0 Expenses ED 105-19-191 (Tourism) 105-19-191-32020 **Technology Expense-Software Licenses** (\$37,789)(\$22,940)(\$35,600) (\$35,600)ED 105-19-191 (Tourism) Expenses 105-19-191-32030 Copier Pool \$0 \$0 \$0 (\$200)(\$83,461) **Contract Services** (\$73,117)(\$60,000) ED 105-19-191 (Tourism) **Expenses** 105-19-191-32450 (\$59,432) ED 105-19-191 (Tourism) Expenses 105-19-191-32500 Professional & Specialized Ser (\$121,475) (\$178,939) (\$184,900) (\$180,383) ED 105-19-191 (Tourism) Expenses 105-19-191-32800 **Publications & Legal Notices** \$0 \$0 \$0 \$0 **Small Tools & Instruments** \$0 \$0 \$0 \$0 ED 105-19-191 (Tourism) Expenses 105-19-191-33010 ED 105-19-191 (Tourism) Expenses 105-19-191-33120 Special Department Expense \$3.195 (\$32.969) (\$43,000) (\$45,000)ED 105-19-191 (Tourism) Expenses 105-19-191-33350 Travel & Training Expense \$454 (\$20,176)(\$33,900) (\$35,000)ED 105-19-191 (Tourism) Expenses 105-19-191-33351 Vehicle Fuel Costs \$0 \$0 \$0 \$0 ED 105-19-191 (Tourism) 105-19-191-33360 Motor Pool Expense \$0 \$0 \$0 \$0 Expenses ED 105-19-191 (Tourism) Expenses 105-19-191-47010 Contributions To Other Governm \$0 \$0 \$0 \$0 ED 105-19-191 (Tourism) 105-19-191-47020 Contributions To Non-Profit Or \$0 (\$10,000)(\$10,000) (\$10,000)Expenses \$0 ED 105-19-191 (Tourism) Civic Center Rent \$0 \$0 \$0 Expenses 105-19-191-60110 ED 105-19-191 (Tourism) Expenses 105-19-191-70500 Credit Card Clearing Account \$0 \$0 \$0 \$0 \$0 \$0 \$0 ED 105-19-191 (Tourism) Expenses 105-19-191-72960 A-87 Indirect Costs \$0 \$335,000 **Total Revenues** \$329,515 \$351,908 \$334,825 **Total Expenses** (\$245,633) (\$341,686) (\$372,340)(\$372,540)

**Net Cost** 

\$83,882

\$10,222

(\$37,515)

(\$37,540)

						FY 2022-23	FY 2023-24
				FY 2020-21	FY 2021-22	Adopted	Recommended
Proposal	Type	Account String	Account Name	Actuals	Actuals	Budget	Budget
ED 109-19-190 (Community Support Groups)	Revenues	109-19-190-18100	Operating Transfers In	\$44,000	\$44,000	\$62,500	\$62,500
ED 109-19-190 (Community Support Groups)	Expenses	109-19-190-47010	Contributions To Other Governm	\$0	\$0	(\$10,000)	(\$10,000)
ED 109-19-190 (Community Support Groups)	Expenses	109-19-190-47020	Contributions To Non-Profit Or	(\$30,139)	(\$40,600)	(\$70,700)	(\$67,700)
			Total Revenue	\$44,000	\$44,000	\$62,500	\$62,500
			Total Expenses	s (\$30,139)	(\$40,600)	(\$80,700)	(\$77,700)
			Net Cos	t \$13,861	\$3,400	(\$18,200)	(\$15,200)

						FY 2022-23	FY 2023-24
				FY 2020-21	FY 2021-22	Adopted	Recommended
Proposal	Туре	Account String	Account Name	Actuals	Actuals	Budget	Budget
ED 102-19-192 (Fish Enhancement)	Revenues	102-19-192-14010	Interest Income	\$392	\$643	\$150	\$150
ED 102-19-192 (Fish Enhancement)	Revenues	102-19-192-17010	Miscellaneous Revenue	\$0	\$0	\$100	\$0
ED 102-19-192 (Fish Enhancement)	Revenues	102-19-192-18100	Operating Transfers In	\$103,737	\$103,737	\$100,000	\$100,100
FD 102 10 102 /Fish Fahansamant\		102 10 102 22000	Office Funence	/¢co\	/¢70\	/¢100\	(¢100)
ED 102-19-192 (Fish Enhancement)	•	102-19-192-32000	Office Expense	(\$69)	(, ,	(, ,	* * *
ED 102-19-192 (Fish Enhancement)	•	102-19-192-32010	TECHNOLOGY EXPENSES	\$0	\$0	\$0	\$0
ED 102-19-192 (Fish Enhancement)	Expenses	102-19-192-32030	Copier Pool	\$0	\$0	\$0	\$0
ED 102-19-192 (Fish Enhancement)	Expenses	102-19-192-32450	Contract Services	(\$123,700)	(\$102,797)	(\$129,150)	(\$129,150)
ED 102-19-192 (Fish Enhancement)	Expenses	102-19-192-32500	Professional & Specialized Ser	\$0	\$0	\$0	\$0
ED 102-19-192 (Fish Enhancement)	Expenses	102-19-192-33120	Special Department Expense	\$0	\$0	\$0	\$0
ED 102-19-192 (Fish Enhancement)	Expenses	102-19-192-33350	Travel & Training Expense	\$0	\$0	\$0	\$0
ED 102-19-192 (Fish Enhancement)	Expenses	102-19-192-60110	Civic Center Rent	\$0	\$0	\$0	\$0
ED 102-19-192 (Fish Enhancement)	Expenses	102-19-192-72960	A-87 Indirect Costs	\$0	\$0	\$0	\$0
			Total Revenues	\$104,129	\$104,380	\$100,250	\$100,250
			Total Expenses	(\$123,769)	(\$102,867)	(\$129,250)	(\$129,250)
			Net Cost	(\$19,640)	\$1,513	(\$29,000)	(\$29,000)

						FY 2022-23	FY 2023-24
				FY 2020-21	FY 2021-22	Adopted	Recommended
Proposal	Type	Account String	Account Name	Actuals	Actuals	Budget	Budget
ED 104-27-193 (Fish & Game Propagation)	Revenues	104-27-193-13030	Fish & Game Fines	\$32,781	\$24,509	\$7,500	\$7,500
ED 104-27-193 (Fish & Game Propagation)	Revenues	104-27-193-13051	Fish & Game Restitution	\$89	\$0	\$0	\$0
ED 104-27-193 (Fish & Game Propagation)	Revenues	104-27-193-14010	Interest Income	\$846	\$1,112	\$400	\$400
ED 104-27-193 (Fish & Game Propagation)	Revenues	104-27-193-17010	Miscellaneous Revenue	\$0	\$0	\$0	\$0
ED 104-27-193 (Fish & Game Propagation)	Expenses	104-27-193-33120	Special Department Expense	(\$10,000)	(\$5,000)	(\$87,456)	(\$46,339)
			Total Revenues	\$33,716	\$25,621	\$7,900	\$7,900
			Total Expenses	(\$10,000)	(\$5,000)	(\$87,456)	(\$46,339)
			Net Cost	\$23,716	\$20,621	(\$79,556)	(\$38,439)

						FY 2022-23	FY 2023-24
				FY 2020-21	FY 2021-22	Adopted	Recommended
Proposal	Type	Account String	Account Name	Actuals	Actuals	Budget	Budget
EMS 100-42-855 (EMS)	Revenues	100-42-855-10100	Transient Occupancy Tax	\$590,927	\$657,721	\$628,000	\$649,000
1 1	Revenues	100-42-855-15310	. ,	\$432,568	\$493,429	\$440,750	\$569,250
EMS 100-42-855 (EMS)			St: Pub Safety-Prop 172 Sales				
EMS 100-42-855 (EMS)	Revenues	100-42-855-15340 100-42-855-15553	St: Maddy Fund Revenue - Param	\$10,804	\$0 \$0	\$8,000	\$8,000
EMS 100-42-855 (EMS)	Revenues		Federal CARES Act	\$20,471	\$0	\$0	\$0
EMS 100-42-855 (EMS)	Revenues	100-42-855-16350	Ambulance Fees	\$973,959	\$950,402	\$1,500,000	\$1,500,000
EMS 100-42-855 (EMS)	Revenues	100-42-855-16351	STAND-BY FEES - PARAMEDICS	\$99,900	\$11,413	\$7,500	\$15,000
EMS 100-42-855 (EMS)	Revenues	100-42-855-16360	Professional Fees (Paramedics)	\$0	\$0	\$0	\$0
EMS 100-42-855 (EMS)	Revenues	100-42-855-16361	EMS Subscription Fees for Membership Program	\$2,600	\$3,445	\$5,000	\$2,500
EMS 100-42-855 (EMS)	Expenses	100-42-855-21100	Permanent	(\$1,772,644)	(\$1,903,835)	(\$2,034,605)	(\$1,916,984)
EMS 100-42-855 (EMS)	Expenses	100-42-855-21106	Cash-outs (Vac, SL, Comp)	\$0	\$0	\$0	(\$40,000)
EMS 100-42-855 (EMS)	Expenses	100-42-855-21120	Overtime	(\$464,180)		(\$350,000)	
EMS 100-42-855 (EMS)	Expenses	100-42-855-21410	Holiday Pay	(\$106,693)	* * *	(\$136,314)	
EMS 100-42-855 (EMS)	Expenses	100-42-855-22100	Other Employee Benefits	(\$328,049)		(\$102,772)	
EMS 100-42-855 (EMS)	Expenses	100-42-855-22101	Medicare	\$0	\$0	\$0	(\$30,347)
EMS 100-42-855 (EMS)	Expenses	100-42-855-22102	Social Security (FICA)	\$0	\$0	\$0	(\$600)
EMS 100-42-855 (EMS)	Expenses	100-42-855-22103	401a Contributions	\$0	\$0	\$0	(\$34,410)
EMS 100-42-855 (EMS)	Expenses	100-42-855-22105	State Disability	\$0	\$0	\$0	(\$25,115)
EMS 100-42-855 (EMS)	Expenses	100-42-855-22106	Unemployment	\$0 \$0	\$0 \$0	\$0 \$0	(\$4,784)
EMS 100-42-855 (EMS)	Expenses	100-42-855-22109	Cellphone Stipends	\$0 \$0	\$0	\$0 \$0	(\$13,560)
EMS 100-42-855 (EMS)	Expenses	100-42-855-22110	Health (Medical-Dental-Vision)	ب (\$384,279)		(\$370,026)	
	-		Pension	(\$621,348)		(\$794,272)	
EMS 100-42-855 (EMS)	Expenses	100-42-855-22120					
EMS 100-42-855 (EMS)	Expenses	100-42-855-22125	PRST Contribution	\$0	\$0 (\$17.673)	(\$127,861)	
EMS 100-42-855 (EMS)	Expenses	100-42-855-30120	Uniform Allowance	(\$17,411)	,	(\$16,877)	
EMS 100-42-855 (EMS)	Expenses	100-42-855-30122	Uniform/Safety Gear	(\$769)		(\$10,000)	
EMS 100-42-855 (EMS)	Expenses	100-42-855-30280	Telephone/Communications	(\$16,025)		(\$11,964)	
EMS 100-42-855 (EMS)	Expenses	100-42-855-30350	Household Expenses	(\$7,774)		(\$6,000)	
EMS 100-42-855 (EMS)	Expenses	100-42-855-30500	Workers' Comp Ins Expense	(\$56,372)		(\$82,688)	
EMS 100-42-855 (EMS)	Expenses	100-42-855-30510	Liability Insurance Expense	(\$31,222)		(\$69,885)	*: *
EMS 100-42-855 (EMS)	Expenses	100-42-855-31200	Equip Maintenance & Repair	(\$5,165)		(\$10,000)	
EMS 100-42-855 (EMS)	Expenses	100-42-855-31400	Building/Land Maint & Repair	(\$1,075)		(\$1,500)	
EMS 100-42-855 (EMS)	Expenses	100-42-855-31530	Medical/Dental & Lab Supplies	(\$51,234)		(\$45,000)	
EMS 100-42-855 (EMS)	Expenses	100-42-855-31700	Membership Fees	(\$3,600)	(\$3,910)	(\$10,000)	
EMS 100-42-855 (EMS)	Expenses	100-42-855-32000	Office Expense	(\$9,912)	(\$4,859)	(\$5,000)	
EMS 100-42-855 (EMS)	Expenses	100-42-855-32005	Banking Expenses	(\$3,390)	(\$3,646)	(\$4,800)	(\$4,800)
EMS 100-42-855 (EMS)	Expenses	100-42-855-32010	TECHNOLOGY EXPENSES	(\$33,409)	(\$50,775)	(\$60,668)	(\$52,942)
EMS 100-42-855 (EMS)	Expenses	100-42-855-32020	Technology Expense-Software Licenses	(\$9,895)	(\$11,189)	(\$15,200)	(\$15,200)
EMS 100-42-855 (EMS)	Expenses	100-42-855-32030	Copier Pool	\$0	\$0	(\$3,195)	(\$2,668)
EMS 100-42-855 (EMS)	Expenses	100-42-855-32450	Contract Services	(\$13,900)	(\$19,864)	(\$53,000)	(\$20,000)
EMS 100-42-855 (EMS)	Expenses	100-42-855-32500	Professional & Specialized Ser	(\$5,082)	(\$3,618)	(\$4,000)	(\$7,500)
EMS 100-42-855 (EMS)	Expenses	100-42-855-32860	Rents & Leases - Other	(\$16,629)		(\$17,150)	
EMS 100-42-855 (EMS)	Expenses	100-42-855-33010	Small Tools & Instruments	\$0	\$0	(\$5,000)	(\$5,000)
EMS 100-42-855 (EMS)	Expenses	100-42-855-33100	Education & Training	(\$9,847)	(\$6,658)	(\$20,000)	
EMS 100-42-855 (EMS)	Expenses	100-42-855-33120	Special Department Expense	(\$253,466)		(\$5,000)	** . *
EMS 100-42-855 (EMS)	Expenses		Travel & Training Expense	(\$1,060)		(\$5,000)	
EMS 100-42-855 (EMS)	Expenses	100-42-855-33351	Vehicle Fuel Costs	(\$27,072)		(\$30,000)	
EMS 100-42-855 (EMS)	Expenses	100-42-855-33360	Motor Pool Expense	(\$121,220)		(\$134,339)	
EMS 100-42-855 (EMS)	Expenses	100-42-855-33600	Utilities	(\$20,464)		(\$25,000)	
EMS 100-42-855 (EMS)	Expenses	100-42-855-53030		\$0	\$0	(\$11,345)	
0 100 11 000 (11/10)		_30 033 33030		γo	γo	(711,5 15)	(+202,000)
			Total Revenues	\$2,131,229	\$2,116,410	\$2,589,250	\$2,743,750
			Total Expenses	(\$4,393,185)	(\$4,558,454)	(\$4,578,462)	(\$5,071,392)
				(\$2,261,957)		(\$1,989,212)	
				•	•	•	,

						FY 2022-23	FY 2023-24
				FY 2020-21	FY 2021-22	Adopted	Recommended
Proposal	Type	Account String	Account Name	Actuals	Actuals	Budget	Budget
FN 100-12-070 (Finance)	Revenues	100-12-070-12020	Business License Fees	\$20,531	\$19,462	\$20,300	\$19,500
FN 100-12-070 (Finance)	Revenues	100-12-070-14030	CalPERS Discount	\$149,631	\$171,830	\$193,302	\$193,000
FN 100-12-070 (Finance)	Revenues	100-12-070-15900	Oth: Other Govt Agencies	\$0	\$0	\$0	\$0
FN 100-12-070 (Finance)	Revenues	100-12-070-16010	Prop Tax Admin & Collection Fe	\$122,643	\$123,796	\$130,000	\$123,796
FN 100-12-070 (Finance)	Revenues	100-12-070-16040	Research & Cost Recovery Fees	\$12,740	\$11,280	\$12,740	\$12,000
FN 100-12-070 (Finance)	Revenues	100-12-070-16180	Tax Bill Changes/Spec Assessme	\$0	\$728	\$0	\$0
FN 100-12-070 (Finance)	Revenues	100-12-070-16381	Sale-Excess Proceeds	\$0	\$0	\$0	\$0
FN 100-12-070 (Finance)	Revenues	100-12-070-16460	Finance Administration Fees	, \$0	\$37	. \$0	, \$0
FN 100-12-070 (Finance)	Revenues	100-12-070-16470	Accounting Service Fees	\$33,023	\$26,535	\$36,400	\$29,800
FN 100-12-070 (Finance)	Revenues	100-12-070-16503	Collection Revenue	\$9,422	\$11,656	\$10,000	\$10,540
FN 100-12-070 (Finance)	Revenues	100-12-070-16550	Parcel Split/Chg Of Ownership&	\$239,924	\$581	\$0	\$500
FN 100-12-070 (Finance)	Revenues	100-12-070-16560	Redemption Fees	\$1,950	\$1,540	\$1,800	\$1,750
FN 100-12-070 (Finance)	Revenues	100-12-070-16570	5% Supplemental Collection Fee	\$77,908	\$155,212	\$75,000	\$116,600
FN 100-12-070 (Finance)	Revenues	100-12-070-17010	Miscellaneous Revenue	\$0	\$0	\$0	\$0 \$20.530
FN 100-12-070 (Finance)	Revenues	100-12-070-17030	Cal-Card Rebate	\$13,595	\$20,528	\$19,000	\$20,528
FN 100-12-070 (Finance) FN 100-12-070 (Finance)	Revenues	100-12-070-17500	Loan Repayments Other Financing Sources	\$0 \$0	\$0 \$0	\$0 \$0	\$0 \$0
FN 100-12-070 (Finance)	Revenues Revenues	100-12-070-18000 100-12-070-18100	Operating Transfers In	\$0 \$0	\$0 \$0	\$0 \$0	\$0 \$0
FN 100-12-070 (Finance)	Revenues	100-12-070-18100	A-87 Indirect Costs	\$0 \$0	\$0 \$0	\$0 \$0	\$0 \$0
FN 100-12-070 (Finance)	neveriues	100-12-070-18900	A-67 mullect costs	<b>30</b>	<b>30</b>	ŞU	<b>3</b> 0
FN 100-12-070 (Finance)	Expenses	100-12-070-21100	Permanent	(\$958,223)	(\$1,006,033)	(\$1,021,366)	(\$1,079,858)
FN 100-12-070 (Finance)	Expenses	100-12-070-21103	Education Add-on Pay	\$0	\$0	\$0	\$0
FN 100-12-070 (Finance)	Expenses	100-12-070-21104	Bilingual	\$0	\$0	\$0	\$0
FN 100-12-070 (Finance)	Expenses	100-12-070-21106	Cash-outs (Vac, SL, Comp)	\$0	\$0	\$0	(\$6,121)
FN 100-12-070 (Finance)	Expenses	100-12-070-21120	Overtime	(\$7,987)	(\$2,852)	(\$5,000)	(\$1,500)
FN 100-12-070 (Finance)	Expenses	100-12-070-21130	Auto Allowance	\$0	\$0	\$0	\$0
FN 100-12-070 (Finance)	Expenses	100-12-070-21410	Holiday Pay	\$0	\$0	\$0	\$0
FN 100-12-070 (Finance)	Expenses	100-12-070-22100	Other Employee Benefits	(\$134,792)	(\$131,569)	(\$59,111)	\$0
FN 100-12-070 (Finance)	Expenses	100-12-070-22101	Medicare	\$0	\$0	\$0	(\$15,658)
FN 100-12-070 (Finance)	Expenses		Social Security (FICA)	\$0	\$0	\$0	\$0
FN 100-12-070 (Finance)	Expenses	100-12-070-22103	401a Contributions	\$0	\$0	\$0	(\$32,396)
FN 100-12-070 (Finance)	Expenses	100-12-070-22105	State Disability	\$0	\$0	\$0	(\$12,383)
FN 100-12-070 (Finance)	Expenses	100-12-070-22106	Unemployment	\$0	\$0	\$0	(\$2,238)
FN 100-12-070 (Finance)	Expenses	100-12-070-22109	Cellphone Stipends	\$0	\$0	\$0	(\$11,340)
FN 100-12-070 (Finance)	Expenses	100-12-070-22110	Health (Medical-Dental-Vision)	(\$209,495)	(\$217,345)	(\$237,030)	
FN 100-12-070 (Finance)	Expenses	100-12-070-22120	Pension	(\$273,246)	(\$300,914)	(\$295,721)	
FN 100-12-070 (Finance)	Expenses	100-12-070-22125	PRST Contribution	\$0	\$0	(\$75,603)	
FN 100-12-070 (Finance)	Expenses	100-12-070-30000	Investment Expense	\$0 \$0	\$0 \$0	\$0	\$0 \$0
FN 100-12-070 (Finance)	Expenses	100-12-070-30120	Uniform Allowance	\$0	\$0	\$0	\$0 \$0
FN 100-12-070 (Finance)	Expenses	100-12-070-30280	Telephone/Communications	(\$11,964)	(\$12,178)	(\$11,340)	
FN 100-12-070 (Finance)	Expenses	100-12-070-30500	Workers' Comp Ins Expense	(\$16,223)	(\$17,786)	(\$17,012)	
FN 100-12-070 (Finance) FN 100-12-070 (Finance)	Expenses	100-12-070-30310	Liability Insurance Expense Equip Maintenance & Repair	(\$10,100) (\$395)	(\$9,764) (\$395)	(\$9,503) (\$600)	
FN 100-12-070 (Finance)	Expenses		Membership Fees	(\$2,556)	(\$2,076)	(\$600)	
FN 100-12-070 (Finance)	Expenses Expenses	100-12-070-31700 100-12-070-32000	Office Expense	(\$2,556) (\$31,783)	(\$2,076)	(\$3,615)	
FN 100-12-070 (Finance)	Expenses	100-12-070-32000	TECHNOLOGY EXPENSES	(\$31,763)	(\$34,721)	(\$13,940)	
FN 100-12-070 (Finance)	Expenses	100-12-070-32010	Technology Expense-Software Licenses	(\$204,776)	(\$209,249)	(\$225,942)	
FN 100-12-070 (Finance)	Expenses	100-12-070-32020	Copier Pool	\$0	\$0	(\$22,923)	
FN 100-12-070 (Finance)	Expenses	100-12-070-32350	Annual Audit	(\$127,177)	(\$103,216)	(\$117,161)	
FN 100-12-070 (Finance)	Expenses	100-12-070-32360	Consulting Services	(\$23,580)	(\$22,070)	(\$21,000)	
FN 100-12-070 (Finance)	Expenses	100-12-070-32500	Professional & Specialized Ser	(\$75,329)	(\$83,296)	(\$42,500)	
FN 100-12-070 (Finance)	Expenses	100-12-070-32800	Publications & Legal Notices	(\$2,237)	(\$2,381)	(\$3,400)	
FN 100-12-070 (Finance)	Expenses	100-12-070-33120	Special Department Expense	(\$10,459)	(\$9,218)	(\$9,550)	
FN 100-12-070 (Finance)	Expenses	100-12-070-33199	Special Dept Expense - Interfund Transfers	\$0	\$0	\$0	\$0
FN 100-12-070 (Finance)	Expenses	100-12-070-33350	Travel & Training Expense	(\$6,412)	(\$17,600)	(\$34,050)	
FN 100-12-070 (Finance)	Expenses	100-12-070-33351	Vehicle Fuel Costs	\$0	(\$103)	(\$500)	
FN 100-12-070 (Finance)	Expenses		Motor Pool Expense	\$0	(\$210)	(\$1,000)	
,			·	, -	(,)	,, ,/	(, -)
			Total Revenues	\$681,367	\$543,185	\$498,542	\$528,014
			Total Expenses	(\$2,121,472)	(\$2,204,031)	(\$2,255,999)	(\$2,399,576)
			Fund Contribution	(\$1,440,106)	(\$1,660,846)	(\$1,757,457)	(\$1,871,562)

						FY 2022-23	FY 2023-24
				FY 2020-21	FY 2021-22	Adopted	Recommended
Proposal	Type	Account String	Account Name	Actuals	Actuals	Budget	Budget
FN 655-10-305 (Copier Pool)	Revenues	655-10-305-14010	Interest Income	\$739	\$838	\$700	\$1,200
FN 655-10-305 (Copier Pool)	Revenues	655-10-305-16950	Inter-Fund Revenue	\$60,518	\$81,402	\$107,500	\$110,000
FN 655-10-305 (Copier Pool)	Expenses	655-10-305-30270	Administration Expense	(\$1,752)	(\$869)	(\$2,000)	(\$2,000)
FN 655-10-305 (Copier Pool)	Expenses	655-10-305-31200	Equip Maintenance & Repair	(\$43,778)	(\$44,635)	(\$46,500)	(\$47,000)
FN 655-10-305 (Copier Pool)	Expenses	655-10-305-32000	Office Expense	(\$29,226)	(\$25,562)	(\$30,000)	(\$32,000)
FN 655-10-305 (Copier Pool)	Expenses	655-10-305-39000	Depreciation Expense	(\$19,422)	(\$15,836)	\$0	\$0
FN 655-10-305 (Copier Pool)	Expenses	655-10-305-39005	Capital Asset Offset	\$12,297	\$0	\$0	\$0
FN 655-10-305 (Copier Pool)	Expenses	655-10-305-53030	Capital Equipment, \$5,000+	(\$12,297)	(\$15,593)	(\$29,000)	(\$32,000)
FN 655-10-305 (Copier Pool)	Expenses	655-10-305-72960	A-87 Indirect Costs	(\$4,975)	(\$2,003)	(\$5,224)	(\$4,539)
			Total Revenues	\$61,257	\$82,239	\$108,200	\$111,200
			Total Expenses	(\$99,152)	(\$104,499)	(\$112,724)	(\$117,539)
			Fund Contribution	(\$37.896)	(\$22,260)	(\$4.524)	(\$6.339)

						FY 2022-23	FY 2023-24
				FY 2020-21	FY 2021-22	Adopted	Recommended
Proposal	Type	Account String	Account Name	Actuals	Actuals	Budget	Budget
FN 194-10-001 (Local Assistance Resource) ARPA & LATCF	Revenues	194-10-001-14010	Interest Income	\$0	\$0	\$0	\$72,191
FN 194-10-001 (Local Assistance Resource) ARPA & LATCF	Revenues	194-10-001-15818	FED: ARPA Appropriations	\$0	\$2,805,578	\$0	\$2,794,327
FN 194-10-001 (Local Assistance Resource) ARPA & LATCF	Revenues	194-10-001-18100	Operating Transfers In	\$0	\$0	\$0	\$0
FN 194-10-001 (Local Assistance Resource) ARPA & LATCF	Expenses	194-10-001-31400	Building/Land Maint & Repair	\$0	\$0	\$0	(\$470,000)
FN 194-10-001 (Local Assistance Resource) ARPA & LATCF	Expenses	194-10-001-33135	Special Dept - Loan Disbursements	\$0	\$0	\$0	(\$1,100,000)
FN 194-10-001 (Local Assistance Resource) ARPA & LATCF	Expenses	194-10-001-52010	Land & Improvements	\$0	\$0	\$0	(\$250,000)
FN 194-10-001 (Local Assistance Resource) ARPA & LATCF	Expenses	194-10-001-52011	Buildings & Improvements	\$0	\$0	\$0	(\$790,000)
FN 194-10-001 (Local Assistance Resource) ARPA & LATCF	Expenses	194-10-001-53030	Capital Equipment, \$5,000+	\$0	\$0	\$0	(\$285,000)
FN 194-10-001 (Local Assistance Resource) ARPA & LATCF	Expenses	194-10-001-60100	Operating Transfers Out	\$0	\$0	\$0	(\$280,000)
			Total Revenues	\$0	\$2,805,578	\$0	\$2,866,518
			Total Expenses	\$0	\$0	\$0	(\$3,165,000)
			Fund Contribution	\$0	\$2.805.578	\$0	(\$298.482)

## Finance

						FY 2022-23	FY 2023-24
				FY 2020-21	FY 2021-22	Adopted	Recommended
Proposal	Type	Account String	Account Name	Actuals	Actuals	Budget	Budget
FN 134-440-860 (EMS Fund)	Revenues	134-41-860-13040	Court Fines & Penalties	\$109,907	\$93,453	\$35,000	\$60,000
FN 134-440-860 (EMS Fund)	Revenues	134-41-860-14010	Interest Income	\$5,566	\$6,474	\$8,000	\$8,000
FN 134-440-860 (EMS Fund)	Revenues	134-41-860-15071	St: Ems	\$0	\$0	\$0	\$0
FN 134-440-860 (EMS Fund)	Expenses	134-41-860-20010	Expenditures	(\$10,804)	\$0	(\$10,879)	(\$17,204)
			Total Revenues	\$115,473	\$99,927	\$43,000	\$68,000
			Total Expenses	(\$10,804)	\$0	(\$10,879)	(\$17,204)
			Net Cost	\$104 669	\$99 927	\$32 121	\$50.796

						FY 2022-23	FY 2023-24
				FY 2020-21	FY 2021-22	Adopted	Recommended
Proposal	Туре	Account String	Account Name	Actuals	Actuals	Budget	Budget
PH 130-41-860 (Public Health )	Revenues	130-41-860-13020	•	\$212	\$545	\$250	\$250
PH 130-41-860 (Public Health ) PH 130-41-860 (Public Health )	Revenues Revenues	130-41-860-13080 130-41-860-14010	Aids Edu -H&S 11377C Interest Income	\$337 \$15,453	\$359 \$13,212	\$250 \$5,000	\$250 \$5,000
PH 130-41-860 (Public Health )	Revenues	130-41-860-15060		\$0	\$0	\$0	\$321,591
PH 130-41-860 (Public Health )	Revenues	130-41-860-15070	·	\$0	\$0	\$0	\$0
PH 130-41-860 (Public Health )	Revenues	130-41-860-15080		\$0	\$0	\$0	\$0
PH 130-41-860 (Public Health )	Revenues		St: Maternal Child Health	\$29,860	\$79,049	\$113,325	\$113,325
PH 130-41-860 (Public Health ) PH 130-41-860 (Public Health )	Revenues Revenues	130-41-860-15152 130-41-860-15171	St: Infectious Disease Prevention & Control	\$108,342 \$2,178	\$0	\$0 \$3,936	\$0 \$4.273
PH 130-41-860 (Public Health )	Revenues	130-41-860-15171	•	\$2,178	\$3,370 \$0	\$3,930 \$0	\$4,273 \$0
PH 130-41-860 (Public Health )	Revenues	130-41-860-15190	•	\$2,374	\$1,345	\$3,000	\$1,719
PH 130-41-860 (Public Health )	Revenues	130-41-860-15201	St: Ryan White Hiv Grant	\$4,126	\$0	\$0	\$0
PH 130-41-860 (Public Health )	Revenues		St: Misc State Grants	\$144,000	\$108,000	\$0	\$393,459
PH 130-41-860 (Public Health )	Revenues		St: Medi-Cal Administrative Activities (MAA)	\$0	\$0	\$0	\$0 \$0
PH 130-41-860 (Public Health ) PH 130-41-860 (Public Health )	Revenues Revenues		CMSP Grant - County Wellness & Prevention St: Rural CUPA Support Grant (RCSG)	\$9,500 \$0	\$0 \$0	\$0 \$0	\$0 \$0
PH 130-41-860 (Public Health )	Revenues		St: Local Oral Health Prog Grant (LOHP) Prop 56	\$18,547	\$78,490	\$141,055	\$141,055
PH 130-41-860 (Public Health )	Revenues	130-41-860-15207		\$100,000	\$0	\$0	\$0
PH 130-41-860 (Public Health )	Revenues	130-41-860-15240	St: Subvention Fund	\$0	\$0	\$0	\$0
PH 130-41-860 (Public Health )	Revenues	130-41-860-15260		\$1,509	\$3,750	\$19,990	\$10,000
PH 130-41-860 (Public Health )	Revenues	130-41-860-15270	•	\$0	\$0	\$5,817	\$6,156
PH 130-41-860 (Public Health ) PH 130-41-860 (Public Health )	Revenues Revenues	130-41-860-15351	St: LVIIS Grant St: Immunization Grant	\$0 \$3,743	\$0 \$73,771	\$0 \$528,923	\$0 \$303,257
PH 130-41-860 (Public Health )	Revenues	130-41-860-15353		\$0	\$350,000	\$0,525	\$303,237
PH 130-41-860 (Public Health )	Revenues	130-41-860-15437		\$119,800	\$0	\$0	\$0
PH 130-41-860 (Public Health )	Revenues	130-41-860-15441	St: Realignment-Pubhealth	\$1,420,534	\$1,755,177	\$1,454,067	\$1,643,702
PH 130-41-860 (Public Health )	Revenues	130-41-860-15444	•	\$0	\$0	\$0	\$0
PH 130-41-860 (Public Health )	Revenues	130-41-860-15553		\$874,521	\$1,136,331	\$1,817,799 \$321,383	\$1,045,727
PH 130-41-860 (Public Health ) PH 130-41-860 (Public Health )	Revenues Revenues	130-41-860-15571	Fed: Wic-Women Infant & Child Labor Reimbursement	\$213,621 \$0	\$121,953 \$0	\$321,383	\$298,308 \$0
PH 130-41-860 (Public Health )	Revenues	130-41-860-16300		\$0	\$0	\$0	\$0
PH 130-41-860 (Public Health )	Revenues	130-41-860-16380	Administrative-Ccs	\$178,067	\$213,206	\$239,103	\$140,277
PH 130-41-860 (Public Health )	Revenues	130-41-860-16501	Adult Immunizations	\$4,913	\$3,700	\$2,500	\$10,000
PH 130-41-860 (Public Health )	Revenues	130-41-860-16601		\$5	\$0	\$0	\$0
PH 130-41-860 (Public Health ) PH 130-41-860 (Public Health )	Revenues Revenues	130-41-860-16602 130-41-860-16605	Mh Hiv Testing Solid Waste Service Fees	\$0 \$0	\$0 \$0	\$0 \$0	\$0 \$0
PH 130-41-860 (Public Health )	Revenues	130-41-860-16650	Medical Mj Id Card Application	\$0 \$0	\$250	\$0 \$0	\$0 \$0
PH 130-41-860 (Public Health )	Revenues	130-41-860-16901	* ''	\$0	\$0	\$0	\$0
PH 130-41-860 (Public Health )	Revenues	130-41-860-16952	Home Visiting Client Fees	\$0	\$0	\$0	\$0
PH 130-41-860 (Public Health )	Revenues	130-41-860-17010	Miscellaneous Revenue	\$586	\$1,012	\$0	\$0
PH 130-41-860 (Public Health )	Revenues			\$0	\$0	\$0	\$0 \$0
PH 130-41-860 (Public Health ) PH 130-41-860 (Public Health )	Revenues Revenues	130-41-860-17555 130-41-860-18020		\$0 \$0	\$0 \$0	\$0 \$0	\$0 \$0
PH 130-41-860 (Public Health )	Revenues	130-41-860-18100		\$24,170	\$20,896	\$135,024	\$214,864
,				, ,	, ,,,,,,	,.	, ,
PH 130-41-860 (Public Health )	Expenses	130-41-860-21100	Permanent	(\$960,433)	(\$1,264,597)	(\$1,896,226)	(\$1,786,344)
PH 130-41-860 (Public Health )	_ '		Education Add-on Pay	\$0		\$0	\$0
PH 130-41-860 (Public Health )	Expenses	130-41-860-21104	•	\$0	\$0 \$0	\$0 \$0	(\$16,500)
PH 130-41-860 (Public Health ) PH 130-41-860 (Public Health )	Expenses Expenses	130-41-860-21106 130-41-860-21120		\$0 (\$31,963)	\$0 (\$31,840)	\$0 (\$15,000)	(\$6,444) (\$10,000)
PH 130-41-860 (Public Health )	Expenses	130-41-860-21130		\$0	\$0	\$0	\$0
PH 130-41-860 (Public Health )	Expenses			\$0	\$0	\$0	\$0
PH 130-41-860 (Public Health )	Expenses	130-41-860-22100	• •	(\$102,152)	(\$139,334)	(\$65,613)	
PH 130-41-860 (Public Health )	Expenses	130-41-860-22101		\$0 \$0	\$0 \$0	\$0 \$0	(\$26,235)
PH 130-41-860 (Public Health ) PH 130-41-860 (Public Health )	Expenses Expenses	130-41-860-22102	Social Security (FICA) 401a Contributions	\$0 \$0	\$0 \$0	\$0 \$0	(\$630) (\$7,058)
PH 130-41-860 (Public Health )	Expenses	130-41-860-22104		\$0	\$0 \$0	\$0 \$0	(\$1,655)
PH 130-41-860 (Public Health )	Expenses	130-41-860-22105	State Disability	\$0	\$0	\$0	(\$21,696)
PH 130-41-860 (Public Health )	Expenses	130-41-860-22106	Unemployment	\$0	\$0	\$0	(\$4,058)
PH 130-41-860 (Public Health )	Expenses	130-41-860-22109	Cellphone Stipends	\$0	\$0	\$0	(\$18,649)
PH 130-41-860 (Public Health )	Expenses		Health (Medical-Dental-Vision)	(\$111,276)	(\$205,613)	(\$358,512)	
PH 130-41-860 (Public Health ) PH 130-41-860 (Public Health )	Expenses Expenses	130-41-860-22120 130-41-860-22125	Pension PRST Contribution	(\$247,157) \$0	(\$375,703) \$0	(\$531,878) \$0	(\$523,735) \$0
PH 130-41-860 (Public Health )	Expenses	130-41-860-30120	Uniform Allowance	\$0	\$0	\$0 \$0	\$0
PH 130-41-860 (Public Health )	Expenses	130-41-860-30280		(\$14,421)		(\$35,204)	
PH 130-41-860 (Public Health )	Expenses	130-41-860-30500		(\$117,747)		(\$135,327)	
PH 130-41-860 (Public Health )	Expenses	130-41-860-30510		(\$10,075)		(\$25,227)	
PH 130-41-860 (Public Health ) PH 130-41-860 (Public Health )	Expenses	130-41-860-31200 130-41-860-31530		(\$1,314) (\$9,289)		\$0 (\$5 502)	\$0 (\$12.282)
PH 130-41-860 (Public Health )	Expenses Expenses	130-41-860-31700	• • • • • • • • • • • • • • • • • • • •	(\$9,289) (\$6,960)		(\$5,502) (\$11,490)	1.
PH 130-41-860 (Public Health )	Expenses	130-41-860-32000	Office Expense	(\$6,599)		(\$40,044)	
PH 130-41-860 (Public Health )	Expenses	130-41-860-32010		(\$31,750)		(\$62,561)	(\$55,651)
PH 130-41-860 (Public Health )	Expenses	130-41-860-32020	Technology Expense-Software Licenses	(\$5,965)	(\$6,614)	(\$12,675)	(\$12,775)

PH 130-41-860 (Public Health )	Expenses	130-41-860-32030	Copier Pool		\$0	\$0	(\$4,000)	(\$2,371)
PH 130-41-860 (Public Health )	Expenses	130-41-860-32450	Contract Services		(\$66,747)	(\$45,151)	(\$18,000)	(\$321,217)
PH 130-41-860 (Public Health )	Expenses	130-41-860-32500	Professional & Specialized Ser		(\$711)	(\$1,672)	(\$1,788)	(\$4,000)
PH 130-41-860 (Public Health )	Expenses	130-41-860-32510	Css Treatment Ser		(\$1,808)	(\$1,078)	(\$2,112)	(\$2,112)
PH 130-41-860 (Public Health )	Expenses	130-41-860-32950	Rents & Leases - Real Property		(\$10,176)	(\$6,648)	(\$9,960)	(\$10,356)
PH 130-41-860 (Public Health )	Expenses	130-41-860-33010	Small Tools & Instruments		\$0	\$0	\$0	\$0
PH 130-41-860 (Public Health )	Expenses	130-41-860-33100	Education & Training		(\$300)	\$0	\$0	\$0
PH 130-41-860 (Public Health )	Expenses	130-41-860-33120	Special Department Expense		(\$29,404)	(\$334,856)	(\$207,871)	(\$201,809)
PH 130-41-860 (Public Health )	Expenses	130-41-860-33350	Travel & Training Expense		(\$22,029)	(\$13,734)	(\$126,605)	(\$38,759)
PH 130-41-860 (Public Health )	Expenses	130-41-860-33351	Vehicle Fuel Costs		(\$646)	(\$1,858)	(\$1,594)	(\$2,550)
PH 130-41-860 (Public Health )	Expenses	130-41-860-33360	Motor Pool Expense		(\$1,558)	(\$4,809)	(\$20,464)	(\$52,492)
PH 130-41-860 (Public Health )	Expenses	130-41-860-33600	Utilities		\$0	\$0	\$0	\$0
PH 130-41-860 (Public Health )	Expenses	130-41-860-33602	Civic Center Utilities		(\$9,471)	(\$10,541)	(\$10,480)	(\$10,480)
PH 130-41-860 (Public Health )	Expenses	130-41-860-53030	Capital Equipment, \$5,000+		(\$23,187)	\$0	\$0	\$0
PH 130-41-860 (Public Health )	Expenses	130-41-860-60100	Operating Transfers Out		(\$752,786)	(\$1,427,250)	(\$647,715)	(\$887,202)
PH 130-41-860 (Public Health )	Expenses	130-41-860-60110	Civic Center Rent		\$0	\$0	(\$168,834)	(\$419,047)
PH 130-41-860 (Public Health )	Expenses	130-41-860-70250	Prior Period Adjustments		\$0	\$0	\$0	\$0
PH 130-41-860 (Public Health )	Expenses	130-41-860-70500	Credit Card Clearing Account		\$0	\$0	\$0	\$0
PH 130-41-860 (Public Health )	Expenses	130-41-860-72960	A-87 Indirect Costs		(\$295,688)	(\$410,813)	(\$413,964)	(\$411,170)
				<b>Total Revenues</b>	\$3,276,397	\$3,964,416	\$4,791,422	\$4,653,213
				Total Expenses	(\$5,409,922)	(\$4,541,984)	(\$4,828,645)	(\$5,409,922)
				Net Cost	(\$2,133,526)	(\$577,569)	(\$37,224)	(\$756,709)

						FY 2022-23	FY 2023-24
				FY 2020-21	FY 2021-22	Adopted	Recommended
Proposal	Type	Account String	Account Name	Actuals	Actuals	Budget	Budget
PH 131-41-847 (Public Health Education)	Revenues	131-41-847-13080	Aids Edu -H&S 11377C	\$0	\$0	\$0	\$0
PH 131-41-847 (Public Health Education)	Revenues	131-41-847-14010	Interest Income	(\$5,415)			\$0
PH 131-41-847 (Public Health Education)	Revenues	131-41-847-15250	St: Health Ed-Tobacco	\$0	\$0	\$0	\$0
PH 131-41-847 (Public Health Education)	Revenues	131-41-847-15301	St: Hiv Education And Preventi	\$0	\$0	\$0	\$0
PH 131-41-847 (Public Health Education)	Revenues	131-41-847-17010	Miscellaneous Revenue	\$0	\$0	\$0	\$0
PH 131-41-847 (Public Health Education)	Revenues	131-41-847-17020	Prior Year Revenue	\$0	\$0	\$0	\$0
PH 131-41-847 (Public Health Education)	Revenues	131-41-847-18100	Operating Transfers In	\$310,012	\$781,903	\$326,022	\$363,122
PH 131-41-847 (Public Health Education)	Expenses	131-41-847-21100	Permanent	(\$90,423)	(\$122,084)	(\$120,543)	(\$121,912)
PH 131-41-847 (Public Health Education)	Expenses	131-41-847-21104	Bilingual	\$0	\$0	\$0	(\$1,200)
PH 131-41-847 (Public Health Education)	Expenses	131-41-847-21106	Cash-outs (Vac, SL, Comp)	\$0	\$0	\$0	(\$106)
PH 131-41-847 (Public Health Education)	Expenses	131-41-847-21120	Overtime	(\$951)	\$0	\$0	\$0
PH 131-41-847 (Public Health Education)	Expenses	131-41-847-22100	Other Employee Benefits	(\$10,437)		(\$5,744)	
PH 131-41-847 (Public Health Education)	Expenses	131-41-847-22101	Medicare	\$0	\$0	\$0	(\$1,787)
PH 131-41-847 (Public Health Education)	Expenses	131-41-847-22103	401a Contributions	\$0	\$0	\$0	(\$2,423)
PH 131-41-847 (Public Health Education)	Expenses	131-41-847-22104	Life Insurance	\$0	\$0	\$0	(\$53)
PH 131-41-847 (Public Health Education)	Expenses	131-41-847-22105	State Disability	\$0	\$0	\$0	(\$1,479)
PH 131-41-847 (Public Health Education)	Expenses	131-41-847-22106	Unemployment	\$0	\$0	\$0	(\$283)
PH 131-41-847 (Public Health Education)	Expenses	131-41-847-22109	Cellphone Stipends	\$0	\$0	\$0	(\$1,903)
PH 131-41-847 (Public Health Education)	Expenses	131-41-847-22110	Health (Medical-Dental-Vision)	(\$7,150)			** * *
PH 131-41-847 (Public Health Education)	Expenses	131-41-847-22120	Pension	(\$25,490)			
PH 131-41-847 (Public Health Education)	Expenses	131-41-847-30280	Telephone/Communications	(\$2,310)			
PH 131-41-847 (Public Health Education)	Expenses	131-41-847-30500	Workers' Comp Ins Expense	(\$1,248)			
PH 131-41-847 (Public Health Education)	Expenses	131-41-847-30510	Liability Insurance Expense	(\$623)			• • • • •
PH 131-41-847 (Public Health Education)	Expenses	131-41-847-31700	Membership Fees	(\$658)			,,
PH 131-41-847 (Public Health Education)	Expenses	131-41-847-32000	Office Expense	(\$1,319)	,	(\$450)	
PH 131-41-847 (Public Health Education)	Expenses	131-41-847-32010 131-41-847-32020	TECHNOLOGY EXPENSES	(\$1,293)	. , ,		
PH 131-41-847 (Public Health Education) PH 131-41-847 (Public Health Education)	Expenses Expenses	131-41-847-32020	Technology Expense-Software Licenses Copier Pool	(\$793) \$0	(\$489) \$0	\$0 \$0	(\$400) (\$400)
PH 131-41-847 (Public Health Education)	Expenses	131-41-847-32450	Contract Services	(\$6,400)			
PH 131-41-847 (Public Health Education)	Expenses	131-41-847-33101	Educational Materials	(\$8,400)	, ,		(\$3,000)
PH 131-41-847 (Public Health Education)	Expenses	131-41-847-33102	Promotions	(\$3,723) (\$756)			(\$2,370)
PH 131-41-847 (Public Health Education)	Expenses	131-41-847-33120	Special Department Expense	(\$63,189)			
PH 131-41-847 (Public Health Education)	Expenses	131-41-847-33350	Travel & Training Expense	(\$924)			
PH 131-41-847 (Public Health Education)	Expenses	131-41-847-33351	3 .	(\$226)			(\$500)
PH 131-41-847 (Public Health Education)	Expenses	131-41-847-33360	Motor Pool Expense	(\$495)	,		(\$1,500)
PH 131-41-847 (Public Health Education)	Expenses		Civic Center Utilities	(\$786)			
PH 131-41-847 (Public Health Education)	Expenses	131-41-847-60100	Operating Transfers Out	(\$14,051)			• • • •
PH 131-41-847 (Public Health Education)	Expenses	131-41-847-60110	Civic Center Rent	\$0	\$0	(\$14,168)	** * *
PH 131-41-847 (Public Health Education)	Expenses	131-41-847-72960	A-87 Indirect Costs	(\$9,099)	\$3,310	(\$9,554)	** * *
,	•					• • •	
			Total Revenues	\$304,598	\$776,978	\$326,022	\$363,122
			Total Expenses	(\$242,346)	(\$506,165)	(\$326,045)	(\$362,671)
			Net Cost	\$62,251	\$270,814	(\$23)	\$451

						EV 2022 22	EV 2022 24
				EV 2020 2	FV 2024 22	FY 2022-23	FY 2023-24
	_				L FY 2021-22	•	Recommended
Proposal	Туре	Account String	Account Name	Actuals	Actuals	Budget	Budget
PH 133-41-860 (Bio-Terrorism)	Revenues	133-41-860-14010		(\$1,672			\$0
PH 133-41-860 (Bio-Terrorism)	Revenues		Homeland Security Grant	\$0		\$0	\$0
PH 133-41-860 (Bio-Terrorism)	Revenues		Fed: Hrsa Revenue	\$0		\$0	\$0
PH 133-41-860 (Bio-Terrorism)	Revenues		Fed: Arra Revenue-American Rec	\$(		\$0	\$0
PH 133-41-860 (Bio-Terrorism)	Revenues		FED: PANDEMIC FLU	\$28,087		\$60,438	\$60,438
PH 133-41-860 (Bio-Terrorism)	Revenues	133-41-860-15552		\$0		\$0	\$0
PH 133-41-860 (Bio-Terrorism)	Revenues	133-41-860-15600		\$(		\$0	\$0
PH 133-41-860 (Bio-Terrorism)	Revenues		Fed: BT - HPP Hospital Preparedness Program			\$121,619	\$121,619
PH 133-41-860 (Bio-Terrorism)	Revenues		Fed: BT - PHEP PH Emergency Preparedness	\$64,219		\$116,701	\$116,901
PH 133-41-860 (Bio-Terrorism)	Revenues		Fed: Misc Fed Grants	\$0		\$0	\$0
PH 133-41-860 (Bio-Terrorism)	Revenues		Miscellaneous Revenue	\$0		\$0	\$0
PH 133-41-860 (Bio-Terrorism)	Revenues		Prior Year Revenue	\$0		\$0	\$0
PH 133-41-860 (Bio-Terrorism)	Revenues	133-41-860-18100	Operating Transfers In	\$41,538	\$88,503	\$50,497	\$35,986
PH 133-41-860 (Bio-Terrorism)	Expenses	133-41-860-21100	Permanent	(\$258,142	(\$119,046)	(\$122,553)	(\$102,847)
PH 133-41-860 (Bio-Terrorism)	Expenses	133-41-860-21104		\$(		\$0	(\$300)
PH 133-41-860 (Bio-Terrorism)	Expenses		Cash-outs (Vac, SL, Comp)	\$0		\$0	(\$180)
PH 133-41-860 (Bio-Terrorism)	Expenses	133-41-860-21120		(\$17,802			
PH 133-41-860 (Bio-Terrorism)	Expenses		Other Employee Benefits	(\$36,086	,,		• • • •
PH 133-41-860 (Bio-Terrorism)	Expenses	133-41-860-22101	. ,	\$(	,,	\$0	(\$1,498)
PH 133-41-860 (Bio-Terrorism)	Expenses		401a Contributions	\$0		\$0	(\$3,003)
PH 133-41-860 (Bio-Terrorism)	Expenses	133-41-860-22104		\$0		\$0	(\$38)
PH 133-41-860 (Bio-Terrorism)	Expenses	133-41-860-22105		\$0	, -	\$0	(\$1,240)
PH 133-41-860 (Bio-Terrorism)	Expenses	133-41-860-22106	•	\$0	, -	\$0	(\$237)
PH 133-41-860 (Bio-Terrorism)	Expenses	133-41-860-22109	Cellphone Stipends	\$0		\$0	(\$1,487)
PH 133-41-860 (Bio-Terrorism)	Expenses		Health (Medical-Dental-Vision)	(\$26,590			• • • •
PH 133-41-860 (Bio-Terrorism)	Expenses	133-41-860-22120		(\$51,142		. , ,	. , ,
PH 133-41-860 (Bio-Terrorism)	Expenses		Telephone/Communications	(\$14,188			
PH 133-41-860 (Bio-Terrorism)	Expenses		Workers' Comp Ins Expense	(\$1,435			
PH 133-41-860 (Bio-Terrorism)	Expenses		Liability Insurance Expense	(\$623			• • • •
PH 133-41-860 (Bio-Terrorism)	Expenses		Medical/Dental & Lab Supplies	(\$4,478	,,	\$0	\$0
PH 133-41-860 (Bio-Terrorism)	Expenses	133-41-860-32000		(\$137			(\$873)
PH 133-41-860 (Bio-Terrorism)	Expenses		TECHNOLOGY EXPENSES	(\$945		(\$1,818)	. ,
PH 133-41-860 (Bio-Terrorism)	Expenses		Technology Expense-Software Licenses	(\$404		. , ,	(\$400)
PH 133-41-860 (Bio-Terrorism)	Expenses	133-41-860-32450		\$(\$40-		(\$939)	
PH 133-41-860 (Bio-Terrorism)	Expenses		Rents & Leases - Real Property	(\$1,661			
PH 133-41-860 (Bio-Terrorism)	Expenses		Special Department Expense	(\$29,531	,,	. , ,	. , ,
PH 133-41-860 (Bio-Terrorism)	Expenses		Travel & Training Expense	(\$1,608			
PH 133-41-860 (Bio-Terrorism)	Expenses		Civic Center Utilities	(\$875			
PH 133-41-860 (Bio-Terrorism)	Expenses		Capital Equipment, \$5,000+	(\$30,024	,	\$0	\$0
PH 133-41-860 (Bio-Terrorism)	Expenses		Operating Transfers Out	(\$15,634			
PH 133-41-860 (Bio-Terrorism)	Expenses	133-41-860-60110	. •	\$(\$15,03		(\$15,766)	
PH 133-41-860 (Bio-Terrorism)	Expenses		A-87 Indirect Costs				• • • •
rn 153-41-800 (BIO-TEITOTISM)	Expenses	155-41-800-72960	A-o/ munect costs	(\$36,030	) (\$18,959)	(\$37,832)	(\$14,679)
				nues \$355,677		\$349,740	\$334,944
				enses (\$527,334		(\$349,763)	
			Net	Cost (\$171,656	5) (\$10,583)	(\$23)	\$20,517

						FY 2022-23	FY 2023-24
				FY 2020-21	FY 2021-22	Adopted	Recommended
Proposal	Type	Account String	Account Name	Actuals	Actuals	Budget	Budget
PH 137-41-862 (Environmental Health)	Revenues	J	Business License Fees	\$1,624	\$1,785	\$1,500	\$1,500
PH 137-41-862 (Environmental Health)	Revenues	137-41-862-12070		\$1,458	\$1,944	\$1,944	\$2,620
PH 137-41-862 (Environmental Health)	Revenues	137-41-862-12100	Septic Permits	\$21,732	\$21,159	\$9,989	\$10,264
PH 137-41-862 (Environmental Health)	Revenues	137-41-862-12112	Well Permits	\$8,428	\$15,835	\$10,500	\$10,500
PH 137-41-862 (Environmental Health)	Revenues	137-41-862-12115	Misc Permits	\$162	\$912	\$876	\$436
PH 137-41-862 (Environmental Health)	Revenues	137-41-862-12120	Food Permits	\$70,871	\$75,294	\$75,572	\$97,577
PH 137-41-862 (Environmental Health)	Revenues	137-41-862-12130	Pool Permits	\$56,667	\$36,050	\$53,390	\$55,952
PH 137-41-862 (Environmental Health)	Revenues	137-41-862-12140	Underground Tank Permits	\$57,885	\$69,598	\$62,407	\$88,055
PH 137-41-862 (Environmental Health)	Revenues	137-41-862-12150	Small Water System Permits	\$42,864	\$37,098	\$41,229	\$35,570
PH 137-41-862 (Environmental Health)	Revenues	137-41-862-12180	Landfill Permits	\$12,150	\$11,664	\$12,150	\$16,392
PH 137-41-862 (Environmental Health)	Revenues	137-41-862-14010	Interest Income	(\$1,968)	(\$4,212)	\$0	\$0
PH 137-41-862 (Environmental Health)	Revenues	137-41-862-15121	St: Lea Grant	\$16,500	\$16,468	\$16,500	\$16,643
PH 137-41-862 (Environmental Health)	Revenues	137-41-862-15202	St: Misc State Grants	\$0	\$0	\$0	\$0
PH 137-41-862 (Environmental Health)	Revenues	137-41-862-15205	St: Rural CUPA Support Grant (RCSG)	\$0	\$0	\$0	\$0
PH 137-41-862 (Environmental Health)	Revenues	137-41-862-15441	St: Realignment-Pubhealth	\$0	\$0	\$0	\$0
PH 137-41-862 (Environmental Health)	Revenues	137-41-862-16240	Labor Reimbursement	\$0	\$0	\$0	\$0
PH 137-41-862 (Environmental Health)	Revenues	137-41-862-16605	Solid Waste Service Fees	\$51,549	\$61,269	\$45,000	\$60,000
PH 137-41-862 (Environmental Health)	Revenues	137-41-862-17010	Miscellaneous Revenue	\$0	\$0	\$0	\$0
PH 137-41-862 (Environmental Health)	Revenues	137-41-862-18100	Operating Transfers In	\$541,924	\$846,054	\$668,127	\$803,094
PH 137-41-862 (Environmental Health)	Expenses	137-41-862-21100	Permanent	(\$410,318)	(\$484,268)	(\$366,272)	(\$377,645)
PH 137-41-862 (Environmental Health)	Expenses	137-41-862-21106	Cash-outs (Vac, SL, Comp)	\$0	\$0	\$0	(\$3,472)
PH 137-41-862 (Environmental Health)	Expenses	137-41-862-22100	Other Employee Benefits	(\$58,226)	(\$54,223)	(\$21,521)	\$0
PH 137-41-862 (Environmental Health)	Expenses	137-41-862-22101	Medicare	\$0	\$0	\$0	(\$5,526)
PH 137-41-862 (Environmental Health)	Expenses		Social Security (FICA)	\$0	\$0	\$0	\$0
PH 137-41-862 (Environmental Health)	Expenses		401a Contributions	\$0	\$0	\$0	(\$9,480)
PH 137-41-862 (Environmental Health)	Expenses	137-41-862-22104		\$0	\$0	\$0	(\$330)
PH 137-41-862 (Environmental Health)	Expenses	137-41-862-22105	•	\$0	\$0	\$0	(\$4,573)
PH 137-41-862 (Environmental Health)	Expenses	137-41-862-22106	· ·	\$0	\$0	\$0	(\$838)
PH 137-41-862 (Environmental Health)	Expenses		Cellphone Stipends	\$0	\$0	\$0	(\$4,557)
PH 137-41-862 (Environmental Health)	Expenses		Health (Medical-Dental-Vision)	(\$75,256)		(\$65,619)	(\$78,558)
PH 137-41-862 (Environmental Health)	Expenses	137-41-862-22120		(\$120,706)		(\$105,316)	(\$111,594)
PH 137-41-862 (Environmental Health)	Expenses	137-41-862-22125		\$0	\$0	\$0	\$0
PH 137-41-862 (Environmental Health)	Expenses		Uniform Allowance	\$0	\$0	\$0	\$0
PH 137-41-862 (Environmental Health)	Expenses		Telephone/Communications	(\$5,719)		(\$4,612)	\$0
PH 137-41-862 (Environmental Health)	Expenses		Workers' Comp Ins Expense	(\$39,249)		(\$30,719)	• • • •
PH 137-41-862 (Environmental Health)	Expenses		Liability Insurance Expense	(\$3,359)		(\$5,726)	(\$2,559)
PH 137-41-862 (Environmental Health)	Expenses		Medical/Dental & Lab Supplies	\$0	\$0 (\$1.543)	(\$500)	(\$500)
PH 137-41-862 (Environmental Health)	Expenses	137-41-862-31700	•	(\$1,442)		(\$1,665)	(\$1,665)
PH 137-41-862 (Environmental Health)	Expenses	137-41-862-32000	TECHNOLOGY EXPENSES	(\$2,690)		(\$2,920)	
PH 137-41-862 (Environmental Health) PH 137-41-862 (Environmental Health)	Expenses			(\$5,002) (\$17,725)		(\$9,698) (\$19,729)	(\$9,569) (\$21,504)
,	Expenses		Technology Expense-Software Licenses				
PH 137-41-862 (Environmental Health) PH 137-41-862 (Environmental Health)	Expenses Expenses	137-41-862-32030 137-41-862-32450	•	\$0 (\$103,244)	\$0 (\$107,113)	(\$1,080) (\$110,750)	(\$2,371) (\$110,500)
PH 137-41-862 (Environmental Health)	Expenses		Publications & Legal Notices	(\$103,244)		(\$110,730)	(\$110,300)
PH 137-41-862 (Environmental Health)	_ '		Rents & Leases - Real Property				
PH 137-41-862 (Environmental Health)	Expenses		Special Department Expense	(\$2,002) (\$305)		(\$2,000) (\$500)	(\$2,000) (\$500)
PH 137-41-862 (Environmental Health)	Expenses Expenses		Travel & Training Expense	(\$350)	*	(\$500) (\$2,269)	
PH 137-41-862 (Environmental Health)	Expenses	137-41-862-33351		(\$3,654)			(\$4,000)
PH 137-41-862 (Environmental Health)	Expenses		Motor Pool Expense	(\$3,634)		(\$4,000) (\$12,000)	
PH 137-41-862 (Environmental Health)	Expenses		Civic Center Utilities	(\$10,870)		(\$12,000)	(\$12,000)
PH 137-41-862 (Environmental Health)	Expenses		Operating Transfers Out	(\$54,428)		(\$67,271)	
PH 137-41-862 (Environmental Health)	Expenses	137-41-862-60110	. •	(\$34,426)	(\$55,022)	(\$53,030)	
PH 137-41-862 (Environmental Health)	Expenses		A-87 Indirect Costs	(\$98,563)		(\$108,665)	
257 42 002 (Environmental Health)	Expenses	137 41 002 72300	o. mancer costs	(430,303)	(7137,703)	(7100,000)	(7233,407)
			Total Revenues	\$881,845	\$1,190,918	\$999,184	\$1,198,603
			Total Expenses			(\$999,254)	(\$1,198,603)
			Net Cost			(\$70)	
				,- ,- ,- ,- ,- ,- ,- ,- ,- ,- ,- ,- ,	,-	(, -/	(1 - 7

						FY 2022-23	FY 2023-24
				FY 2020-21	FY 2021-22	Adopted	Recommended
Proposal	Type	Account String	Account Name	Actuals	Actuals	Budget	Budget
PH 135-41-847 (Prop 99 Public Health Education)	Revenues	135-41-847-14010	Interest Income	\$2,202	\$3,468	\$0	\$0
PH 135-41-847 (Prop 99 Public Health Education)	Revenues	135-41-847-15250	St: Health Ed-Tobacco	\$112,500	\$225,000	\$150,000	\$150,000
PH 135-41-847 (Prop 99 Public Health Education)	Expenses	135-41-847-60100	Operating Transfers Out	(\$66,716)	(\$409,007)	(\$150,000)	(\$165,000)
			Total Revenues	\$114,702	\$228,468	\$150,000	\$150,000
			Total Expenses	(\$66,716)	(\$409,007)	(\$150,000)	(\$165,000)
			Net Cost	\$47,985	(\$180,539)	\$0	(\$15,000)

#### Health and Human Services

						FY 2022-23	FY 2023-24
				FY 2020-21	FY 2021-22	Adopted	Recommended
Proposal	Туре	Account String	Account Name	Actuals	Actuals	Budget	Budget
PH 136-41-847 (Prop 56 Health Education)	Revenues	136-41-847-14010	Interest Income	\$2,062	\$1,223	\$0	\$0
PH 136-41-847 (Prop 56 Health Education)	Revenues	136-41-847-15250	St: Health Ed-Tobacco	\$106,812	\$225,000	\$150,000	\$150,000
PH 136-41-847 (Prop 56 Health Education)	Expenses	136-41-847-60100	Operating Transfers Out	(\$243,296)	(\$226,840)	(\$150,000)	(\$150,000)
			Total Revenues	\$108,874	\$226,223	\$150,000	\$150,000
			Total Expenses	(\$243,296)	(\$226,840)	(\$150,000)	(\$150,000)
			Net Cost	(\$134,422)	(\$617)	\$0	\$0

							EV 2022 22	EV 2022 24
					FY 2020-21	FY 2021-22	FY 2022-23 Adopted	FY 2023-24 Recommended
Proposal	Type	Account String	Account Name		Actuals	Actuals	Budget	Budget
SS 110-51-868 (Social Services)	Revenues	110-51-868-14010			\$1,115	(\$5,649)	\$0	\$0
SS 110-51-868 (Social Services)	Revenues				\$0	\$0	\$0	\$0
SS 110-51-868 (Social Services)	Revenues	110-51-868-15072	St: HDAP Housing & Disability Advocacy	Program	\$25,331	\$0	\$125,000	\$0
SS 110-51-868 (Social Services)	Revenues	110-51-868-15611	Fed: Aid Recoupment		\$548	\$1,534	\$1,000	\$1,000
SS 110-51-868 (Social Services)	Revenues	110-51-868-16160	` '		\$0	\$0	\$0	\$0
SS 110-51-868 (Social Services)	Revenues	110-51-868-16240	Labor Reimbursement		\$0	\$0	\$0	\$0
SS 110-51-868 (Social Services)	Revenues	110-51-868-17010	Miscellaneous Revenue		\$7,696	\$542	\$0	\$0
SS 110-51-868 (Social Services)	Revenues	110-51-868-18100	Operating Transfers In		\$4,753,380	\$5,196,409	\$6,809,781	\$7,211,115
SS 110-51-868 (Social Services)	Expenses	110-51-868-21100	Permanent		(\$1,822,161)	(\$1,977,671)	(\$2,334,676)	(\$2,190,851)
SS 110-51-868 (Social Services)	Expenses	110-51-868-21103	Education Add-on Pay		\$0	\$0	\$0	(\$16,198)
SS 110-51-868 (Social Services)	Expenses	110-51-868-21104	Bilingual		\$0	\$0	\$0	(\$24,000)
SS 110-51-868 (Social Services)	Expenses		Cash-outs (Vac, SL, Comp)		\$0	\$0	\$0	\$0
SS 110-51-868 (Social Services)	Expenses	110-51-868-21120			(\$41,513)	(\$37,674)	(\$50,000)	(\$23,534)
SS 110-51-868 (Social Services)	Expenses	110-51-868-21130			\$0	\$0	\$0	\$0
SS 110-51-868 (Social Services)	Expenses	110-51-868-21410			\$0 (\$330.360)	\$0 (\$334.466)	\$0 (\$100.791)	\$0 \$0
SS 110-51-868 (Social Services)	Expenses		• •		(\$229,269) \$0	(\$224,466) \$0	(\$108,781) \$0	\$0 (\$32,350)
SS 110-51-868 (Social Services) SS 110-51-868 (Social Services)	Expenses Expenses	110-51-868-22101	Social Security (FICA)		\$0 \$0	\$0 \$0	\$0 \$0	(352,330)
SS 110-51-868 (Social Services)	Expenses		401a Contributions		\$0	\$0	\$0	(\$46,727)
SS 110-51-868 (Social Services)	Expenses				\$0	\$0	\$0	(\$26,512)
SS 110-51-868 (Social Services)	Expenses	110-51-868-22106	•		\$0	\$0	\$0	(\$4,977)
SS 110-51-868 (Social Services)	Expenses		Cellphone Stipends		\$0	\$0	\$0	(\$24,900)
SS 110-51-868 (Social Services)	Expenses	110-51-868-22110	Health (Medical-Dental-Vision)		(\$330,431)	(\$294,586)	(\$411,165)	(\$504,219)
SS 110-51-868 (Social Services)	Expenses	110-51-868-22120	Pension		(\$523,443)	(\$565,717)	(\$633,935)	(\$659,275)
SS 110-51-868 (Social Services)	Expenses	110-51-868-30280	Telephone/Communications		(\$30,329)	(\$30,766)	(\$31,028)	(\$8,000)
SS 110-51-868 (Social Services)	Expenses		Advisory Board Mandates		\$0	\$0	\$0	\$0
SS 110-51-868 (Social Services)	Expenses		Workers' Comp Ins Expense		(\$37,543)	(\$37,918)	(\$36,724)	(\$33,023)
SS 110-51-868 (Social Services)	Expenses		Liability Insurance Expense		(\$24,814)	(\$30,232)	(\$22,049)	
SS 110-51-868 (Social Services)	Expenses	110-51-868-31700	Membership Fees		(\$20,764)	(\$21,796)	(\$22,885)	(\$25,237)
SS 110-51-868 (Social Services)	Expenses	110-51-868-32000	•		(\$41,998)	(\$40,026)	(\$39,140)	
SS 110-51-868 (Social Services) SS 110-51-868 (Social Services)	Expenses Expenses		TECHNOLOGY EXPENSES Technology Expense-Software Licenses		(\$31,925) \$0	(\$51,507) \$0	(\$60,481) \$0	(\$66,292) \$0
SS 110-51-868 (Social Services)	Expenses		-, .		\$0 \$0	\$0 \$0	(\$11,600)	(\$20,240)
SS 110-51-868 (Social Services)	Expenses	110-51-868-32450	•		(\$96,998)	(\$110,731)	(\$320,088)	
SS 110-51-868 (Social Services)	Expenses	110-51-868-32460			\$0	\$0	\$0	\$0
SS 110-51-868 (Social Services)	Expenses	110-51-868-32461			(\$116,724)	(\$163,835)	(\$145,976)	
SS 110-51-868 (Social Services)	Expenses	110-51-868-32462	Ihss - Advisory Board		(\$5,916)	(\$18,141)	(\$36,000)	(\$36,000)
SS 110-51-868 (Social Services)	Expenses	110-51-868-32500	Professional & Specialized Ser		(\$132,640)	(\$193,448)	(\$271,428)	(\$180,150)
SS 110-51-868 (Social Services)	Expenses		<u>.</u>		(\$6,434)	(\$1,497)	(\$12,000)	
SS 110-51-868 (Social Services)	Expenses	110-51-868-32950	• •		(\$13,970)	(\$8,600)	(\$17,216)	** . * *
SS 110-51-868 (Social Services)	Expenses		Education & Training		(\$1,146)	(\$2,730)	(\$7,500)	
SS 110-51-868 (Social Services)	Expenses	110-51-868-33120	Special Department Expense		(\$47,288)	(\$67,401)	(\$198,000)	(\$175,000)
SS 110-51-868 (Social Services)	Expenses				(\$52,747)	(\$49,393)	(\$69,120)	
SS 110-51-868 (Social Services) SS 110-51-868 (Social Services)	Expenses Expenses	110-51-868-33350	Travel & Training Expense		(\$5,928) (\$3,818)	(\$17,204) (\$8,883)	(\$60,500) (\$15,320)	
SS 110-51-868 (Social Services)	Expenses		Motor Pool Expense		(\$11,333)	(\$20,925)	(\$24,859)	
SS 110-51-868 (Social Services)	Expenses	110-51-868-33600	•		(\$1,307)	(\$1,851)	(\$1,875)	
SS 110-51-868 (Social Services)	Expenses		Civic Center Utilities		(\$13,597)	(\$15,327)	(\$37,092)	
SS 110-51-868 (Social Services)	Expenses	110-51-868-41104			(\$600)	(\$2,750)	(\$5,000)	
SS 110-51-868 (Social Services)	Expenses	110-51-868-41105	Cws Ilp-Tlp		\$0	\$0	(\$1,900)	
SS 110-51-868 (Social Services)	Expenses	110-51-868-41106	Cws Ilp Work Program		\$0	\$0	(\$1,300)	(\$1,300)
SS 110-51-868 (Social Services)	Expenses	110-51-868-41107	Cws Direct Medical Payments		(\$3,410)	(\$5,649)	(\$15,000)	(\$15,000)
SS 110-51-868 (Social Services)	Expenses	110-51-868-41108	Wtw Child Care		\$0	(\$1,672)	(\$20,000)	(\$20,000)
SS 110-51-868 (Social Services)	Expenses		Wtw Client Mileage		\$0	\$0	(\$10,000)	
SS 110-51-868 (Social Services)	Expenses	110-51-868-41112			(\$10,026)	(\$10,359)	(\$10,000)	
SS 110-51-868 (Social Services)	Expenses		Adult Sonices lbs. See Son		\$0 \$0	(\$24,297)	(\$71,768)	
SS 110-51-868 (Social Services)	Expenses Expenses		Adult Services Ihss-Soc Serv Capital Equipment, \$5,000+		\$0 \$0	\$0 \$0	\$0 \$0	\$0 (\$6.901)
SS 110-51-868 (Social Services) SS 110-51-868 (Social Services)	Expenses		Operating Transfers Out		\$0 (\$271,263)	ېن (\$276,671)	\$0 (\$50,000)	(\$6,901) (\$195,474)
SS 110-51-868 (Social Services)	Expenses	110-51-868-60110	-		(\$271,203)	(\$276,671)	(\$30,000)	
SS 110-51-868 (Social Services)	Expenses		A-87 Indirect Costs		(\$650,342)	(\$811,407)	(\$682,859)	
(	,				//	,	, 77	,,
				Total Revenues	\$4,788,070	\$5,192,836	\$6,935,781	\$7,212,115
				Total Expenses	(\$4,579,679)	(\$5,125,127)	(\$6,090,184)	(\$6,454,843)
				Net Cost	\$208,391	\$67,709	\$845,597	\$757,272

Proposal	Type	Account String	Account Name		FY 2021-22 Actuals	FY 2022-23 Adopted Budget	FY 2023-24 Recommended Budget
SS 110-52-870 (Aid Program)	, · ·	· ·	Aid Repayments	\$1,818	\$1,627	\$0	\$0
, ,			• •			•	•
SS 110-52-870 (Aid Program)	Revenues	110-52-870-17050	Donations & Contributions	\$0	\$0	\$0	\$0
SS 110-52-870 (Aid Program)	Expenses	110-52-870-41100	Support & Care Of Persons	(\$375,510)	(\$390,204)	(\$585,000)	(\$585,000)
SS 110-52-870 (Aid Program)	Expenses	110-52-870-41102	In Home Support Servs-Ihss	(\$134,696)	(\$135,420)	(\$137,434)	(\$137,434)
SS 110-52-870 (Aid Program)	Expenses	110-52-870-72960	A-87 Indirect Costs	\$0	\$0	\$0	\$0
			Total Revenues Total Expenses	\$1,818 (\$510,205)	\$1,627 (\$525,624)	\$0 (\$722,434)	\$0 (\$722,434)
			Net Cost	(\$508,387)	(\$523,997)	(\$722,434)	(\$722,434)

						FY 2022-23	FY 2023-24
				FY 2020-21	FY 2021-22	Adopted	Recommended
Proposal	Type	Account String	Account Name	Actuals	Actuals	Budget	Budget
SS 110-53-874 (General Relief)	Revenues	110-53-874-16015	General Assistance Repayments	\$310	\$30	\$0	\$0
SS 110-53-874 (General Relief)	Revenues	110-53-874-17050	<b>Donations &amp; Contributions</b>	\$6,000	\$0	\$0	\$0
SS 110-53-874 (General Relief)	Revenues	110-53-874-18100	Operating Transfers In	\$8,260	\$8,218	\$15,000	\$15,000
SS 110-53-874 (General Relief)	Expenses	110-53-874-33120	Special Department Expense	\$0	\$0	\$0	\$0
SS 110-53-874 (General Relief)	Expenses	110-53-874-33350	Travel & Training Expense	(\$32)	\$0	\$0	\$0
SS 110-53-874 (General Relief)	Expenses	110-53-874-41100	Support & Care Of Persons	(\$8,129)	(\$7,955)	(\$13,000)	(\$13,000)
SS 110-53-874 (General Relief)	Expenses	110-53-874-41120	Shelter Supplies	(\$700)	(\$238)	(\$2,000)	(\$2,000)
SS 110-53-874 (General Relief)	Expenses	110-53-874-41210	Indigent Care	\$0	\$0	\$0	\$0
SS 110-53-874 (General Relief)	Expenses	110-53-874-72960	A-87 Indirect Costs	\$0	\$0	\$0	\$0
			Total Revenues	\$14,570	\$8,248	\$15,000	\$15,000
			Total Expenses	(\$8,860)	(\$8,194)	(\$15,000)	(\$15,000)
			Net Cost	\$5,710	\$54	\$0	\$0

						FY 2022-23	FY 2023-24
				FY 2020-21	FY 2021-22		Recommended
Proposal	Type	Account String	Account Name	Actuals	Actuals	Budget	Budget
SS 110-56-875 (Senior Program)	Revenues	110-56-875-15261	St: Medical Transports (Ltc)	\$22,500	\$30,000	\$30,000	\$30,000
SS 110-56-875 (Senior Program)	Revenues	110-56-875-15900	Oth: Other Govt Agencies	\$0	\$0	\$0	\$0
SS 110-56-875 (Senior Program)	Revenues	110-56-875-16199	Charges for Services - Interfund Transfers	\$0	\$0	\$0	\$0
SS 110-56-875 (Senior Program)	Revenues	110-56-875-16301	Mental Health Service Fees	\$120,000	\$50,000	\$50,000	\$50.000
SS 110-56-875 (Senior Program)	Revenues	110-56-875-16502	Imaaa Contract Revenue	\$184,834	\$178,234	\$321,349	\$339,933
SS 110-56-875 (Senior Program)	Revenues	110-56-875-16600	Customer Service Fees	\$8,576	\$12,292	\$7,500	\$8,083
SS 110-56-875 (Senior Program)	Revenues	110-56-875-17010	Miscellaneous Revenue	\$0	\$0	\$0	\$0
SS 110-56-875 (Senior Program)	Revenues	110-56-875-18100	Operating Transfers In	\$89,444	\$125,000	\$231,360	\$151,279
,				,,	, -,	, - ,	, - ,
SS 110-56-875 (Senior Program)	Expenses	110-56-875-21100	Permanent	(\$142,997)	(\$148,712)	(\$159,671)	(\$151,874)
SS 110-56-875 (Senior Program)	Expenses	110-56-875-21103	Education Add-on Pay	\$0	\$0	\$0	\$0
SS 110-56-875 (Senior Program)	Expenses	110-56-875-21104	Bilingual	\$0	\$0	\$0	(\$3,000)
SS 110-56-875 (Senior Program)	Expenses	110-56-875-21106	Cash-outs (Vac, SL, Comp)	\$0	\$0	\$0	\$0
SS 110-56-875 (Senior Program)	Expenses	110-56-875-21120	Overtime	(\$178)	(\$135)	(\$135)	(\$1,000)
SS 110-56-875 (Senior Program)	Expenses	110-56-875-21130	Auto Allowance	\$0	\$0	\$0	\$0
SS 110-56-875 (Senior Program)	Expenses	110-56-875-21410	Holiday Pay	\$0	\$0	\$0	\$0
SS 110-56-875 (Senior Program)	Expenses	110-56-875-22100	Other Employee Benefits	(\$18,306)	(\$18,260)	(\$8,323)	\$0
SS 110-56-875 (Senior Program)	Expenses	110-56-875-22101	Medicare	\$0	\$0	\$0	(\$2,246)
SS 110-56-875 (Senior Program)	Expenses	110-56-875-22102	Social Security (FICA)	\$0	\$0	\$0	\$0
SS 110-56-875 (Senior Program)	Expenses	110-56-875-22103	401a Contributions	\$0	\$0	\$0	(\$3,320)
SS 110-56-875 (Senior Program)	Expenses	110-56-875-22105	State Disability	\$0	\$0	\$0	(\$1,858)
SS 110-56-875 (Senior Program)	Expenses	110-56-875-22106	Unemployment	\$0	\$0	\$0	(\$356)
SS 110-56-875 (Senior Program)	Expenses	110-56-875-22109	Cellphone Stipends	\$0	\$0	\$0	(\$1,200)
SS 110-56-875 (Senior Program)	Expenses	110-56-875-22110	Health (Medical-Dental-Vision)	(\$33,951)	(\$35,434)	(\$58,397)	(\$68,310)
SS 110-56-875 (Senior Program)	Expenses	110-56-875-22120	Pension	(\$36,215)	(\$40,342)	(\$43,892)	(\$45,765)
SS 110-56-875 (Senior Program)	Expenses	110-56-875-30120	Uniform Allowance	\$0	\$0	\$0	\$0
SS 110-56-875 (Senior Program)	Expenses	110-56-875-30280	Telephone/Communications	(\$1,316)	(\$1,158)	(\$1,000)	\$0
SS 110-56-875 (Senior Program)	Expenses	110-56-875-30300	Food Expenses	(\$86,807)	(\$71,900)	(\$95,000)	(\$95,000)
SS 110-56-875 (Senior Program)	Expenses	110-56-875-30350	Household Expenses	(\$834)	(\$490)	(\$500)	(\$500)
SS 110-56-875 (Senior Program)	Expenses	110-56-875-30500	Workers' Comp Ins Expense	(\$4,305)	(\$5,199)	(\$4,253)	(\$4,312)
SS 110-56-875 (Senior Program)	Expenses	110-56-875-30510	Liability Insurance Expense	(\$2,148)	(\$2,318)	(\$3,498)	(\$4,534)
SS 110-56-875 (Senior Program)	Expenses	110-56-875-31700	Membership Fees	\$0	\$0	\$0	\$0
SS 110-56-875 (Senior Program)	Expenses	110-56-875-32000	Office Expense	(\$1,336)	(\$1,049)	(\$1,200)	(\$1,400)
SS 110-56-875 (Senior Program)	Expenses	110-56-875-32010	TECHNOLOGY EXPENSES	\$0	\$0	(\$7,609)	(\$6,752)
SS 110-56-875 (Senior Program)	Expenses	110-56-875-32030	Copier Pool	\$0	\$0	\$0	(\$100)
SS 110-56-875 (Senior Program)	Expenses	110-56-875-32360	Consulting Services	\$0	\$0	\$0	\$0
SS 110-56-875 (Senior Program)	Expenses	110-56-875-32450	Contract Services	\$0	\$0	(\$128,629)	(\$128,629)
SS 110-56-875 (Senior Program)	Expenses	110-56-875-32500	Professional & Specialized Ser	\$0	\$0	\$0	\$0
SS 110-56-875 (Senior Program)	Expenses	110-56-875-32950	Rents & Leases - Real Property	\$0	\$0	\$0	\$0
SS 110-56-875 (Senior Program)	Expenses	110-56-875-33120	Special Department Expense	(\$3,693)	(\$2,064)	(\$109,207)	(\$3,980)
SS 110-56-875 (Senior Program)	Expenses	110-56-875-33199	Special Dept Expense - Interfund Transfers	\$0	\$0	\$0	\$0
SS 110-56-875 (Senior Program)	Expenses	110-56-875-33350	Travel & Training Expense	\$0	(\$111)	(\$250)	(\$1,108)
SS 110-56-875 (Senior Program)	Expenses	110-56-875-33351	Vehicle Fuel Costs	(\$3,429)	(\$6,266)	(\$4,872)	(\$7,000)
SS 110-56-875 (Senior Program)	Expenses		Motor Pool Expense	(\$9,392)	(\$12,637)	(\$13,802)	(\$47,051)
, ,	•		·	, - ,	, - ,	, - ,	, - ,
			Total Revenues	\$425,354	\$395,526	\$640,209	\$579,295
			Total Expenses	(\$344,907)	(\$346,075)	(\$640,237)	(\$579,295)

Net Cost

\$80,447

\$49,451

(\$28)

\$0

				FY 2020-21	FY 2021-22	FY 2022-23 Adopted	FY 2023-24 Recommended
Proposal	Type	Account String	Account Name	Actuals	Actuals	Budget	Budget
SS 110-56-880 (Public Guardian)	Revenues	110-56-880-17010	Miscellaneous Revenue	\$0	\$0	\$0	\$0
SS 110-56-880 (Public Guardian)	Revenues	110-56-880-17050	Donations & Contributions	\$0	\$0	\$0	\$0
SS 110-56-880 (Public Guardian)	Revenues	110-56-880-18100	Operating Transfers In	\$87,022	\$41,000	\$87,746	\$107,210
SS 110-56-880 (Public Guardian)	Expenses	110-56-880-21100	Permanent	(\$51,472)	(\$26,543)	. , ,	(\$45,000)
SS 110-56-880 (Public Guardian)	Expenses	110-56-880-21120	Overtime	\$0	\$0	\$0	\$0
SS 110-56-880 (Public Guardian)	Expenses	110-56-880-22100	Other Employee Benefits	(\$20,925)	(\$9,844)	(\$18,000)	(\$18,000)
SS 110-56-880 (Public Guardian)	Expenses	110-56-880-22110	Health (Medical-Dental-Vision)	\$0	\$0	\$0	\$0
SS 110-56-880 (Public Guardian)	Expenses	110-56-880-22120	Pension	(\$6,056)	\$0	(\$3,500)	(\$3,500)
SS 110-56-880 (Public Guardian)	Expenses	110-56-880-30280	Telephone/Communications	(\$651)	(\$237)	(\$611)	(\$500)
SS 110-56-880 (Public Guardian)	Expenses	110-56-880-31700	Membership Fees	(\$1,135)	(\$1,235)	(\$1,425)	(\$3,000)
SS 110-56-880 (Public Guardian)	Expenses	110-56-880-32030	Copier Pool	\$0	\$0	\$0	\$0
SS 110-56-880 (Public Guardian)	Expenses	110-56-880-32390	Legal Services	(\$6,544)	\$0	(\$10,000)	(\$10,000)
SS 110-56-880 (Public Guardian)	Expenses	110-56-880-32450	Contract Services	\$0	\$0	(\$3,500)	(\$18,500)
SS 110-56-880 (Public Guardian)	Expenses	110-56-880-32500	Professional & Specialized Ser	\$0	\$0	\$0	\$0
SS 110-56-880 (Public Guardian)	Expenses	110-56-880-33100	Education & Training	(\$60)	\$0	(\$500)	(\$500)
SS 110-56-880 (Public Guardian)	Expenses	110-56-880-33120	Special Department Expense	\$0	\$0	\$0	\$0
SS 110-56-880 (Public Guardian)	Expenses	110-56-880-33350	Travel & Training Expense	(\$725)	(\$3,337)	(\$4,710)	(\$7,710)
SS 110-56-880 (Public Guardian)	Expenses	110-56-880-33351	Vehicle Fuel Costs	(\$120)	(\$60)	(\$500)	(\$500)
SS 110-56-880 (Public Guardian)	Expenses	110-56-880-33360	Motor Pool Expense	\$0	\$0	\$0	\$0
			Total Revenues	\$87,022	\$41,000	\$87,746	\$107,210
			Total Expenses	(\$87,688)	(\$41,255)	(\$87,746)	(\$107,210)
			Net Cost	(\$666)	(\$255)	\$0	\$0

					FY 2020-21	FY 2021-22	FY 2022-23 Adopted	FY 2023-24 Recommended
Proposal	Type	Account String	Account Name		Actuals	Actuals	Budget	Budget
SS 111-56-869 (Workforce Investment Act)	Revenues	111-56-869-14010	Interest Income		\$0	\$0	\$0	\$0
SS 111-56-869 (Workforce Investment Act)	Revenues	111-56-869-15900	Oth: Other Govt Agencies		\$57,712	\$42,805	\$120,000	\$127,545
SS 111-56-869 (Workforce Investment Act)	Revenues	111-56-869-16199	Charges for Services - Interfund	Transfers	\$0	\$0	\$0	\$0
SS 111-56-869 (Workforce Investment Act)	Revenues	111-56-869-17010	Miscellaneous Revenue		\$0	\$0	\$0	\$0
SS 111-56-869 (Workforce Investment Act)	Revenues	111-56-869-18100	Operating Transfers In		\$0	\$0	\$0	\$0
SS 111-56-869 (Workforce Investment Act)	Expenses	111-56-869-21100	Permanent		(\$25,368)	(\$15,541)	(\$20,000)	(\$30,000)
SS 111-56-869 (Workforce Investment Act)	Expenses	111-56-869-22100	Other Employee Benefits		(\$13,533)	(\$7,346)	(\$10,000)	(\$12,000)
SS 111-56-869 (Workforce Investment Act)	Expenses	111-56-869-30280	Telephone/Communications		(\$1,327)	(\$683)	(\$1,400)	(\$700)
SS 111-56-869 (Workforce Investment Act)	Expenses	111-56-869-32000	Office Expense		(\$1,916)	(\$937)	(\$2,000)	(\$600)
SS 111-56-869 (Workforce Investment Act)	Expenses	111-56-869-32030	Copier Pool		\$0	\$0	\$0	(\$200)
SS 111-56-869 (Workforce Investment Act)	Expenses	111-56-869-32450	Contract Services		\$0	(\$563)	(\$5,000)	(\$5,000)
SS 111-56-869 (Workforce Investment Act)	Expenses	111-56-869-32500	Professional & Specialized Ser		(\$2,271)	(\$5,658)	(\$20,000)	(\$8,000)
SS 111-56-869 (Workforce Investment Act)	Expenses	111-56-869-32950	Rents & Leases - Real Property		(\$4,770)	(\$600)	(\$5,846)	(\$6,270)
SS 111-56-869 (Workforce Investment Act)	Expenses	111-56-869-33100	Education & Training		\$0	\$0	(\$2,000)	(\$2,000)
SS 111-56-869 (Workforce Investment Act)	Expenses	111-56-869-33120	Special Department Expense		(\$3,840)	(\$13,523)	(\$39,623)	(\$48,930)
SS 111-56-869 (Workforce Investment Act)	Expenses	111-56-869-33350	Travel & Training Expense		\$0	\$0	(\$2,000)	(\$4,000)
SS 111-56-869 (Workforce Investment Act)	Expenses	111-56-869-33351	Vehicle Fuel Costs		(\$158)	\$0	(\$1,000)	(\$1,000)
SS 111-56-869 (Workforce Investment Act)	Expenses	111-56-869-33600	Utilities		(\$1,306)	(\$1,249)	(\$1,600)	(\$1,300)
SS 111-56-869 (Workforce Investment Act)	Expenses	111-56-869-72960	A-87 Indirect Costs		(\$9,077)	\$3,084	(\$9,531)	(\$7,545)
				<b>Total Revenues</b>	\$57,712	\$42,805	\$120,000	\$127,545
				Total Expenses	(\$63,565)	(\$43,016)	(\$120,000)	(\$127,545)
				Net Cost	(\$5,853)	(\$211)	\$0	\$0

						FY 2022-23	FY 2023-24
				FY 2020-21	FY 2021-22	Adopted	Recommended
Proposal	Type	Account String	Account Name	Actuals	Actuals	Budget	Budget
SS 114-56-868 (County Childrens Trust Fund)	Revenues	114-56-868-14010	Interest Income	\$99	\$171	\$35	\$35
SS 114-56-868 (County Childrens Trust Fund)	Revenues	114-56-868-15462	St: Cbcap Comm Based Child Abu	\$26,092	\$79,814	\$26,242	\$26,242
SS 114-56-868 (County Childrens Trust Fund)	Revenues	114-56-868-16160	Birth Certificate Fees (Cctf)	\$605	\$569	\$551	\$551
SS 114-56-868 (County Childrens Trust Fund)	Revenues	114-56-868-16162	Ca Kid'S Plate Fees	\$478	\$209	\$209	\$209
SS 114-56-868 (County Childrens Trust Fund)	Revenues	114-56-868-17010	Miscellaneous Revenue	\$0	\$0	\$0	\$0
SS 114-56-868 (County Childrens Trust Fund)	Revenues	114-56-868-18100	Operating Transfers In	\$0	\$0	\$0	\$0
SS 114-56-868 (County Childrens Trust Fund)	Expenses	114-56-868-20010	Expenditures	\$0	\$0	\$0	\$0
SS 114-56-868 (County Childrens Trust Fund)	Expenses	114-56-868-32450	Contract Services	(\$28,047)	(\$7,965)	(\$27,037)	(\$27,037)
SS 114-56-868 (County Childrens Trust Fund)	Expenses	114-56-868-32500	Professional & Specialized Ser	\$0	\$0	\$0	\$0
SS 114-56-868 (County Childrens Trust Fund)	Expenses	114-56-868-33350	Travel & Training Expense	\$0	\$0	\$0	\$0
			Total Revenues	\$27,273	\$80,763	\$27,037	\$27,037
			Total Expenses	(\$28,047)	(\$7,965)	(\$27,037)	(\$27,037)
			Net Cost	(\$774)	\$72,798	\$0	\$0

# Health and Human Services

						FY 2022-23	FY 2023-24
				FY 2020-21	FY 2021-22	Adopted	Recommended
Proposal	Type	Account String	Account Name	Actuals	Actuals	Budget	Budget
SS 112-54-868 (WRAP)	Revenues	112-54-868-14010	Interest Income	\$0	\$0	\$0	\$0
SS 112-54-868 (WRAP)	Revenues	112-54-868-17010	Miscellaneous Revenue	\$0	\$0	\$0	\$0
SS 112-54-868 (WRAP)	Revenues	112-54-868-18100	Operating Transfers In	\$33,807	\$0	\$0	\$0
SS 112-54-868 (WRAP)	Expenses	112-54-868-20010	Expenditures	\$0	\$0	\$0	\$0
SS 112-54-868 (WRAP)	Expenses	112-54-686-60100	Operating Transfer Out	\$0	\$0	\$0	(\$33,776)
			Total Revenues	\$33,807	\$0	\$0	\$0
			Total Expenses	\$0	\$0	\$0	(\$33,776)
			Net Cost	\$33,807	\$0	\$0	(\$33,776)

						FY 2022-23	FY 2023-24
				FY 2020-21	FY 2021-22	Adopted	Recommended
Proposal	Type	Account String	Account Name	Actuals	Actuals	Budget	Budget
SS 117-51-868 (DSS 1991 Realignment)	Revenues	117-51-868-14010	Interest Income	\$24,934	\$30,751	\$26,210	\$26,210
SS 117-51-868 (DSS 1991 Realignment)	Revenues	117-51-868-15437	Realignment Backfill Support	\$145,055	\$0	\$0	\$0
SS 117-51-868 (DSS 1991 Realignment)	Revenues	117-51-868-15438	St: Realignment-Welfare Trust-Family Support	\$36,432	\$8,712	\$5,000	\$44,794
SS 117-51-868 (DSS 1991 Realignment)	Revenues	117-51-868-15439	St: Realignment-Welfare Trust-Child Poverty	\$5,515	\$40,027	\$33,269	\$15,568
SS 117-51-868 (DSS 1991 Realignment)	Revenues	117-51-868-15440	St: Realignment-Welfare Trust	\$809,793	\$811,751	\$800,000	\$779,656
SS 117-51-868 (DSS 1991 Realignment)	Expenses	117-51-868-60100	Operating Transfers Out	(\$329,296)	(\$491,253)	(\$864,479)	(\$866,228)
			Total Revenues	\$1,021,730	\$891,241	\$864,479	\$866,228
			Total Expenses	(\$329,296)	(\$491,253)	(\$864,479)	(\$866,228)
			Net Cost	\$692,434	\$399,988	\$0	\$0

							FY 2022-23	FY 2023-24
					FY 2020-21	FY 2021-22	Adopted	Recommended
Proposal	Type	Account String	Account Name		Actuals	Actuals	Budget	Budget
SS 118-51-868 (DSS 2021 Realignment)	Revenues	118-51-868-14010	Interest Income		\$31,686	\$35,782	\$33,016	\$33,016
SS 118-51-868 (DSS 2021 Realignment)	Revenues	118-51-868-15443	St: 2011 Realignment		\$1,384,592	\$1,573,434	\$1,324,968	\$1,623,698
SS 118-51-868 (DSS 2021 Realignment)	Revenues	118-51-868-15456	St: 2011 Realignment-CALV	VORKS MOE	\$63,224	\$13,582	\$13,000	\$77,760
SS 118-51-868 (DSS 2021 Realignment)	Revenues	118-51-868-18100	Operating Transfers In		\$0	\$0	\$0	\$0
SS 118-51-868 (DSS 2021 Realignment)	Expenses	118-51-868-60100	Operating Transfers Out		(\$966,414)	(\$987,509)	(\$1,370,984)	(\$1,734,474)
				Total Revenues	\$1,479,502	\$1,622,798	\$1,370,984	\$1,734,474
				<b>Total Expenses</b>	(\$966,414)	(\$987,509)	(\$1,370,984)	(\$1,734,474)
				Net Cost	\$513,088	\$635,289	\$0	\$0

						FY 2022-23	FY 2023-24
				FY 2020-21	FY 2021-22	Adopted	Recommended
Proposal	Type	Account String	Account Name	Actuals	Actuals	Budget	Budget
SS 115-51-868 (State Fed Public Administration Advances)	Revenues	115-51-868-14010	Interest Income	\$8,174	\$17,855	\$5,244	\$5,244
SS 115-51-868 (State Fed Public Administration Advances)	Revenues	115-51-868-15110	St: Public Assist-Admin	\$1,051,407	\$1,010,845	\$1,538,303	\$1,195,058
SS 115-51-868 (State Fed Public Administration Advances)	Revenues	115-51-868-15602	Fed: Public Assist-Admin	\$2,851,040	\$2,622,579	\$2,614,440	\$2,878,073
SS 115-51-868 (State Fed Public Administration Advances)	Expenses	115-51-868-60100	Operating Transfers Out	(\$3,020,290)	(\$3,237,101)	(\$4,157,987)	(\$4,078,375)
			Total Revenues	\$3,910,621	\$3,651,280	\$4,157,987	\$4,078,375
			Total Expenses	(\$3,020,290)	(\$3,237,101)	(\$4,157,987)	(\$4,078,375)
			Net Cost	\$890,331	\$414,179	\$0	\$0

#### Health and Human Services

						FY 2022-23	FY 2023-24
				FY 2020-21	FY 2021-22	Adopted	Recommended
Proposal	Type	Account String	Account Name	Actuals	Actuals	Budget	Budget
SS 116-51-868 (State Fed Public Program Advances)	Revenues	116-51-868-14010	Interest Income	\$325	\$603	\$235	\$235
SS 116-51-868 (State Fed Public Program Advances)	Revenues	116-51-868-15110	St: Public Assist-Admin	\$44,178	\$108,485	\$120,342	\$58,440
SS 116-51-868 (State Fed Public Program Advances)	Revenues	116-51-868-15602	Fed: Public Assist-Admin	\$175,472	\$147,347	\$155,000	\$206,651
SS 116-51-868 (State Fed Public Program Advances)	Expenses	116-51-868-60100	Operating Transfers Out	(\$239,630)	(\$229,792)	(\$275,577)	(\$265,326)
			Total Revenues	\$219,975	\$256,435	\$275,577	\$265,326
			Total Expenses	(\$239,630)	(\$229,792)	(\$275,577)	(\$265,326)
			Net Cost	(\$19,655)	\$26,643	\$0	\$0

						FY 2022-23	FY 2023-24
				FY 2020-21	FY 2021-22	Adopted	Recommended
Proposal	Туре	Account String	Account Name	Actuals	Actuals	Budget	Budget
IT 100-17-150 (Information Technology)	Revenues	100-17-150-14080	Repeater Tower Rent	\$0	\$0	\$0	\$0
IT 100-17-150 (Information Technology)	Revenues	100-17-150-15819	Fed: Misc Fed Grants	\$0	\$0	\$0	\$0
IT 100-17-150 (Information Technology)	Revenues	100-17-150-15901	Oth: Info Tech Misc Grants	\$0	\$0	\$0	\$0
IT 100-17-150 (Information Technology)	Revenues	100-17-150-16199	Charges for Services - Interfund Transfers	\$0	\$0	\$0	\$0
IT 100-17-150 (Information Technology)	Revenues	100-17-150-16900	Misc Charges For Services	\$12,952	(\$14,071)	\$0	\$0
IT 100-17-150 (Information Technology)	Revenues	100-17-150-16951	It Service Contracts	\$303,800	\$315,438	\$297,000	\$281,500
IT 100-17-150 (Information Technology)	Revenues	100-17-150-16960	Gis Fees	\$0	\$0	\$0	\$0
IT 100-17-150 (Information Technology)	Revenues	100-17-150-18100	Operating Transfers In	\$0	\$0	\$0	\$0
IT 100-17-150 (Information Technology)	Revenues	100-17-150-18960	A-87 Indirect Costs	\$0	\$0	\$0	\$0
IT 100-17-150 (Information Technology)	Expenses	100-17-150-21100	Permanent	(\$1,019,313)	(\$1,056,765)	(\$1,099,159)	(\$1,122,864)
IT 100-17-150 (Information Technology)	Expenses	100-17-150-21103	Education Add-on Pay	\$0	\$0 \$0	\$0	\$0
IT 100-17-150 (Information Technology)	Expenses	100-17-150-21104	Bilingual	\$0	\$0 \$0	\$0 \$0	\$0
IT 100-17-150 (Information Technology)	Expenses	100-17-150-21104	Cash-outs (Vac, SL, Comp)	\$0	\$0	\$0	\$0
IT 100-17-150 (Information Technology)	Expenses	100-17-150-21120	Overtime	(\$5,993)		(\$5,000)	(\$10,000)
IT 100-17-150 (Information Technology)	Expenses	100-17-150-21120	Auto Allowance	\$0	, (\$5,580) \$0	(\$5,000) \$0	\$0
IT 100-17-150 (Information Technology)	Expenses	100-17-150-21410	Holiday Pay	\$0	\$0	\$0	\$0
IT 100-17-150 (Information Technology)	Expenses	100-17-150-22100	Other Employee Benefits	(\$133,481)			\$0
IT 100-17-150 (Information Technology)	Expenses	100-17-150-22101	Medicare	\$0	\$0	\$0	(\$15,919)
IT 100-17-150 (Information Technology)	Expenses	100-17-150-22102	Social Security (FICA)	\$0	\$0	\$0	\$0
IT 100-17-150 (Information Technology)	Expenses	100-17-150-22102	401a Contributions	\$0	\$0	\$0	(\$18,820)
IT 100-17-150 (Information Technology)	Expenses	100-17-150-22105	State Disability	\$0	\$0	\$0	(\$12,914)
IT 100-17-150 (Information Technology)	Expenses	100-17-150-22106	Unemployment	\$0	\$0	\$0	(\$2,384)
IT 100-17-150 (Information Technology)	Expenses	100-17-150-22109	Cellphone Stipends	\$0	\$0	\$0	(\$6,301)
IT 100-17-150 (Information Technology)	Expenses	100-17-150-22110	Health (Medical-Dental-Vision)	(\$185,524)		(\$210,453)	(\$238,599)
IT 100-17-150 (Information Technology)	Expenses	100-17-150-22120	Pension	(\$284,473)		(\$312,938)	(\$324,419)
IT 100-17-150 (Information Technology)	Expenses	100-17-150-22125	PRST Contribution	\$0	\$0	(\$78,799)	(\$75,224)
IT 100-17-150 (Information Technology)	Expenses	100-17-150-30120	Uniform Allowance	\$0	\$0	\$0	\$0
IT 100-17-150 (Information Technology)	Expenses	100-17-150-30280	Telephone/Communications	(\$77,816)			(\$10,301)
IT 100-17-150 (Information Technology)	Expenses	100-17-150-30500	Workers' Comp Ins Expense	(\$25,307)	* * *		(\$47,627)
IT 100-17-150 (Information Technology)	Expenses	100-17-150-30510	Liability Insurance Expense	(\$12,322)			(\$10,611)
IT 100-17-150 (Information Technology)	Expenses	100-17-150-31200	Equip Maintenance & Repair	(\$2,795)			(\$2,500)
IT 100-17-150 (Information Technology)	Expenses	100-17-150-31400	Building/Land Maint & Repair	\$0	\$0	(\$6,000)	(\$6,000)
IT 100-17-150 (Information Technology)	Expenses	100-17-150-32000	Office Expense	(\$1,716)			(\$2,400)
IT 100-17-150 (Information Technology)	Expenses	100-17-150-32001	Info Tech Basic Stock Supplies	\$0	(\$9)		\$0
IT 100-17-150 (Information Technology)	Expenses	100-17-150-32010	TECHNOLOGY EXPENSES	(\$18,625)			(\$27,072)
IT 100-17-150 (Information Technology)	Expenses	100-17-150-32020	Technology Expense-Software Licenses	(\$2,534)			(\$2,270)
IT 100-17-150 (Information Technology)	Expenses	100-17-150-32030	Copier Pool	\$0	\$0	\$0	(\$106)
IT 100-17-150 (Information Technology)	Expenses	100-17-150-32360	Consulting Services	(\$22,577)		\$0	\$0
IT 100-17-150 (Information Technology)	Expenses	100-17-150-32860	Rents & Leases - Other	\$0	\$0	\$0	\$0
IT 100-17-150 (Information Technology)	Expenses	100-17-150-32950	Rents & Leases - Real Property	(\$357)		\$0	\$0
IT 100-17-150 (Information Technology)	Expenses	100-17-150-33010	Small Tools & Instruments	\$0	\$0	\$0	\$0
IT 100-17-150 (Information Technology)	Expenses	100-17-150-33120	Special Department Expense	\$0	\$0	\$0	(\$3,500)
IT 100-17-150 (Information Technology)	Expenses	100-17-150-33199	Special Dept Expense - Interfund Transfers	\$0	\$0	\$0	\$0
IT 100-17-150 (Information Technology)	Expenses	100-17-150-33350	Travel & Training Expense	(\$6,087)			(\$15,000)
IT 100-17-150 (Information Technology)	Expenses	100-17-150-33351	Vehicle Fuel Costs	(\$2,400)			(\$5,000)
IT 100-17-150 (Information Technology)	Expenses	100-17-150-33360	Motor Pool Expense	(\$2,418)			(\$16,700)
IT 100-17-150 (Information Technology)	Expenses	100-17-150-33602	Civic Center Utilities	(\$4,751)			(\$6,000)
IT 100-17-150 (Information Technology)	Expenses	100-17-150-53030	Capital Equipment, \$5,000+	\$0	\$0	\$0	\$0
IT 100-17-150 (Information Technology)	Expenses	100-17-150-60110	Civic Center Rent	\$0	\$0	(\$84,904)	(\$86,340)
IT 100-17-150 (Information Technology)	Expenses	100-17-150-70500	Credit Card Clearing Account	(\$420)		\$0	\$0
IT 100-17-150 (Information Technology)	Expenses	100-17-150-72960	A-87 Indirect Costs	\$0	\$0	\$0	\$0
		35 2. 200 / 2000		ΨO	Ç0	Ç0	40
			Total Revenu	<b>es</b> \$316,752	\$301,367	\$297,000	\$281,500
			Total Expens				(\$2,068,870)
			Fund Contributi				
					, -,	,	

## Information Technology

Proposal   Type						FY 2021-22	•	Recommended
	•		•				· ·	· ·
IT 100-17-151 (   Radio   Revenues   100-17-151-16951   It Service Contracts   \$19,731   \$12,000   \$0   \$0   \$0   \$0   \$1     IT 100-17-151 (   Radio   Expenses   100-17-151-18100   Permanent   \$98,499   \$102,818   \$102,818   \$108,8581   \$105,612   \$100-17-151 (   Radio   Expenses   100-17-151-2110   Overtime   \$46   \$0   \$0   \$51,500   \$51,500   \$1,100-17-151 (   Radio   Expenses   100-17-151-2110   Overtime   \$46   \$0   \$0   \$51,500   \$51,500   \$1,100-17-151 (   Radio   Expenses   100-17-151-2210   Other Employee Benefits   \$14,211   \$13,091   \$55,725   \$0   \$100-17-151 (   Radio   Expenses   100-17-151-2210   Medicare   \$0   \$0   \$0   \$0   \$0   \$0   \$0   \$	, ,	Revenues		•	. ,			
	, ,			<i>o ,</i>				
T100-17-151 (  T Radio)   Expenses   100-17-151-21100   Permanent   (\$98,499)   (\$102,818)   (\$105,612)   (\$107.017-151 (  T Radio)   Expenses   100-17-151-21100   Overtime   (\$46)   \$0   (\$1,500)   (\$1,500)   (\$1,500)   (\$1,500)   (\$1,500)   (\$1,500-17-151 (  T Radio)   Expenses   100-17-151-22101   Overtime   (\$46)   \$0   (\$1,500)   (\$5,752)   \$0   \$100-17-151 (  T Radio)   Expenses   100-17-151-22101   Medicare   \$0   \$0   \$0   \$0   \$0   \$0   \$0   \$	IT 100-17-151 (IT Radio)	Revenues	100-17-151-16951	It Service Contracts	\$19,731	\$12,000		•
IT 100-17-151 (IT Radio)	IT 100-17-151 (IT Radio)	Revenues	100-17-151-18100	Operating Transfers In	\$0	\$0	\$0	\$0
IT 100-17-151 (IT Radio)	IT 100-17-151 (IT Radio)	Expenses	100-17-151-21100	Permanent	(\$98,499)	(\$102.818)	(\$108.581)	(\$105.612)
IT 100-17-151 (IT Radio)   Expenses   100-17-151-22101   Medicare   \$0   \$0   \$0   \$0   \$0   \$0   \$0   \$	, ,	•			. , ,			
IT 100-17-151 (IT Radio)	, ,	•						
IT 100-17-151 (IT Radio)	,	•		. ,				
IT 100-17-151 (IT Radio)	IT 100-17-151 (IT Radio)	Expenses	100-17-151-22102	Social Security (FICA)	\$0	\$0	\$0	\$0
IT 100-17-151 (IT Radio)   Expenses   100-17-151-22106   Unemployment   \$0 \$0 \$0 \$0 \$0 \$0 \$0 \$0 \$0 \$0 \$0 \$0 \$0	IT 100-17-151 (IT Radio)	Expenses	100-17-151-22103	401a Contributions	\$0	\$0	\$0	(\$3,033)
IT 100-17-151 (IT Radio)	IT 100-17-151 (IT Radio)	Expenses	100-17-151-22105	State Disability	\$0	\$0	\$0	(\$1,213)
IT 100-17-151 ( IT Radio)   Expenses   100-17-151-22110   Health (Medical-Dental-Vision)   (\$8,614)   (\$8,352)   (\$9,313)   (\$10,859)   IT 100-17-151 ( IT Radio)   Expenses   100-17-151-22120   Pension   (\$26,293)   (\$27,463)   (\$28,700)   (\$29,878)   IT 100-17-151 ( IT Radio)   Expenses   100-17-151-22125   PRST Contribution   \$0 \$0 \$0 \$0 \$(\$7,459)   (\$7,138)   IT 100-17-151 ( IT Radio)   Expenses   100-17-151-30280   Telephone/Communications   (\$11,868)   (\$3,594)   (\$11,200)   (\$22,950)   IT 100-17-151 ( IT Radio)   Expenses   100-17-151-31200   Equip Maintenance & Repair   \$0 \$(\$1,365)   (\$10,652)   (\$20,000)   (\$20,000)   IT 100-17-151 ( IT Radio)   Expenses   100-17-151-31400   Building/Land Maint & Repair   \$0 \$(\$1,365)   (\$1,500)   (\$1,000)   IT 100-17-151 ( IT Radio)   Expenses   100-17-151-32000   Office Expense   (\$612)   (\$1,532)   (\$1,000)   (\$1,000)   IT 100-17-151 ( IT Radio)   Expenses   100-17-151-32010   TECHNOLOGY EXPENSES   \$0 \$0 \$0 \$0 \$(\$2,297)   IT 100-17-151 ( IT Radio)   Expenses   100-17-151-32950   Rents & Leases - Real Property   (\$5,737)   (\$9,551)   (\$11,900)   (\$14,500)   IT 100-17-151 ( IT Radio)   Expenses   100-17-151-33010   Small Tools & Instruments   (\$622)   (\$2,248)   (\$60,000)   (\$41,000)   IT 100-17-151 ( IT Radio)   Expenses   100-17-151-33360   Motor Pool Expense   (\$4,593)   (\$1,272)   (\$5,406)   (\$9,500)   IT 100-17-151 ( IT Radio)   Expenses   100-17-151-3360   Utilities   (\$17,334)   (\$18,463)   (\$12,000)   (\$20,000)   IT 100-17-151 ( IT Radio)   Expenses   100-17-151-3360   Utilities   (\$17,334)   (\$18,463)   (\$12,000)   (\$20,000)   IT 100-17-151 ( IT Radio)   Expenses   100-17-151-3360   Utilities   (\$17,334)   (\$18,463)   (\$12,000)   (\$20,000)	IT 100-17-151 (IT Radio)	Expenses	100-17-151-22106	Unemployment	\$0	\$0	\$0	(\$233)
IT 100-17-151 (IT Radio)	IT 100-17-151 (IT Radio)	Expenses	100-17-151-22109	Cellphone Stipends	\$0	\$0	\$0	(\$900)
IT 100-17-151 (IT Radio)	IT 100-17-151 (IT Radio)	Expenses	100-17-151-22110	Health (Medical-Dental-Vision)	(\$8,614)	(\$8,352)	(\$9,313)	(\$10,859)
IT 100-17-151 (IT Radio)	IT 100-17-151 (IT Radio)	Expenses	100-17-151-22120	Pension	(\$26,293)	(\$27,463)	(\$28,700)	(\$29,878)
IT 100-17-151 (IT Radio)   Expenses   100-17-151-31200   Equip Maintenance & Repair   (\$29,540)   (\$10,652)   (\$20,000)   (\$20,000)   (\$100-17-151 (IT Radio)   Expenses   100-17-151-31400   Building/Land Maint & Repair   \$0 (\$13,65)   (\$1,500)   (\$1,500)   (\$1,500)   (\$1,0	IT 100-17-151 (IT Radio)	Expenses	100-17-151-22125	PRST Contribution	\$0	\$0	(\$7,459)	(\$7,138)
IT 100-17-151 (IT Radio)	IT 100-17-151 (IT Radio)	Expenses	100-17-151-30280	Telephone/Communications	(\$11,868)	(\$3,594)	(\$11,200)	(\$22,950)
IT 100-17-151 (IT Radio)   Expenses   100-17-151-32000   Office Expense   (\$612)   (\$1,532)   (\$1,000)   (\$1,000)     IT 100-17-151 (IT Radio)   Expenses   100-17-151-32010   TECHNOLOGY EXPENSES   \$0 \$0 \$0 \$0 \$0 \$0 \$0 \$0 \$0 \$0 \$0 \$0 \$0	IT 100-17-151 (IT Radio)	Expenses	100-17-151-31200	Equip Maintenance & Repair	(\$29,540)	(\$10,652)	(\$20,000)	(\$20,000)
IT 100-17-151 (IT Radio)   Expenses   100-17-151-32010   TECHNOLOGY EXPENSES   \$0 \$0 \$0 \$0 \$0 \$0 \$0 \$0 \$0 \$0 \$0 \$0 \$0	IT 100-17-151 (IT Radio)	Expenses	100-17-151-31400	Building/Land Maint & Repair	\$0	(\$1,365)	(\$1,500)	(\$1,500)
IT 100-17-151 (IT Radio)         Expenses         100-17-151-32360         Consulting Services         (\$70,674)         (\$38,315)         (\$95,000)         (\$184,350)           IT 100-17-151 (IT Radio)         Expenses         100-17-151-32950         Rents & Leases - Real Property         (\$5,737)         (\$95,551)         (\$11,900)         (\$14,500)           IT 100-17-151 (IT Radio)         Expenses         100-17-151-33010         Small Tools & Instruments         (\$622)         (\$2,248)         (\$69,000)         (\$41,000)           IT 100-17-151 (IT Radio)         Expenses         100-17-151-33350         Travel & Training Expense         (\$1,851)         (\$669)         (\$6,000)         (\$6,000)           IT 100-17-151 (IT Radio)         Expenses         100-17-151-33600         Motor Pool Expense         (\$4,593)         (\$1,272)         (\$5,406)         (\$9,500)           IT 100-17-151 (IT Radio)         Expenses         100-17-151-33600         Utilities         (\$17,334)         (\$18,463)         (\$12,000)         (\$20,000)           IT 100-17-151 (IT Radio)         Expenses         100-17-151-53030         Capital Equipment, \$5,000+         \$0         (\$35)         \$0         \$0	IT 100-17-151 (IT Radio)	Expenses	100-17-151-32000	Office Expense	(\$612)	(\$1,532)	(\$1,000)	(\$1,000)
IT 100-17-151 (IT Radio)   Expenses   100-17-151-32950   Rents & Leases - Real Property   (\$5,737)   (\$9,551)   (\$11,900)   (\$14,500)   (\$14,500)   (\$100-17-151 (IT Radio)   Expenses   100-17-151-33010   Small Tools & Instruments   (\$622)   (\$2,248)   (\$69,000)   (\$41,000)   (\$14,000)   (\$100-17-151 (IT Radio)   Expenses   100-17-151-33350   Travel & Training Expense   (\$1,851)   (\$669)   (\$669)   (\$6,000)   (\$6,000)   (\$6,000)   (\$100-17-151 (IT Radio)   Expenses   100-17-151-33360   Motor Pool Expense   (\$1,851)   (\$12,72)   (\$5,406)   (\$9,500)   (\$100-17-151 (IT Radio)   Expenses   100-17-151-33600   Utilities   (\$17,334)   (\$18,463)   (\$12,000)   (\$20,000)   (\$100-17-151 (IT Radio)   Expenses   100-17-151-53030   Capital Equipment, \$5,000+   \$0   (\$35)   \$0   \$0   \$0   \$0   \$0   \$0   \$0   \$	IT 100-17-151 (IT Radio)	Expenses	100-17-151-32010	TECHNOLOGY EXPENSES	\$0	\$0	\$0	(\$2,297)
IT 100-17-151 (IT Radio)         Expenses         100-17-151-33010         Small Tools & Instruments         (\$622)         (\$2,248)         (\$69,000)         (\$41,000)           IT 100-17-151 (IT Radio)         Expenses         100-17-151-33350         Travel & Training Expense         (\$1,851)         (\$669)         (\$6,000)         (\$6,000)           IT 100-17-151 (IT Radio)         Expenses         100-17-151-33360         Motor Pool Expense         (\$4,593)         (\$1,272)         (\$5,406)         (\$9,500)           IT 100-17-151 (IT Radio)         Expenses         100-17-151-33600         Utilities         (\$17,334)         (\$18,463)         (\$12,000)         (\$20,000)           IT 100-17-151 (IT Radio)         Expenses         100-17-151-53030         Capital Equipment, \$5,000+         \$0         (\$35)         \$0         \$0	IT 100-17-151 (IT Radio)	Expenses	100-17-151-32360	Consulting Services	(\$70,674)	(\$38,315)	(\$95,000)	(\$184,350)
IT 100-17-151 (IT Radio)         Expenses         100-17-151-33350         Travel & Training Expense         (\$1,851)         (\$669)         (\$6,000)         (\$6,000)           IT 100-17-151 (IT Radio)         Expenses         100-17-151-33360         Motor Pool Expense         (\$4,593)         (\$1,272)         (\$5,406)         (\$9,500)           IT 100-17-151 (IT Radio)         Expenses         100-17-151-33600         Utilities         (\$17,334)         (\$18,463)         (\$12,000)         (\$20,000)           IT 100-17-151 (IT Radio)         Expenses         100-17-151-53030         Capital Equipment, \$5,000+         \$0         (\$35)         \$0         \$0	IT 100-17-151 (IT Radio)	Expenses	100-17-151-32950	Rents & Leases - Real Property	(\$5,737)	(\$9,551)	(\$11,900)	(\$14,500)
IT 100-17-151 (IT Radio)       Expenses       100-17-151-33360       Motor Pool Expenses       (\$4,593)       (\$1,272)       (\$5,406)       (\$9,500)         IT 100-17-151 (IT Radio)       Expenses       100-17-151-33600       Utilities       (\$17,334)       (\$18,463)       (\$12,000)       (\$20,000)         IT 100-17-151 (IT Radio)       Expenses       100-17-151-53030       Capital Equipment, \$5,000+       \$0       (\$35)       \$0       \$0	IT 100-17-151 (IT Radio)	Expenses	100-17-151-33010	Small Tools & Instruments	(\$622)	(\$2,248)	(\$69,000)	(\$41,000)
IT 100-17-151 (IT Radio)     Expenses     100-17-151-33600     Utilities     (\$17,334)     (\$18,463)     (\$12,000)       IT 100-17-151 (IT Radio)     Expenses     100-17-151-53030     Capital Equipment, \$5,000+     \$0     (\$35)     \$0     \$0       Total Revenues     \$36,531     \$28,978     \$19,100     \$20,100	IT 100-17-151 (IT Radio)	Expenses	100-17-151-33350	Travel & Training Expense	(\$1,851)	(\$669)	(\$6,000)	(\$6,000)
IT 100-17-151 (IT Radio)         Expenses         100-17-151-53030         Capital Equipment, \$5,000+         \$0         (\$35)         \$0         \$0           Total Revenues         \$36,531         \$28,978         \$19,100         \$20,100	IT 100-17-151 (IT Radio)	Expenses	100-17-151-33360	Motor Pool Expense	(\$4,593)	(\$1,272)	(\$5,406)	(\$9,500)
<b>Total Revenues</b> \$36,531 \$28,978 \$19,100 \$20,100	IT 100-17-151 (IT Radio)	Expenses	100-17-151-33600	Utilities	(\$17,334)	(\$18,463)	(\$12,000)	(\$20,000)
	IT 100-17-151 (IT Radio)	Expenses	100-17-151-53030	Capital Equipment, \$5,000+	\$0	(\$35)	\$0	\$0
				Total Payanuas	\$26 521	¢20 070	\$10 100	\$20,100
						. ,	. ,	

(\$464,829)

Net Cost (\$253,965) (\$210,443) (\$375,184)

## Information Technology

						FY 2022-23	FY 2023-24
				FY 2020-21	FY 2021-22	Adopted	Recommended
Proposal	Type	Account String	Account Name	Actuals	Actuals	Budget	Budget
IT 653-17-150 (Tech Refresh)	Revenues	653-17-150-14010	Interest Income	\$247	\$1,304	\$0	\$0
IT 653-17-150 (Tech Refresh)	Revenues	653-17-150-16950	Inter-Fund Revenue	\$376,604	\$546,687	\$755,564	\$726,254
IT 653-17-150 (Tech Refresh)	Revenues	653-17-150-16951	It Service Contracts	\$0	\$0	\$137,361	\$110,430
IT 653-17-150 (Tech Refresh)	Revenues	653-17-150-18020	Sale Of Surplus Supplies/Equip	\$0	\$0	\$0	\$0
IT 653-17-150 (Tech Refresh)	Revenues	653-17-150-18100	Operating Transfers In	\$0	\$0	\$0	\$0
IT 653-17-150 (Tech Refresh)	Expenses	653-17-150-30280	Telephone/Communications	(\$53,451)	(\$132,487)	(\$166,407)	(\$117,410)
IT 653-17-150 (Tech Refresh)	Expenses	653-17-150-30510	Liability Insurance Expense	\$0	\$0	(\$4,874)	(\$8,392)
IT 653-17-150 (Tech Refresh)	Expenses	653-17-150-31200	Equip Maintenance & Repair	(\$82,178)	(\$66,350)	(\$115,520)	(\$123,920)
IT 653-17-150 (Tech Refresh)	Expenses	653-17-150-32010	TECHNOLOGY EXPENSES	(\$8,415)	\$0	\$0	\$0
IT 653-17-150 (Tech Refresh)	Expenses	653-17-150-32020	Technology Expense-Software Licenses	(\$222,925)	(\$334,204)	(\$457,350)	(\$484,450)
IT 653-17-150 (Tech Refresh)	Expenses	653-17-150-32860	Rents & Leases - Other	(\$11,452)	(\$11,935)	(\$15,000)	(\$21,500)
IT 653-17-150 (Tech Refresh)	Expenses	653-17-150-53030	Capital Equipment, \$5,000+	(\$40,554)	(\$108,609)	(\$114,000)	(\$267,715)
IT 653-17-150 (Tech Refresh)	Expenses	653-17-150-72960	A-87 Indirect Costs	(\$18,832)	(\$12,380)	(\$19,774)	(\$38,979)
			Total Revenues	\$376,851	\$547,991	\$892,925	\$836,684
			Total Expenses	(\$437,807)	(\$665,965)	(\$892,925)	(\$1,062,366)
			Fund Contribution	(\$60,956)	(\$117,975)	\$0	(\$225,682)

							FY 2022-23	FY 2023-24
					FY 2020-21	FY 2021-22	Adopted	Recommended
Proposal	Type	Account String	Account Name		Actuals	Actuals	Budget	Budget
FN 100-10-071 (Operating Transfe	er Revenues	100-10-071-15310	St: Pub Safety-Prop 172 Sales		\$150,000	\$150,000	\$150,000	\$150,000
FN 100-10-071 (Operating Transfe	er Expenses	100-10-071-47010	Contributions To Other Government	n	(\$196,760)	(\$457,999)	(\$472,700)	(\$519,000)
FN 100-10-071 (Operating Transfe	er Expenses	100-10-071-47020	Contributions To Non-Profit Or		(\$151,500)	(\$250,000)	(\$150,000)	(\$150,000)
FN 100-10-071 (Operating Transfe	er Expenses	100-10-071-60075	Settlements & Judgements		\$0	\$0	\$0	\$0
FN 100-10-071 (Operating Transfe	er Expenses	100-10-071-60100	Operating Transfers Out		(\$3,429,107)	(\$3,880,109)	(\$2,313,300)	(\$1,357,458)
FN 100-10-071 (Operating Transfe	er Expenses	100-10-071-60110	Civic Center Rent		\$0	\$0	\$0	\$0
FN 100-10-071 (Operating Transfe	er Expenses	100-10-071-72960	A-87 Indirect Costs		\$0	\$0	\$0	\$0
				Total Revenues	\$150,000	\$150,000	\$150,000	\$150,000
				<b>Total Expenses</b>	(\$3,777,367)	(\$4,588,108)	(\$2,936,000)	(\$2,036,458)
				Net Cost	(\$3,627,367)	(\$4,438,108)	(\$2,786,000)	(\$1,886,458)

					FY 2022-23	FY 2023-24
			FY 2020-21	FY 2021-22	Adopted	Recommended
Proposal Type	Account String	Account Name	Actuals	Actuals	Budget	Budget
FN 100-10-001 (General Revenues) Revenues	100-10-001-10020	Prop Tax -Current Secured			-	\$22,830,000
FN 100-10-001 (General Revenues) Revenues	100-10-001-10020	Prop Tax -Current Unsecured	\$1,399,299	\$1,281,496	\$1,292,000	\$1,366,000
FN 100-10-001 (General Revenues) Revenues	100-10-001-10030	Prop Tax -Deling Secured Rede		\$1,281,490	\$1,292,000	\$1,300,000
FN 100-10-001 (General Revenues) Revenues	100-10-001-10040	Prop Tax -Deling Unsecured Re		\$3,928	\$172,723	\$155,500
,			\$1,047 \$335,079			\$330,000
FN 100-10-001 (General Revenues) Revenues	100-10-001-10060	Prop Tax - Supplemental		\$779,317	\$319,466	, ,
FN 100-10-001 (General Revenues) Revenues	100-10-001-10061	'	\$588,863	\$631,931	\$715,000	\$706,000
FN 100-10-001 (General Revenues) Revenues	100-10-001-10062	Prop Tax -Excess Eraf	\$1,273,212	\$1,279,951	\$1,000,000	\$1,683,136
FN 100-10-001 (General Revenues) Revenues	100-10-001-10063	Prop Tax -Prop 1A Suspense Se		\$0	\$0	\$0
FN 100-10-001 (General Revenues) Revenues	100-10-001-10080	Prop Tax -Penalties/Interest	\$301,913	\$322,414	\$307,570	\$321,000
FN 100-10-001 (General Revenues) Revenues	100-10-001-10090	Sales & Use Tax	\$772,678	\$871,842	\$653,000	\$705,000
FN 100-10-001 (General Revenues) Revenues		Transient Occupancy Tax	\$2,658,642	\$2,959,155	\$2,967,000	\$2,957,300
FN 100-10-001 (General Revenues) Revenues	100-10-001-10110	Property Transfer Tax	\$588,243	\$512,409	\$321,000	\$316,000
FN 100-10-001 (General Revenues) Revenues	100-10-001-10120	Williamson Act-Agriculture Sub	\$0	\$0	\$0	\$0
FN 100-10-001 (General Revenues) Revenues		Timber Yield Tax	\$0	\$0	\$0	\$0
FN 100-10-001 (General Revenues) Revenues	100-10-001-10150	Sales & Use Tax In Lieu	\$0	\$0	\$0	\$0
FN 100-10-001 (General Revenues) Revenues	100-10-001-10160	VIf In Lieu	\$1,885,020	\$1,981,722	\$2,097,866	\$2,333,677
FN 100-10-001 (General Revenues) Revenues	100-10-001-12030	Off-Hwy Vehicle License Fees	\$0	\$0	\$0	\$0
FN 100-10-001 (General Revenues) Revenues	100-10-001-12200	Franchise Permits	\$209,422	\$247,483	\$247,500	\$247,500
FN 100-10-001 (General Revenues) Revenues	100-10-001-13010	Vehicle Code Fines	\$115,328	\$151,938	\$150,000	\$149,000
FN 100-10-001 (General Revenues) Revenues	100-10-001-13031	Parking Fines	\$1,564	\$1,588	\$0	\$0
FN 100-10-001 (General Revenues) Revenues	100-10-001-13040	Court Fines & Penalties	\$685,789	\$524,971	\$607,000	\$589,000
FN 100-10-001 (General Revenues) Revenues	100-10-001-13050	B/A 1463.14 Pc Fines	\$3,606	\$3,624	\$3,100	\$3,100
FN 100-10-001 (General Revenues) Revenues	100-10-001-13060	Red Light Fines/Traffic School	\$0	\$0	\$0	\$0
FN 100-10-001 (General Revenues) Revenues	100-10-001-13120	Fines, Forfeits & Penalties	\$0	\$250	\$0	\$0
FN 100-10-001 (General Revenues) Revenues	100-10-001-14010	Interest Income	\$106,470	\$117,446	\$162,100	\$186,900
FN 100-10-001 (General Revenues) Revenues	100-10-001-14020	Unrealized Gain/Loss	\$0	\$0	\$0	\$0
FN 100-10-001 (General Revenues) Revenues	100-10-001-14050	Rental Income	\$6,000	\$6,130	\$6,000	\$6,000
FN 100-10-001 (General Revenues) Revenues		St: Motor Vehicle Excess Fees	\$8,716	\$13,739	\$13,000	\$17,000
FN 100-10-001 (General Revenues) Revenues		St: Motor Vehicle In Lieu (Mvi	\$0	\$0	\$0	\$0
FN 100-10-001 (General Revenues) Revenues		St: Homeowners Prop Tx Relif	\$35,549	\$42,733	\$31,500	\$31,500
FN 100-10-001 (General Revenues) Revenues		St: Dept of Fish & Game PILT	\$15,756	\$15,756	\$15,756	\$15,755
FN 100-10-001 (General Revenues) Revenues		St: 2011 Realignment	\$15,750	\$13,730	\$13,730	\$13,733
FN 100-10-001 (General Revenues) Revenues		St: Revenue Stabilization	\$42,000	\$0	\$0 \$0	\$0
FN 100-10-001 (General Revenues) Revenues		St: Sb-90 State-Mandated Cost	\$17,211	\$21,185	\$0	\$0
FN 100-10-001 (General Revenues) Revenues		Fed: Tobacco Settlement	\$157,668	\$141,884	\$140,000	\$128,724
FN 100-10-001 (General Revenues) Revenues		Fed: Forest Reserve	\$137,008	\$141,864	\$140,000	\$128,724
FN 100-10-001 (General Revenues) Revenues		Fed: In Lieu Taxes (Pilt)			\$1,448,966	•
,		` '	\$1,329,250	\$1,341,915		\$1,396,886
FN 100-10-001 (General Revenues) Revenues		Fed: Geothermal Royalties	\$0	\$0	\$0	\$0
,		Oth: Other Govt Agencies	\$57,306	\$0	\$0	\$0
,		Professional Service Fees	\$2,169,412	\$2,375,928	\$2,175,745	\$2,743,913
FN 100-10-001 (General Revenues) Revenues		Misc Charges For Services	\$0	\$0	\$0	\$0
FN 100-10-001 (General Revenues) Revenues	100-10-001-16940		\$0	\$0	\$0	\$0
FN 100-10-001 (General Revenues) Revenues	100-10-001-17010	Miscellaneous Revenue	\$1,208	\$81	\$0	\$0
			<b>Total Revenues</b> \$33,062,184	\$35,350.758	\$36,013.292	\$39,218,691
			Total Expenses \$0	\$0	\$0	\$0
			P T -	7.7	7.7	7.

\$39,218,691

Net Cost \$33,062,184 \$35,350,758 \$36,013,292

Proposal	Туре	Account String	Account Name	FY 20 Actua		FY 2021-22 Actuals	FY 2022-23 Adopted Budget	FY 2023-24 Recommended Budget
FN 100-10-330 (GF Contingency)	Expenses	100-10-330-91010	Contingency		\$0	\$0	(\$463,660)	(\$801,807)
				Total Revenues	\$0	\$0	\$0	\$0
				Total Expenses	\$0	\$0	(\$463,660)	(\$801,807)
				Net Cost	\$0	\$0	(\$463,660)	(\$801,807)

							FY 2022-23	FY 2023-24
					FY 2020-21	FY 2021-22	Adopted	Recommended
Proposal	Type	Account String	Account Name		Actuals	Actuals	Budget	Budget
FN 100-21-075 (Court MOE)	Expenses	100-21-075-33120	Special Department Expense		\$0	\$0	\$0	\$0
FN 100-21-075 (Court MOE)	Expenses	100-21-075-38000	Revenue Moe		(\$513,380)	(\$409,748)	(\$519,748)	(\$409,748)
FN 100-21-075 (Court MOE)	Expenses	100-21-075-38001	County Facilities Moe		(\$211,324)	(\$209,441)	(\$209,132)	(\$209,132)
FN 100-21-075 (Court MOE)	Expenses	100-21-075-60110	Civic Center Rent		\$0	\$0	\$0	\$0
FN 100-21-075 (Court MOE)	Expenses	100-21-075-72960	A-87 Indirect Costs		\$0	\$0	\$0	\$0
				Total Revenues	\$0	\$0	\$0	\$0
				Total Expenses	(\$724,703)	(\$619,189)	(\$728,880)	(\$618,880)
				Net Cost	(\$724,703)	(\$619,189)	(\$728,880)	(\$618,880)

							FY 2022-23	FY 2023-24	
					FY 2020-21	FY 2021-22	Adopted	Recommend	led
Proposal	Type	Account String	Account Name		Actuals	Actuals	Budget	Budget	
FN 151-10-001 (Economic Stabilization)	Revenues	151-10-001-18100	Operating Transfers In		\$1,000,000	\$1,660,964	\$500,000		\$0
				Total Revenues	\$1,000,000	\$1,660,964	\$500,000		\$0
				Total Expenses	\$0	\$0	\$0		\$0
				Net Cost	\$1,000,000	\$1,660,964	\$500,000		\$0

							FY 2022-23	FY 2023-24
					FY 2020-21	FY 2021-22	Adopted	Recommended
Proposal	Type	Account String	Account Name		Actuals	Actuals	Budget	Budget
FN 198-10-001 (Debt Service)	Revenues	198-10-001-14010	Interest Income		\$0	\$0	\$50,000	\$160,000
FN 198-10-001 (Debt Service)	Revenues	198-10-001-15900	Oth: Other Govt Agencies		\$0	\$0	\$25,000	\$100,000
FN 198-10-001 (Debt Service)	Revenues	198-10-001-17500	Loan Repayments		\$0	\$0	\$0	\$0
FN 198-10-001 (Debt Service)	Revenues	198-10-001-18100	Operating Transfers In		\$1,919,571	\$1,747,899	\$2,064,748	\$1,758,052
FN 198-10-001 (Debt Service)	Revenues	198-10-001-18150	Long Term Debt Proceeds		\$0	\$0	\$0	\$0
FN 198-10-001 (Debt Service)	Expenses	198-10-001-35200	Bond Expenses		(\$795)	(\$6,450)	(\$6,450)	(\$7,300)
FN 198-10-001 (Debt Service)	Expenses	198-10-001-35210	Bond/Loan Interest		(\$956,059)	(\$949,229)	(\$1,082,994)	(\$1,108,063)
FN 198-10-001 (Debt Service)	Expenses	198-10-001-35215	Compensated Absences		\$0	\$0	\$0	\$0
FN 198-10-001 (Debt Service)	Expenses	198-10-001-60045	Bond/Loan Principle Repaymen	t	(\$468,800)	(\$532,361)	(\$806,200)	(\$666,375)
FN 198-10-001 (Debt Service)	Expenses	198-10-001-60110	Civic Center Rent		\$0	\$0	\$0	\$0
FN 198-10-001 (Debt Service)	Expenses	198-10-001-70250	Prior Period Adjustments		\$0	\$0	\$0	\$0
				<b>Total Revenues</b>	\$1,919,571	\$1,747,899	\$2,139,748	\$2,018,052
				<b>Total Expenses</b>	(\$1,425,654)	(\$1,488,040)	(\$1,895,644)	(\$1,781,738)
				Net Cost	\$493,917	\$259,859	\$244,104	\$236,314

							FY 2022-23	FY 2023-24
					FY 2020-21	FY 2021-22	Adopted	Recommended
Proposal	Type	Account String	Account Name		Actuals	Actuals	Budget	Budget
FN 179-10-001 (Disaster Assistance)	Revenues	179-10-001-15095	St: Disaster Relief		\$0	\$0	\$0	\$140,625
FN 179-10-001 (Disaster Assistance)	Revenues	179-10-001-15806	Fed: FEMA Disaster Assista	ince	\$0	\$0	\$81,000	\$562,500
FN 179-10-001 (Disaster Assistance)	Expenses	179-10-001-20010	Expenditures		\$0	\$0	\$0	(\$500,000)
FN 179-10-001 (Disaster Assistance)	Expenses	179-10-001-21100	Permanent		\$0	\$0	(\$84,500)	\$0
FN 179-10-001 (Disaster Assistance)	Expenses	179-10-001-22100	Other Employee Benefits		\$0	\$0	(\$5,500)	\$0
FN 179-10-001 (Disaster Assistance)	Expenses	179-10-001-32010	TECHNOLOGY EXPENSES		\$0	\$0	\$0	\$0
FN 179-10-001 (Disaster Assistance)	Expenses	179-10-002-32010	TECHNOLOGY EXPENSES		(\$1,638)	(\$4,325)	\$0	\$0
FN 179-10-001 (Disaster Assistance)	Expenses	179-10-860-32010	TECHNOLOGY EXPENSES		(\$204)	\$0	(\$3,702)	\$0
				Total Revenues	\$0	\$0	\$81,000	\$703,125
				<b>Total Expenses</b>	(\$1,842)	(\$4,325)	(\$93,702)	(\$500,000)
				Net Cost	(\$1,842)	(\$4,325)	(\$12,702)	\$203,125

Proposal	Туре	Account String	Account Name		FY 2020-21 Actuals	FY 2021-22 Actuals	FY 2022-23 Adopted Budget	FY 2023-24 Recommended Budget
FN 150-10-001 (Cannabis Taxes)	Revenues	150-10-001-10105	Cannabis taxes		\$68,311	\$55,395	\$60,500	\$39,000
FN 150-10-001 (Cannabis Taxes)	Revenues	150-10-001-14010	Interest Income		\$664	\$1,405	\$1,400	\$1,400
FN 150-10-001 (Cannabis Taxes)	Expenses	150-00-000-33134	Special Department Expen	se	\$0	\$0	(\$2,500)	(\$3,000)
				Total Revenues	\$68,975	\$56,800	\$61,900	\$40,400
				Total Expenses	\$0	\$0	(\$2,500)	(\$3,000)
				Net Cost	\$68,975	\$56,800	\$59,400	\$37,400

				FY 2020-21	FY 2021-22	FY 2022-23 Adopted	FY 2023-24 Reommended
Proposal	Type	Account String	Account Name	Actuals	Actuals	Budget	Budget
PR 100-23-520 (Probation)	Revenues	100-23-520-13090	Lab -H & S 11372.5	\$321	\$300	\$200	\$0
PR 100-23-520 (Probation)	Revenues	100-23-520-13100	Drug Prog -H&S 11372.7	\$148	\$100	\$100	\$0
PR 100-23-520 (Probation)	Revenues	100-23-520-13120	Fines, Forfeits & Penalties	\$549	\$1,327	\$750	\$0
PR 100-23-520 (Probation)	Revenues	100-23-520-15160	St: Jcpf	\$0	\$0	\$0	\$0
PR 100-23-520 (Probation)	Revenues	100-23-520-15299	St: Juvenile Justice	\$0	\$0	\$0	\$0
PR 100-23-520 (Probation)	Revenues	100-23-520-15310	St: Pub Safety-Prop 172 Sales	\$114,770	\$133,029	\$132,225	\$155,775
PR 100-23-520 (Probation)	Revenues	100-23-520-15330	St: Restitution 10% Rebate/CARPOS Rebate	\$466	\$606	\$700	\$0
PR 100-23-520 (Probation)	Revenues	100-23-520-15471	St: Stc Training Reimbursement	\$6,673	\$6,864	\$7,800	\$6,952
PR 100-23-520 (Probation)	Revenues	100-23-520-15620	Fed: Probation Iv-E & Iv-Ea	\$0	\$0	\$0	\$0
PR 100-23-520 (Probation)	Revenues	100-23-520-15625	Fed: Drug Court Grant	\$0	\$0	\$0	\$0
PR 100-23-520 (Probation)	Revenues	100-23-520-15819	Fed: Misc Fed Grants	\$2,292	\$0	\$3,500	\$1,500
PR 100-23-520 (Probation)	Revenues	100-23-520-15903	SB 678 PROBATION- SB 678 PERFORMANCE INCENTIV	\$0	\$0	\$0	\$0
PR 100-23-520 (Probation)	Revenues	100-23-520-16385	Probation Gis Monitoring Fee	\$1,320	\$30	\$0	\$0
PR 100-23-520 (Probation)	Revenues	100-23-520-16390	Probation Juvenile Traffic Hea	\$0	\$0	\$0	\$0
PR 100-23-520 (Probation)	Revenues	100-23-520-16402	Probation Fees	\$10,317	\$28,536	\$29,848	\$39,797
PR 100-23-520 (Probation)	Revenues	100-23-520-16420	Step Parent Adoption Rpt Fees	\$0	\$0	\$0	\$0
PR 100-23-520 (Probation)	Revenues	100-23-520-16421	Interstate Fees (Pc 1203.9)	\$0	\$18	\$0	\$0
PR 100-23-520 (Probation)	Revenues	100-23-520-16422	Supervisory Fees (Pc 1000)	\$1,380	\$0	\$0	\$0
PR 100-23-520 (Probation)	Revenues	100-23-520-16430	Dismissal Fees (Pc 1203.4)	\$100	\$0	\$0	\$0
PR 100-23-520 (Probation)	Revenues	100-23-520-18010	Sale Of Surplus Assets	\$1,454	\$100	\$0	\$0
PR 100-23-520 (Probation)	Revenues	100-23-520-18100	Operating Transfers In	\$200,000	\$205,580	\$200,000	\$244,938
PR 100-23-520 (Probation)	Expenses	100-23-520-21100	Permanent	(\$695,046)	(\$662,610)	(\$584,229)	(\$759,756)
PR 100-23-520 (Probation)	Expenses	100-23-520-21103	Education Add-on Pay	\$0	\$0	\$0	(\$18,044)
PR 100-23-520 (Probation)	Expenses	100-23-520-21104	Bilingual	\$0	\$0	\$0	(\$9,000)
PR 100-23-520 (Probation)	Expenses	100-23-520-21106	Cash-outs (Vac, SL, Comp)	\$0	\$0	\$0	(\$5,234)
PR 100-23-520 (Probation)	Expenses	100-23-520-21120	Overtime	(\$6,363)	(\$11,597)	(\$33,818)	
PR 100-23-520 (Probation)	Expenses	100-23-520-22100	Other Employee Benefits	(\$72,134)	(\$65,350)	(\$1,000)	
PR 100-23-520 (Probation)	Expenses	100-23-520-22101		\$0	\$0	\$0	(\$16,553)
PR 100-23-520 (Probation)	Expenses	100-23-520-22103	401a Contributions	\$0	\$0	\$0	(\$7,970)
PR 100-23-520 (Probation)	Expenses	100-23-520-22105	•	\$0	\$0	\$0	(\$13,438)
PR 100-23-520 (Probation)	Expenses	100-23-520-22106	Unemployment	\$0	\$0	\$0	(\$2,531)
PR 100-23-520 (Probation)	Expenses	100-23-520-22109	Cellphone Stipends	\$0	\$0	\$0	(\$16,379)
PR 100-23-520 (Probation)	Expenses	100-23-520-22110	Health (Medical-Dental-Vision)	(\$165,183)	(\$156,556)	(\$118,405)	
PR 100-23-520 (Probation)	Expenses	100-23-520-22120	Pension	(\$477,704)	(\$552,673)	(\$576,874)	
PR 100-23-520 (Probation)	Expenses	100-23-520-22125	PRST Contribution	\$0	\$0	(\$69,375)	
PR 100-23-520 (Probation)	Expenses	100-23-520-30280	•	(\$17,280)	(\$18,064)	(\$22,851)	
PR 100-23-520 (Probation)	Expenses	100-23-520-30500	Workers' Comp Ins Expense	(\$15,743)	(\$17,106)	(\$17,459)	
PR 100-23-520 (Probation)	Expenses	100-23-520-30510	Liability Insurance Expense	(\$8,538)	(\$10,689)	(\$11,599)	
PR 100-23-520 (Probation)	Expenses	100-23-520-31700	Membership Fees	(\$741)		(\$1,200)	** *
PR 100-23-520 (Probation)	Expenses	100-23-520-32000	Office Expense	(\$8,149)	(\$9,343)	(\$10,000)	
PR 100-23-520 (Probation)	Expenses		TECHNOLOGY EXPENSES	(\$21,285)	(\$20,991)	(\$28,928)	
PR 100-23-520 (Probation)	Expenses	100-23-520-32020		\$0	\$0	(\$5,000)	
PR 100-23-520 (Probation)	Expenses	100-23-520-32030	•	\$0	\$0	(\$4,560)	
PR 100-23-520 (Probation)	Expenses		Professional & Specialized Ser	(\$7,271)	(\$5,000)	\$0	\$0
PR 100-23-520 (Probation)	Expenses		Special Department Expense	(\$5,321)		(\$7,000)	
PR 100-23-520 (Probation)	Expenses		Travel & Training Expense	(\$13,906)	(\$13,000)	(\$15,000)	
PR 100-23-520 (Probation)	Expenses	100-23-520-33351		(\$8,176)		(\$15,000)	
PR 100-23-520 (Probation)	Expenses		Motor Pool Expense	(\$26,091)		(\$58,141)	
PR 100-23-520 (Probation)	Expenses		Civic Center Utilities	(\$8,148)	(\$9,185)	(\$11,600)	
PR 100-23-520 (Probation)	Expenses	100-23-520-60110	CIVIC Center Kent	\$0	\$0	(\$148,080)	(\$143,871)
			Total Revenue	\$339,790	\$376,490	\$375,123	\$448,962
			Total Expense:	s (\$1,557,080)	(\$1,618,170)	(\$1,740,118)	(\$2,147,802)
			Net Cos	(\$1,217,290)	(\$1,241,680)	(\$1,364,995)	(\$1,698,840)

						FY 2022-23	FY 2023-24
				FY 2020-21	FY 2021-22	Adopted	Reommended
Proposal	Type	Account String	Account Name	Actuals	Actuals	Budget	Budget
PR 100-23-500 (Juvenille probation)	Revenues	100-23-500-15160	St: Jcpf	\$0	\$0	\$0	\$0
PR 100-23-500 (Juvenille probation)	Revenues	100-23-500-15299	St: Juvenile Justice	\$4,852	\$0	\$0	\$0
PR 100-23-500 (Juvenille probation)	Revenues	100-23-500-15300	St: Cops	\$0	\$0	\$0	\$0
PR 100-23-500 (Juvenille probation)	Revenues	100-23-500-15620	Fed: Probation Iv-E & Iv-Ea	\$0	\$3,868	\$6,000	\$2,500
PR 100-23-500 (Juvenille probation)	Revenues	100-23-500-15819	Fed: Misc Fed Grants	\$0	\$0	\$0	\$0
PR 100-23-500 (Juvenille probation)	Revenues	100-23-500-16385	Probation Gis Monitoring Fee	\$0	\$0	\$0	\$0
PR 100-23-500 (Juvenille probation)	Revenues	100-23-500-16390	Probation Juvenile Traffic Hea	\$0	\$0	\$0	\$0
PR 100-23-500 (Juvenille probation)	Revenues	100-23-500-16402	Probation Fees	\$0	\$0	\$0	\$0
PR 100-23-500 (Juvenille probation)	Revenues	100-23-500-16440	Juvenile Detention Reimburseme	\$0	\$0	\$0	\$0
PR 100-23-500 (Juvenille probation)	Revenues	100-23-500-17010	Miscellaneous Revenue	\$0	\$0	\$0	\$0
PR 100-23-500 (Juvenille probation)	Revenues	100-23-500-18100	Operating Transfers In	\$0	\$3,000	\$5,000	\$20,000
PR 100-23-500 (Juvenille probation)	Expenses	100-23-500-21100	Permanent	\$0	\$0	\$0	\$0
PR 100-23-500 (Juvenille probation)	Expenses	100-23-500-21120	Overtime	\$0	\$0	\$0	\$0
PR 100-23-500 (Juvenille probation)	Expenses	100-23-500-22100	Other Employee Benefits	\$0	\$0	\$0	\$0
PR 100-23-500 (Juvenille probation)	Expenses	100-23-500-22110	Health (Medical-Dental-Vision)	\$0	\$0	\$0	\$0
PR 100-23-500 (Juvenille probation)	Expenses	100-23-500-30110	Clothing/Personal Supplies	\$0	\$0	\$0	\$0
PR 100-23-500 (Juvenille probation)	Expenses	100-23-500-30280	Telephone/Communications	\$0	\$0	\$0	\$0
PR 100-23-500 (Juvenille probation)	Expenses	100-23-500-30300	Food Expenses	(\$1,116)	(\$1,318)	(\$1,200)	(\$2,500)
PR 100-23-500 (Juvenille probation)	Expenses	100-23-500-30350	Household Expenses	\$0	\$0	\$0	\$0
PR 100-23-500 (Juvenille probation)	Expenses	100-23-500-31200	Equip Maintenance & Repair	\$0	\$0	\$0	\$0
PR 100-23-500 (Juvenille probation)	Expenses	100-23-500-32010	TECHNOLOGY EXPENSES	\$0	\$0	\$0	\$0
PR 100-23-500 (Juvenille probation)	Expenses	100-23-500-32030	Copier Pool	\$0	\$0	\$0	\$0
PR 100-23-500 (Juvenille probation)	Expenses	100-23-500-32260	Medical/Dental Services	\$0	\$0	\$0	\$0
PR 100-23-500 (Juvenille probation)	Expenses	100-23-500-32500	Professional & Specialized Ser	\$0	\$0	\$0	\$0
PR 100-23-500 (Juvenille probation)	Expenses	100-23-500-33120	Special Department Expense	\$0	\$0	\$0	\$0
PR 100-23-500 (Juvenille probation)	Expenses	100-23-500-33350	Travel & Training Expense	\$0	\$0	\$0	\$0
PR 100-23-500 (Juvenille probation)	Expenses	100-23-500-33351	Vehicle Fuel Costs	(\$2,245)	(\$3,817)	(\$4,800)	(\$7,500)
PR 100-23-500 (Juvenille probation)	Expenses	100-23-500-33360	Motor Pool Expense	(\$3,583)	(\$4,000)	(\$5,000)	(\$10,000)
PR 100-23-500 (Juvenille probation)	Expenses	100-23-500-41100	Support & Care Of Persons	\$0	\$0	\$0	\$0
PR 100-23-500 (Juvenille probation)	Expenses	100-23-500-53030	Capital Equipment, \$5,000+	\$0	\$0	\$0	\$0
PR 100-23-500 (Juvenille probation)	Expenses	100-23-500-60110	Civic Center Rent	\$0	\$0	\$0	\$0
PR 100-23-500 (Juvenille probation)	Expenses	100-23-500-72960	A-87 Indirect Costs	\$0	\$0	\$0	\$0
			Total Revenue	s \$4,852	\$6,868	\$11,000	\$22,500
			Total Expense	s (\$6,944)	(\$9,136)	(\$11,000)	(\$20,000)
			Net Cos	t (\$2,093)	(\$2,268)	\$0	\$2,500

						FY 2022-23	FY 2023-24
				FY 2020-21	FY 2021-22	Adopted	Reommended
Proposal	Туре	Account String	Account Name	Actuals	Actuals	Budget	Budget
PR 680-23-520 (Probation CCP 2011)	Revenues	680-23-520-14010	Interest Income	\$7,857	\$10,812	\$0	\$0
PR 680-23-520 (Probation CCP 2011)	Revenues	680-23-520-15437	Realignment Backfill Support	\$44,806	\$0	\$0	\$0
PR 680-23-520 (Probation CCP 2011)	Revenues	680-23-520-15443	St: 2011 Realignment	\$0	\$0	\$0	\$0
PR 680-23-520 (Probation CCP 2011)	Revenues	680-23-520-15453	St: 2011 Realignment-CCP SB1020	\$774,512	\$999,504	\$976,722	\$1,013,405
PR 680-23-520 (Probation CCP 2011)	Revenues	680-23-520-18100	Operating Transfers In	\$0	\$0	\$0	\$0
PR 680-23-520 (Probation CCP 2011)	Expenses	680-23-520-21100	Permanent	(\$248,548)	(\$260,976)	(\$279,244)	(\$298,791)
PR 680-23-520 (Probation CCP 2011)	Expenses	680-23-520-22100	Other Employee Benefits	(\$52,032)	(\$54,633)	(\$54,633)	(\$54,633)
PR 680-23-520 (Probation CCP 2011)	Expenses	680-23-520-22110	Health (Medical-Dental-Vision)	(\$61,520)	(\$64,596)	(\$64,596)	(\$64,596)
PR 680-23-520 (Probation CCP 2011)	Expenses	680-23-520-22120	Pension	(\$82,620)	(\$86,751)	(\$86,751)	(\$86,751)
PR 680-23-520 (Probation CCP 2011)	Expenses	680-23-520-30110	Clothing/Personal Supplies	\$0	\$0	\$0	\$0
PR 680-23-520 (Probation CCP 2011)	Expenses	680-23-520-31530	Medical/Dental & Lab Supplies	(\$40,000)	(\$40,000)	(\$40,000)	(\$40,000)
PR 680-23-520 (Probation CCP 2011)	Expenses	680-23-520-32030	Copier Pool	\$0	\$0	\$0	\$0
PR 680-23-520 (Probation CCP 2011)	Expenses	680-23-520-32500	Professional & Specialized Ser	(\$44,359)	(\$124,253)	(\$183,200)	(\$190,700)
PR 680-23-520 (Probation CCP 2011)	Expenses	680-23-520-33120	Special Department Expense	\$0	\$0	\$0	\$0
PR 680-23-520 (Probation CCP 2011)	Expenses	680-23-520-60100	Operating Transfers Out	(\$25,000)	(\$25,000)	(\$25,000)	(\$125,000)
PR 680-23-520 (Probation CCP 2011)	Expenses	680-23-520-60110	Civic Center Rent	\$0	\$0	\$0	\$0
			Total Revenues	\$827,175	\$1,010,316	\$976,722	\$1,013,405
			Total Expenses	(\$554,079)	(\$656,209)	(\$733,424)	(\$860,471)
			Net Cost	\$273,095	\$354,107	\$243,298	\$152,934

				51/ 2000 24	=1/2004 00	FY 2022-23	FY 2023-24
	_			FY 2020-21	FY 2021-22	Adopted	Reommended
Proposal	Type	Account String	Account Name	Actuals	Actuals	Budget	Budget
PR 681-23-500 (Probation YOBG 2011)	Revenues	681-23-500-14010	Interest Income	\$6,332	\$6,803	\$0	\$0
PR 681-23-500 (Probation YOBG 2011)	Revenues	681-23-500-15443	St: 2011 Realignment	\$0	\$0	\$0	\$0
PR 681-23-500 (Probation YOBG 2011)	Revenues	681-23-500-15452	St: 2011 Realignment-YOBG	\$146,749	\$140,992	\$137,229	\$119,616
PR 681-23-500 (Probation YOBG 2011)	Revenues	681-23-500-18100	Operating Transfers In	\$0	\$0	\$0	\$0
PR 681-23-500 (Probation YOBG 2011)	Expenses	681-23-500-21100	Permanent	(\$16,250)	(\$16,250)	(\$16,250)	(\$16,250)
PR 681-23-500 (Probation YOBG 2011)	Expenses	681-23-500-22100	Other Employee Benefits	(\$16,250)	(\$5,907)	\$0	\$0
PR 681-23-500 (Probation YOBG 2011)	Expenses	681-23-500-22110	Health (Medical-Dental-Vision)	\$0	(\$10,343)	(\$16,250)	(\$16,250)
PR 681-23-500 (Probation YOBG 2011)	Expenses	681-23-500-30110	Clothing/Personal Supplies	\$0	\$0	\$0	\$0
PR 681-23-500 (Probation YOBG 2011)	Expenses	681-23-500-32020	Technology Expense-Software Licenses	\$0	(\$32,025)	(\$2,000)	(\$10,708)
PR 681-23-500 (Probation YOBG 2011)	Expenses	681-23-500-32260	Medical/Dental Services	\$0	(\$4,620)	(\$10,000)	(\$10,000)
PR 681-23-500 (Probation YOBG 2011)	Expenses	681-23-500-32500	Professional & Specialized Ser	(\$2,000)	(\$2,000)	(\$7,500)	(\$12,500)
PR 681-23-500 (Probation YOBG 2011)	Expenses	681-23-500-33120	Special Department Expense	\$0	(\$33,664)	(\$30,000)	(\$22,500)
PR 681-23-500 (Probation YOBG 2011)	Expenses	681-23-500-41100	Support & Care Of Persons	(\$570)	(\$3,136)	(\$30,000)	(\$30,000)
PR 681-23-500 (Probation YOBG 2011)	Expenses	681-23-500-60100	Operating Transfers Out	\$0	(\$3,000)	(\$17,000)	(\$20,000)
			Total Revenues	\$153,081	\$147,795	\$137,229	\$119,616
			Total Expenses	(\$35,070)	(\$110,946)	(\$129,000)	(\$138,208)
			Net Cost	\$118,011	\$36,850	\$8,229	(\$18,592)

						FY 2022-23	FY 2023-24
				FY 2020-21	FY 2021-22	Adopted	Reommended
Proposal	Type	Account String	Account Name	Actuals	Actuals	Budget	Budget
PR 682-23-520 (Probation SB 678 2011)	Revenues	682-23-520-14010	Interest Income	\$13,033	\$13,151	\$0	\$0
PR 682-23-520 (Probation SB 678 2011)	Revenues	682-23-520-15443	St: 2011 Realignment	\$0	\$0	\$0	\$0
PR 682-23-520 (Probation SB 678 2011)	Revenues	682-23-520-15454	St: SB678 Performance Incentive	\$257,466	\$257,466	\$227,576	\$257,466
PR 682-23-520 (Probation SB 678 2011)	Revenues	682-23-520-18100	Operating Transfers In	\$0	\$0	\$0	\$0
PR 682-23-520 (Probation SB 678 2011)	Expenses	682-23-520-21100	Permanent	\$0	(\$42,046)	(\$42,046)	(\$59,412)
PR 682-23-520 (Probation SB 678 2011)	Expenses	682-23-520-22100	Other Employee Benefits	\$0	\$0	\$0	\$0
PR 682-23-520 (Probation SB 678 2011)	Expenses	682-23-520-22110	Health (Medical-Dental-Vision)	\$0	(\$22,084)	(\$22,084)	(\$24,291)
PR 682-23-520 (Probation SB 678 2011)	Expenses	682-23-520-30120	Uniform Allowance	(\$4,384)	(\$8,983)	(\$10,000)	(\$10,000)
PR 682-23-520 (Probation SB 678 2011)	Expenses	682-23-520-30280	Telephone/Communications	\$0	\$0	\$0	\$0
PR 682-23-520 (Probation SB 678 2011)	Expenses	682-23-520-32000	Office Expense	(\$4,778)	(\$750)	(\$10,000)	(\$10,000)
PR 682-23-520 (Probation SB 678 2011)	Expenses	682-23-520-32010	TECHNOLOGY EXPENSES	\$0	\$0	\$0	\$0
PR 682-23-520 (Probation SB 678 2011)	Expenses	682-23-520-32020	Technology Expense-Software Licenses	\$0	(\$70,000)	\$0	(\$29,025)
PR 682-23-520 (Probation SB 678 2011)	Expenses	682-23-520-32030	Copier Pool	\$0	\$0	\$0	\$0
PR 682-23-520 (Probation SB 678 2011)	Expenses	682-23-520-32500	Professional & Specialized Ser	(\$24,366)	(\$21,313)	(\$50,000)	(\$40,000)
PR 682-23-520 (Probation SB 678 2011)	Expenses	682-23-520-33120	Special Department Expense	(\$26,813)	(\$38,276)	(\$25,000)	(\$32,500)
PR 682-23-520 (Probation SB 678 2011)	Expenses	682-23-520-33350	Travel & Training Expense	\$0	(\$11,167)	(\$20,000)	(\$20,000)
PR 682-23-520 (Probation SB 678 2011)	Expenses	682-23-520-60100	Operating Transfers Out	(\$100,000)	(\$127,427)	(\$128,000)	(\$100,000)
PR 682-23-520 (Probation SB 678 2011)	Expenses	682-23-520-60110	Civic Center Rent	\$0	\$0	\$0	\$0
			Total Revenues	\$270,499	\$270,617	\$227,576	\$257,466
			Total Expenses	(\$160,341)	(\$342,046)	(\$307,130)	(\$325,228)
			Net Cost	\$110,159	(\$71,429)	(\$79,554)	(\$67,762)

						FY 2022-23	FY 2023-24
				FY 2020-21	FY 2021-22	Adopted	Reommended
Proposal	Type	Account String	Account Name	Actuals	actuals	Budget	Budget
PR 683-23-500 (Probation JJCPA 2011)	Revenues	683-23-500-14010	Interest Income	\$1,645	\$1,813	\$0	\$0
PR 683-23-500 (Probation JJCPA 2011)	Revenues	683-23-500-15437	Realignment Backfill Support	\$7,274	\$0	\$0	\$0
PR 683-23-500 (Probation JJCPA 2011)	Revenues	683-23-500-15443	St: 2011 Realignment	\$56,965	\$58,292	\$63,199	\$67,016
PR 683-23-500 (Probation JJCPA 2011)	Revenues	683-23-500-18100	Operating Transfers In	\$0	\$0	\$0	\$0
PR 683-23-500 (Probation JJCPA 2011)	Expenses	683-23-500-21100	Permanent	(\$16,326)	(\$16,326)	(\$16,326)	(\$19,591)
PR 683-23-500 (Probation JJCPA 2011)	Expenses	683-23-500-22100	Other Employee Benefits	(\$16,326)	(\$16,326)	(\$16,326)	\$0
PR 683-23-500 (Probation JJCPA 2011)	Expenses	683-23-500-22110	Health (Medical-Dental-Vision)	\$0	\$0	\$0	(\$6,530)
PR 683-23-500 (Probation JJCPA 2011)	Expenses	683-23-500-22120	Pension	\$0	\$0	\$0	(\$13,061)
PR 683-23-500 (Probation JJCPA 2011)	Expenses	683-23-500-33120	Special Department Expense	(\$70)	\$0	\$0	\$0
PR 683-23-500 (Probation JJCPA 2011)	Expenses	683-23-500-33134	Special Department Expense	\$0	(\$6,013)	(\$15,360)	(\$27,834)
PR 683-23-500 (Probation JJCPA 2011)	Expenses	683-23-500-60110	Civic Center Rent	\$0	\$0	\$0	\$0
			Total Revenues	\$65,883	\$60,105	\$63,199	\$67,016
			Total Expenses	(\$32,722)	(\$38,665)	(\$48,012)	(\$67,016)
			Net Cost	\$33.162	\$21.441	\$15.187	\$0

						FY 2022-23	FY 2023-24
				FY 2020-21	FY 2021-22	Adopted	Reommended
Proposal	Type	Account String	Account Name	Actuals	Actuals	Budget	Budget
PR 684-23-520 (Probation PRCS 2011)	Revenues	684-23-520-14010	Interest Income	\$1,600	\$1,617	\$0	\$0
PR 684-23-520 (Probation PRCS 2011)	Revenues	684-23-520-15443	St: 2011 Realignment	\$0	\$0	\$0	\$0
PR 684-23-520 (Probation PRCS 2011)	Revenues	684-23-520-15451	St: 2011 Realignment PCRS	\$10,288	\$10,250	\$10,250	\$10,250
PR 684-23-520 (Probation PRCS 2011)	Revenues	684-23-520-18100	Operating Transfers In	\$0	\$0	\$0	\$0
PR 684-23-520 (Probation PRCS 2011)	Expenses	684-23-520-33120	Special Department Expense	\$0	\$0	(\$10,250)	(\$10,250)
PR 684-23-520 (Probation PRCS 2011)	Expenses	684-23-520-60110	Civic Center Rent	\$0	\$0	\$0	\$0
			Total Revenues	\$11,888	\$11,867	\$10,250	\$10,250
			Total Expenses		\$0	(\$10,250)	
			Net Cost	\$11,888	\$11,867	\$0	\$0

						FY 2022-23	FY 2023-24
				FY 2020-21	FY 2021-22	Adopted	Reommended
Proposal	Type	Account String	Account Name	Actuals	Actuals	Budget	Budget
PR 685-23-520 (Probation BSCC 2011)	Revenues	685-23-520-14010	Interest Income	\$5,097	\$4,863	\$0	\$0
PR 685-23-520 (Probation BSCC 2011)	Revenues	685-23-520-15443	St: 2011 Realignment	\$0	\$0	\$0	\$0
PR 685-23-520 (Probation BSCC 2011)	Revenues	685-23-520-15455	St: 2011 Realignment BSCC AB109 \$100,000	\$100,000	\$100,000	\$100,000	\$100,000
PR 685-23-520 (Probation BSCC 2011)	Revenues	685-23-520-18100	Operating Transfers In	\$0	\$0	\$0	\$0
PR 685-23-520 (Probation BSCC 2011)	Expenses	685-23-520-60100	Operating Transfers Out	(\$100,000)	(\$100,000)	(\$100,000)	(\$100,000)
			Total Revenues	\$105,097	\$104,863	\$100,000	\$100,000
			Total Expenses	(\$100,000)	(\$100,000)	(\$100,000)	(\$100,000)
			Net Cost	\$5,097	\$4,863	\$0	\$0

Proposal	Type	Account String	Account Name	FY 2020-21 Actuals	FY 2021-22 Actuals	FY 2022-23 Adopted Budget	FY 2023-24 Reommended Budget
PR 686-23-500 (Probation Juvenille Activities)	Revenues	686-23-500-14010	Interest Income	\$889	\$1,243	\$0	\$0
,				,			•
PR 686-23-500 (Probation Juvenille Activities)	Revenues	686-23-500-15299	St: Juvenile Justice	\$16,897	\$17,389	\$18,887	\$19,759
PR 686-23-500 (Probation Juvenille Activities)	Revenues	686-23-500-18010	Sale Of Surplus Assets	\$0	\$0	\$0	\$0
PR 686-23-500 (Probation Juvenille Activities)	Revenues	686-23-500-18100	Operating Transfers In	\$0	\$0	\$0	\$0
PR 686-23-500 (Probation Juvenille Activities)	Expenses	686-23-500-33120	Special Department Expense	(\$523)	(\$1,138)	(\$18,887)	(\$19,759)
PR 686-23-500 (Probation Juvenille Activities)	Expenses	686-23-500-60110	Civic Center Rent	\$0	\$0	\$0	\$0
			Total Revenues	\$17.787	\$18,632	\$18,887	\$19,759
			Total Expenses	, , -			. ,
					(, , ,		,, ,
			Net Cost	\$17,263	\$17,494	\$0	\$0

				EV 2020 24	EV 2024 22	FY 2022-23	FY 2023-24
D 1	_			FY 2020-21	FY 2021-22	Adopted	Reommended
Proposal	Type	Account String	Account Name	Actuals	Actuals	Budget	Budget
PR 688-23-520 (Drug Court Grant)	Revenues	688-23-520-14010	Interest Income	\$0	\$0	\$0	\$0
PR 688-23-520 (Drug Court Grant)	Revenues	688-23-520-15625	Fed: Drug Court Grant	\$52,696	\$22,820	\$62,500	\$0
PR 688-23-520 (Drug Court Grant)	Revenues	688-23-520-17010	Miscellaneous Revenue	\$0	\$0	\$0	\$0
PR 688-23-520 (Drug Court Grant)	Expenses	688-23-520-21100	Permanent	(\$25,872)	(\$9,787)	(\$20,938)	\$0
PR 688-23-520 (Drug Court Grant)	Expenses	688-23-520-22100	Other Employee Benefits	(\$16,725)	(\$6,588)	(\$11,041)	\$0
PR 688-23-520 (Drug Court Grant)	Expenses	688-23-520-32000	Office Expense	(\$1,882)	(\$2,723)	(\$13,465)	\$0
PR 688-23-520 (Drug Court Grant)	Expenses	688-23-520-32030	Copier Pool	\$0	\$0	\$0	\$0
PR 688-23-520 (Drug Court Grant)	Expenses	688-23-520-32500	Professional & Specialized Ser	\$0	\$0	(\$2,270)	\$0
PR 688-23-520 (Drug Court Grant)	Expenses	688-23-520-33120	Special Department Expense	(\$7,483)	(\$4,126)	(\$6,672)	\$0
PR 688-23-520 (Drug Court Grant)	Expenses	688-23-520-33350	Travel & Training Expense	\$0	(\$2,217)	(\$4,863)	\$0
PR 688-23-520 (Drug Court Grant)	Expenses	688-23-520-33360	Motor Pool Expense	(\$734)	(\$71)	(\$3,251)	\$0
			Total Revenues	\$52,696	\$22,820	\$62,500	\$0
			Total Expenses	(\$52,696)	(\$25,513)	(\$62,500)	\$0
			Net Cost	\$0	(\$2,693)	\$0	\$0

						FY 2022-23	FY 2023-24
				FY 2020-21	FY 2021-22	Adopted	Reommended
Proposal	Type	Account String	Account Name	Actuals	Actuals	Budget	Budget
PR 690-00/23/10-500 (Local Innovation 2011 Realignment)	Revenues	690-23-500-15480	St: 2011 Realignment Local Innovation Subaccount	\$0	\$0	\$0	\$0
PR 690-00/23/10-500 (Local Innovation 2011 Realignment)	Revenues	690-23-520-14010	Interest Income	\$0	\$0	\$0	\$0
PR 690-00/23/10-500 (Local Innovation 2011 Realignment)	Revenues	690-23-520-15480	St: 2011 Realignment Local Innovation Subaccount	\$0	\$0	\$6,144	\$1,000
PR 690-00/23/10-500 (Local Innovation 2011 Realignment)	Revenues	690-23-520-18100	Operating Transfers In	\$0	\$0	\$0	\$0
PR 690-00/23/10-500 (Local Innovation 2011 Realignment)	Expenses	690-23-520-33120	Special Department Expense	\$0	\$0	(\$50,000	(\$50,000)
PR 690-00/23/10-500 (Local Innovation 2011 Realignment)	Expenses	690-23-520-60100	- Production - Pro	\$0	\$0	\$0	\$0
			Total Revenues	\$ \$0	\$0	\$6,144	\$1,000
			Total Expenses	\$ \$0	\$0	(\$50,000	(\$50,000)
			Net Cost	t \$0	\$0	(\$43.856	(\$49,000)

						FY 2022-23	FY 2023-24
				FY 2020-21	FY 2021-22	Adopted	Reommended
Proposal	Type	Account String	Account Name	Actuals	Actuals	Budget	Budget
PR 184-23-520 (Public Health and Safety 0	Grant Revenues	184-23-520-14010	Interest Income	\$0	(\$207)	\$0	\$0
PR 184-23-520 (Public Health and Safety 0	Grant Revenues	184-23-520-15498	St: Misc State Revenue	\$8,135	\$113,258	\$296,908	\$302,482
PR 184-23-520 (Public Health and Safety 0	Grant Expenses	184-23-520-21100	Permanent	\$0	(\$13,029)	(\$44,790)	(\$44,790)
PR 184-23-520 (Public Health and Safety 0	Grant Expenses	184-23-520-22100	Other Employee Benefits	\$0	(\$6,205)	(\$21,214)	(\$21,214)
PR 184-23-520 (Public Health and Safety 0	Grant Expenses	184-23-520-32500	Professional & Specialized Ser	\$0	(\$135,192)	(\$218,200)	(\$223,774)
PR 184-23-520 (Public Health and Safety 0	Grant Expenses	184-23-520-33120	Special Department Expense	(\$8,135)	(\$4,249)	(\$12,704)	(\$12,704)
				44	4		4
			Total Revenues	\$8,135	\$113,051	\$296,908	\$302,482
			Total Expenses	(\$8,135)	(\$158,675)	(\$296,908)	(\$302,482)
			Net Cost	: (\$0)	(\$45,624)	\$0	\$0

Proposal PR 691-23-520 (Pretrial Release Program) PR 691-23-520 (Pretrial Release Program)	Type Revenues Revenues	Account String 691-23-520-14010 691-23-520-15457	Account Name Interest Income St: SB 129 Pretrial Release Program	FY 2020-21 Actuals \$0 \$0	FY 2021-22 Actuals (\$109) \$93,544	FY 2022-23 Adopted Budget \$0 \$329,601	FY 2023-24 Reommended Budget \$0 \$253,759
PR 691-23-520 (Pretrial Release Program)	Expenses Expenses Expenses Expenses Expenses Expenses Expenses Expenses Expenses Expenses	691-23-520-21100 691-23-520-22100 691-23-520-22110 691-23-520-22120 691-23-520-32010 691-23-520-32020 691-23-520-32500 691-23-520-32950 691-23-520-33120 691-23-520-33360 691-23-520-53030	Permanent Other Employee Benefits Health (Medical-Dental-Vision) Pension TECHNOLOGY EXPENSES Technology Expense-Software Licenses Professional & Specialized Ser Rents & Leases - Real Property Special Department Expense Motor Pool Expense Capital Equipment, \$5,000+	\$0 \$0 \$0 \$0 \$0 \$0 \$0 \$0 \$0 \$0 \$0	(\$31,853) (\$13,040) (\$4,545) (\$3,606) (\$40,500) \$0 \$0 \$0 \$0 \$0	(\$9,398) (\$29,232) (\$21,188)	(\$7,961) (\$39,805) (\$27,863) \$0 (\$13,500) (\$35,968) (\$1,000) (\$2,993) (\$1,275)
			Total Revenues Total Expenses Net Cost	\$ \$0	\$93,435 (\$93,544) (\$109)	,	· · · · · ·

### Probation

						FY 2022-23	FY 2023-24
				FY 2020-21	FY 2021-22	Adopted	Reommended
Proposal	Туре	Account String	Account Name	Actuals	Actuals	Budget	Budget
PR 695-23-500 (SB 823)	Revenues	695-23-500-14010	Interest Income	\$0	\$2,658	\$0	\$0
PR 695-23-500 (SB 823)	Revenues	695-23-500-15450	St: BB 823 Juv Justice Realignment Block Grant	\$0	\$250,000	\$250,000	\$250,000
PR 695-23-500 (SB 823)	Expenses	695-23-500-32360	Consulting Services	\$0	\$0	\$0	(\$1,250)
PR 695-23-500 (SB 823)	Expenses	695-23-500-32450	Contract Services	\$0	\$0	\$0	\$0
PR 695-23-500 (SB 823)	Expenses	695-23-500-60110	Civic Center Rent	\$0	\$0	\$0	\$0
			Total Revenu	<b>es</b> \$0	\$252,658	\$250,000	\$250,000
			Total Expens	<b>es</b> \$0	\$0	\$0	(\$1,250)
			Net Co	<b>st</b> \$0	\$252,658	\$250,000	\$248,750

				FY 2020-21	FY 2021-22	FY 2022-23 Adopted	FY 2023-24 Recommended
Proposal	Type	Account String	Account Name	Actuals	Actuals	Budget	Budget
PW 100-17-720 (Engineering)	Revenues	100-17-720-16100	Engineering Services-Pw	\$7,060	\$5,856	\$10,000	\$10,000
PW 100-17-720 (Engineering)	Revenues	100-17-720-16240	Labor Reimbursement	\$212,680	\$169,730	\$100,000	\$60,000
PW 100-17-720 (Engineering)	Revenues	100-17-720-17020	Prior Year Revenue	\$0	\$0	\$0	\$0
PW 100-17-720 (Engineering)	Revenues	100-17-720-17150	Modernization/Micro-Graphic	\$0	\$0	\$0	\$0
PW 100-17-720 (Engineering)	Revenues	100-17-720-17300	Restitution	\$0	\$0	\$0	\$0
				, -	,	•	•
PW 100-17-720 (Engineering)	Expenses	100-17-720-21100	Permanent	(\$441,599)	(\$494,745)	(\$550,834)	(\$584,173)
PW 100-17-720 (Engineering)	Expenses	100-17-720-21104	Bilingual	\$0	\$0	\$0	(\$150)
PW 100-17-720 (Engineering)	Expenses	100-17-720-22100	Other Employee Benefits	(\$50,760)	(\$55,737)	(\$25,153)	\$0
PW 100-17-720 (Engineering)	Expenses	100-17-720-22101	Medicare	\$0	\$0	\$0	(\$8,473)
PW 100-17-720 (Engineering)	Expenses	100-17-720-22102	Social Security (FICA)	\$0	\$0	\$0	\$0
PW 100-17-720 (Engineering)	Expenses	100-17-720-22103	401a Contributions	\$0	\$0	\$0	(\$10,543)
PW 100-17-720 (Engineering)	Expenses	100-17-720-22105	State Disability	\$0	\$0	\$0	(\$6,960)
PW 100-17-720 (Engineering)	Expenses	100-17-720-22106	Unemployment	\$0	\$0	\$0	(\$1,274)
PW 100-17-720 (Engineering)	Expenses	100-17-720-22109	Cellphone Stipends	\$0	\$0	\$0	(\$3,087)
PW 100-17-720 (Engineering)	Expenses	100-17-720-22110	Health (Medical-Dental-Vision)	(\$69,961)	(\$85,649)	(\$104,572)	(\$138,848)
PW 100-17-720 (Engineering)	Expenses	100-17-720-22120	Pension	(\$115,011)	(\$150,358)	(\$159,486)	(\$172,667)
PW 100-17-720 (Engineering)	Expenses	100-17-720-22125	PRST Contribution	\$0	\$0	(\$37,337)	(\$35,501)
PW 100-17-720 (Engineering)	Expenses	100-17-720-30120	Uniform Allowance	\$0	\$0	\$0	\$0
PW 100-17-720 (Engineering)	Expenses	100-17-720-30280	Telephone/Communications	(\$2 <i>,</i> 586)	(\$2,797)	(\$3,087)	(\$5,000)
PW 100-17-720 (Engineering)	Expenses	100-17-720-30500	Workers' Comp Ins Expense	(\$9 <i>,</i> 551)	(\$10,738)	(\$15,844)	(\$15,912)
PW 100-17-720 (Engineering)	Expenses	100-17-720-30510	Liability Insurance Expense	(\$4,226)	(\$4,789)	(\$4,335)	(\$6,091)
PW 100-17-720 (Engineering)	Expenses	100-17-720-31200	Equip Maintenance & Repair	\$0	\$0	(\$2,000)	(\$2,000)
PW 100-17-720 (Engineering)	Expenses	100-17-720-31400	Building/Land Maint & Repair	\$475	(\$534)	\$0	\$0
PW 100-17-720 (Engineering)	Expenses	100-17-720-31700	Membership Fees	(\$1,120)	\$0	(\$1,500)	(\$3,500)
PW 100-17-720 (Engineering)	Expenses	100-17-720-32000	Office Expense	(\$3 <i>,</i> 587)	(\$4,816)	(\$5,000)	(\$5,000)
PW 100-17-720 (Engineering)	Expenses	100-17-720-32010	TECHNOLOGY EXPENSES	(\$6 <i>,</i> 419)	(\$9,395)	(\$11,084)	
PW 100-17-720 (Engineering)	Expenses	100-17-720-32020	Technology Expense-Software Licenses	(\$9 <i>,</i> 958)	(\$11,506)	(\$11,500)	(\$16,000)
PW 100-17-720 (Engineering)	Expenses	100-17-720-32030	Copier Pool	\$0	\$0	(\$2,200)	(\$2,200)
PW 100-17-720 (Engineering)	Expenses	100-17-720-32360	Consulting Services	\$0	\$0	(\$10,000)	(\$5,000)
PW 100-17-720 (Engineering)	Expenses	100-17-720-32450	Contract Services	(\$47 <i>,</i> 248)	(\$28,259)	(\$5,000)	(\$5,000)
PW 100-17-720 (Engineering)	Expenses	100-17-720-32500	Professional & Specialized Ser	(\$1 <i>,</i> 700)	\$0	(\$45,000)	(\$20,000)
PW 100-17-720 (Engineering)	Expenses	100-17-720-32800	Publications & Legal Notices	(\$42)	(\$42)	(\$1,000)	(\$1,000)
PW 100-17-720 (Engineering)	Expenses	100-17-720-32860	Rents & Leases - Other	\$0	\$0	\$0	\$0
PW 100-17-720 (Engineering)	Expenses	100-17-720-32950	Rents & Leases - Real Property	(\$75)	\$0	\$0	\$0
PW 100-17-720 (Engineering)	Expenses	100-17-720-33120	Special Department Expense	(\$3,041)	\$0	(\$2,500)	
PW 100-17-720 (Engineering)	Expenses	100-17-720-33350	Travel & Training Expense	(\$1,572)	(\$1,541)	(\$2,000)	
PW 100-17-720 (Engineering)	Expenses	100-17-720-33351	Vehicle Fuel Costs	(\$1,152)	(\$1,829)	(\$2,500)	
PW 100-17-720 (Engineering)	Expenses	100-17-720-33360	Motor Pool Expense	(\$3,212)	(\$6,453)	(\$7,096)	
PW 100-17-720 (Engineering)	Expenses	100-17-720-33601		(\$38,074)	(\$24,890)	(\$30,000)	
PW 100-17-720 (Engineering)	Expenses	100-17-720-33602	Civic Center Utilities	(\$894)	(\$1,008)	(\$1,000)	
PW 100-17-720 (Engineering)	Expenses	100-17-720-60110	Civic Center Rent	\$0	\$0	(\$16,248)	(\$16,248)
				4010 715	A475 505	4440.000	470.000
			Total Reve		\$175,586	\$110,000	\$70,000
			I Otal Expe	enses (\$811,313)	(\$895,085)	(\$1,056,277)	(\$1,134,018)

No.   Post   P	Proposal -	Туре	Account String	Account Name	FY 2020-21 Actuals	FY 2021-22 Actuals	FY 2022-23 Adopted Budget	FY 2023-24 Recommended Budget
Mathematical Part   Math	·						•	-
PM 1001-77-97 [raditiset]					• •			
PM 1001-7729   Facilities   Pere	· ·			·	• •			• •
PM 100 1-77-97 (scalities)   Revenue   100 1-77-91   111					•	•	•	
PW 1001-7729 (Facilities)	•					•		· ·
PW 100 17 7.29 (Facilities   Expense   100 17 7.29 1890   A.87 Indirect Costs   50   50   50   50   50   50   50   5					-	•	•	· ·
PW 100-17-729 [Facilities   Expenses   100-17-729-21-100   Education Add-on Pay   50   50   50   50   50   50   50   5	` '				•	•		
PM 1001-7729 [Facilities   Superiss   1001-7729-71101   Billingul   50   50   50   570	. W 100 17 725 (Facilities)		100 17 723 10300	7. Or man cot costs	ΨG	Ψū	φσ	Ψ.
PM 1001-7729 [Facilities   Superiss   1001-7729-71101   Billingul   50   50   50   570	PW 100-17-729 (Facilities)	Expenses	100-17-729-21100	Permanent	(\$1,022,807)	(\$1,113,617)	(\$1,003,896)	(\$1,037,460)
PM 100-17-729   Facilities   Expenses   100-17-729-121104   Exh-outs (Vac, St, Comp)   50   50   67.700     PM 100-17-729   Facilities   Expenses   100-17-729-121105   Cash-outs (Vac, St, Comp)   50   50   67.700     PM 100-17-729   Facilities   Expenses   100-17-729-121105   Cash-outs (Vac, St, Comp)   50   50   50     PM 100-17-729   Facilities   Expenses   100-17-729-121105   Children   100-17-729   Facilities   Expenses   100-17-729-12105   Children   100-17-729   Facilities   Expenses   100-17-729-12105   Casta Security (FLA)   50   50   50   50   50   50   50   5		•		Education Add-on Pay			•	
PM 1001-77.29 [Facilities   Sepanses   1001-77.29-21105   Control (Vac. SL. Comp)   S10   S0   S7. 200   S0   S0   S0   S0   S0   S0   S0	·	•		•	\$0	\$0	\$0	
PM 100-17-729   Facilities   Expenses   100-17-729-1112   Overlime   (\$11.64)   (\$58.87)   (\$4.452)   (\$4.452)   (\$5.87)   (\$1.452	-	•	100-17-729-21106	Cash-outs (Vac, SL, Comp)	\$0	\$0		
PM 100 1-7-729   Facilities   Expense   10 -17-729 -1114   Middle Pay   50   50   50   50   50   50   50   5		Expenses	100-17-729-21120	Overtime	(\$11,644)	(\$5,837)	(\$4,452)	
PW 100-17-729   Facilities   Expenses   100-17-729-2210   Medicare   50   50   50   50   50   50   50   5	PW 100-17-729 (Facilities)	Expenses	100-17-729-21130	Auto Allowance				
PW 100-17-729   Facilities   Expenses   100-17-729-22105   Social Security   FICA)   Social Security   FICA   Soci	PW 100-17-729 (Facilities)	Expenses	100-17-729-21410	Holiday Pay	\$0	\$0	\$0	\$0
PW 100-17-729   Facilities   Expenses   100-17-729-21104   301   301   501   501   501   501   502   503	PW 100-17-729 (Facilities)	Expenses	100-17-729-22100	Other Employee Benefits	(\$159,525)	(\$144,218)	(\$51,243)	\$0
	PW 100-17-729 (Facilities)	Expenses	100-17-729-22101	Medicare	\$0	\$0	\$0	(\$15,158)
PW 100-17-729   Facilities   Expenses   100-17-729-22105   State Disability   50   50   50   50   50   50   50   5	PW 100-17-729 (Facilities)	Expenses	100-17-729-22102	Social Security (FICA)	\$0	\$0	\$0	\$0
PW 100-17-729   Facilities   Expenses   100-17-729-22105   Cellphone Stipends   50   50   50   52,385   PW 100-17-729   Facilities   Expenses   100-17-729-22110   Health (Medical-Dental-Vision)   (\$233,578)   (\$210,097)   (\$242,329)   (\$281,520)   PW 100-17-729   Facilities   Expenses   100-17-729-22110   Health (Medical-Dental-Vision)   (\$233,578)   (\$210,097)   (\$242,329)   (\$281,520)   PW 100-17-729   Facilities   Expenses   100-17-729-22120   Pension   (\$233,551)   (\$293,651)   (\$291,430)   (\$286,738)   (\$306,791)   PW 100-17-729   Facilities   Expenses   100-17-729-30-30120   Uniform Allowance   (\$2,170)   (\$4,079)   (\$4,000)   (\$4,500)   PW 100-17-729   Facilities   Expenses   100-17-729-30500   Worker' Comp Ins Expenses   (\$22,154)   (\$16,188)   (\$18,000)   (\$25,000)   PW 100-17-729   Facilities   Expenses   100-17-729-30500   Worker' Comp Ins Expenses   (\$38,542)   (\$107,729   (\$78,365)   (\$60,055)   PW 100-17-729   (Facilities   Expenses   100-17-729-30500   Worker' Comp Ins Expenses   (\$38,542)   (\$107,729   (\$78,365)   (\$60,055)   PW 100-17-729   (Facilities   Expenses   100-17-729-31200   Expenses   100-17-729-31200   Expenses   100-17-729-31200   Expenses   100-17-729-31200   Expenses   100-17-729-31200   Office Expenses   (\$12,750)   (\$13,000)   (\$15,000)   PW 100-17-729   (Facilities   Expenses   100-17-729-3200   Office Expenses   (\$12,750)   (\$13,000)   (\$10,000)   PW 100-17-729   (Facilities   Expenses   100-17-729-3200   Office Expenses   (\$12,750)   (\$13,000)   (\$10,000)   PW 100-17-729   (Facilities   Expenses   100-17-729-3200   Office Expenses   (\$12,750)   (\$23,000)   (\$23,000)   (\$23,000)   PW 100-17-729   (Facilities   Expenses   100-17-729-3200   Office Expenses   (\$12,750)   (\$13,000)   (\$10,000)   PW 100-17-729   (Facilities   Expenses   100-17-729-3200   Office Expenses   (\$10,000)   (\$10,000)   (\$10,000)   (\$10,000)   (\$10,000)   (\$10,000)   (\$10,000)   (\$10,000)   (\$10,000)   (\$10,000)   (\$10,000)   (\$10,000)   (\$10,000)   (\$10,000)   (\$10,000)   (\$10,000)   (\$10,000)   (\$10,00	PW 100-17-729 (Facilities)	Expenses	100-17-729-22103	401a Contributions	\$0	\$0	\$0	(\$22,995)
PW 100-17-729 (Facilities   Expenses   100-17-729-22110   Health (Medical-Dental-Vision)   (\$233,578)   (\$210,079)   (\$242,329)   (\$286,738)   (\$306,791)   (\$291,430)   (\$286,738)   (\$306,791)   (\$291,430)   (\$286,738)   (\$306,791)   (\$291,430)   (\$286,738)   (\$306,791)   (\$291,430)   (\$286,738)   (\$306,791)   (\$291,430)   (\$286,738)   (\$306,791)   (\$291,430)   (\$286,738)   (\$306,791)   (\$291,430)   (\$286,738)   (\$306,791)   (\$291,430)   (\$286,738)   (\$306,791)   (\$291,430)   (\$286,738)   (\$306,791)   (\$45,000)   (	PW 100-17-729 (Facilities)	Expenses	100-17-729-22105	State Disability	\$0	\$0	\$0	(\$12,493)
PW 100-17-729   Facilities   Expenses   100-17-729-22110   Pension   (\$233,578)   (\$210,079)   (\$242,329)   (\$283,529)   (\$283,529)   PW 100-17-729   Facilities   Expenses   100-17-729-22125   PRST Contribution   \$50	PW 100-17-729 (Facilities)	Expenses	100-17-729-22106	Unemployment	\$0	\$0	\$0	(\$2,385)
PW 100-17-729 (Facilities   Expenses   100-17-729-22120   PRSTORTIbUTION   \$29,851   \$291,400   \$286,781   \$296,426   \$59,9487   \$290,107-729 (Facilities)   Expenses   100-17-729-20120   Uniform Allowance   \$2,170   \$40,079   \$40,000   \$45,000	PW 100-17-729 (Facilities)	Expenses	100-17-729-22109	Cellphone Stipends	\$0	\$0	\$0	(\$5,419)
PW 100-17-729   Facilities   Expenses   100-17-729-30120   Uniform Allowance   (\$2,170   (\$4,079   (\$4,079   (\$4,500)   (\$4,500)   PW 100-17-729   Facilities   Expenses   100-17-729-30120   Uniform Allowance   (\$2,170   (\$4,079   (\$4,079   (\$4,000)   (\$4,500)   PW 100-17-729   Facilities   Expenses   100-17-729-30280   Telephone/Communications   (\$43,685   (\$36,647   (\$43,000)   (\$45,000)   PW 100-17-729   Facilities   Expenses   100-17-729-3050   Uniform Allowance   (\$22,154   (\$16,188   (\$18,000)   (\$25,000)   PW 100-17-729   Facilities   Expenses   100-17-729-30510   Uniform Allowance   (\$83,542   (\$107,779   \$78,365)   (\$68,723   (\$68,73   \$68,723   \$73,184)   PW 100-17-729   Facilities   Expenses   100-17-729-30510   Uniform Allowance   (\$128,736   (\$46,587   (\$68,723   \$658,723   \$673,184)   PW 100-17-729   Facilities   Expenses   100-17-729-30510   Uniform Allowance   (\$128,736   (\$46,587   \$68,723   \$658,723   \$673,184)   PW 100-17-729   Facilities   Expenses   100-17-729-30510   Uniform Allowance   (\$147,288   \$154,587   \$658,723   \$673,184)   PW 100-17-729   Facilities   Expenses   100-17-729-3000   Office Expense   (\$147,288   \$149,485   \$145,500   \$155,000   \$155,000   PW 100-17-729   Facilities   Expenses   100-17-729-32010   TECHNOLOGY EXPENSES   (\$13,203   \$16,554   \$23,855   \$23,855   \$27,758   \$27,758   \$27,758   \$27,758   \$27,758   \$27,759   \$2	PW 100-17-729 (Facilities)	Expenses	100-17-729-22110	Health (Medical-Dental-Vision)	(\$233,578)	(\$210,097)	(\$242,329)	(\$281,520)
PW 100-17-729 (Facilities   Expenses   100-17-729-30280   Uniform Allowance   (\$2,170)   (\$4,070)   (\$4,070)   (\$4,500)   (\$4,500)   PW 100-17-729 (Facilities)   Expenses   100-17-729-30280   Household Expenses   (\$22,154)   (\$16,188   (\$18,000)   (\$25,000)   PW 100-17-729 (Facilities)   Expenses   100-17-729-30500   Household Expenses   (\$22,154)   (\$16,188   (\$18,000)   (\$25,000)   PW 100-17-729 (Facilities)   Expenses   100-17-729-30510   Household Expenses   (\$22,154)   (\$16,188   (\$18,000)   (\$25,000)   PW 100-17-729 (Facilities)   Expenses   100-17-729-30510   Liability Insurance Expense   (\$38,342)   (\$10,7279   (\$66,057)   (\$66,055)   PW 100-17-729 (Facilities)   Expenses   100-17-729-31700   Equip Mintenance & Repair   (\$6,449   \$11,2588   (\$5,000)   (\$15,000)   PW 100-17-729 (Facilities)   Expenses   100-17-729-31700   Membership Fees   (\$147,288   (\$149,435)   (\$16,75,000   (\$150,000)   PW 100-17-729 (Facilities)   Expenses   100-17-729-32000   Office Expense   (\$96,22   (\$1,697   (\$2,200)   (\$2,200)   PW 100-17-729 (Facilities)   Expenses   100-17-729-32000   Office Expense   (\$96,22   (\$1,697   (\$2,200)   (\$2,200)   PW 100-17-729 (Facilities)   Expenses   100-17-729-32000   Crechnology Expense-Software Licenses   (\$96,22   (\$1,697   (\$2,200)   (\$2,200)   PW 100-17-729 (Facilities)   Expenses   100-17-729-32000   Copier Pool   \$0   \$0   \$0   \$0   \$0   \$0   \$0   \$	PW 100-17-729 (Facilities)	Expenses	100-17-729-22120	Pension	(\$293,651)	(\$291,430)	(\$286,738)	(\$306,791)
PW 100-17-729   Facilities   Expenses   100-17-729-30280   Telephone/Communications   (\$43,685)   (\$36,647)   (\$43,000)   (\$45,000)   (\$	PW 100-17-729 (Facilities)	Expenses	100-17-729-22125	PRST Contribution	\$0	\$0	(\$62,426)	(\$59,487)
PW 100-17-729   Facilities   Expense   100-17-729-30510   Household Expenses   (\$22,154)   (\$16,188)   (\$18,000)   (\$25,000)   PW 100-17-729   Facilities   Expenses   100-17-729-30510   Household Expenses   (\$318,736)   (\$46,587)   (\$73,184)   PW 100-17-729   Facilities   Expenses   100-17-729-30510   Household Expenses   (\$18,736)   (\$46,587)   (\$68,723)   (\$73,184)   PW 100-17-729   Facilities   Expenses   100-17-729-30510   Household Expenses   (\$12,736)   (\$64,687)   (\$15,000)   (\$15,000)   PW 100-17-729   Facilities   Expenses   100-17-729-31400   Building/Land Maint & Repair   (\$6,449)   (\$147,288)   (\$149,435)   (\$167,500)   (\$150,000)   PW 100-17-729   Facilities   Expenses   100-17-729-3200   Office Expense   (\$962)   (\$1,697)   (\$2,200)   (\$22,000)   PW 100-17-729   Facilities   Expenses   100-17-729-32010   TECHNOLOGY EXPENSES   (\$13,203)   (\$16,554)   (\$23,852)   (\$27,058)   PW 100-17-729   Facilities   Expenses   100-17-729-32010   TECHNOLOGY EXPENSES   (\$13,203)   (\$16,554)   (\$23,852)   (\$27,058)   PW 100-17-729   Facilities   Expenses   100-17-729-32010   TECHNOLOGY EXPENSES   (\$13,003)   (\$16,554)   (\$23,852)   (\$27,058)   PW 100-17-729   Facilities   Expenses   100-17-729-32010   Technology Expenses-Software Licenses   \$3,991   (\$5,591)   (\$2,500)   (\$15,000)   PW 100-17-729   Facilities   Expenses   100-17-729-3200   Consulting Services   \$30   \$0   \$0   \$0   \$15,000   PW 100-17-729   Facilities   Expenses   100-17-729-3250   Professional & Specialized Ser   (\$11,303)   (\$10,546)   (\$10,000)   (\$10,000)   PW 100-17-729   Facilities   Expenses   100-17-729-3350   Ratis & Leases - Real Property   (\$8,920)   (\$3,401)   (\$18,500)   (\$18,500)   PW 100-17-729   Facilities   Expenses   100-17-729-3351   Vehicle Fuel Costs   (\$43,434)   (\$50,608)   (\$53,600)   (\$50,000)   PW 100-17-729   Facilities   Expenses   100-17-729-3350   Vehicle Fuel Costs   (\$45,434)   (\$50,608)   (\$50,000)   (\$50,000)   PW 100-17-729   Facilities   Expenses   100-17-729-3350   Vehicle Fuel Costs   (\$45,434)   (\$53,668)	PW 100-17-729 (Facilities)	Expenses	100-17-729-30120	Uniform Allowance	(\$2,170)	(\$4,079)	(\$4,000)	(\$4,500)
PW 100-17-729 (Facilities   Expenses   100-17-729-33050   Workers' Comp Ins Expense   (\$83,542)   (\$107,729)   (\$78,365)   (\$60,55)   PW 100-17-729 (Facilities)   Expenses   100-17-729-31200   Edujib Mainteanace Repair   (\$64,449)   (\$12,688)   (\$50,000)   (\$15,000)   PW 100-17-729 (Facilities)   Expenses   100-17-729-31400   Building/Land Maint & Repair   (\$147,288)   (\$149,435)   (\$167,500)   (\$15,000)   PW 100-17-729 (Facilities)   Expenses   100-17-729-3100   Membership Fees   (\$12,775)   (\$934)   (\$1,200)   (\$2,000)   PW 100-17-729 (Facilities)   Expenses   100-17-729-32000   Office Expenses   (\$12,775)   (\$934)   (\$1,670)   (\$2,000)   PW 100-17-729 (Facilities)   Expenses   100-17-729-32000   Technology Expenses-Software Licenses   (\$13,203)   (\$16,554)   (\$23,852)   (\$27,058)   PW 100-17-729 (Facilities)   Expenses   100-17-729-3200   Technology Expense-Software Licenses   (\$33,991)   (\$5,591)   (\$2,500)   (\$15,500)   PW 100-17-729 (Facilities)   Expenses   100-17-729-3200   Copier Pool   \$0 \$0 \$0 \$0 \$0 \$0 \$0 \$0 \$0 \$0 \$0 \$0 \$0	PW 100-17-729 (Facilities)	Expenses	100-17-729-30280	Telephone/Communications	(\$43,685)	(\$36,647)	(\$43,000)	(\$45,000)
PW 100-17-729   Facilities   Expenses   100-17-729-31510   Liability Insurance Expense   (\$128,736)   (\$46,587)   (\$56,723)   (\$73,184)	PW 100-17-729 (Facilities)	Expenses	100-17-729-30350	Household Expenses	(\$22,154)	(\$16,188)	(\$18,000)	(\$25,000)
PW 100-17-729   Facilities   Expenses   100-17-729-31200   Equip Maintenance & Repair   (\$6,449)   (\$12,588)   (\$5,000)   (\$15,000)   PW 100-17-729   Facilities   Expenses   100-17-729-31400   Building/Land Maint & Repair   (\$147,288)   (\$149,435)   (\$167,500)   (\$15,000)   PW 100-17-729   Facilities   Expenses   100-17-729-32000   Office Expense   (\$962)   (\$1,697)   (\$2,200)   PW 100-17-729   Facilities   Expenses   100-17-729-32000   Office Expense   (\$962)   (\$15,697)   (\$2,200)   (\$2,200)   PW 100-17-729   Facilities   Expenses   100-17-729-32010   TECHNOLOGY EXPENSES   (\$13,203)   (\$16,554)   (\$23,852)   (\$27,058)   PW 100-17-729   (Facilities   Expenses   100-17-729-32020   Technology Expense-Software Licenses   (\$3,991)   (\$5,591)   (\$2,500)   (\$19,500)   PW 100-17-729   (Facilities   Expenses   100-17-729-32030   Copier Pool   \$0	PW 100-17-729 (Facilities)	Expenses			(\$83,542)	(\$107,279)	(\$78,365)	(\$60,055)
PW 100-17-729 (Facilities   Expenses   100-17-729-31400   Membership Fees   100-17-729-31700   Membership Fees   100-17-729 (Facilities   Expenses   100-17-729-32000   CFCHNOLOGY EXPENSES   13,203   (514,9435)   (51,607)   (52,200)   (52,200)   PW 100-17-729 (Facilities)   Expenses   100-17-729-32010   TECHNOLOGY EXPENSES   (513,203   (516,554)   (523,852)   (527,058)   PW 100-17-729 (Facilities)   Expenses   100-17-729-32020   Technology Expense-Software Licenses   (53,91)   (55,591)   (52,500)   (51,500)   PW 100-17-729 (Facilities)   Expenses   100-17-729-32020   Copier Pool   50   50   50   (51,310)   PW 100-17-729 (Facilities)   Expenses   100-17-729-32360   Consulting Services   (5283,488)   (531,220)   (5340,500)   (5520,000)   PW 100-17-729 (Facilities)   Expenses   100-17-729-32500   Contract Services   (5283,488)   (531,220)   (5340,500)   (5520,000)   PW 100-17-729 (Facilities)   Expenses   100-17-729-32500   Professional & Specialized Ser   (511,303)   (510,546)   (510,000)   (510,000)   PW 100-17-729 (Facilities)   Expenses   100-17-729-32500   Rents & Leases - Other   (55,397)   (52,250)   (53,047)   (59,000)   (516,000)   PW 100-17-729 (Facilities)   Expenses   100-17-729-32500   Small Tools & Instruments   (56,922   (58,419)   (518,500)   (518,500)   PW 100-17-729 (Facilities)   Expenses   100-17-729-33510   Travel & Training Expense   (53,240)   (53,240)   (53,540)   (53,500)   (53,500)   PW 100-17-729 (Facilities)   Expenses   100-17-729-33510   Travel & Training Expense   (545,343)   (53,658)   (59,000)   (50,000)   PW 100-17-729 (Facilities)   Expenses   100-17-729-3360   Vehicle Fuel Costs   (585,635)   (569,095)   (597,914)   (5259,081)   PW 100-17-729 (Facilities)   Expenses   100-17-729-3360   Vehicle Fuel Costs   (585,635)   (59,095)   (597,914)   (5259,081)   PW 100-17-729 (Facilities)   Expenses   100-17-729-3360   Vehicle Fuel Costs   (585,635)   (59,095)   (597,914)   (5259,081)   PW 100-17-729 (Facilities)   Expenses   100-17-729-3360   Vehicle Fuel Costs   (585,635)   (59,095)	PW 100-17-729 (Facilities)	Expenses	100-17-729-30510	Liability Insurance Expense	(\$128,736)	(\$46,587)	(\$68,723)	(\$73,184)
PW 100-17-729   Facilities   Expenses   100-17-729-31700   Membership Fees   (\$1,275)   (\$934)   (\$1,200)   (\$2,000)   PW 100-17-729   Facilities   Expenses   100-17-729-32010   Office Expenses   (\$962)   (\$1,697)   (\$2,001)   (\$2,000)   (\$2,000)   PW 100-17-729   Facilities   Expenses   100-17-729-32010   Technology Expenses-Software Licenses   (\$31,203)   (\$16,554)   (\$23,852)   (\$27,058)   PW 100-17-729   Facilities   Expenses   100-17-729-32020   Technology Expense-Software Licenses   (\$3,291)   (\$5,591)   (\$2,500)   (\$1,500)   PW 100-17-729   Facilities   Expenses   100-17-729-32030   Copier Pool   \$0	PW 100-17-729 (Facilities)	Expenses	100-17-729-31200	Equip Maintenance & Repair	(\$6,449)	(\$12,588)	(\$5,000)	(\$15,000)
PW 100-17-729 (Facilities   Expenses   100-17-729-32000   Office Expenses   (5962)   (\$1,697)   (\$2,200)   (\$2,200)   (\$2,200)   PW 100-17-729 (Facilities)   Expenses   100-17-729-32010   TECHNOLOGY EXPENSES   (\$13,203)   (\$16,554)   (\$23,852)   (\$27,058)   PW 100-17-729 (Facilities)   Expenses   100-17-729-32020   Technology Expenses-Software Licenses   (\$3,991)   (\$5,591)   (\$2,500)   (\$19,500)   PW 100-17-729 (Facilities)   Expenses   100-17-729-32030   Copier Pool   \$0 \$0 \$0 \$0 \$0 \$0 \$0 \$13,100   PW 100-17-729 (Facilities)   Expenses   100-17-729-3206   Consulting Services   \$0 \$0 \$0 \$0 \$0 \$0 \$0 \$13,000   PW 100-17-729 (Facilities)   Expenses   100-17-729-3206   Consulting Services   \$0 \$0 \$0 \$0 \$0 \$0 \$0 \$0 \$0 \$0 \$0 \$0 \$0	PW 100-17-729 (Facilities)	Expenses	100-17-729-31400	Building/Land Maint & Repair	(\$147,288)	(\$149,435)	(\$167,500)	(\$150,000)
PW 100-17-729 (Facilities   Expenses   100-17-729-32010   TECHNOLOGY EXPENSES   (\$13,203)   (\$16,554)   (\$23,852)   (\$27,058)   PW 100-17-729 (Facilities)   Expenses   100-17-729-32030   Copier Pool   \$0 \$0 \$0 \$0 \$0 \$0 \$0 \$0 \$0 \$0 \$0 \$0 \$0	PW 100-17-729 (Facilities)	Expenses	100-17-729-31700	Membership Fees	(\$1,275)	(\$934)	(\$1,200)	(\$2,000)
PW 100-17-729   Facilities   Expenses   100-17-729-32020   Technology Expense-Software Licenses   (\$3,991)   (\$5,591)   (\$2,500)   (\$19,500)   PW 100-17-729   Facilities   Expenses   100-17-729-32300   Copier Pool   \$0 \$0 \$0 \$0 \$0 \$0 \$0 \$0 \$0 \$0 \$0 \$0 \$0	PW 100-17-729 (Facilities)	Expenses	100-17-729-32000	Office Expense	(\$962)	(\$1,697)	(\$2,200)	(\$2,200)
PW 100-17-729   Facilities   Expenses   100-17-729-32030   Copier Pool   \$0 \$0 \$0 \$0 \$0 \$0 \$0 \$0 \$0 \$0 \$0 \$0 \$0	PW 100-17-729 (Facilities)	Expenses	100-17-729-32010	TECHNOLOGY EXPENSES	(\$13,203)	(\$16,554)	(\$23,852)	(\$27,058)
PW 100-17-729 (Facilities)	PW 100-17-729 (Facilities)	Expenses	100-17-729-32020	Technology Expense-Software Licenses	(\$3,991)	(\$5,591)	(\$2,500)	(\$19,500)
PW 100-17-729 (Facilities)	PW 100-17-729 (Facilities)	Expenses	100-17-729-32030	Copier Pool	\$0	\$0	\$0	(\$1,310)
PW 100-17-729 (Facilities)	PW 100-17-729 (Facilities)	Expenses	100-17-729-32360	Consulting Services	\$0	\$0	\$0	(\$15,000)
PW 100-17-729 (Facilities)	PW 100-17-729 (Facilities)	Expenses	100-17-729-32450	Contract Services	(\$283,488)	(\$311,220)	(\$340,500)	(\$520,000)
PW 100-17-729 (Facilities)         Expenses         100-17-729-32950         Rents & Leases - Real Property         (\$8,920)         (\$3,947)         (\$9,000)         (\$16,000)           PW 100-17-729 (Facilities)         Expenses         100-17-729-33010         Small Tools & Instruments         (\$6,922)         (\$8,419)         (\$18,500)         (\$18,500)           PW 100-17-729 (Facilities)         Expenses         100-17-729-33120         Special Department Expense         (\$3,240)         (\$3,240)         (\$3,500)         (\$3,500)           PW 100-17-729 (Facilities)         Expenses         100-17-729-33350         Travel & Training Expense         (\$29)         (\$274)         (\$2,000)         (\$21,000)           PW 100-17-729 (Facilities)         Expenses         100-17-729-33351         Vehicle Fuel Costs         (\$45,343)         (\$53,685)         (\$50,000)         (\$60,000)           PW 100-17-729 (Facilities)         Expenses         100-17-729-33360         Motor Pool Expense         (\$85,635)         (\$69,095)         (\$97,914)         (\$259,081)           PW 100-17-729 (Facilities)         Expenses         100-17-729-33600         Utilities         (\$357,095)         (\$440,827)         (\$508,000)         (\$585,000)           PW 100-17-729 (Facilities)         Expenses         100-17-729-33600         Civic Center Utilities         <	PW 100-17-729 (Facilities)	Expenses	100-17-729-32500	Professional & Specialized Ser	(\$11,303)	(\$10,546)	(\$10,000)	(\$10,000)
PW 100-17-729 (Facilities)         Expenses         100-17-729-33010         Small Tools & Instruments         (\$6,922)         (\$8,419)         (\$18,500)         (\$18,500)           PW 100-17-729 (Facilities)         Expenses         100-17-729-33120         Special Department Expense         (\$3,240)         (\$3,240)         (\$3,500)         (\$3,500)           PW 100-17-729 (Facilities)         Expenses         100-17-729-33350         Travel & Training Expense         (\$29)         (\$274)         (\$2,000)         (\$21,000)           PW 100-17-729 (Facilities)         Expenses         100-17-729-33351         Vehicle Fuel Costs         (\$45,343)         (\$53,685)         (\$50,000)         (\$60,000)           PW 100-17-729 (Facilities)         Expenses         100-17-729-33360         Utilities         (\$357,095)         (\$440,827)         (\$508,000)         (\$585,000)           PW 100-17-729 (Facilities)         Expenses         100-17-729-3360         Utilities         (\$357,005)         (\$440,827)         (\$508,000)         \$0           PW 100-17-729 (Facilities)         Expenses         100-17-729-3300         Capital Equipment, \$5,000+         \$0         \$0         \$0         \$0           PW 100-17-729 (Facilities)         Expenses         100-17-729-7300         Credit Card Clearing Account         \$0         \$0         <	PW 100-17-729 (Facilities)	Expenses	100-17-729-32860	Rents & Leases - Other	(\$5,397)	(\$2,250)	(\$6,000)	(\$6,000)
PW 100-17-729 (Facilities)         Expenses         100-17-729-33120         Special Department Expense         (\$3,240)         (\$3,240)         (\$3,500)         (\$3,500)           PW 100-17-729 (Facilities)         Expenses         100-17-729-33350         Travel & Training Expense         (\$29)         (\$274)         (\$2,000)         (\$21,000)           PW 100-17-729 (Facilities)         Expenses         100-17-729-33351         Vehicle Fuel Costs         (\$45,343)         (\$53,685)         (\$50,000)         (\$60,000)           PW 100-17-729 (Facilities)         Expenses         100-17-729-33360         Motor Pool Expense         (\$357,095)         (\$440,827)         (\$508,000)         (\$585,000)           PW 100-17-729 (Facilities)         Expenses         100-17-729-33602         Civic Center Utilities         \$0         \$0         \$0         \$0           PW 100-17-729 (Facilities)         Expenses         100-17-729-3300         Capital Equipment, \$5,000+         \$0         \$0         \$0         \$0           PW 100-17-729 (Facilities)         Expenses         100-17-729-53030         Capital Equipment, \$5,000+         \$0         \$0         \$0         \$0           PW 100-17-729 (Facilities)         Expenses         100-17-729-70500         Credit Card Clearing Account         \$0         \$0         \$0         \$0	PW 100-17-729 (Facilities)	Expenses		• • •	(\$8,920)	(\$3,947)	(\$9,000)	(\$16,000)
PW 100-17-729 (Facilities)         Expenses         100-17-729-33350         Travel & Training Expense         (\$29)         (\$274)         (\$2,000)         (\$21,000)           PW 100-17-729 (Facilities)         Expenses         100-17-729-33351         Vehicle Fuel Costs         (\$45,343)         (\$53,685)         (\$50,000)         (\$60,000)           PW 100-17-729 (Facilities)         Expenses         100-17-729-33360         Motor Pool Expense         (\$85,635)         (\$69,095)         (\$97,914)         (\$259,081)           PW 100-17-729 (Facilities)         Expenses         100-17-729-3360         Utilities         (\$357,095)         (\$440,827)         (\$508,000)         (\$585,000)           PW 100-17-729 (Facilities)         Expenses         100-17-729-3360         Utilities         \$0         \$0         \$0         \$0           PW 100-17-729 (Facilities)         Expenses         100-17-729-3360         Capital Equipment, \$5,000+         \$0         \$0         \$0         \$0         \$0           PW 100-17-729 (Facilities)         Expenses         100-17-729-53030         Capital Equipment, \$5,000+         \$0         \$0         \$0         \$0         \$0           PW 100-17-729 (Facilities)         Expenses         100-17-729-72960         A-87 Indirect Costs         \$0         \$0         \$0 <t< td=""><td>PW 100-17-729 (Facilities)</td><td>Expenses</td><td>100-17-729-33010</td><td>Small Tools &amp; Instruments</td><td>(\$6,922)</td><td>(\$8,419)</td><td>(\$18,500)</td><td>(\$18,500)</td></t<>	PW 100-17-729 (Facilities)	Expenses	100-17-729-33010	Small Tools & Instruments	(\$6,922)	(\$8,419)	(\$18,500)	(\$18,500)
PW 100-17-729 (Facilities)         Expenses         100-17-729-33351         Vehicle Fuel Costs         (\$45,343)         (\$53,685)         (\$50,000)         (\$60,000)           PW 100-17-729 (Facilities)         Expenses         100-17-729-33360         Motor Pool Expense         (\$85,635)         (\$69,095)         (\$97,914)         (\$259,081)           PW 100-17-729 (Facilities)         Expenses         100-17-729-33600         Utilities         (\$357,095)         (\$440,827)         (\$508,000)         (\$585,000)           PW 100-17-729 (Facilities)         Expenses         100-17-729-33602         Civic Center Utilities         \$0         \$0         \$0         \$0           PW 100-17-729 (Facilities)         Expenses         100-17-729-53030         Capital Equipment, \$5,000+         \$0         \$0         \$0         \$0           PW 100-17-729 (Facilities)         Expenses         100-17-729-70500         Credit Card Clearing Account         \$0         \$0         \$0         \$0           PW 100-17-729 (Facilities)         Expenses         100-17-729-72960         A-87 Indirect Costs         \$0         \$0         \$0         \$0         \$0         \$0         \$0         \$0         \$0         \$0         \$0         \$0         \$0         \$0         \$0         \$0         \$0         \$0 <td>PW 100-17-729 (Facilities)</td> <td>Expenses</td> <td>100-17-729-33120</td> <td>Special Department Expense</td> <td>(\$3,240)</td> <td>(\$3,240)</td> <td>(\$3,500)</td> <td>(\$3,500)</td>	PW 100-17-729 (Facilities)	Expenses	100-17-729-33120	Special Department Expense	(\$3,240)	(\$3,240)	(\$3,500)	(\$3,500)
PW 100-17-729 (Facilities)         Expenses         100-17-729-3360         Motor Pool Expense         (\$85,635)         (\$69,095)         (\$97,914)         (\$259,081)           PW 100-17-729 (Facilities)         Expenses         100-17-729-33600         Utilities         (\$357,095)         (\$440,827)         (\$508,000)         (\$585,000)           PW 100-17-729 (Facilities)         Expenses         100-17-729-33602         Civic Center Utilities         \$0         \$0         \$0         \$0           PW 100-17-729 (Facilities)         Expenses         100-17-729-53030         Capital Equipment, \$5,000+         \$0         \$0         \$0         \$0         \$0           PW 100-17-729 (Facilities)         Expenses         100-17-729-70500         Credit Card Clearing Account         \$0         \$0         \$0         \$0           PW 100-17-729 (Facilities)         Expenses         100-17-729-72960         A-87 Indirect Costs         \$0         \$0         \$0         \$0         \$0           PW 100-17-729 (Facilities)         Expenses         100-17-729-72960         A-87 Indirect Costs         \$0         \$0         \$0         \$0         \$0         \$0         \$0         \$0         \$0         \$0         \$0         \$0         \$0         \$0         \$0         \$0         \$0	PW 100-17-729 (Facilities)	Expenses	100-17-729-33350	Travel & Training Expense	(\$29)	(\$274)	(\$2,000)	(\$21,000)
PW 100-17-729 (Facilities)         Expenses         100-17-729-33600         Utilities         (\$357,095)         (\$440,827)         (\$508,000)         (\$585,000)           PW 100-17-729 (Facilities)         Expenses         100-17-729-33602         Civic Center Utilities         \$0         \$0         \$0         \$0           PW 100-17-729 (Facilities)         Expenses         100-17-729-53030         Capital Equipment, \$5,000+         \$0         \$0         \$0         \$0           PW 100-17-729 (Facilities)         Expenses         100-17-729-70500         Credit Card Clearing Account         \$0         \$0         \$0         \$0           PW 100-17-729 (Facilities)         Expenses         100-17-729-72960         A-87 Indirect Costs         \$0         \$0         \$0         \$0           PW 100-17-729 (Facilities)         Expenses         100-17-729-72960         A-87 Indirect Costs         \$0         \$0         \$0         \$0           Total Revenues         \$51,571         \$94,074         \$50,000         \$60,000           Total Expenses         (\$2,982,034)         (\$3,066,280)         (\$3,694,997)	PW 100-17-729 (Facilities)	Expenses	100-17-729-33351	Vehicle Fuel Costs	(\$45,343)	(\$53,685)	(\$50,000)	(\$60,000)
PW 100-17-729 (Facilities)         Expenses         100-17-729-33602         Civic Center Utilities         \$0         \$0         \$0         \$0           PW 100-17-729 (Facilities)         Expenses         100-17-729-53030         Capital Equipment, \$5,000+         \$0         \$0         \$0         \$0           PW 100-17-729 (Facilities)         Expenses         100-17-729-70500         Credit Card Clearing Account         \$0         \$0         \$0         \$0           PW 100-17-729 (Facilities)         Expenses         100-17-729-72960         A-87 Indirect Costs         \$0         \$0         \$0         \$0           Total Revenues         \$51,571         \$94,074         \$50,000         \$60,000           Total Expenses         (\$2,982,034)         (\$3,066,280)         (\$3,135,837)         (\$3,694,997)		Expenses		·		(\$69,095)		
PW 100-17-729 (Facilities)         Expenses         100-17-729-53030         Capital Equipment, \$5,000+         \$0		Expenses			•	(\$440,827)		(\$585,000)
PW 100-17-729 (Facilities)         Expenses         100-17-729-70500         Credit Card Clearing Account         \$0         \$0         \$0         \$0           PW 100-17-729 (Facilities)         Expenses         100-17-729-72960         A-87 Indirect Costs         \$0         \$0         \$0         \$0         \$0           Total Revenues         \$51,571         \$94,074         \$50,000         \$60,000           Total Expenses         (\$2,982,034)         (\$3,066,280)         (\$3,135,837)         (\$3,694,997)		Expenses	100-17-729-33602		\$0	\$0	\$0	\$0
PW 100-17-729 (Facilities) Expenses 100-17-729-72960 A-87 Indirect Costs \$0 \$0 \$0 \$0 \$0 \$0 \$0 \$0 \$0 \$0 \$0 \$0 \$0		Expenses			•	•		
Total Revenues         \$51,571         \$94,074         \$50,000         \$60,000           Total Expenses         (\$2,982,034)         (\$3,066,280)         (\$3,135,837)         (\$3,694,997)	· ·	Expenses		_		•		
<b>Total Expenses</b> (\$2,982,034) (\$3,066,280) (\$3,135,837) (\$3,694,997)	PW 100-17-729 (Facilities)	Expenses	100-17-729-72960	A-87 Indirect Costs	\$0	\$0	\$0	\$0
<b>Total Expenses</b> (\$2,982,034) (\$3,066,280) (\$3,135,837) (\$3,694,997)								
					• •			
<b>Net Cost</b> (\$2,930,463) (\$2,972,206) (\$3,085,837) (\$3,634,997)								
				Net Cos	<b>t</b> (\$2,930,463)	(\$2,972,206)	(\$3,085,837)	(\$3,634,997)

							FY 2022-23	FY 2023-24
					FY 2020-21	FY 2021-22	Adopted	Recommended
Proposal	Туре	Account String	Account Name		Actuals	Actuals	Budget	Budget
PW 180-31-725 (Road)	Revenues	180-31-725-12090	Road Privileges & Permits		\$5,808	\$8,580	\$8,000	\$8,000
PW 180-31-725 (Road)	Revenues	180-31-725-13010	Vehicle Code Fines		\$50,643	\$57,523	\$45,000	\$45,000
PW 180-31-725 (Road)	Revenues	180-31-725-14010	Interest Income		\$6,939	\$5,530	\$8,000	\$8,000
PW 180-31-725 (Road)	Revenues	180-31-725-15020	St: Hwy Users Tax 2104		\$1,958,787	\$2,092,596	\$2,271,483	\$2,511,742
PW 180-31-725 (Road)	Revenues	180-31-725-15040	St: Prop 1B Road Construction		\$0	\$0	\$115,000	\$0
PW 180-31-725 (Road)	Revenues	180-31-725-15042	•	Repay per SB1	\$0	\$0	\$0	\$0
PW 180-31-725 (Road)	Revenues	180-31-725-15090	St: Motor Vehicle In Lieu (Mvi	, рег	\$0	\$0	\$0	\$0
PW 180-31-725 (Road)	Revenues	180-31-725-15100	St: Rstp - Matching Funds		\$0	\$0	\$329,725	\$329,725
PW 180-31-725 (Road)	Revenues	180-31-725-15680	Fed: Forest Reserve		\$329,172	\$355,576	\$330,000	\$330,000
PW 180-31-725 (Road)	Revenues	180-31-725-15900	Oth: Other Govt Agencies		\$19,275	\$52,609	\$73,000	\$20,000
PW 180-31-725 (Road)	Revenues	180-31-725-16090	Labor Reimbursement/Facilities		\$0	\$0 \$0	\$0	\$0
PW 180-31-725 (Road)	Revenues	180-31-725-16250	Road And Street Services		\$76,245	\$150,993	\$80,850	\$80,000
PW 180-31-725 (Road)	Revenues	180-31-725-16950	Inter-Fund Revenue		\$696,520	\$753,268	\$445,500	\$300,000
PW 180-31-725 (Road)	Revenues	180-31-725-18010	Sale Of Surplus Assets		\$29,308	\$25,527	\$85,000	\$60,000
PW 180-31-725 (Road)	Revenues	180-31-725-18100	Operating Transfers In		\$522,033	\$522,033	\$522,033	\$522,033
1 VV 100 31 723 (Noda)	Revenues	100 31 723 10100	operating transfers in		7322,033	7322,033	<b>7322,033</b>	7322,033
PW 180-31-725 (Road)	Expenses	180-31-725-21100	Permanent		(\$1,244,785)	(\$1,470,249)	(\$1,457,082)	(\$1,502,583)
PW 180-31-725 (Road)	Expenses	180-31-725-21104	Bilingual		\$0	\$0	\$0	(\$1,302,383)
PW 180-31-725 (Road)	Expenses	180-31-725-21104	Overtime		(\$18,631)	(\$15,250)	(\$30,000)	(\$5,914)
PW 180-31-725 (Road)	Expenses	180-31-725-22100	Other Employee Benefits		(\$166,504)	(\$169,725)	(\$65,563)	(\$3,914) \$0
PW 180-31-725 (Road)	Expenses	180-31-725-22100	Medicare		(\$100,304)	(\$10 <del>3</del> ,723) \$0	(\$05,505) \$0	(\$21,798)
PW 180-31-725 (Road)	•	180-31-725-22101	401a Contributions		\$0 \$0	\$0 \$0	\$0 \$0	(\$21,798) (\$22,890)
·	Expenses	180-31-725-22105					\$0 \$0	
PW 180-31-725 (Road)	Expenses		State Disability		\$0 \$0	\$0 \$0		(\$17,988)
PW 180-31-725 (Road)	Expenses	180-31-725-22106	Unemployment		\$0 \$0	\$0 \$0	\$0 \$0	(\$3,439)
PW 180-31-725 (Road)	Expenses	180-31-725-22109	Cellphone Stipends		\$0 (¢244.724)	\$0 (¢275, 697)	\$0	(\$9,700)
PW 180-31-725 (Road)	Expenses	180-31-725-22110	Health (Medical-Dental-Vision)		(\$311,724)	(\$375,687)	(\$467,306)	(\$546,956)
PW 180-31-725 (Road)	Expenses	180-31-725-22120	Pension		(\$363,371)	(\$439,513)	(\$421,876)	(\$444,235)
PW 180-31-725 (Road)	Expenses	180-31-725-30120	Uniform Allowance		(\$12,989)	(\$14,990)	(\$12,000)	(\$10,000)
PW 180-31-725 (Road)	Expenses		Telephone/Communications		(\$14,306)	(\$15,281)	(\$23,818)	
PW 180-31-725 (Road)	Expenses	180-31-725-30350	Household Expenses		(\$6,623)	(\$7,868)	(\$8,000)	(\$5,000)
PW 180-31-725 (Road)	Expenses	180-31-725-30500	Workers' Comp Ins Expense		(\$74,084)	(\$72,082)	(\$62,031)	
PW 180-31-725 (Road)	Expenses	180-31-725-30510	Liability Insurance Expense		(\$70,772)	(\$93,896)	(\$203,337)	
PW 180-31-725 (Road)	Expenses	180-31-725-31200	Equip Maintenance & Repair		(\$154,107)	(\$209,882)	(\$225,000)	(\$350,000)
PW 180-31-725 (Road)	Expenses	180-31-725-31400	Building/Land Maint & Repair		(\$13)	\$0	\$0	\$0
PW 180-31-725 (Road)	Expenses	180-31-725-32000	Office Expense		(\$3,902)	(\$5,155)	(\$6,000)	(\$6,000)
PW 180-31-725 (Road)	Expenses	180-31-725-32010	TECHNOLOGY EXPENSES		(\$19,633)	(\$30,607)	(\$36,900)	(\$39,213)
PW 180-31-725 (Road)	Expenses	180-31-725-32020	Technology Expense-Software Lic	enses	(\$4,090)	(\$5,591)	(\$9,000)	(\$10,000)
PW 180-31-725 (Road)	Expenses	180-31-725-32030	Copier Pool		\$0	\$0	\$0	(\$500)
PW 180-31-725 (Road)	Expenses	180-31-725-32450	Contract Services		(\$4,946)	(\$5,547)	(\$15,000)	(\$25,000)
PW 180-31-725 (Road)	Expenses	180-31-725-32500	Professional & Specialized Ser		(\$3,135)	(\$2,257)	(\$4,000)	(\$6,000)
PW 180-31-725 (Road)	Expenses	180-31-725-32800	Publications & Legal Notices		(\$1,703)	\$0	(\$500)	(\$500)
PW 180-31-725 (Road)	Expenses	180-31-725-32860	Rents & Leases - Other		(\$12,849)	(\$8,972)	(\$17,400)	(\$20,000)
PW 180-31-725 (Road)	Expenses	180-31-725-32950	Rents & Leases - Real Property		(\$648)	(\$661)	(\$700)	(\$1,000)
PW 180-31-725 (Road)	Expenses	180-31-725-33010	Small Tools & Instruments		(\$5,441)	(\$7,298)	(\$25,000)	(\$25,000)
PW 180-31-725 (Road)	Expenses	180-31-725-33120	Special Department Expense		(\$39,468)	(\$53,161)	(\$150,000)	(\$150,000)
PW 180-31-725 (Road)	Expenses	180-31-725-33350	Travel & Training Expense		(\$618)	(\$3,888)	(\$9,000)	(\$9,000)
PW 180-31-725 (Road)	Expenses	180-31-725-33351			(\$509,772)	(\$796,885)	(\$521,000)	(\$500,000)
PW 180-31-725 (Road)	Expenses	180-31-725-33355	Meals - Mou		(\$280)	\$0	(\$500)	(\$1,000)
PW 180-31-725 (Road)	Expenses	180-31-725-33360	Motor Pool Expense		(\$179,269)	(\$241,718)	(\$228,277)	(\$572,625)
PW 180-31-725 (Road)	Expenses	180-31-725-33600	Utilities		(\$103,552)	(\$144,745)	(\$150,000)	(\$172,500)
PW 180-31-725 (Road)	Expenses	180-31-725-33699	Inventory Depleted/Added		(\$67,152)	\$68,721	\$0	\$0
PW 180-31-725 (Road)	Expenses	180-31-725-53020	Capital Equipment, Constructio		(\$17,214)	(\$3,567)	(\$60,000)	\$0
PW 180-31-725 (Road)	Expenses	180-31-725-53030	Capital Equipment, \$5,000+		(\$10,410)	(\$9,076)	\$0	\$0
PW 180-31-725 (Road)	Expenses	180-31-725-60100	Operating Transfers Out		\$0	(\$25,527)	(\$165,000)	\$0
PW 180-31-725 (Road)	Expenses	180-31-725-72960	A-87 Indirect Costs		(\$251,179)	(\$296,476)	(\$263,738)	(\$408,620)
22 22 / 1000/	J	11 12 120 12000			(, = 3 = , = , 3)	(,, = 5 0, 0)	(+=30),00)	(+ .55,626)
				Total Revenues	\$3,694,730	\$4,024,234	\$4,313,591	\$4,214,500
				Total Expenses		(\$4,456,831)	(\$4,638,028)	(\$5,102,380)
				Net Cost		(\$432,596)	(\$324,437)	
					7-1,502	(+ .52,555)	(+0= ., 10/)	(4007,000)

						FY 2022-23	FY 2023-24
				FY 2020-21	FY 2021-22	Adopted	Recommended
Proposal	Type	Account String	Account Name	Actuals	Actuals	Budget	Budget
PW 164-10-228 (Zones of Benefit)	Revenues	164-10-228-14010	Interest Income	\$14,046	\$14,203	\$0	\$0
PW 164-10-228 (Zones of Benefit)	Revenues	164-10-228-16055	Special Assessments	\$146,113	\$160,437	\$146,000	\$164,000
PW 164-10-228 (Zones of Benefit)	Revenues	164-10-228-17010	Miscellaneous Revenue	\$0	\$0	\$0	\$0
PW 164-10-228 (Zones of Benefit)	Revenues	164-10-228-18100	Operating Transfers In	\$0	\$0	\$0	\$0
PW 164-10-228 (Zones of Benefit)	Expenses	164-10-228-31400	Building/Land Maint & Repair	(\$33,517)	(\$85,123)	(\$325,000)	(\$50,000)
PW 164-10-228 (Zones of Benefit)	Expenses	164-10-228-32450	Contract Services	\$0	\$0	\$0	(\$35,000)
PW 164-10-228 (Zones of Benefit)	Expenses	164-10-228-33351	Vehicle Fuel Costs	\$0	\$0	\$0	\$0
PW 164-10-228 (Zones of Benefit)	Expenses	164-10-228-53030	Capital Equipment, \$5,000+	\$0	\$0	\$0	\$0
PW 164-10-228 (Zones of Benefit)	Expenses	164-10-228-60110	Civic Center Rent	\$0	\$0	\$0	\$0
PW 164-10-228 (Zones of Benefit)	Expenses	164-10-228-91010	Contingency	\$0	\$0	\$0	\$0
			Total Revenues	\$160,159	\$174,640	\$146,000	\$164,000
			Total Expenses	(\$33,517)	(\$85,123)	(\$325,000)	(\$85,000)
			Net Cost	\$126.642	\$89.517	(\$179.000)	\$79,000

Proposal	Туре	Account String	Account Name	FY 2020-21 Actuals	FY 2021-22 Actuals	FY 2022-23 Adopted Budget	FY 2023-24 Recommended Budget
PW 181-31-725 (State & Fed Construction)	Revenues	181-31-725-14010	Interest Income	\$20,467	\$32,949	\$0	\$0
PW 181-31-725 (State & Fed Construction)	Revenues	181-31-725-15040	St: Prop 1B Road Construction	\$0	\$0	\$0	\$2,326,186
PW 181-31-725 (State & Fed Construction)	Revenues	181-31-725-15043	St: Road Maint & Rehab per SB1	\$1,833,273	\$1,988,383	\$2,197,476	\$1,000,000
PW 181-31-725 (State & Fed Construction)	Revenues	181-31-725-15101	RSTP - Highway Safety Revenue	\$43,352	\$4,993	\$1,424,000	\$1,400,000
PW 181-31-725 (State & Fed Construction)	Revenues	181-31-725-15170	St: Stip-Aid For Construction	\$67,166	\$1,215,882	\$2,457,000	\$0
PW 181-31-725 (State & Fed Construction)	Revenues	181-31-725-15648	Fed: Matching Funds	\$70,468	\$0	\$0	\$0
PW 181-31-725 (State & Fed Construction)	Revenues	181-31-725-15649	Fed: Transportation Enhancemnt	\$0	\$0	\$0	\$0
PW 181-31-725 (State & Fed Construction)	Revenues	181-31-725-15900	Oth: Other Govt Agencies	\$0	\$0	\$0	\$0
PW 181-31-725 (State & Fed Construction)	Revenues	181-31-725-18100	Operating Transfers In	\$0	\$0	\$0	\$0
PW 181-31-725 (State & Fed Construction)	Expenses	181-31-725-47010	Contributions To Other Governm	\$0	\$0	\$0	(\$2,000,000)
PW 181-31-725 (State & Fed Construction)	Expenses	181-31-725-52010	Land & Improvements	(\$2,306,461)	(\$1,567,090)	(\$6,891,000)	(\$2,400,000)
			Total Revenues	\$2,034,725	\$3,242,206	\$6,078,476	\$4,726,186
			Total Expenses				
			Fund Contribution	(\$271,736)	\$1,675,116	(\$812,524)	

				FY 2020-21	FY 2021-22	FY 2022-23 Adopted	FY 2023-24 Recommended
Proposal	Type	Account String	Account Name	Actuals	Actuals	Budget	Budget
PW 600-32-760 (Airport Enterprise)	Revenues	600-32-760-14010	Interest Income	\$218	\$297	\$0	\$200
PW 600-32-760 (Airport Enterprise)	Revenues	600-32-760-14050	Rental Income	\$1,200	\$3,169	\$1,200	\$1,642
PW 600-32-760 (Airport Enterprise)	Revenues	600-32-760-15010	<b>'</b>	\$20,000	\$0	\$20,000	\$20,000
PW 600-32-760 (Airport Enterprise)	Revenues	600-32-760-15011	St: State Grants-Airports	\$0	\$0	\$0	\$0
PW 600-32-760 (Airport Enterprise)	Revenues	600-32-760-15650	Fed: Federal Aid-Airports	\$0	\$0	\$0	\$0
PW 600-32-760 (Airport Enterprise)	Revenues	600-32-760-16415	Airport Fees	\$3,555	\$154	\$4,000	\$1,000
PW 600-32-760 (Airport Enterprise)	Revenues	600-32-760-17010	Miscellaneous Revenue	\$0	\$0	\$0	\$0
PW 600-32-760 (Airport Enterprise)	Revenues	600-32-760-17020	Prior Year Revenue	\$0	\$0	\$0	\$0
PW 600-32-760 (Airport Enterprise)	Revenues	600-32-760-18100	Operating Transfers In	\$37,000	\$0	\$0	\$0
PW 600-32-760 (Airport Enterprise)	Expenses	600-32-760-21100	Permanent	\$0	\$0	\$0	\$0
PW 600-32-760 (Airport Enterprise)	•	600-32-760-21100		\$0 \$0	\$0 \$0	\$0 \$0	\$0 \$0
	Expenses	600-32-760-22100	Other Employee Benefits	\$0 \$0	\$0 \$0	\$0 \$0	\$0 \$0
PW 600-32-760 (Airport Enterprise)	Expenses	600-32-760-30270	Administration Expense Telephone/Communications	•	•	•	•
PW 600-32-760 (Airport Enterprise)	Expenses		•	(\$1,495)	• • •		·
PW 600-32-760 (Airport Enterprise)	Expenses	600-32-760-30510	Liability Insurance Expense	(\$2,987)			*
PW 600-32-760 (Airport Enterprise)	Expenses	600-32-760-31400	Building/Land Maint & Repair	(\$52,358)		• • • • • •	
PW 600-32-760 (Airport Enterprise)	Expenses	600-32-760-32002	Aviation Fuel	(\$2,756)		\$0 (\$3.500)	\$0 (\$3.500)
PW 600-32-760 (Airport Enterprise)	Expenses	600-32-760-32950	Rents & Leases - Real Property	(\$2,264)	• • • • •	• • • • •	• • • •
PW 600-32-760 (Airport Enterprise)	Expenses	600-32-760-33120	Special Department Expense	(\$844)	• • • •	• • • • •	
PW 600-32-760 (Airport Enterprise)	Expenses	600-32-760-33350	Travel & Training Expense	\$0	\$0	\$0	\$0
PW 600-32-760 (Airport Enterprise)	Expenses	600-32-760-33600	Utilities	(\$3,761)	• • • •		• • • •
PW 600-32-760 (Airport Enterprise)	Expenses	600-32-760-52011	Buildings & Improvements	\$0	\$0	\$0	\$0
PW 600-32-760 (Airport Enterprise)	Expenses	600-32-760-53030	Capital Equipment, \$5,000+	\$0	\$0	\$0	\$0
PW 600-32-760 (Airport Enterprise)	Expenses	600-32-760-60110	Civic Center Rent	\$0	\$0	\$0	\$0
PW 600-32-760 (Airport Enterprise)	Expenses	600-32-760-72960	A-87 Indirect Costs	(\$7,135)	(\$312)	(\$7,492)	(\$49,204)
			Total Revenues	\$61,973	\$3,620	\$25,200	\$22,842
			Total Expenses	, - ,-			
			Net Cost				
				(+ -1,010)	(+ =0,0 =0)	(+ = .,000)	(40.,023)

						FY 2022-23	FY 2023-24
				FY 2020-21	FY 2021-22	Adopted	Recommended
Proposal	Type	Account String	Account Name	Actuals	Actuals	Budget	Budget
PW 610-27-700 (Cemetery Enterprise Fund)	Revenues	610-27-700-14010	Interest Income	\$612	\$652	\$300	\$1,200
PW 610-27-700 (Cemetery Enterprise Fund)	Revenues	610-27-700-16400	Cemetery Plot Fees	\$6,100	\$11,050	\$5,000	\$5,000
PW 610-27-700 (Cemetery Enterprise Fund)	Revenues	610-27-700-16403	Cemetery Endowment Fees	\$0	\$0	\$0	\$0
PW 610-27-700 (Cemetery Enterprise Fund)	Revenues	610-27-700-16404	Cemetery headstones	\$300	\$0	\$0	\$0
PW 610-27-700 (Cemetery Enterprise Fund)	Revenues	610-27-700-17010	Miscellaneous Revenue	\$0	\$0	\$0	\$0
PW 610-27-700 (Cemetery Enterprise Fund)	Revenues	610-27-700-17050	<b>Donations &amp; Contributions</b>	\$0	\$0	\$0	\$0
PW 610-27-700 (Cemetery Enterprise Fund)	Revenues	610-27-700-18100	Operating Transfers In	\$0	\$0	\$0	\$0
PW 610-27-700 (Cemetery Enterprise Fund)	Expenses	610-27-700-30350	Household Expenses	\$0	\$0	\$0	\$0
PW 610-27-700 (Cemetery Enterprise Fund)	Expenses	610-27-700-30510	Liability Insurance Expense	\$0	(\$340)	\$0	\$0
PW 610-27-700 (Cemetery Enterprise Fund)	Expenses	610-27-700-31400	Building/Land Maint & Repair	(\$3,015)	(\$4,305)	(\$17,000)	(\$5,000)
PW 610-27-700 (Cemetery Enterprise Fund)	Expenses	610-27-700-32450	Contract Services	\$0	\$0	(\$5,000)	(\$20,000)
PW 610-27-700 (Cemetery Enterprise Fund)	Expenses	610-27-700-33136	Spec Dept - Burial Expenses	\$0	(\$1,490)	\$0	\$0
PW 610-27-700 (Cemetery Enterprise Fund)	Expenses	610-27-700-33600	Utilities	(\$122)	(\$127)	(\$200)	\$0
PW 610-27-700 (Cemetery Enterprise Fund)	Expenses	610-27-700-53030	Capital Equipment, \$5,000+	\$0	\$0	\$0	\$0
PW 610-27-700 (Cemetery Enterprise Fund)	Expenses	610-27-700-60110	Civic Center Rent	\$0	\$0	\$0	\$0
PW 610-27-700 (Cemetery Enterprise Fund)	Expenses	610-27-700-72960	A-87 Indirect Costs	\$0	\$0	\$0	\$0
			Total Revenues	\$7,012	\$11,702	\$5,300	\$6,200
			Total Expenses	(\$3,138)	(\$6,261)	(\$22,200)	(\$25,000)
			Net Cost	\$3,874	\$5,440	(\$16,900)	(\$18,800)

				FY 2020-21	FY 2021-22	FY 2022-23 Adopted	FY 2023-24 Recommended
Proposal	Туре	Account String	Account Name	Actuals	Actuals	Budget	Budget
PW 605-71-740 (Campground Enterprise Fund)	Revenues	605-71-740-14010	Interest Income	\$1 <i>,</i> 575	\$1,668	\$1,000	\$2,000
PW 605-71-740 (Campground Enterprise Fund)	Revenues	605-71-740-16401	Campground Fees	\$56,051	\$48,510	\$40,000	\$40,000
PW 605-71-740 (Campground Enterprise Fund)	Revenues	605-71-740-18100	Operating Transfers In	\$0	\$0	\$0	\$0
PW 605-71-740 (Campground Enterprise Fund)	Expenses	605-71-740-30280	Telephone/Communications	\$0	\$0	\$0	\$0
PW 605-71-740 (Campground Enterprise Fund)	Expenses	605-71-740-30350	Household Expenses	\$0	\$0	\$0	\$0 \$0
PW 605-71-740 (Campground Enterprise Fund)	Expenses	605-71-740-30510	Liability Insurance Expense	\$0	\$0	\$0	\$0
PW 605-71-740 (Campground Enterprise Fund)	Expenses	605-71-740-31400	Building/Land Maint & Repair	•	· ·	(\$5,000)	(\$5,000)
PW 605-71-740 (Campground Enterprise Fund)	Expenses	605-71-740-32000	Office Expense	(\$6)	(\$762)	(\$1,000)	\$0
PW 605-71-740 (Campground Enterprise Fund)	Expenses	605-71-740-32010	TECHNOLOGY EXPENSES	\$0	\$0	\$0	\$0
PW 605-71-740 (Campground Enterprise Fund)	Expenses	605-71-740-32030	Copier Pool	\$0	\$0	\$0	\$0
PW 605-71-740 (Campground Enterprise Fund)	Expenses	605-71-740-32450	Contract Services	(\$16,279)	(\$24,134)	(\$20,000)	(\$28,000)
PW 605-71-740 (Campground Enterprise Fund)	Expenses	605-71-740-32860	Rents & Leases - Other	\$0	\$0	\$0	\$0
PW 605-71-740 (Campground Enterprise Fund)	Expenses	605-71-740-32950	Rents & Leases - Real Property	(\$1,508)	(\$788)	(\$1,600)	(\$2,000)
PW 605-71-740 (Campground Enterprise Fund)	Expenses	605-71-740-33119	Tot Expenses	(\$6,542)	(\$6,022)	(\$8,000)	(\$9,000)
PW 605-71-740 (Campground Enterprise Fund)	Expenses	605-71-740-33120	Special Department Expense	\$0	\$0	\$0	\$0
PW 605-71-740 (Campground Enterprise Fund)	Expenses	605-71-740-33350	Travel & Training Expense	\$0	\$0	\$0	\$0
PW 605-71-740 (Campground Enterprise Fund)	Expenses	605-71-740-39000	Depreciation Expense	\$0	\$0	\$0	\$0
PW 605-71-740 (Campground Enterprise Fund)	Expenses	605-71-740-39005	Capital Asset Offset	\$0	\$0	\$0	\$0
PW 605-71-740 (Campground Enterprise Fund)	Expenses	605-71-740-39010	Net Book Retired Assets	\$0	\$0	\$0	\$0
PW 605-71-740 (Campground Enterprise Fund)	Expenses	605-71-740-39015	Net Book Transfered Assets	\$0	\$0	\$0	\$0
PW 605-71-740 (Campground Enterprise Fund)	Expenses	605-71-740-60110	Civic Center Rent	\$0	\$0	\$0	\$0
PW 605-71-740 (Campground Enterprise Fund)	Expenses	605-71-740-72960	A-87 Indirect Costs	(\$4,350)	(\$3,923)	(\$4,568)	(\$3,528)
			Total Revenues	\$57,626	\$50,178	\$41,000	\$42,000
			Total Expenses	(\$33,563)	(\$35,619)	(\$40,168)	(\$47,528)

Net Cost

\$24,063 \$14,559

\$832

(\$5,528)

						FY 2022-23	FY 2023-24
				FY 2020-21	FY 2021-22	Adopted	Recommended
Proposal	Туре	Account String	Account Name	Actuals	Actuals	Budget	Budget
PW 169-11-020 (Public Safety Power Shutoff)	Revenues	169-11-020-14010	Interest Income	\$1,697	\$725	\$0	\$0
PW 169-11-020 (Public Safety Power Shutoff)	Revenues	169-11-020-15202	St: Misc State Grants	\$76,756	\$0	\$0	\$0
PW 169-11-020 (Public Safety Power Shutoff)	Expenses	169-11-020-31400	Building/Land Maint & Repair	(\$6,691)	(\$2,418)	\$0	\$0
PW 169-11-020 (Public Safety Power Shutoff)	Expenses	169-11-020-33120	Special Department Expense	\$0	\$0	\$0	\$0
PW 169-11-020 (Public Safety Power Shutoff)	Expenses	169-11-020-53020	Capital Equipment, Constructio	\$0	\$0	\$0	\$0
PW 169-11-020 (Public Safety Power Shutoff)	Expenses	169-11-020-53022	Fixed Assets: Buildings	\$0	\$0	\$0	\$0
PW 169-11-020 (Public Safety Power Shutoff)	Expenses	169-11-020-53030	Capital Equipment, \$5,000+	(\$63,608)	(\$66,537)	(\$20,000)	\$0
PW 169-11-020 (Public Safety Power Shutoff)	Expenses	169-11-020-60100	Operating Transfers Out	\$0	\$0	(\$25,000)	\$0
			Total Revenues	\$78,453	\$725	\$0	\$0
			Total Expenses	(\$70,298)	(\$68,954)	(\$45,000)	\$0
			Net Cost	\$8,155	(\$68,230)	(\$45,000)	\$0

						FY 2022-23	FY 2023-24
_	_			FY 2020-21	FY 2021-22	Adopted	Recommended
Proposal	Type	Account String 615-44-755-12110	Account Name Non-Resident Landfill Permits	Actuals \$780	Actuals \$720	Budget	Budget
PW 615-44-755 (Solid Waste Enterprise) PW 615-44-755 (Solid Waste Enterprise)	Revenues Revenues		Solid Waste Building Permits	\$780 \$0	\$720 \$0	\$1,000 \$0	\$600 \$0
PW 615-44-755 (Solid Waste Enterprise)	Revenues		Franchise Permits	\$145,892	\$149,000	\$121,000	\$121,000
PW 615-44-755 (Solid Waste Enterprise)	Revenues	615-44-755-13120	Fines, Forfeits & Penalties	\$0	\$0	\$0	\$0
PW 615-44-755 (Solid Waste Enterprise)	Revenues	615-44-755-14010	Interest Income	\$12,751	\$1,365	\$2,000	\$0
PW 615-44-755 (Solid Waste Enterprise)	Revenues		Unrealized Gain/Loss	\$0 \$0	\$0 \$0	\$0 \$0	\$0 \$0
PW 615-44-755 (Solid Waste Enterprise) PW 615-44-755 (Solid Waste Enterprise)	Revenues Revenues		St: Hazardous Waste Grant St: Used Oil Block Grant	\$0 \$0	\$0 \$0	\$0 \$0	\$0 \$0
PW 615-44-755 (Solid Waste Enterprise)	Revenues		St: Bottle Bill Grant	\$10,000	\$10,000	\$10,000	\$10,000
PW 615-44-755 (Solid Waste Enterprise)	Revenues	615-44-755-15380	St: Oil Opportunity Grant	\$10,000	\$10,000	\$10,000	\$10,000
PW 615-44-755 (Solid Waste Enterprise)	Revenues		Oth: Other Govt Agencies	\$0	\$0	\$0	\$0
PW 615-44-755 (Solid Waste Enterprise)	Revenues	615-44-755-16020		\$46,341	\$44,859	\$45,000	\$45,000
PW 615-44-755 (Solid Waste Enterprise) PW 615-44-755 (Solid Waste Enterprise)	Revenues Revenues		Solid Waste Tipping Fees Sw White Goods Disposal Fees	\$1,878,387 \$0	\$1,907,560 \$0	\$1,001,175 \$0	\$1,400,000 \$0
PW 615-44-755 (Solid Waste Enterprise)	Revenues		Sludge Maintenance Fee	\$131,154	\$1,052	\$0 \$0	\$800
PW 615-44-755 (Solid Waste Enterprise)	Revenues		Charges for Services - Interfund 1	\$19,547	\$10,226	\$0	\$0
PW 615-44-755 (Solid Waste Enterprise)	Revenues	615-44-755-17010	Miscellaneous Revenue	\$10,172	\$31,983	\$55,538	\$5,000
PW 615-44-755 (Solid Waste Enterprise)	Revenues		Prior Year Revenue	\$0	\$0	\$0	\$0
PW 615-44-755 (Solid Waste Enterprise)	Revenues	615-44-755-17250	Judgments, Damages & Settleme	\$0 \$0	\$0 \$0	\$0	\$0
PW 615-44-755 (Solid Waste Enterprise) PW 615-44-755 (Solid Waste Enterprise)	Revenues Revenues	615-44-755-18010 615-44-755-18100	Sale Of Surplus Assets Operating Transfers In	\$0 \$0	\$0 \$0	\$30,000 \$350,000	\$30,000 \$600,000
PW 615-44-755 (Solid Waste Enterprise)	Revenues		Long Term Debt Proceeds	\$0 \$0	\$0 \$0	\$330,000	\$000,000 \$0
			-	·	·	·	·
PW 615-44-755 (Solid Waste Enterprise)	Expenses	615-44-755-21100		(\$516,201)		• • • •	(\$589,879)
PW 615-44-755 (Solid Waste Enterprise) PW 615-44-755 (Solid Waste Enterprise)	Expenses Expenses	615-44-755-21103	Education Add-on Pay	\$0 \$0	\$0 \$0	\$0 \$0	\$0 (\$1,200)
PW 615-44-755 (Solid Waste Enterprise)	Expenses		Cash-outs (Vac, SL, Comp)	\$0 \$0	\$0 \$0	\$0 \$0	(\$1,200)
PW 615-44-755 (Solid Waste Enterprise)	Expenses	615-44-755-21120	•	(\$2 <i>,</i> 157)	(\$2,435)	•	(\$5,512)
PW 615-44-755 (Solid Waste Enterprise)	Expenses	615-44-755-21130	Auto Allowance	\$0	\$0	\$0	\$0
PW 615-44-755 (Solid Waste Enterprise)	Expenses	615-44-755-21410	Holiday Pay	(\$8,334)		•	(\$8,000)
PW 615-44-755 (Solid Waste Enterprise)	Expenses		Other Employee Benefits	(\$73,740)			
PW 615-44-755 (Solid Waste Enterprise) PW 615-44-755 (Solid Waste Enterprise)	Expenses Expenses	615-44-755-22101 615-44-755-22102		\$0 \$0	\$0 \$0	\$0 \$0	(\$8,571) \$0
PW 615-44-755 (Solid Waste Enterprise)	Expenses	615-44-755-22103	401a Contributions	\$0 \$0	\$0 \$0	\$0	(\$2,823)
PW 615-44-755 (Solid Waste Enterprise)	Expenses	615-44-755-22105	State Disability	\$0	\$0	\$0	(\$7,041)
PW 615-44-755 (Solid Waste Enterprise)	Expenses	615-44-755-22106	Unemployment	\$0	\$0	\$0	(\$1,340)
PW 615-44-755 (Solid Waste Enterprise)	Expenses	615-44-755-22109	Cellphone Stipends	\$0	\$0	\$0	(\$1,113)
PW 615-44-755 (Solid Waste Enterprise)	Expenses		Health (Medical-Dental-Vision)	(\$124,915)			(\$161,349)
PW 615-44-755 (Solid Waste Enterprise) PW 615-44-755 (Solid Waste Enterprise)	Expenses Expenses	615-44-755-22120 615-44-755-22125		(\$74,895) \$0	(\$25,291) \$0	(\$159,987) \$0	(\$150,130) \$0
PW 615-44-755 (Solid Waste Enterprise)	Expenses		Investment Expense	\$0 \$0	\$0 \$0	\$0 \$0	\$0 \$0
PW 615-44-755 (Solid Waste Enterprise)	Expenses		Uniform Allowance	\$0	\$0	\$0	\$0
PW 615-44-755 (Solid Waste Enterprise)	Expenses		Uniform/Safety Gear	(\$7,624)			(\$9,000)
PW 615-44-755 (Solid Waste Enterprise)	Expenses		Administration Expense	\$0	\$0	\$0	\$0 (\$5,000)
PW 615-44-755 (Solid Waste Enterprise)	Expenses	615-44-755-30280	Telephone/Communications	(\$2,780)			(\$5,000) (\$1,100)
PW 615-44-755 (Solid Waste Enterprise) PW 615-44-755 (Solid Waste Enterprise)	Expenses Expenses	615-44-755-30500	Household Expenses Workers' Comp Ins Expense	(\$709) (\$41,194)	• • •		· · · · · · · · · · · · · · · · · · ·
PW 615-44-755 (Solid Waste Enterprise)	Expenses	615-44-755-30510	Liability Insurance Expense	(\$110,354)			
PW 615-44-755 (Solid Waste Enterprise)	Expenses	615-44-755-31200	Equip Maintenance & Repair	(\$102,082)			(\$85,000)
PW 615-44-755 (Solid Waste Enterprise)	Expenses	615-44-755-31400	Building/Land Maint & Repair	(\$14,406)			
PW 615-44-755 (Solid Waste Enterprise)	Expenses		Membership Fees	(\$3,000)			
PW 615-44-755 (Solid Waste Enterprise) PW 615-44-755 (Solid Waste Enterprise)	Expenses Expenses	615-44-755-32000 615-44-755-32010	Office Expense TECHNOLOGY EXPENSES	(\$10,269) (\$5,134)			(\$10,000) (\$13,509)
PW 615-44-755 (Solid Waste Enterprise)	Expenses	615-44-755-32020	Technology Expense-Software Lic	(\$3,892)			(\$5,000)
PW 615-44-755 (Solid Waste Enterprise)	Expenses	615-44-755-32030	Copier Pool	\$0	\$0	\$0	(\$750)
PW 615-44-755 (Solid Waste Enterprise)	Expenses	615-44-755-32450	Contract Services	(\$458,837)	(\$406,072)	(\$354,000)	(\$537,200)
PW 615-44-755 (Solid Waste Enterprise)	Expenses	615-44-755-32500	Professional & Specialized Ser	(\$248,199)		• • • •	(\$209,300)
PW 615-44-755 (Solid Waste Enterprise)	Expenses		Publications & Legal Notices	\$0 \$0	(\$652)		(\$500)
PW 615-44-755 (Solid Waste Enterprise) PW 615-44-755 (Solid Waste Enterprise)	Expenses Expenses		Rents & Leases - Other Rents & Leases - Real Property	\$0 (\$8,125)	\$0 (\$8,380)	\$0 (\$8,500)	\$0 (\$8,500)
PW 615-44-755 (Solid Waste Enterprise)	Expenses	615-44-755-33010	Small Tools & Instruments	(\$8,123)			(\$1,500)
PW 615-44-755 (Solid Waste Enterprise)	Expenses	615-44-755-33120	Special Department Expense	(\$426,936)	_	(\$365,538)	(\$290,000)
PW 615-44-755 (Solid Waste Enterprise)	Expenses		Travel & Training Expense	(\$3,907)			(\$6,000)
PW 615-44-755 (Solid Waste Enterprise)	Expenses	615-44-755-33351	Vehicle Fuel Costs	(\$56,203)			(\$75,000)
PW 615-44-755 (Solid Waste Enterprise) PW 615-44-755 (Solid Waste Enterprise)	Expenses	615-44-755-33360	Motor Pool Expense	(\$30,308) (\$3,608)			(\$56,291) (\$3,795)
PW 615-44-755 (Solid Waste Enterprise) PW 615-44-755 (Solid Waste Enterprise)	Expenses Expenses	615-44-755-33600 615-44-755-33699	Utilities Inventory Depleted/Added	(\$2,608) \$1,217	(\$3,633) (\$2,058)		(\$3,795) \$0
PW 615-44-755 (Solid Waste Enterprise)	Expenses	615-44-755-35200	Bond Expenses	\$1,217	(\$2,038)	\$0 \$0	\$0 \$0
PW 615-44-755 (Solid Waste Enterprise)	Expenses	615-44-755-35210	Bond/Loan Interest	(\$60,184)		•	(\$50,662)

PW 615-44-755 (Solid Waste Enterprise)	Expenses	615-44-755-35215	Compensated Absences	\$0	\$0	\$0	\$0
PW 615-44-755 (Solid Waste Enterprise)	Expenses	615-44-755-39000	Depreciation Expense	(\$48,420)	(\$77,483)	\$0	\$0
PW 615-44-755 (Solid Waste Enterprise)	Expenses	615-44-755-39005	Capital Asset Offset	\$0	\$0	\$0	\$0
PW 615-44-755 (Solid Waste Enterprise)	Expenses	615-44-755-39010	Net Book Retired Assets	\$0	\$0	\$0	\$0
PW 615-44-755 (Solid Waste Enterprise)	Expenses	615-44-755-39015	Net Book Transfered Assets	\$0	\$0	\$0	\$0
PW 615-44-755 (Solid Waste Enterprise)	Expenses	615-44-755-52010	Land & Improvements	(\$5,987)	\$0	(\$350,000)	(\$350,000)
PW 615-44-755 (Solid Waste Enterprise)	Expenses	615-44-755-53010	Capital Equipment: Vehicles	\$0	\$0	\$0	\$0
PW 615-44-755 (Solid Waste Enterprise)	Expenses	615-44-755-53020	Capital Equipment, Constructio	\$0	\$0	\$0	\$0
PW 615-44-755 (Solid Waste Enterprise)	Expenses	615-44-755-53030	Capital Equipment, \$5,000+	(\$5,273)	(\$7,474)	\$0	\$0
PW 615-44-755 (Solid Waste Enterprise)	Expenses	615-44-755-60045	Bond/Loan Principle Repayment	\$0	\$0	(\$279,100)	(\$279,099)
PW 615-44-755 (Solid Waste Enterprise)	Expenses	615-44-755-60100	Operating Transfers Out	\$0	\$0	(\$30,000)	\$0
PW 615-44-755 (Solid Waste Enterprise)	Expenses	615-44-755-60109	Accelerated Landfill Closure Tr	\$0	\$0	\$0	\$0
PW 615-44-755 (Solid Waste Enterprise)	Expenses	615-44-755-60110	Civic Center Rent	\$0	\$0	\$0	\$0
PW 615-44-755 (Solid Waste Enterprise)	Expenses	615-44-755-70250	Prior Period Adjustments	\$0	\$0	\$0	\$0
PW 615-44-755 (Solid Waste Enterprise)	Expenses	615-44-755-70500	Credit Card Clearing Account	\$0	\$0	\$0	\$0
PW 615-44-755 (Solid Waste Enterprise)	Expenses	615-44-755-72960	A-87 Indirect Costs	(\$261,696)	(\$215,136)	(\$274,781)	(\$150,823)
PW 615-44-755 (Solid Waste Enterprise)	Expenses	615-44-755-91010	Contingency	\$0	\$0	\$0	\$0
			Total Revenues	\$2,265,024	\$2,166,765	\$1,625,713	\$2,222,400
			Total Expenses	(\$2,718,458)	(\$2,529,010)	(\$3,181,743)	(\$3,176,717)
			Net Cost	(\$453,434)	(\$362,246)	(\$1,556,030)	(\$954,317)

### **Public Works**

					FY 2022-23	FY 2023-24
			FY 2020-21	FY 2021-22	Adopted	Recommended
Proposal Type	Account String	Account Name	Actuals	Actuals	Budget	Budget
PW 617-44-755 (Solid Waste Accelerated Landfill closure Reven	ies 617-44-755-14010	Interest Income	\$31,355	\$31,688	\$0	\$0
PW 617-44-755 (Solid Waste Accelerated Landfill closure Reven	ies 617-44-755-18100	Operating Transfers In	\$0	\$0	\$0	\$0
PW 617-44-755 (Solid Waste Accelerated Landfill closure Reven	ies 617-44-755-18109	Accelerated Landfill Closure	\$500,000	\$0	\$150,000	\$150,000
PW 617-44-755 (Solid Waste Accelerated Landfill closure Expens	es 617-44-755-60100	Operating Transfers Out	\$0	\$0	\$0	(\$150,000)
		Total Revenues	\$531,355	\$31,688	\$150,000	\$150,000
		Total Expenses	\$0	\$0	\$0	(\$150,000)
		Net Cost	\$531,355	\$31,688	\$150,000	\$0

### **Public Works**

				FY 2020-21	FY 2021-22		FY 2023-24 Recommended
Proposal Typ	ype	Account String	Account Name	Actuals	Actuals	Budget	Budget
PW 616-44-755 (Solid Waste Special Revenue Fund) Re	evenues	616-44-755-14010	Interest Income	\$48,974	\$54,112	\$0	\$0
PW 616-44-755 (Solid Waste Special Revenue Fund) Re	evenues	616-44-755-16020	Solid Waste Parcel Fees	\$828,585	\$815,412	\$825,000	\$825,000
PW 616-44-755 (Solid Waste Special Revenue Fund) Rev	evenues	616-44-755-17010	Miscellaneous Revenue	\$0	\$0	\$0	\$0
PW 616-44-755 (Solid Waste Special Revenue Fund) Exp	kpenses	616-44-755-33120	Special Department Expense	\$0	\$0	(\$325,000)	(\$325,000)
PW 616-44-755 (Solid Waste Special Revenue Fund) Exp	kpenses	616-44-755-60050	Landfill Reserve Expense	\$0	\$0	\$0	\$0
PW 616-44-755 (Solid Waste Special Revenue Fund) Exp	kpenses	616-44-755-60051	Landfill Closure Costs	(\$1,576,072)	(\$313,473)	\$0	(\$50,000)
PW 616-44-755 (Solid Waste Special Revenue Fund) Exp	kpenses	616-44-755-60100	Operating Transfers Out	(\$500,000)	\$0	(\$500,000)	(\$450,000)
PW 616-44-755 (Solid Waste Special Revenue Fund) Exp	kpenses	616-44-755-70250	Prior Period Adjustments	\$0	\$0	\$0	\$0
			Total Revenues	\$877,558	\$869,524	\$825,000	\$825,000
			Total Expenses		. ,		• •
			Net Cost	(\$1,198,514)	\$556,051	\$0	\$0

	_			FY 2020-21	FY 2021-22	FY 2022-23 Adopted	FY 2023-24 Recommended
Proposal	Туре	Account String	Account Name	Actuals	Actuals	Budget	Budget
PW 103-17-735 (Conway Ranch)	Revenues	103-17-735-14010	Interest Income	\$2	\$82	\$0	\$0
PW 103-17-735 (Conway Ranch)	Revenues	103-17-735-14050	Rental Income	\$0	\$0	\$0	\$0
PW 103-17-735 (Conway Ranch)	Revenues	103-17-735-15900	Oth: Other Govt Agencies	\$0	\$0	\$50,000	\$0
PW 103-17-735 (Conway Ranch)	Revenues	103-17-735-17010	Miscellaneous Revenue	\$0	\$1,960	\$2,300	\$2,500
PW 103-17-735 (Conway Ranch)	Revenues	103-17-735-18100	Operating Transfers In	\$100,000	\$16,000	\$15,000	\$37,953
PW 103-17-735 (Conway Ranch)	Expenses	103-17-735-21100	Permanent	\$0	(\$9,623)	(\$9,955)	(\$10,153)
PW 103-17-735 (Conway Ranch)	Expenses	103-17-735-21103	Education Add-on Pay	\$0	\$0	\$0	\$0
PW 103-17-735 (Conway Ranch)	Expenses	103-17-735-21104	Bilingual	\$0	\$0	\$0	\$0
PW 103-17-735 (Conway Ranch)	Expenses	103-17-735-21106	Cash-outs (Vac, SL, Comp)	\$0	\$0	\$0	\$0
PW 103-17-735 (Conway Ranch)	Expenses	103-17-735-21120	Overtime	\$0	\$0	\$0	\$0
PW 103-17-735 (Conway Ranch)	Expenses	103-17-735-21130	Auto Allowance	\$0	\$0	\$0	\$0
PW 103-17-735 (Conway Ranch)	Expenses	103-17-735-21410	Holiday Pay	\$0	\$0	\$0	\$0
PW 103-17-735 (Conway Ranch)	Expenses	103-17-735-22100	Other Employee Benefits	\$0	(\$1,002)	(\$277)	
PW 103-17-735 (Conway Ranch)	Expenses	103-17-735-22101	Medicare	\$0	\$0	\$0	(\$147)
PW 103-17-735 (Conway Ranch)	Expenses	103-17-735-22102	Social Security (FICA)	\$0	\$0	\$0	\$0
PW 103-17-735 (Conway Ranch)	Expenses	103-17-735-22103	401a Contributions	\$0	\$0	\$0	\$0
PW 103-17-735 (Conway Ranch)	Expenses	103-17-735-22105	State Disability	\$0	\$0	\$0	(\$122)
PW 103-17-735 (Conway Ranch)	Expenses	103-17-735-22106	Unemployment	\$0	\$0	\$0	(\$23)
PW 103-17-735 (Conway Ranch)	Expenses	103-17-735-22109	Cellphone Stipends	<b>\$</b> 0	\$0	\$0	(\$90)
PW 103-17-735 (Conway Ranch)	Expenses	103-17-735-22110	Health (Medical-Dental-Vision)	\$0	(\$2,165)	•	
PW 103-17-735 (Conway Ranch)	Expenses	103-17-735-22120	Pension	\$0	(\$1,030)		
PW 103-17-735 (Conway Ranch)	Expenses	103-17-735-22125	PRST Contribution	<b>\$</b> 0	\$0	\$0	\$0
PW 103-17-735 (Conway Ranch)	Expenses	103-17-735-30120	Uniform Allowance	\$0	\$0	\$0	\$0
PW 103-17-735 (Conway Ranch)	Expenses	103-17-735-30280	Telephone/Communications	\$0	(\$90)	•	
PW 103-17-735 (Conway Ranch)	Expenses	103-17-735-30500	Workers' Comp Ins Expense	\$0	\$0	\$0	\$0
PW 103-17-735 (Conway Ranch)	Expenses	103-17-735-30510	Liability Insurance Expense	(\$85,583)			(\$3)
PW 103-17-735 (Conway Ranch)	Expenses	103-17-735-31200	Equip Maintenance & Repair	\$0	\$0	\$0	\$0
PW 103-17-735 (Conway Ranch)	Expenses	103-17-735-31400	Building/Land Maint & Repair	(\$2,586)			
PW 103-17-735 (Conway Ranch)	Expenses	103-17-735-32010	TECHNOLOGY EXPENSES	\$0	\$0	\$0	\$0
PW 103-17-735 (Conway Ranch)	Expenses	103-17-735-32030	Copier Pool	\$0	\$0	\$0	\$0
PW 103-17-735 (Conway Ranch)	Expenses	103-17-735-32450	Contract Services	(\$10,000)		(\$51,500)	
PW 103-17-735 (Conway Ranch)	Expenses	103-17-735-32500	Professional & Specialized Ser	\$0	\$0	\$0	\$0
PW 103-17-735 (Conway Ranch)	Expenses	103-17-735-33120	Special Department Expense	(\$638)			
PW 103-17-735 (Conway Ranch)	Expenses	103-17-735-52010	Land & Improvements	\$0	\$0	\$0	\$0
PW 103-17-735 (Conway Ranch)	Expenses	103-17-735-53030	Capital Equipment, \$5,000+	\$0	\$0	\$0	\$0
PW 103-17-735 (Conway Ranch)	Expenses	103-17-735-60110	Civic Center Rent	\$0	\$0	\$0	\$0
100 17 700 (conway handing	Expenses	133 1, 733 30110	Citie deliter Helle	70	70	ÇÜ	70
			Total Revenues	\$100,002	\$18,042	\$67,300	\$40,453
			Total Expenses	(\$98,807)	(\$17,593)	(\$71,133)	(\$40,469)
			Net Cost	\$1,195	\$450	(\$3,833)	(\$16)

						FY 2022-23	FY 2023-24
				FY 2020-21	FY 2021-22	Adopted	Recommended
Proposal	Type	Account String	Account Name	Actuals	Actuals	Budget	Budget
PW 650-10-723 (Motor Pool)	Revenues	650-10-723-14010	Interest Income	\$19,006	\$16,017	\$20,000	\$20,000
PW 650-10-723 (Motor Pool)	Revenues	650-10-723-15900	Oth: Other Govt Agencies	\$0	\$181,497	\$50,000	\$0
PW 650-10-723 (Motor Pool)	Revenues	650-10-723-16198	Charges for Services - Fuel Surcharge	\$0	\$0	\$0	\$12,000
PW 650-10-723 (Motor Pool)	Revenues	650-10-723-16199	Charges for Services - Interfund Transfers	\$0	\$0	\$0	\$60,000
PW 650-10-723 (Motor Pool)	Revenues	650-10-723-16950	Inter-Fund Revenue	\$447,977	\$542,849	\$1,332,013	\$1,367,800
PW 650-10-723 (Motor Pool)	Revenues	650-10-723-16959	Inter-Fund Replacement Revenue	\$664,333	\$806,020	\$923,104	\$1,433,557
PW 650-10-723 (Motor Pool)	Revenues	650-10-723-17010	Miscellaneous Revenue	\$0	\$0	\$95,000	\$0
PW 650-10-723 (Motor Pool)	Revenues	650-10-723-17250	Judgments, Damages & Settlemen	\$19,891	\$16,834	\$0	\$0
PW 650-10-723 (Motor Pool)	Revenues	650-10-723-18010	Sale Of Surplus Assets	\$31,445	\$126,417	\$75,000	\$15,000
PW 650-10-723 (Motor Pool)	Revenues	650-10-723-18100	Operating Transfers In	\$530,617	\$745,632	\$223,000	\$280,000
PW 650-10-723 (Motor Pool)	Expenses	650-10-723-21100	Permanent	(\$236,149)	(\$289,223)	(\$296,054)	(\$324,608)
PW 650-10-723 (Motor Pool)	Expenses	650-10-723-21103	Education Add-on Pay	\$0	\$0	\$0	\$0
PW 650-10-723 (Motor Pool)	Expenses	650-10-723-21104	Bilingual	\$0	\$0	\$0	(\$150)
PW 650-10-723 (Motor Pool)	Expenses	650-10-723-21106	Cash-outs (Vac, SL, Comp)	\$0	\$0	\$0	\$0
PW 650-10-723 (Motor Pool)	Expenses	650-10-723-21120	Overtime	(\$658)	(\$374)	(\$1,000)	(\$302)
PW 650-10-723 (Motor Pool)	Expenses	650-10-723-21130	Auto Allowance	\$0	\$0	\$0	\$0
PW 650-10-723 (Motor Pool)	Expenses	650-10-723-21410	Holiday Pay	\$0	\$0	\$0	\$0
PW 650-10-723 (Motor Pool)	Expenses	650-10-723-22100	Other Employee Benefits	(\$31,129)	(\$30,086)	(\$12,720)	\$0
PW 650-10-723 (Motor Pool)	Expenses	650-10-723-22101	Medicare	\$0	\$0	\$0	(\$4 <i>,</i> 709)
PW 650-10-723 (Motor Pool)	Expenses	650-10-723-22102	Social Security (FICA)	\$0	\$0	\$0	\$0
PW 650-10-723 (Motor Pool)	Expenses	650-10-723-22103	401a Contributions	\$0	\$0	\$0	(\$3,874)
PW 650-10-723 (Motor Pool)	Expenses	650-10-723-22105	State Disability	\$0	\$0	\$0	(\$3,845)
PW 650-10-723 (Motor Pool)	Expenses	650-10-723-22106	Unemployment	\$0	\$0	\$0	(\$728)
PW 650-10-723 (Motor Pool)	Expenses	650-10-723-22109	Cellphone Stipends	\$0	\$0	\$0	(\$1,809)
PW 650-10-723 (Motor Pool)	Expenses	650-10-723-22110	Health (Medical-Dental-Vision)	(\$46,942)	(\$44,741)	(\$63,523)	(\$76,215)
PW 650-10-723 (Motor Pool)	Expenses	650-10-723-22120	Pension	(\$113,995)	\$165,466	(\$85,718)	(\$95,966)
PW 650-10-723 (Motor Pool)	Expenses	650-10-723-22125	PRST Contribution	\$0	\$0	\$0	\$0
PW 650-10-723 (Motor Pool)	Expenses	650-10-723-30120	Uniform Allowance	(\$356)	(\$628)	(\$2,500)	(\$2,500)
PW 650-10-723 (Motor Pool)	Expenses	650-10-723-30270	Administration Expense	\$0	\$0	\$0	\$0
PW 650-10-723 (Motor Pool)	Expenses	650-10-723-30280	Telephone/Communications	(\$1,405)	(\$1,298)	(\$1,431)	(\$1,500)
PW 650-10-723 (Motor Pool)	Expenses	650-10-723-30500	Workers' Comp Ins Expense	(\$1 <i>,</i> 385)	(\$5,158)	(\$1,309)	\$0
PW 650-10-723 (Motor Pool)	Expenses	650-10-723-30510	Liability Insurance Expense	(\$10,511)	(\$11,643)	(\$15,386)	(\$15,606)
PW 650-10-723 (Motor Pool)	Expenses	650-10-723-31200	Equip Maintenance & Repair	(\$203,605)			
PW 650-10-723 (Motor Pool)	Expenses	650-10-723-32000	Office Expense	(\$813)	(\$3,601)		• • • •
PW 650-10-723 (Motor Pool)	Expenses	650-10-723-32010	TECHNOLOGY EXPENSES	(\$2,086)		(\$6,475)	(\$5 <i>,</i> 447)
PW 650-10-723 (Motor Pool)	Expenses	650-10-723-32020	Technology Expense-Software Licenses	\$0	(\$900)	(\$13,200)	
PW 650-10-723 (Motor Pool)	Expenses	650-10-723-32030	Copier Pool	\$0	\$0	\$0	(\$300)
PW 650-10-723 (Motor Pool)	Expenses	650-10-723-32450	Contract Services	(\$3,892)		\$0	\$0
PW 650-10-723 (Motor Pool)	Expenses	650-10-723-32500	Professional & Specialized Ser	\$0	\$0	\$0	\$0
PW 650-10-723 (Motor Pool)	Expenses	650-10-723-32860	Rents & Leases - Other	\$0	\$0	\$0	(\$195,072)
PW 650-10-723 (Motor Pool)	Expenses	650-10-723-33010	Small Tools & Instruments	(\$2,437)			(\$8,500)
PW 650-10-723 (Motor Pool)	Expenses	650-10-723-33120	Special Department Expense	(\$2,250)			
PW 650-10-723 (Motor Pool)	Expenses	650-10-723-33350	Travel & Training Expense	(\$59)			
PW 650-10-723 (Motor Pool)	Expenses	650-10-723-33351	Vehicle Fuel Costs	(\$2,798)			(\$750,000)
PW 650-10-723 (Motor Pool)	Expenses	650-10-723-33360	Motor Pool Expense	\$0	\$0	\$0	\$0
PW 650-10-723 (Motor Pool)	Expenses	650-10-723-33600	Utilities	(\$7,102)			(\$11,000)
PW 650-10-723 (Motor Pool)	Expenses	650-10-723-39000	Depreciation Expense	\$0	\$0	\$0	\$0
PW 650-10-723 (Motor Pool)	Expenses	650-10-723-39005	Capital Asset Offset	\$0	\$0	\$0	\$0
PW 650-10-723 (Motor Pool)	Expenses	650-10-723-39010	Net Book Retired Assets	\$0	\$0	\$0	\$0
PW 650-10-723 (Motor Pool)	Expenses	650-10-723-53010	Capital Equipment: Vehicles	(\$407,159)	• • • • •		• • • •
PW 650-10-723 (Motor Pool)	Expenses	650-10-723-53020	Capital Equipment, Constructio	(\$553,835)		• • • • • • •	(\$1,517,928)
PW 650-10-723 (Motor Pool)	Expenses	650-10-723-53030	Capital Equipment, \$5,000+	(\$65,302)		(\$170,000)	
PW 650-10-723 (Motor Pool)	Expenses	650-10-723-60110	Civic Center Rent	\$0	\$0 (\$40.550)	\$0	\$0 (\$50.701)
PW 650-10-723 (Motor Pool)	Expenses	650-10-723-72960	A-87 Indirect Costs	(\$63,250)	(\$49,558)	(\$66,413)	(\$59,701)
			Total Revenues	\$1,713,269	\$2,435,266	\$2,718,117	\$3,188,357
			Total Expenses				(\$4,312,760)
			Fund Contribution	(\$43,848)		(\$1,576,612)	(\$1,124,403)
			Talla Collettibation	(+ 15,040)	7515,200	(+ 1,0 / 0,012)	(7-)-2 1,700)

FY 2022-23 FY 2023-24

					F1 2022-23	F1 2025-24
			FY 2020-21	FY 2021-22	Adopted	Recommended
Proposal	Type	Account String Account Name	Actuals	Actuals	Budget	Budget
PW 108-27-194 (Eastern Sierra Sustainable Recreation)	Revenues	108-27-194-1401C Interest Income	\$3,855	\$5,473	\$0	\$0
PW 108-27-194 (Eastern Sierra Sustainable Recreation)	Revenues	108-27-194-15202 St: Misc State Grants	\$0	\$0	\$122,100	\$192,000
PW 108-27-194 (Eastern Sierra Sustainable Recreation)	Revenues	108-27-194-1575C Fed: Geothermal Royalties	\$212,641	\$198,631	\$191,489	\$130,936
PW 108-27-194 (Eastern Sierra Sustainable Recreation)	Revenues	108-27-194-1590C Oth: Other Govt Agencies	\$0	\$0	\$37,997	\$86,189
PW 108-27-194 (Eastern Sierra Sustainable Recreation)	Revenues	108-27-194-1701C Miscellaneous Revenue	\$73,930	\$47,257	\$0	\$0
PW 108-27-194 (Eastern Sierra Sustainable Recreation)	Revenues	108-27-194-1810C Operating Transfers In	\$0	\$0	\$0	\$0
PW 108-27-194 (Eastern Sierra Sustainable Recreation)	Expenses	108-27-194-2110C Permanent	(\$50,122)	(\$93,515)	(\$147,600)	(\$167,095)
PW 108-27-194 (Eastern Sierra Sustainable Recreation)	Expenses	108-27-194-21103 Education Add-on Pay	\$0	\$0	\$0	\$0
PW 108-27-194 (Eastern Sierra Sustainable Recreation)	Expenses	108-27-194-21104 Bilingual	\$0	\$0	\$0	\$0
PW 108-27-194 (Eastern Sierra Sustainable Recreation)	Expenses	108-27-194-21106 Cash-outs (Vac, SL, Comp)	\$0	\$0	\$0	\$0
PW 108-27-194 (Eastern Sierra Sustainable Recreation)	Expenses	108-27-194-2113C Auto Allowance	\$0	\$0	\$0	\$0
PW 108-27-194 (Eastern Sierra Sustainable Recreation)	Expenses	108-27-194-2141C Holiday Pay	\$0	\$0	\$0	\$0
PW 108-27-194 (Eastern Sierra Sustainable Recreation)	Expenses	108-27-194-2210C Other Employee Benefits	(\$6,176)	(\$9,034)	(\$3,454)	\$0
PW 108-27-194 (Eastern Sierra Sustainable Recreation)	Expenses	108-27-194-22101 Medicare	\$0	\$0	\$0	(\$1,843)
PW 108-27-194 (Eastern Sierra Sustainable Recreation)	Expenses	108-27-194-22102 Social Security (FICA)	\$0	\$0	\$0	\$0
PW 108-27-194 (Eastern Sierra Sustainable Recreation)	Expenses	108-27-194-22103401a Contributions	\$0	\$0	\$0	\$0
PW 108-27-194 (Eastern Sierra Sustainable Recreation)	Expenses	108-27-194-22105 State Disability	\$0	\$0	\$0	(\$1,525)
PW 108-27-194 (Eastern Sierra Sustainable Recreation)	Expenses	108-27-194-22106 Unemployment	\$0	\$0	\$0	(\$292)
PW 108-27-194 (Eastern Sierra Sustainable Recreation)	Expenses	108-27-194-22109 Cellphone Stipends	\$0	\$0	\$0	\$0
PW 108-27-194 (Eastern Sierra Sustainable Recreation)	Expenses	108-27-194-2211C Health (Medical-Dental-Vision	(\$11,704)	(\$17,691)	(\$42,724)	(\$22,332)
PW 108-27-194 (Eastern Sierra Sustainable Recreation)	Expenses	108-27-194-2212C Pension	(\$17,590)	(\$20,045)	(\$36,009)	(\$37,557)
PW 108-27-194 (Eastern Sierra Sustainable Recreation)	Expenses	108-27-194-22125 PRST Contribution	\$0	\$0	\$0	\$0
PW 108-27-194 (Eastern Sierra Sustainable Recreation)	Expenses	108-27-194-3012C Uniform Allowance	\$0	\$0	\$0	\$0
PW 108-27-194 (Eastern Sierra Sustainable Recreation)	Expenses	108-27-194-3028C Telephone/Communications	(\$2,660)	(\$499)	\$0	(\$5,500)
PW 108-27-194 (Eastern Sierra Sustainable Recreation)	Expenses	108-27-194-3200C Office Expense	\$0	\$0	\$0	(\$2,000)
PW 108-27-194 (Eastern Sierra Sustainable Recreation)	Expenses	108-27-194-3201C TECHNOLOGY EXPENSES	\$0	\$0	(\$4,570)	(\$5,246)
PW 108-27-194 (Eastern Sierra Sustainable Recreation)	Expenses	108-27-194-3245C Contract Services	(\$8,618)	(\$14,289)	(\$100,100)	
PW 108-27-194 (Eastern Sierra Sustainable Recreation)	Expenses	108-27-194-3312C Special Department Expense	(\$59,391)	(\$35,808)	(\$3,400)	(\$50,000)
PW 108-27-194 (Eastern Sierra Sustainable Recreation)	Expenses	108-27-194-3335C Travel & Training Expense	\$0	\$0	\$0	(\$2,500)
PW 108-27-194 (Eastern Sierra Sustainable Recreation)	Expenses	108-27-194-33351 Vehicle Fuel Costs	(\$733)	(\$2,766)	(\$6,750)	
PW 108-27-194 (Eastern Sierra Sustainable Recreation)	Expenses	108-27-194-3336C Motor Pool Expense	(\$1,176)			(\$10,507)
PW 108-27-194 (Eastern Sierra Sustainable Recreation)	•	108-27-194-4701C Contributions To Other Gover		\$0	\$0	\$0
PW 108-27-194 (Eastern Sierra Sustainable Recreation)	Expenses	108-27-194-4702C Contributions To Non-Profit	(\$12,267)		(\$22,690)	
PW 108-27-194 (Eastern Sierra Sustainable Recreation)	Expenses	108-27-194-6010C Operating Transfers Out	\$0	\$0	(\$3,925)	
PW 108-27-194 (Eastern Sierra Sustainable Recreation)	•	108-27-194-6011C Civic Center Rent	<b>\$</b> 0	\$0	\$0	\$0
,	•				•	·
		Total Revenues	\$290,426	\$251,361	\$351,586	\$409,125
		Total Expenses				
			\$119,987	\$50,945	(\$19,636)	
			. ,	. ,	, -/	. , ,

# Public Works

Proposal	Туре	Account String	Account Name	FY 2020-21 Actuals	FY 2021-22 Actuals	FY 2022-23 Adopted Budget	FY 2023-24 Recommended Budget
PW 171-27-250 (DIF)	Revenues	171-27-250-14010	Interest Income	\$2,860	\$2,686	\$0	\$2,000
PW 171-27-250 (DIF)	Revenues	171-27-250-16700	Developer Impact Fees	\$0	\$0	\$0	\$0
PW 171-27-250 (DIF)	Revenues	171-27-250-17010	Miscellaneous Revenue	\$0	\$0	\$0	\$0
PW 171-27-250 (DIF)	Expenses	171-27-250-52010	Land & Improvements	\$0	\$0	\$0	\$0
			Total Revenues	\$2,860	\$2,686	\$0	\$2,000
			Total Expenses	\$0	\$0	\$0	\$0
			Net Cost	\$2,860	\$2,686	\$0	\$2,000

## **Capital Investments**

						FY 2022-23	FY 2023-24
				FY 2020-21	FY 2021-22	Adopted	Recommended
Proposal	Type	Account String	Account Name	Actuals	Actuals	Budget	Budget
CIP 190-18-725 (CIP)	Revenues	190-18-725-14010	Interest Income	\$0	\$0	\$0	\$0
CIP 190-18-725 (CIP)	Revenues	190-18-725-15050	St: Gb Air Pollution Cntl Dist	\$0	\$0	\$0	\$707,000
CIP 190-18-725 (CIP)	Revenues	190-18-725-15504	Fed: Cdbg Housing & Comm Devel	\$0	\$0	\$0	\$0
CIP 190-18-725 (CIP)	Revenues	190-18-725-15750	Fed: Geothermal Royalties	\$0	\$0	\$0	\$0
CIP 190-18-725 (CIP)	Revenues	190-18-725-15900	Oth: Other Govt Agencies	\$0	\$0	\$121,600	\$0
CIP 190-18-725 (CIP)	Revenues	190-18-725-17010	Miscellaneous Revenue	\$0	\$0	\$0	\$0
CIP 190-18-725 (CIP)	Revenues	190-18-725-17020	Prior Year Revenue	\$0	\$0	\$0	\$0
CIP 190-18-725 (CIP)	Revenues	190-18-725-17050	Donations & Contributions	\$300	\$200	\$0	\$0
CIP 190-18-725 (CIP)	Revenues	190-18-725-17180	Courthouse Construction Fund	\$75,998	\$0	\$180,000	\$200,000
CIP 190-18-725 (CIP)	Revenues	190-18-725-18100	Operating Transfers In	\$0	\$0	\$2	\$10,000
CIP 190-18-725 (CIP)	Expenses	190-18-725-31400	Building/Land Maint & Repair	(\$2,187)	(\$22,752)	\$0	\$0
CIP 190-18-725 (CIP)	Expenses	190-18-725-32500	Professional & Specialized Ser	\$0	\$0	\$0	\$0
CIP 190-18-725 (CIP)	Expenses	190-18-725-47010	Contributions To Other Governm	\$0	\$0	\$0	\$0
CIP 190-18-725 (CIP)	Expenses	190-18-725-52011	Buildings & Improvements	(\$180,528)	(\$129,460)	(\$332,002)	(\$385,000)
CIP 190-18-725 (CIP)	Expenses	190-18-725-53022	Fixed Assets: Buildings	\$0	(\$3,752)	\$0	\$0
CIP 190-18-725 (CIP)	Expenses	190-18-725-53023	Fixed Assets: Land	\$0	\$0	\$0	(\$707,000)
CIP 190-18-725 (CIP)	Expenses	190-18-725-60110	Civic Center Rent	\$0	\$0	\$0	\$0
			Total Revenues	\$76,298	\$200	\$301,602	\$917,000
			Total Expenses	(\$182,715)	(\$155,964)	(\$332,002)	(\$1,092,000)
			Fund Contribution	(\$106,417)	(\$155,764)	(\$30,400)	(\$175,000)

### **Capital Investments**

						FY 2022-23	FY 2023-24
				FY 2020-21	FY 2021-22	Adopted	Recommended
Proposal	Type	Account String	Account Name	Actuals	Actuals	Budget	Budget
CIP 192-22-460 (CIP Criminal Justice Fac	ili Revenues	192-22-460-14010	Interest Income	\$0	\$0	\$0	\$0
CIP 192-22-460 (CIP Criminal Justice Fac	ili Revenues	192-22-460-15415	St: SB844	\$0	\$0	\$25,000,000	\$0
CIP 192-22-460 (CIP Criminal Justice Fac	ili Revenues	192-22-460-15900	Oth: Other Govt Agencies	\$129,814	\$0	\$0	\$0
CIP 192-22-460 (CIP Criminal Justice Fac	ili Revenues	192-22-460-17040	In-kind Contributions	\$0	\$0	\$0	\$0
CIP 192-22-460 (CIP Criminal Justice Fac	ili Revenues	192-22-460-18000	Other Financing Sources	\$0	\$0	\$0	\$0
CIP 192-22-460 (CIP Criminal Justice Fac	ili Revenues	192-22-460-18100	Operating Transfers In	\$707,137	\$0	\$0	\$0
CIP 192-22-460 (CIP Criminal Justice Fac	ili Revenues	192-22-460-18150	Long Term Debt Proceeds	\$0	\$6,592,000	\$0	\$0
CIP 192-22-460 (CIP Criminal Justice Fac	ili Expenses	192-22-460-35210	Bond/Loan Interest	\$0	\$0	\$0	\$0
CIP 192-22-460 (CIP Criminal Justice Fac	ili Expenses	192-22-460-53022	Fixed Assets: Buildings	(\$338,698)	(\$853,035)	(\$30,937,152)	(\$2,000,000)
CIP 192-22-460 (CIP Criminal Justice Fac	ili Expenses	192-22-460-60045	Bond/Loan Principle Repayment	\$0	\$0	\$0	\$0
			Total Revenues	\$836,951	\$6,592,000	\$25,000,000	\$0
			Total Expenses	(\$338,698)	(\$853,035)	(\$30,937,152)	(\$2,000,000)
			Fund Contribution	\$498,252	\$5,738,965	(\$5,937,152)	(\$2,000,000)

## **Public Works Capital Investments**

					FY 2022-23	FY 2023-24
			FY 2020-21	FY 2021-22	Adopted	Recommended
Proposal Type	Account String	Account Name	Actuals	Actuals	Budget	Budget
IT CIP 191-18-001 (Emergency Communicati Rever	ues 191-18-001-14010	Interest Income	\$0	\$0	\$0	\$0
IT CIP 191-18-001 (Emergency Communicati Rever	ues 191-18-001-18100	Operating Transfers In	\$0	\$0	\$0	\$0
IT CIP 191-18-001 (Emergency Communicati Expen	ses 191-18-001-52011	Buildings & Improvements	\$0	\$0	\$0	\$0
IT CIP 191-18-001 (Emergency Communicati Exper	ses 191-18-001-53030	Capital Equipment, \$5,000+	(\$71,846)	(\$14,619)	(\$91,000)	(\$89,000)
IT CIP 191-18-001 (Emergency Communicati Expen	ses 191-18-001-60110	Civic Center Rent	\$0	\$0	\$0	\$0
		Total Revenues	\$ \$0	\$0	\$0	\$0
		Total Expenses	(\$71,846)	(\$14,619)	(\$91,000)	(\$89,000)
		Fund Contribution	(\$71,846)	(\$14,619)	(\$91,000)	(\$89,000)

						FY 2022-23	FY 2023-24
				FY 2020-21	FY 2021-22	Adopted	Recommended
Proposal	Туре	Account String	Account Name	Actuals	Actuals	Budget	Budget
SH 100-22-440 (Sheriff)	Revenues	100-22-440-15300	St: Cops	\$156,699	\$161,162	\$150,000	\$165,000
SH 100-22-440 (Sheriff)	Revenues	100-22-440-15310	St: Pub Safety-Prop 172 Sales	\$860,778	\$997,716	\$991,687	\$1,168,313
SH 100-22-440 (Sheriff)	Revenues	100-22-440-15330	St: Restitution 10% Rebate/CARPOS Rebate	\$243	\$145	\$150	\$150
SH 100-22-440 (Sheriff)	Revenues	100-22-440-15350	St: Rural Law Enforce Asst (Ab	\$500,000	\$500,000	\$500,000	\$500,000
SH 100-22-440 (Sheriff)	Revenues	100-22-440-15410	St: Off-Hwy Vehicle Grant	\$0	\$0	\$0	\$0
SH 100-22-440 (Sheriff)	Revenues	100-22-440-15470	St: Sheriff Post Reimbursement	\$44,164	\$34,610	\$30,000	\$30,000
SH 100-22-440 (Sheriff) SH 100-22-440 (Sheriff)	Revenues Revenues	100-22-440-15819 100-22-440-15900	Fed: Misc Fed Grants Oth: Other Govt Agencies	\$7,016 \$0	\$73 \$0	\$5,000 \$0	\$5,000 \$0
SH 100-22-440 (Sheriff)	Revenues	100-22-440-15300	Civil Process Service	\$464	\$4,474	\$5,000	\$5,000
SH 100-22-440 (Sheriff)	Revenues	100-22-440-16140	Concealed Weapons Permit Fees	\$2,781	\$2,560	\$2,000	\$3,500
SH 100-22-440 (Sheriff)	Revenues	100-22-440-16199	Charges for Services - Interfund Transfers	\$0	\$0	\$0	\$0
SH 100-22-440 (Sheriff)	Revenues	100-22-440-16230	Law Enforcement Services	\$0	\$0	\$0	\$0
SH 100-22-440 (Sheriff)	Revenues	100-22-440-16231	Law Enforce Fed Land Services	\$22,000	\$21,438	\$21,800	\$22,000
SH 100-22-440 (Sheriff)	Revenues	100-22-440-17010	Miscellaneous Revenue	\$6,080	\$3,409	\$3,000	\$3,500
SH 100-22-440 (Sheriff)	Revenues	100-22-440-17012	Property-Evidence Auction Proceeds	\$2,093	\$8,498	\$2,000	\$2,000
SH 100-22-440 (Sheriff)	Revenues	100-22-440-17120	Miscellaneous Reimbursements	\$25	\$0	\$0	\$0
SH 100-22-440 (Sheriff)	Revenues	100-22-440-17300	Restitution	\$0	\$20	\$0	\$0
SH 100-22-440 (Sheriff)	Revenues	100-22-440-18100	Operating Transfers In	\$0	\$0	\$0	\$0
SH 100-22-440 (Sheriff)	Expenses	100-22-440-21100	Permanent	(\$2,346,352)	(\$2,399,602)	(\$2,678,221)	(\$2,717,440)
SH 100-22-440 (Sheriff)	Expenses	100-22-440-21103	Education Add-on Pay	\$0	\$0	\$0	(\$225,723)
SH 100-22-440 (Sheriff)	Expenses	100-22-440-21104	Bilingual	\$0	\$0	\$0	(\$13,776)
SH 100-22-440 (Sheriff)	Expenses	100-22-440-21106	Cash-outs (Vac, SL, Comp)	\$0	\$0	\$0	(\$50,000)
SH 100-22-440 (Sheriff)	Expenses	100-22-440-21120	Overtime	(\$530,200)	(\$491,426)	(\$400,000)	(\$400,000)
SH 100-22-440 (Sheriff)	Expenses	100-22-440-21130	Auto Allowance	\$0	\$0	\$0	\$0
SH 100-22-440 (Sheriff)	Expenses	100-22-440-21410	Holiday Pay	(\$104,094)	• • • •	(\$137,236)	
SH 100-22-440 (Sheriff) SH 100-22-440 (Sheriff)	Expenses	100-22-440-22100 100-22-440-22101	Other Employee Benefits Medicare	(\$370,692)	(\$348,197)	(\$141,986)	\$0 (\$45,718)
SH 100-22-440 (Sheriff)	Expenses Expenses	100-22-440-22101		\$0 \$0	\$0 \$0	\$0 \$0	(343,718)
SH 100-22-440 (Sheriff)	Expenses	100-22-440-22103	401a Contributions	\$0 \$0	\$0 \$0	\$0 \$0	(\$74,249)
SH 100-22-440 (Sheriff)	Expenses	100-22-440-22105	State Disability	\$0	\$0	\$0	(\$35,321)
SH 100-22-440 (Sheriff)	Expenses	100-22-440-22106	Unemployment	\$0	\$0	\$0	(\$6,180)
SH 100-22-440 (Sheriff)	Expenses	100-22-440-22109	Cellphone Stipends	\$0	\$0	\$0	\$0
SH 100-22-440 (Sheriff)	Expenses	100-22-440-22110	Health (Medical-Dental-Vision)	(\$429,403)	(\$460,551)	(\$494,776)	(\$529,480)
SH 100-22-440 (Sheriff)	Expenses	100-22-440-22120	Pension	(\$971,327)	(\$998,541)	(\$1,287,092)	(\$1,421,575)
SH 100-22-440 (Sheriff)	Expenses	100-22-440-22125	PRST Contribution	\$0	\$0	(\$184,570)	
SH 100-22-440 (Sheriff)	Expenses	100-22-440-30120	Uniform Allowance	(\$1,630)	•	(\$3,600)	
SH 100-22-440 (Sheriff)	Expenses	100-22-440-30121	Special Uniform Supplies	(\$13,926)		(\$46,800)	
SH 100-22-440 (Sheriff)	Expenses	100-22-440-30280	Telephone/Communications	(\$73,757)		(\$69,519)	
SH 100-22-440 (Sheriff) SH 100-22-440 (Sheriff)	Expenses	100-22-440-30500 100-22-440-30510	Workers' Comp Ins Expense Liability Insurance Expense	(\$562,490) (\$188,379)		(\$614,750) (\$184,100)	
SH 100-22-440 (Sheriff)	Expenses Expenses	100-22-440-30310	Equip Maintenance & Repair	(\$15,340)		(\$184,100)	
SH 100-22-440 (Sheriff)	Expenses	100-22-440-31205	Technology Maintenance and Repair	(\$±3,5±0) \$0	\$0	(\$33, <u>2</u> 80) \$0	(\$34,000)
SH 100-22-440 (Sheriff)	Expenses	100-22-440-31400	Building/Land Maint & Repair	\$0	(\$85)	(\$1,000)	
SH 100-22-440 (Sheriff)	Expenses	100-22-440-31700	Membership Fees	(\$4,681)		(\$6,000)	•
SH 100-22-440 (Sheriff)	Expenses	100-22-440-32000	Office Expense	(\$19,350)	(\$19,400)	(\$23,150)	(\$20,000)
SH 100-22-440 (Sheriff)	Expenses	100-22-440-32010	TECHNOLOGY EXPENSES	(\$25,282)	(\$51,025)	(\$71,191)	(\$60,613)
SH 100-22-440 (Sheriff)	Expenses	100-22-440-32020	Technology Expense-Software Licenses	(\$61,330)		(\$88,645)	
SH 100-22-440 (Sheriff)	Expenses	100-22-440-32030	Copier Pool	\$0	\$0	(\$3,734)	
SH 100-22-440 (Sheriff)	Expenses	100-22-440-32450	Contract Services	\$0	\$0	\$0	\$0 (\$110.500)
SH 100-22-440 (Sheriff)	Expenses	100-22-440-32500 100-22-440-32800	Professional & Specialized Ser	(\$66,133)		(\$98,600)	
SH 100-22-440 (Sheriff) SH 100-22-440 (Sheriff)	Expenses Expenses	100-22-440-32950	Publications & Legal Notices Rents & Leases - Real Property	\$0 \$0	(\$1,645) \$0	(\$1,600) \$0	(\$1,600) \$0
SH 100-22-440 (Sheriff)	Expenses	100-22-440-32930	Special Department Expense	,50 (\$9,967)		۶۵ (\$4,550)	
SH 100-22-440 (Sheriff)	Expenses	100-22-440-33130	Spec Dept Expense-Ammunition	(\$12,763)		(\$24,530)	
SH 100-22-440 (Sheriff)	Expenses	100-22-440-33132	Spec Dept- Dare Program	(\$1,024)		(\$1,000)	
SH 100-22-440 (Sheriff)	Expenses	100-22-440-33138	Spec. Dept Investigations	\$0	\$0	(\$28,542)	
SH 100-22-440 (Sheriff)	Expenses		Travel & Training Expense	(\$53,062)	(\$84,336)	(\$115,800)	
SH 100-22-440 (Sheriff)	Expenses	100-22-440-33351	Vehicle Fuel Costs	(\$166,717)	(\$238,846)	(\$175,000)	(\$247,000)
SH 100-22-440 (Sheriff)	Expenses	100-22-440-33360	Motor Pool Expense	(\$504,209)	(\$519,331)	(\$680,695)	(\$745,843)
SH 100-22-440 (Sheriff)	Expenses	100-22-440-33600	Utilities	(\$72,648)		(\$50,000)	
SH 100-22-440 (Sheriff)	Expenses	100-22-440-53030	Capital Equipment, \$5,000+	\$0	(\$29,920)	\$0	(\$73,600)

## Sheriff

SH 100-22-440 (Sheriff)	Expenses	100-22-440-60110	Civic Center Rent		\$0	\$0	\$0	\$0
SH 100-22-440 (Sheriff)	Expenses	100-22-440-70500	Credit Card Clearing Account		\$67	\$0	\$0	\$0
SH 100-22-440 (Sheriff)	Expenses	100-22-440-72960	A-87 Indirect Costs		\$0	\$0	\$0	\$0
				<b>Total Revenues</b>	\$1,602,342	\$1,734,104	\$1,710,637	\$1,904,463
				<b>Total Expenses</b>	(\$6,604,687)	(\$6,926,485)	(\$7,651,968)	(\$8,488,856)
				Net Cost	(\$5,002,345)	(\$5,192,381)	(\$5,941,331)	(\$6,584,393)

Proposal	Type	Account String		FY 2020-21 Actuals	FY 2021-22 Actuals	FY 2022-23 Adopted Budget	FY 2023-24 Recommended Budget
SH 100-23-460 (Jail)	Revenues	100-23-460-15300	St: Cops	\$5,895	\$6,127	\$5,500	\$5,500
SH 100-23-460 (Jail)	Revenues	100-23-460-15471	St: Stc Training Reimbursement	\$10,727	\$12,168	\$12,168	\$12,008
SH 100-23-460 (Jail)	Revenues	100-23-460-15498	St: Misc State Revenue	\$99,713	\$0	\$0	\$0
SH 100-23-460 (Jail)	Revenues	100-23-460-15804	Fed: Scaap Grant - State Crimi	\$0	\$0	\$0 \$0	\$0
SH 100-23-460 (Jail)	Revenues	100-23-460-15900	Oth: Other Govt Agencies	\$0	\$0	\$0	\$200,000
SH 100-23-460 (Jail)	Revenues	100-23-460-16230	Law Enforcement Services	\$405,510	\$400,040	\$438,088	\$471,202
SH 100-23-460 (Jail)	Revenues	100-23-460-16750	Jail Provided Meals	\$05,510	\$400,040	\$430,000	\$471,202
SH 100-23-460 (Jail)	Revenues	100-23-460-16760	Inmate-Initiated Medical Visit Fee (\$3 PC 4011.1)	\$0 \$0	\$0 \$0	\$0 \$0	\$0 \$0
SH 100-23-460 (Jail)	Revenues	100-23-460-18100	Operating Transfers In	\$0 \$0	\$4,173	\$0 \$0	\$0 \$0
311 100-23-400 (Jali)	Nevenues	100-23-400-18100	Operating transfers in	Ş0	74,173	γU	<b>30</b>
SH 100-23-460 (Jail)	Expenses	100-23-460-21100	Permanent	(\$1,031,360)			
SH 100-23-460 (Jail)	Expenses	100-23-460-21103	Education Add-on Pay	\$0	\$0	\$0	(\$41,344)
SH 100-23-460 (Jail)	Expenses	100-23-460-21104	Bilingual	\$0	\$0	\$0	(\$17,341)
SH 100-23-460 (Jail)	Expenses	100-23-460-21106	Cash-outs (Vac, SL, Comp)	\$0	\$0	\$0	(\$50,000)
SH 100-23-460 (Jail)	Expenses	100-23-460-21120	Overtime	(\$297,854)	(\$316,651)	(\$350,000)	(\$300,000)
SH 100-23-460 (Jail)	Expenses	100-23-460-21130	Auto Allowance	\$0	\$0	\$0	\$0
SH 100-23-460 (Jail)	Expenses	100-23-460-21410	Holiday Pay	(\$69,120)	(\$69,471)	(\$87,237)	(\$103,981)
SH 100-23-460 (Jail)	Expenses	100-23-460-22100	Other Employee Benefits	(\$119,069)	(\$109,770)	(\$57,375)	\$0
SH 100-23-460 (Jail)	Expenses	100-23-460-22101	Medicare	\$0	\$0	\$0	(\$25,164)
SH 100-23-460 (Jail)	Expenses	100-23-460-22102	Social Security (FICA)	\$0	\$0	\$0	\$0
SH 100-23-460 (Jail)	Expenses	100-23-460-22103	401a Contributions	\$0	\$0	\$0	(\$20,474)
SH 100-23-460 (Jail)	Expenses	100-23-460-22105	State Disability	\$0	\$0	\$0	(\$20,532)
SH 100-23-460 (Jail)	Expenses	100-23-460-22106	Unemployment	\$0	\$0	\$0	(\$3,838)
SH 100-23-460 (Jail)	Expenses	100-23-460-22109	Cellphone Stipends	\$0	\$0	\$0	(\$300)
SH 100-23-460 (Jail)	Expenses	100-23-460-22110	Health (Medical-Dental-Vision)	(\$326,052)	(\$334,180)	(\$430,523)	(\$393,728)
SH 100-23-460 (Jail)	Expenses	100-23-460-22120	Pension	(\$395,513)	(\$483,086)	(\$449,706)	(\$470,902)
SH 100-23-460 (Jail)	Expenses	100-23-460-22125	PRST Contribution	\$0	\$0	(\$100,062)	(\$108,426)
SH 100-23-460 (Jail)	Expenses	100-23-460-30110	Clothing/Personal Supplies	(\$2,694)	(\$3,567)	(\$5,000)	(\$5,000)
SH 100-23-460 (Jail)	Expenses	100-23-460-30120	Uniform Allowance	(\$11,796)			
SH 100-23-460 (Jail)	Expenses	100-23-460-30122	Uniform/Safety Gear	(\$2,190)			
SH 100-23-460 (Jail)	Expenses	100-23-460-30280	Telephone/Communications	(\$294)			
SH 100-23-460 (Jail)	Expenses	100-23-460-30300	Food Expenses	(\$145,415)			
SH 100-23-460 (Jail)	Expenses	100-23-460-30350	Household Expenses	(\$9,087)			
SH 100-23-460 (Jail)	Expenses	100-23-460-30500	Workers' Comp Ins Expense	(\$82,790)			
SH 100-23-460 (Jail)	Expenses	100-23-460-30510	Liability Insurance Expense	(\$21,094)			
SH 100-23-460 (Jail)	Expenses	100-23-460-31200	Equip Maintenance & Repair	(\$21,947)			
SH 100-23-460 (Jail)	Expenses	100-23-460-31205	Technology Maintenance and Repair	\$0	\$0	\$0	(\$8,600)
SH 100-23-460 (Jail)	Expenses	100-23-460-31400	Building/Land Maint & Repair	(\$174)			
SH 100-23-460 (Jail)	Expenses	100-23-460-31530	Medical/Dental & Lab Supplies	(\$73,511)		(\$100,000)	
SH 100-23-460 (Jail)	Expenses	100-23-460-31700	Membership Fees	\$0	(\$479)		
SH 100-23-460 (Jail)	Expenses	100-23-460-32000	Office Expense	(\$8,596)			
SH 100-23-460 (Jail)	Expenses	100-23-460-32010	TECHNOLOGY EXPENSES	(\$28,253)			
SH 100-23-460 (Jail)	Expenses	100-23-460-32020	Technology Expense-Software Licenses	(\$2,703)		(\$3,700)	
SH 100-23-460 (Jail)	Expenses	100-23-460-32030	Copier Pool	\$0	\$0	(\$2,900)	
SH 100-23-460 (Jail)	Expenses	100-23-460-32500	Professional & Specialized Ser	(\$26,514)			
SH 100-23-460 (Jail)	Expenses	100-23-460-33120	Special Department Expense	(\$3,933)			
SH 100-23-460 (Jail)	Expenses	100-23-460-33130	Spec Dept Expense-Ammunition	\$0	(\$4,596)		
SH 100-23-460 (Jail)	Expenses	100-23-460-33350	Travel & Training Expense	(\$55,861)		(\$81,100)	
SH 100-23-460 (Jail)	Expenses	100-23-460-33351	Vehicle Fuel Costs	(\$101)		(\$25,000)	
SH 100-23-460 (Jail)	Expenses	100-23-460-33360	Motor Pool Expense	(\$101)	\$0 \$0	(\$20,355)	
SH 100-23-460 (Jail)	Expenses	100-23-460-33600	Utilities	\$0 \$0	\$0 \$0	(\$20,333) (\$54,000)	
311 100-23-400 (Jall)	Lypenses	100 23-400-33000	oundes	υÇ	Ų	(454,000)	(२०७,440)
			Total Revenues	\$521,845	\$422,508	\$455,756	\$688,710
			Total Expenses			(\$3,549,743)	
			Net Cost	(\$2,214,076)	(\$2,336,140)	(\$3,093,987)	(\$3,287,237)

FY 2022-23 FY 2023-24

\$11,534

(\$509)

\$0

FY 2020-21 FY 2021-22 Adopted Recommended **Proposal** Account Name **Actuals** Actuals **Budget** Budget Type **Account String** \$779,291 SH 100-22-455 (Court Security) 100-22-455-18100 Operating Transfers In \$548,181 \$584,117 \$757,454 Revenues SH 100-22-455 (Court Security) Expenses 100-22-455-21100 Permanent (\$320,995) (\$339,232) (\$436,466) (\$422,555) SH 100-22-455 (Court Security) Expenses 100-22-455-21103 Education Add-on Pay \$0 \$0 \$0 (\$15,545)(\$41,998) SH 100-22-455 (Court Security) **Expenses** 100-22-455-21120 Overtime (\$1,325)(\$42,000) (\$21,000)100-22-455-21410 Holiday Pay (\$6,686)(\$6,700)(\$7,605) (\$7,757) SH 100-22-455 (Court Security) Expenses 100-22-455-22100 Other Employee Benefits (\$30,635)(\$29,379)(\$17,388)\$0 SH 100-22-455 (Court Security) Expenses 100-22-455-22101 Medicare \$0 SH 100-22-455 (Court Security) Expenses \$0 \$0 (\$6,465)100-22-455-22102 Social Security (FICA) \$0 \$0 \$0 (\$4,910)SH 100-22-455 (Court Security) **Expenses** SH 100-22-455 (Court Security) 100-22-455-22103 401a Contributions \$0 \$0 \$0 Expenses (\$303)SH 100-22-455 (Court Security) **Expenses** 100-22-455-22105 State Disability \$0 \$0 \$0 (\$5,174)\$0 \$0 SH 100-22-455 (Court Security) Expenses 100-22-455-22106 Unemployment \$0 (\$955)(\$20,471)SH 100-22-455 (Court Security) **Expenses** 100-22-455-22110 Health (Medical-Dental-Vision) (\$39,467) (\$38,323)(\$38,991)SH 100-22-455 (Court Security) 100-22-455-22120 Pension (\$81,152)(\$83,829) (\$111,537) (\$115,895) Expenses 100-22-455-22125 PRST Contribution SH 100-22-455 (Court Security) **Expenses** \$0 \$0 (\$32,034)(\$29,714)SH 100-22-455 (Court Security) **Expenses** 100-22-455-30120 Uniform Allowance (\$1,137)(\$1,102)(\$2,000)(\$2,000)SH 100-22-455 (Court Security) Expenses 100-22-455-30500 Workers' Comp Ins Expense (\$6,240)(\$7,580) (\$6,020) (\$10,781)SH 100-22-455 (Court Security) Expenses 100-22-455-30510 Liability Insurance Expense (\$3,113)(\$3,379) (\$2,438) (\$6,398) (\$9,000)SH 100-22-455 (Court Security) Expenses 100-22-455-31200 Equip Maintenance & Repair (\$4,198)\$0 (\$21,000) (\$20,796)(\$14,282)SH 100-22-455 (Court Security) 100-22-455-32010 TECHNOLOGY EXPENSES (\$46,213) (\$11,043) Expenses SH 100-22-455 (Court Security) 100-22-455-32500 Professional & Specialized Ser \$0 \$0 (\$550) \$0 Expenses \$0 SH 100-22-455 (Court Security) **Expenses** 100-22-455-32800 Publications & Legal Notices \$0 \$0 \$0 SH 100-22-455 (Court Security) **Special Department Expense** \$0 \$0 100-22-455-33120 (\$154)(\$500) Expenses SH 100-22-455 (Court Security) 100-22-455-33350 Travel & Training Expense (\$11,777)(\$6,219) (\$25,000)Expenses (\$13,100)SH 100-22-455 (Court Security) 100-22-455-33351 Vehicle Fuel Costs (\$3,209)(\$4,567)(\$4,000) (\$5,000) Expenses **Expenses** 100-22-455-33360 Motor Pool Expense (\$9,622)(\$12,000) SH 100-22-455 (Court Security) (\$10,885)(\$16,237)**Total Revenues** \$548,181 \$584,117 \$757,454 \$779,291 **Total Expenses** (\$548,189) (\$757,963)(\$584,117) (\$767,757)

**Net Cost** 

(\$8)

						FY 2022-23	FY 2023-24
				FY 2020-21	FY 2021-22	Adopted	Recommended
Proposal	Type	Account String	Account Name	Actuals	Actuals	Budget	Budget
SH 100-27-450 (Search and Rescue)	Revenues	100-27-450-16260	O Sar Recovery Fees	\$0	\$0	\$0	\$0
SH 100-27-450 (Search and Rescue)	Revenues	100-27-450-17020	O Prior Year Revenue	\$0	\$0	\$0	\$0
SH 100-27-450 (Search and Rescue)	Revenues	100-27-450-17050	Donations & Contributions	\$0	\$0	\$0	\$0
SH 100-27-450 (Search and Rescue)	Expenses	100-27-450-30280	Telephone/Communications	(\$5,443)	(\$5,513)	(\$6,000)	(\$6,000)
SH 100-27-450 (Search and Rescue)	Expenses	100-27-450-30300	O Food Expenses	(\$1,199)	(\$1,602)	(\$3,475)	(\$3,500)
SH 100-27-450 (Search and Rescue)	Expenses	100-27-450-31200	D Equip Maintenance & Repair	(\$4,193)	(\$2,022)	(\$4,000)	(\$4,000)
SH 100-27-450 (Search and Rescue)	Expenses	100-27-450-31400	D Building/Land Maint & Repair	\$0	\$0	\$0	\$0
SH 100-27-450 (Search and Rescue)	Expenses	100-27-450-32950	Rents & Leases - Real Property	\$0	\$0	\$0	\$0
SH 100-27-450 (Search and Rescue)	Expenses	100-27-450-33120	O Special Department Expense	(\$1,975)	(\$2,258)	(\$3,000)	(\$3,000)
SH 100-27-450 (Search and Rescue)	Expenses	100-27-450-33350	O Travel & Training Expense	(\$1,080)	(\$9,838)	(\$10,000)	(\$9,832)
SH 100-27-450 (Search and Rescue)	Expenses	100-27-450-33351	1 Vehicle Fuel Costs	(\$2,128)	(\$1,744)	(\$5,157)	(\$8,000)
SH 100-27-450 (Search and Rescue)	Expenses	100-27-450-33360	O Motor Pool Expense	(\$3,889)	(\$4,499)	(\$7,700)	(\$5,000)
			Total Revenues	<b>s</b> \$0	\$0	\$0	\$0
			Total Expenses	(\$19,908)	(\$27,476)	(\$39,332)	(\$39,332)
			Net Cost	t (\$19,908)	(\$27,476)	(\$39,332)	(\$39,332)

FY 2022-23 FY 2023-24

				FY 2020-21	FY 2021-22	Adopted	Recommended
Proposal	Type	Account String	Account Name	Actuals	Actuals	Budget	Budget
SH 100-22-445 (Boating Law Enforcement)	Revenues	100-22-445-15420	St: Boat Safety	\$197,296	\$132,315	\$131,065	\$131,065
SH 100-22-445 (Boating Law Enforcement)	Revenues	100-22-445-15421	St: Boat Grant	\$0	\$0	\$0	\$0
SH 100-22-445 (Boating Law Enforcement)	Revenues	100-22-445-15801	Ca Dept Of Boating & Waterways	\$0	\$0	\$109,850	\$109,850
SH 100-22-445 (Boating Law Enforcement)	Expenses	100-22-445-21100	Permanent	(\$51,979)	(\$54,969)	(\$27,809)	(\$40,000)
SH 100-22-445 (Boating Law Enforcement)	Expenses	100-22-445-21120	Overtime	(\$24,535)	(\$28,298)	(\$60,350)	(\$44,919)
SH 100-22-445 (Boating Law Enforcement)	Expenses	100-22-445-21410	Holiday Pay	(\$3,195)	(\$3,395)	(\$1,724)	(\$4,000)
SH 100-22-445 (Boating Law Enforcement)	Expenses	100-22-445-22100	Other Employee Benefits	(\$6,461)	(\$5,561)	(\$2,824)	(\$2,824)
SH 100-22-445 (Boating Law Enforcement)	Expenses	100-22-445-22110	Health (Medical-Dental-Vision)	(\$15,536)	(\$12,126)	(\$6,712)	(\$10,000)
SH 100-22-445 (Boating Law Enforcement)	Expenses	100-22-445-22120	Pension	(\$11,043)	(\$11,151)	(\$6,111)	(\$10,000)
SH 100-22-445 (Boating Law Enforcement)	Expenses	100-22-445-30120	Uniform Allowance	\$0	\$0	\$0	\$0
SH 100-22-445 (Boating Law Enforcement)	Expenses	100-22-445-30280	Telephone/Communications	\$0	\$0	\$0	\$0
SH 100-22-445 (Boating Law Enforcement)	Expenses	100-22-445-30500	Workers' Comp Ins Expense	(\$1,248)	\$0	(\$1,309)	(\$1,309)
SH 100-22-445 (Boating Law Enforcement)	Expenses	100-22-445-30510	Liability Insurance Expense	(\$1,215)	(\$604)	(\$1,113)	(\$1,113)
SH 100-22-445 (Boating Law Enforcement)	Expenses	100-22-445-31200	Equip Maintenance & Repair	\$0	(\$65)	(\$1,000)	(\$1,000)
SH 100-22-445 (Boating Law Enforcement)	Expenses	100-22-445-32000	Office Expense	\$0	\$0	(\$214)	\$0
SH 100-22-445 (Boating Law Enforcement)	Expenses	100-22-445-32010	TECHNOLOGY EXPENSES	\$0	\$0	\$0	\$0
SH 100-22-445 (Boating Law Enforcement)	Expenses	100-22-445-32030	Copier Pool	\$0	\$0	\$0	\$0
SH 100-22-445 (Boating Law Enforcement)	Expenses	100-22-445-32500	Professional & Specialized Ser	\$0	\$0	\$0	\$0
SH 100-22-445 (Boating Law Enforcement)	Expenses	100-22-445-32860	Rents & Leases - Other	(\$5,400)	(\$5,400)	(\$5,400)	(\$5,400)
SH 100-22-445 (Boating Law Enforcement)	Expenses	100-22-445-33120	Special Department Expense	\$0	\$0	\$0	\$0
SH 100-22-445 (Boating Law Enforcement)	Expenses	100-22-445-33350	Travel & Training Expense	\$0	\$0	(\$8,000)	(\$2,000)
SH 100-22-445 (Boating Law Enforcement)	Expenses	100-22-445-33351	Vehicle Fuel Costs	(\$3,056)	(\$2,959)	(\$2,500)	(\$2,500)
SH 100-22-445 (Boating Law Enforcement)	Expenses	100-22-445-33352	Boat Fuel Costs	(\$176)	\$0	(\$1,500)	(\$1,500)
SH 100-22-445 (Boating Law Enforcement)	Expenses	100-22-445-33360	Motor Pool Expense	(\$6,070)	(\$4,257)	(\$4,000)	(\$4,000)
SH 100-22-445 (Boating Law Enforcement)	Expenses	100-22-445-33600	Utilities	(\$203)	(\$210)	(\$500)	(\$500)
SH 100-22-445 (Boating Law Enforcement)	Expenses	100-22-445-53030	Capital Equipment, \$5,000+	\$0	\$0	(\$109,850)	(\$109,850)
SH 100-22-445 (Boating Law Enforcement)	Expenses	100-22-445-72960	A-87 Indirect Costs	\$0	\$0	\$0	\$0
			Total Revenues		\$132,315	\$240,915	\$240,915
			Total Expenses		(\$128,994)	(\$240,915)	(\$240,915)
			Net Cost	\$67,178	\$3,321	(\$0)	\$0

Dranasal	Tuno	Account String	Account Name	FY 2020-21	FY 2021-22	FY 2022-23 Adopted	FY 2023-24 Recommended
Proposal	Туре	Account String	Account Name	Actuals	Actuals	Budget	Budget
SH 144-22-440 (Mono ABX83 DNA ID)	Revenues	144-22-440-17010	Miscellaneous Revenue	\$30,283	\$23,425	\$0	\$0
SH 144-22-440 (Mono ABX83 DNA ID)	Expenses	144-22-440-20010	Expenditures	(\$5,196)	\$0	\$0	\$0
			Total Revenues	\$30,283	\$23,425	\$0	\$0
			Total Expenses	(\$5,196)	\$0	\$0	\$0
			Net Cost	\$25,087	\$23,425	\$0	\$0

					FY 2022-23	FY 2023-24
			FY 2020-21	FY 2021-22	Adopted	Recommended
Proposal Type	Account String	Account Name	Actuals	Actuals	Budget	Budget
SH 145-22-440 (Off Highway Vehicle Fund) Reven		Off-Hwy Vehicle License Fees	\$17,766	\$15,547	\$16,340	\$16,340
SH 145-22-440 (Off Highway Vehicle Fund) Reven	ues 145-22-440-14010	Interest Income	\$490	\$506	\$0	\$0
SH 145-22-440 (Off Highway Vehicle Fund) Reven	ues 145-22-440-15410	St: Off-Hwy Vehicle Grant	\$26,416	\$34,710	\$33,175	\$36,548
SH 145-22-440 (Off Highway Vehicle Fund) Reven	ues 145-22-440-18010	Sale Of Surplus Assets	\$0	\$0	\$0	\$0
SH 145-22-440 (Off Highway Vehicle Fund) Reven	ues 145-22-440-18100	Operating Transfers In	\$0	\$0	\$0	\$0
		_		(4	4	
SH 145-22-440 (Off Highway Vehicle Fund) Expen			\$0	(\$11,170)		\$0
SH 145-22-440 (Off Highway Vehicle Fund) Expen	ses 145-22-440-21120	Overtime	(\$10,894)	• • • •	• • •	• • • •
SH 145-22-440 (Off Highway Vehicle Fund) Expen	ses 145-22-440-21410	Holiday Pay	\$0	(\$680)	\$0	\$0
SH 145-22-440 (Off Highway Vehicle Fund) Expen	ses 145-22-440-22100	Other Employee Benefits	\$0	(\$1,522)	\$0	\$0
SH 145-22-440 (Off Highway Vehicle Fund) Expen	ses 145-22-440-22110	Health (Medical-Dental-Vision)	\$0	(\$2,148)	\$0	\$0
SH 145-22-440 (Off Highway Vehicle Fund) Expen	ses 145-22-440-22120	Pension	\$0	(\$2,090)	\$0	\$0
SH 145-22-440 (Off Highway Vehicle Fund) Expen	ses 145-22-440-31200	Equip Maintenance & Repair	(\$4,270)	(\$4,512)	(\$5,000)	(\$8,300)
SH 145-22-440 (Off Highway Vehicle Fund) Expen	ses 145-22-440-32950	Rents & Leases - Real Property	(\$5,400)	(\$5,400)	(\$5,400)	(\$5,400)
SH 145-22-440 (Off Highway Vehicle Fund) Expen	ses 145-22-440-33351	Vehicle Fuel Costs	(\$123)	(\$501)	(\$745)	(\$1,300)
SH 145-22-440 (Off Highway Vehicle Fund) Expen	ses 145-22-440-33360	Motor Pool Expense	\$0	\$0	(\$744)	(\$700)
SH 145-22-440 (Off Highway Vehicle Fund) Expen	ses 145-22-440-33600	Utilities	\$0	\$0	\$0	\$0
SH 145-22-440 (Off Highway Vehicle Fund) Expen	ses 145-22-440-53030	Capital Equipment, \$5,000+	\$0	\$0	\$0	\$0
SH 145-22-440 (Off Highway Vehicle Fund) Expen	ses 145-22-440-60110	Civic Center Rent	\$0	\$0	\$0	\$0
			444.674	450 750	440 545	452.000
		Total Revenues	\$44,671	\$50,762	\$49,515	\$52,888
		Total Expenses	(\$20,687)			
		Net Cost	\$23,985	\$7,918	\$0	\$0

						FY 2022-23	FY 2023-24
				FY 2020-21	FY 2021-22	Adopted	Recommended
Proposal	Type	Account String	Account Name	Actuals	Actuals	Budget	Budget
SH 146-22-455 (Court Security 2011 Realignment)	Revenues	146-22-455-14010	Interest Income	\$10,604	\$10,041	\$0	\$0
SH 146-22-455 (Court Security 2011 Realignment)	Revenues	146-22-455-15437	Realignment Backfill Support	\$33,748	\$0	\$0	\$0
SH 146-22-455 (Court Security 2011 Realignment)	Revenues	146-22-455-15443	St: 2011 Realignment	\$583,372	\$609,182	\$606,128	\$618,770
SH 146-22-455 (Court Security 2011 Realignment)	Revenues	146-22-455-18100	Operating Transfers In	\$0	\$0	\$0	\$0
SH 146-22-455 (Court Security 2011 Realignment)	Expenses	146-22-455-60100	Operating Transfers Out	(\$612,235)	(\$657,714)	(\$779,291)	(\$757,454)
			Total Revenues	\$627,724	\$619,223	\$606,128	\$618,770
			Total Expenses	(\$612,235)	(\$657,714)	(\$779,291)	(\$757,454)
			Net Cost	\$15,489	(\$38,491)	(\$173,163)	(\$138,684)

						FY 2022-23	FY 2023-24
				FY 2020-	FY 2021-22	Adopted	Recommended
Proposal Ty	уре	Account String	Account Name	21 Actuals	actuals	Budget	Budget
SH 720-23-000 (Inmate Welfare Trust) Re	levenues	720-23-460-14010	Interest Income	\$0	\$0	\$0	\$0
SH 720-23-000 (Inmate Welfare Trust) Re	levenues	720-23-460-17010	) Miscellaneous Revenue	\$459	\$26,781	\$37,500	\$27,000
SH 720-23-000 (Inmate Welfare Trust) Re	Revenues	720-23-460-18100	Operating Transfers In	\$0	\$0	\$0	\$0
SH 720-23-000 (Inmate Welfare Trust) Ex	xpenses	720-23-460-20010	) Expenditures	\$0	(\$16,503)	(\$18,000)	(\$18,000)
SH 720-23-000 (Inmate Welfare Trust) Ex	•		•	· ·	(\$2,852)	• • • •	• • • • •
SH 720-23-000 (Inmate Welfare Trust) Ex	•		· ·	· ·	(\$406)		• • • •
SH 720-23-000 (Inmate Welfare Trust) Ex	xpenses	720-23-460-31406	Building/Land Maint & Repair-Inma	\$0	\$0	(\$200)	(\$200)
SH 720-23-000 (Inmate Welfare Trust) Ex	xpenses	720-23-460-32506	5 Professional & Specialized Ser-Inma	\$0	(\$254)	(\$500)	(\$500)
SH 720-23-000 (Inmate Welfare Trust) Ex	xpenses	720-23-460-32800	Publications & Legal Notices	\$0	\$0	\$0	\$0
SH 720-23-000 (Inmate Welfare Trust) Ex	xpenses	720-23-460-33016	S Small Tools & Instruments-Inmate V	\$0	(\$95)	(\$300)	(\$300)
SH 720-23-000 (Inmate Welfare Trust) Ex	xpenses	720-23-460-33126	Spec Dept-Inmate Welfare	\$0	(\$13,799)	(\$15,000)	(\$15,000)
			Total Revenues	\$459	\$26,781	\$37,500	\$27,000
			Total Expenses		(\$33,910)		
			Net Cost	\$459	(\$7,129)	\$0	(\$10,500)

						FY 2022-23	FY 2023-24
				FY 2020-21	FY 2021-22	Adopted	Recommended
Proposal	Type	Account String	Account Name	Actuals	Actuals	Budget	Budget
SH 147-23-460 (Medicated Assisted Treatment)	Revenues	147-23-460-1401	Interest Income	\$389	\$183	\$0	\$0
SH 147-23-460 (Medicated Assisted Treatment)	Revenues	147-23-460-1580	Medication-Assisted Treatment (	\$0	\$50,000	\$0	\$0
SH 147-23-460 (Medicated Assisted Treatment)	Expenses	147-23-460-2110	Permanent	\$0	\$0	\$0	\$0
SH 147-23-460 (Medicated Assisted Treatment)	Expenses	147-23-460-3250	Professional & Specialized Ser	\$0	\$0	\$0	\$0
SH 147-23-460 (Medicated Assisted Treatment)	Expenses	147-23-460-6010	Operating Transfers Out	(\$44,725)	(\$34,320)	(\$15,800)	\$0
			Total Revenues	\$389	\$50,183	\$0	\$0
			Total Expenses	(\$44,725)	(\$34,320)	(\$15,800)	\$0
		•	Net Cost	(\$44,336)	\$15,863	(\$15,800)	\$0

						FY 2022-23	FY 2023-24
				FY 2020-21	FY 2021-22	Adopted	Recommended
Proposal	Туре	Account String	Account Name	Actuals	Actuals	Budget	Budget
SH 140-22-440 (CalAIM PATh)	Revenues	140-22-440-14010	Interest Income	\$1	\$1	\$0	\$0
SH 140-22-440 (CalAIM PATh)	Revenues	140-22-440-15495	St: CalAIM PATH grant	\$0	\$0	\$50,000	\$0
SH 140-22-440 (CalAIM PATh)	Revenues	140-22-440-17010	Miscellaneous Revenue	\$0	\$0	\$0	\$0
SH 140-22-440 (CalAIM PATh)	Expenses	140-22-440-20010	Expenditures	\$0	(\$102)	\$0	(\$50,000)
SH 140-22-440 (CalAIM PATh)	Expenses	140-22-440-60010	Description pending	\$0	\$0	\$0	\$0
SH 140-22-440 (CalAIM PATh)	Expenses	140-22-440-60100	Operating Transfers Out	\$0	\$0	(\$50,000)	\$0
			Total Revenues	\$ \$1	\$1	\$50,000	\$0
			Total Expenses	\$0	(\$102)	(\$50,000)	(\$50,000)
			Net Cost	\$1	(\$101)	\$0	(\$50,000)

## Sheriff

						FY 2022-23	FY 2023-24	
				FY 2020-21	FY 2021-22	Adopted	Recommended	
Proposal	Type	Account String	Account Name	Actuals	Actuals	Budget	Budget	
SH 141-22-440 (Fingerprint)	Expenses	141-22-440-20010	Expenditures	(\$2,362)	(\$3,900)	\$0	\$0	0
			<b>Total Revenues</b>	\$0	\$0	\$0	\$(	0
			<b>Total Expenses</b>	(\$2,362)	(\$3,900)	\$0	\$(	0
			Net Cost	(\$2,362)	(\$3,900)	\$0	\$(	0

						FY 2022-23	FY 2023-24
				FY 2020-	FY 2021-22	Adopted	Recommended
Proposal	Type	Account String	Account Name	21 Actuals	Actuals	Budget	Budget
SH 143-22-440 (Sheriff Wellness and Mental Health)	Revenues	143-22-440-1401	(Interest Income	\$56	\$52	\$0	\$0
SH 143-22-440 (Sheriff Wellness and Mental Health)	Expenses	143-22-440-3250	(Professional & Specialized S	\$0	\$0	\$0	(\$20,000)
			Total Revenues	\$56	\$52	\$0	\$0
			Total Expenses	\$0	\$0	\$0	(\$20,000)
			Net Cost	\$56	\$52	\$0	(\$20,000)

# APPENDIX II. BUDGET POLICY

## INTRODUCTION

The most crucial policy setting action the Mono County Board of Supervisors performs every year is the adoption of a balanced budget. The budget development process takes months and requires collaboration from all its operating departments as well as the Board of Supervisors to propose an integrated spending plan that delivers public services for twelve months. The process includes an estimate of taxpayer resources available for appropriation. These revenues set the limit for required and discretionary spending that support public service delivery efforts. The budget communicates to our citizens their government's priorities for meeting community needs. Yet, budgetary decision-making must support only those efforts that are sustainable and fiscally responsible. The budget focuses all County efforts and ultimately drives employee behavior and decision making.

A budget policy is a shared understanding establishing goals aimed at allocating public resources that efficiently and effectively provide services to citizens and visitors within the County. While not all our shared goals are achievable every fiscal year, the existence of such goals serve to guide the Board of Supervisors in its decision-making. One of Mono County's Strategic Goals is to be fiscally resilient. This demonstrates the importance of financial sustainability beyond adopting a balanced budget as required by law in the County Budget Act. Instead, Mono County aims to adopt a structurally balanced budget where recurring revenues are equal to recurring spending. Once achieved, annual budget surpluses will fund reserves and one -time expenditures. Mono County's objective is to achieve and maintain explicit reserve balances equal to 25% of average General Fund spending.

The County of Mono developed its budget policy out of the experiences of the last three decades. We recognize that maintaining a conservative budget approach and prudently addressing unfunded liabilities while also ensuring the fiscal sustainability of the County's workforce and rebuilding adequate reserves are vital to sound fiscal management and achieving the Mono County Mission: to support all our communities by providing superior services while protecting our unique rural environment.

## I. BALANCED BUDGET

The County is required by state law to adopt a budget that is balanced. This means that total appropriations (or annual spending) cannot be more than estimated resources, which includes beginning fund balance plus anticipated revenues). This is the minimum criteria for budget adoption.

The County's goal is to adopt a structurally balanced budget which means that ongoing revenues are at least equal to ongoing spending. This ensures continuation of current services despite cyclical downturns in revenue streams. The elimination of reliance on fund balance to legally balance the budget is a key step towards achieving fiscal resilience.

## II. RESERVE BALANCES

Establishing and maintaining adequate reserve balances ensures the County retains the fiscal ability to maintain essential public services when events such as cyclical economic downturns cause temporary revenue losses. Given Mono County's tourism-based economy, the recommended minimum level of reserve balances is 25% of average annual general fund spending. Additional specific reserve accounts should be established as the need for future resources arises to pay for long-term capital, facility, and infrastructure projects.

- A. Establish and maintain a <u>general reserve</u> balance of at least 10% of the average annual general fund expenditures. The purpose of the general reserve balance is to provide spending resources in case of emergencies, as enumerated in Government Code Section 29127 of the County Budget Act. The general reserve is to be carried forward in the budget from year to year. Except in cases of legally declared emergencies, the general reserve is established, cancelled, increased, or decreased only at the time the budget is adopted.
- B. Establish and maintain an <u>economic stabilization</u> balance of at least 15% of the average annual general fund expenditures. The purpose of the economic stabilization balance is to provide resources to support the workforce and the delivery of essential public services during an economic downturn having a negative effect on the County's revenues.
- C. When the fiscal year budget permits, the Board will consider placing prior year unspent expenditure contingencies and any portion of the prior year fund balance in the economic stabilization reserve.
- D. As resources become available, the Board of Supervisors will establish additional reserve accounts for the purpose of accumulating funds for specific long-term purposes such as retirement of long-term debt, paying down unfunded liabilities, paying for facility improvements, and funding infrastructure replacement or expansion projects.

## III. EXPENDITURE CONTINGENCY ACCOUNT

Each budget shall establish an appropriation for expenditure contingencies at a minimum level of 1% of the budgeted general fund expenditures (but not to exceed 10% of total appropriations) in each fiscal year for unanticipated expenditures. All expenditures from the contingency account are at the discretion of the CAO and Board of Supervisors. As required by State law, any transfer of contingency to another budget unit within the General Fund requires a 4/5ths vote of the Board of Supervisors. For more detail on the expenditure contingency appropriation, please see the General Fund Contingency Appropriation Policy.

## IV. GENERAL FUND CONTINGENCY APPROPRIATION POLICY

It is observed that the absence of a specific General Fund (GF) Contingency Appropriation policy contributes to over-estimating of budgeted expenditure amounts and leads to a widening gap between fiscal year budgeted appropriations and actual expenditures where budgeted appropriations at the account level exceed actual expenditures by more than five percent. It is also believed this situation artificially increases the GF structural budget deficit and impacts the Board of Supervisors (BOS) financing decisions. While the County's past budget policy requires adoption of a GF Contingency Appropriation account at a minimum level of 1% of the budgeted GF expenditures, it provides no guidance about the use of this contingency balance during the fiscal year.

This General Fund Contingency Appropriation policy is designed to provide GF departments with the framework to tighten budgetary cost controls at the account level for the purpose of achieving a structurally balanced budget. The objective is to establish and maintain a GF contingency appropriation in each year's budget to accommodate unexpected increases in expenditures, which could not have reasonably been anticipated at the time the budget was developed. It is to provide a margin of safety and a source of temporary funding to GF departments to encourage an attitude of cost control within each account. It is further intended to promote collaborative teamwork in managing the finances of the County's GF.

This section of the policy has five elements as noted below:

- 1. Scope
- 2. Compliance with applicable Government Code (GC) sections
- 3. Establishing the contingency appropriation
- 4. Use of the contingency appropriation

## 1. Scope

This policy applies only to the County's General Fund.

The contingency appropriation is not a contingency reserve. A contingency reserve is a budgetary provision setting aside a portion of the GF fund balance (carryover) for an identified purpose. It is not a financing source in the County's annual budget. This policy directs the creation of a contingency appropriation in the County's annual budget and equals the amount which is set aside each year to be appropriated for that year's unforeseen expenditure requirements.

## 2. Compliance with Applicable Government Code Sections

The County shall adhere to the County Budget Act (Act) which is referenced in GC 29000 through GC 29144, and is also included in Appendix B of the County Budget Guide (2010 Edition, Revision #1) issued by the California State Controller's Office. This policy is to be consistent with all provisions of the Act affecting appropriations for contingencies which are restated in this section. This section is provided as a summary only and not meant to be a full recitation of the County Budget Act or laws governing county budgets.

- GC 29006: The adopted budget shall include, at a minimum, estimated or actual amounts by fund for ... (d) appropriations for contingencies.
- GC 29084: The budget may contain an appropriation(s) for contingencies in such amounts as the BOS deems sufficient.
- GC 29125: Transfers and revisions to appropriation for contingencies is made by formal action of the BOS, by a four-fifths vote.
- GC 29126: For any appropriation in whole or in part that is not needed, the Board of Supervisors may cancel the unneeded appropriation and transfer the amount to appropriation for contingencies.

## 3. Establishing the Contingency Appropriation

Subject to BOS approval, the County will establish a GF contingency appropriation with each budget cycle using the guidelines provided in this section.

The amount of the GF contingency appropriation is targeted at a minimum of 1% but no more than 10% of budgeted GF expenditures (not including this GF contingency appropriation).

The GF contingency appropriation will be established and/or adjusted with each budget cycle, will be included as a separate department of the GF budget, and the balance left in the contingency appropriation at the end of each fiscal year will terminate and lapse as a contribution to GF carryover fund balance.

The GF contingency appropriation cannot be more than the following for each budget year:

Total GF funding sources Less all other GF appropriations Plus amounts available from GF unassigned fund balance.

In times of declining revenues and/or budget deficits, the BOS may temporarily eliminate or reduce the GF contingency appropriation until the fiscal crisis is resolved.

The amount of the contingency appropriation may be adjusted by 4/5ths vote of the BOS at any time during the fiscal year after the adoption of the County's final budget.

## 4. Use of the Contingency Appropriation

Only GF departments may request use of the contingency appropriation. The department initiates a request for use of the contingency appropriation in either of two ways:

- By submitting an individual agenda item through the County's agenda software program which must be reviewed by the CAO, County Counsel, and the Finance Department prior to being placed on the Board's agenda. The agenda transmittal must include a statement by the department justifying the use of the contingency appropriation consistent with this policy.
- By requesting the use of the contingency appropriation, as instructed, during the midyear (or other intra-period) budget review process. The Department must document their justification for the use of the contingency appropriation consistent with this policy.

Transfer from the contingency appropriation must be approved by the BOS with a 4/5ths vote prior to recording the requested transfer.

Use of the contingency appropriation is allowed for the following reasons and circumstances:

- Unforeseen expenditures that could not have been anticipated at the time the annual budget was adopted.
- When the department is impacted by legislative changes not known at the time of budget development and which has a negative impact on the department's expenditures (ie..increases expenditures).
- Increases in expenditures necessary to maintain current service levels.
- Economic events that increase vendor costs such as utility rate increases or an increase in a vendor's rates.
- Unanticipated operational changes.

Use of contingency should not be used to fund new expenditures of an on-going nature.

Prior to requesting use of the contingency appropriation, the department must have:

- No unanticipated revenue that has not been appropriated.
- No other appropriations within its own budget which can be reallocated to cover the budget shortfall.
- No other appropriation available in another fund that it controls that can be legally applied to cover the budget shortfall.

## V. FUND BALANCES

Government Accounting Standards Board (GASB) Statement Number 54 requires the County to segregate fund balances into five basic categories. These categories are:

- 1. *Nonspendable fund balance* (such as inventories or prepaid expenditures) is used for amounts that are not in spendable form to segregate them in fund balance so that it cannot be appropriated.
- 2. *Restricted fund balance* (such as creditors, grant providers or contributors) is used for amounts restricted to specific purposes by external parties.
- 3. *Committed fund balance* (to cover commitments the Board of Supervisors has made) is used for amounts determined by formal action (i.e., resolution) of the Board of Supervisors to be used for a specific purpose.
- 4. Assigned fund balance (such as covering deficit fund balances) is used for amounts intended to for a specific purpose and can be established by the Board or the CAO.
- 5. *Unassigned fund balance* (everything not included in the other types of fund balance).

Restricted, committed, assigned, and unassigned fund balance amounts together constitute spendable fund balance and these amounts are available for appropriation and use in balancing next year's budget.

The Finance Director is responsible for segregating each fund balance by category and amount and informing the CAO and the Board of Supervisors of the amount of spendable fund balance available for use in balancing the budget for the upcoming year.

## VI. STRATEGIC PLANNING

The County uses a strategic planning process for setting priorities and making budgetary decisions. This allows development, initiation, and funding of new or revised programs over a five-year period, in sync with a comprehensive planning process that establishes the Board's priorities for satisfying long-term community needs. All new or revised services are evaluated within the framework of the five-year strategic plan. The strategic plan is updated every year to span a five-year period.

## VII. FISCAL MANAGEMENT

Mono County uses fiscal management principles to ensure resiliency by:

1. Maintaining a conservative budgeting approach. This means to limit budget deficits whenever possible. Concerning revenues, it requires forecasting that is not overly optimistically but instead relies on accepted analytical methodologies such as historical trends and economic indicators as the basis for estimating revenues. Concerning expenditures, it requires limiting spending amounts based on work plans to continue delivery of existing public services.

- 2. Annually consider reduction of long-term debt and unfunded liabilities.
- 3. Establish an equitable basis for allocating internal costs to all service users.
- 4. Review fees periodically. Fees should be calculated to include all actual costs of providing the service, including overhead. Only the Board of Supervisors can decide to set a fee at less than its cost to provide the service. Adjust and establish new fees as needed.
- 5. Incorporate long-term financial planning into the budget cycle to guide financial decision-making.

Budget adjustments are allowed throughout the fiscal year. Interdepartmental budget adjustment requests of net-0-changes are allowed throughout the year with appropriate approvals (see "Appropriation Transfer Request" form).

Budget adjustments requiring Board of Supervisors approval include:

- a.) Transfers and revisions to the adopted appropriations:
  - i. If between funds, by four fifths vote.
  - ii. If transfers from appropriation for contingencies, by four fifths vote.
  - iii. If between budget units within a fund if overall appropriations are not increased, by a majority vote

iv.

b.) The board may designate the administrative officer or auditor to approve transfers and revisions of appropriations within a budget unit if overall appropriations of the budget unit are not increased

## VIII. INFRASTRUCTURE AND FACILITIES

Consider contributions from the general fund, grants and state/federal allocations, annually or whenever available, for the improvement of county infrastructure and facilities. Incorporate plans to improve infrastructure and facilities into long-term plans and prioritize setting aside funds to pay for these projects (but also see the County Debt Policy about borrowing to pay for large projects). Work with regional partners to reduce County costs for maintaining and improving the County infrastructure and facilities which is shared with other jurisdictions.

Plan for new facilities only if operating and maintenance costs for those facilities are fully recognized and accounted for in multi-year financial plans. Provide adequate routine maintenance each year to avoid the higher cost of deferred maintenance.

## VIII. NEW SERVICES

Add new services only after identifying a need (see section on strategic planning) and only when adequate resources for staffing and on-going operational funding are available in multi-year financial plans.

## IX. GUIDELINES FOR OPERATIONAL EFFICIENCIES

- 1. Provide County services in the most cost effective and operationally efficient manner.
- 2. When program funding is cut or eliminated, reduce, or eliminate the program accordingly, unless otherwise mandated.
- 3. Provide staffing levels that consider multi-year needs, reasonable workload per employee, and minimize the possibility of layoffs or furloughs resulting from inadequate revenues.
- 4. For special projects or certain expertise in the short-term, utilize temporary employees (not to exceed 1,000 hours) and consultants.
- 5. Utilize community expertise on a voluntary basis, as appropriate.
- 6. Ensure that fee-supported services are staffed appropriately to render the services for which customers have paid. Minimize the use of subsidies to support continuation of such services.
- 7. Work through partnerships, JPA's, and regional relationships to share costs for local programs whenever possible.

## X. EMPLOYEE DEVELOPMENT

Attract and retain competent employees for the County work force by compensating employees fairly (consistent with smaller rural counties), provide adequate training opportunities, ensure safe working conditions, and maintain a professional work environment. For additional policy direction, see the Compensation Philosophy Statement Adopted by the Board of Supervisors.

## XI. ECONOMIC DEVELOPMENT

Achieve organized, sustainable community development for the communities and citizens of Mono County through the budget process by providing an expanded and diversified economic base while preserving our scenic beauty, open space, small town charm and historical assets.

## XII. BUDGET DEVELOPMENT

- A. The County will develop an operating budget with constraints. The budget team estimates resources available, costs out workforce as well as non-discretionary spending. An operating budget with the above fixed costs incorporates the following elements:
  - 1. The same staffing levels and the same allocated classifications as prior year's adopted budget.
  - 2. A-87 charges for applicable departments.
  - 3. Debt Service (Civic Center, Pension Obligation Bond EMS and Jail)
  - 4. General Liability and Workmen's Comp Insurance
  - 5. Internal Service Rates (Motor Pool program, Technology Refresh, Copier pool program) The County will allow for departments to propose budgets to the CAO's office for review.
- B. The CAO will propose a Recommended Budget to the Board of Supervisors to consider both resources and priorities based on the Strategic Plan and make recommended adjustments for the Final budget for adoption.
- C. The role of department heads is to develop a fiscally responsible department budget with consideration of the priorities coming out of the Strategic Plan and consistent with past spending patterns and known revenue sources.
- D. The role of the CAO, as the County's chief budget officer, is to recommend a budget to the Board of Supervisors.
- E. The Board will consider the budget during a workshop and provide direction to CAO and staff for changes for the Final Budget.
- F. The general budget development timeline includes:
  - 1. Establish budget calendar January
  - 2. Develop fixed costs of budget, estimate discretionary revenues, and cost internal services and workforce amounts February
  - 3. Strategic planning and integration of the capital improvement plan February
  - 4. Mid-Year Budget review and Budget adjustments February

- 5. Any proposed allocation list changes are submitted for consideration and moratorium is placed on requesting staff changes
- 6. Third quarter evaluation of Budget to Actuals takes place in April
- 7. Departments submit their proposed budgets and meet one-on-one with the budget development team April/May
- 8. Budget workshop with Board to development of the recommended budget May
- 9. Public hearing and budget adoption by June 30

# APPENDIX III. BUDGET GLOSSERY

# **Budget Glossary**

Adopted Budget: The budget document formally approved by the Board of Supervisors after the required public hearings and deliberations on the Recommended Budget.

Appropriation: An authorization by the Board of Supervisors from a specific fund to a specific agency or program to make expenditures or incur obligations for a specified purpose and period. The budget contains many items of appropriation. These appropriations are limited to one year unless otherwise specified.

Budget Unit: Similar to sub-accounts within budgets; created for tracking expenditures or revenues which must be accounted for separately.

Capital Expenditures: Expenditures incurred for the improvement to or acquisition of land, facilities, and infrastructure.

Capital Improvement Plan (CIP): A mid-range plan, usually four to ten years, which identifies capital projects and equipment purchases, provides a planning schedule, and identifies options for financing the plan.

Contingencies: A budgetary provision representing that portion of the set aside to meet unforeseen expenditure requirements or to offset revenue shortfalls during the fiscal year. Contingencies may be budgeted for specific funds or groups of funds.

Debt Service: Annual principal and interest payments that local government owes on borrowed money.

Enterprise Fund: A fund established to account for operations that are financed and operated in a manner similar to private business enterprises (e.g., water, gas, and electric utilities; airports; parking garages; or transit systems). The governing body intends that the costs of providing goods and services to the public on a continuing basis be financed or recovered primarily through user charges.

Expenditures: Actual spending of funds authorized by an appropriation.

Fee for Services: Fees charged for certain services provided to citizens and other public agencies. Examples of these fees include planning and public works services such as sale of plans and specifications and blueprints, and plan or map check fees; park facilities usage including camping, parking and picnic area usage; document recording services, certified copies of vital statistics; animal services such as vaccination and im-pound fees.

Final Budget: The Adopted Budget adjusted by all revisions throughout the fiscal year as of June 30.

Fiscal Year (FY): A 12-month period to which the annual operating budget applies and at the end of which a government determines its financial position and the results of its operations. The County of Mono's fiscal year is July 1 through June 30.

Full Time Equivalent (FTE): In concept, one person working full-time for one year. A normal fiscal year equals 2,080 staff hours. Two workers, each working half that number of hours, together equal one staff year. County salaries and benefits costs are based on the total number of FTEs approved in each budget unit.

Fund: A fiscal and accounting entity in which cash and other financial resources, all related liabilities, and equities or balances, and changes therein, are recorded and segregated to carry on specific activities or attain certain objectives in accordance with special regulations, restrictions, or limitations. Funds may contain one or more budget units.

Fund Balance: The amount of dollar resources remaining in a fund at year's end. Usually this is the difference between total expenditures and total resources of a fund.

□ Non-spendable Fund Balance: Amounts that cannot be spent because they are either (1) not in spendable form or (2) legally or contractually required to be maintained intact.
☐ Restricted Fund Balance: When constraints placed on the use of the resources are either (1) externally imposed by creditors, grantors, contributors, or laws or regulations of other governments; or (2) imposed by law through constitutional provisions or enabling legislation.
□ Committed Fund Balance: Amounts that can only be used for specific purposes pursuant to constraints imposed by formal action of the Board of Supervisors. These committed amounts cannot be used for any other purpose unless the government removes or changes the specified use by taking the same type of action it employed to previously commit these amounts.
☐ Assigned Fund Balance: Amounts that are constrained by the Board's intent to use the funds for specific purposes but are neither restricted nor committed.
☐ Unassigned Fund Balance: The residual classification for the General Fund. This classification represents fund balance that has not been assigned to other funds and that has not been restricted, committed, or assigned to specific purposes within the General Fund.

General Fund: The County's primary operating fund, which is used to account for all financial resources, except those required to be accounted for in another fund.

## Generally Accepted Accounting Principles (GAAP):

The uniform minimum standards and guidelines for financial accounting and reporting. They govern the form and content of the financial statement of an entity.

General Purpose Revenue: Revenue derived from sources not specific to any program or service delivery that may be used for any purpose that is a legal expenditure of County funds. Examples of General-Purpose Revenue include property taxes, sales taxes, transient occupancy taxes, court fines, real property transfer tax and miscellaneous other sources. There are no restrictions as to the use of these monies - often referred to as discretionary revenue.

General Reserve: A reserve established to address unforeseen catastrophic situations. The general reserve can only be established or adjusted during the annual budget adoption process and is not available except during a legally declared emergency. Generally accepted accounting principles (GAAP) and Mono County policy provide that a local government should maintain a general reserve between 5% and 15% of expenditures.

Goal: A long-term organizational target or direction of development. It states what the organization wants to accomplish or become over the next several years. (Bryson)

#### Government Finance Officers Association (GFOA):

An organization comprised of government accounting and finance professionals throughout the United States and Canada, whose goals include but are not limited to improving financial management practices and encouraging excellence in financial reporting and budgeting by state and local governments.

Internal Service Fund (ISF): A proprietary type fund used to account for the financing of goods or services provided by one department to other departments of the

County, or to other governmental units, on a full cost reimbursement basis, including replacement of capital.

Maintenance of Effort (MOE): Occasionally required by state law or by an initiative, it requires the county to maintain a designated base level of spending, usually in order to receive additional revenues.

Mandate: A requirement from the State or federal government that the County perform a task, perform a task in a particular way or perform a task to meet a particular standard.

Mission: What the County is striving to do over a continuous period; its organizational purpose.

Net County Cost: Budgeted appropriations less estimate of revenue anticipated. The amount of General Fund dollars needed to balance the proposed budget.

Objective: A measurable target that must be met on the way to attaining a goal. A statement of anticipated accomplishment, usually measurable and time bound.

Operating Transfers: Operating transfers result when one fund provides a service on behalf of another fund or when one fund transfers revenues to fund expenditures in another fund. The providing fund budgets the amount required by the other fund in the "Operating Transfer Out" expenditure account. The receiving fund budgets the amount in one of the "Operating Transfer In" revenue accounts.

Realignment Funds: These funds come from vehicle license fees and sales tax revenue collected by the state and allocated to counties. The funds are a "backfill" of the loss of state General Fund support or a shift of program responsibility from the state to the county for health, social services, and youth corrections.

Recommended Budget: The budget document developed by the CAO and county departments and formally approved by the Board of Supervisors to serve as the basis for public hearings and deliberations prior to the de-termination of the adopted budget.

Requested Budget: The budget as submitted and requested by the division, department, or district.

Reserves: A portion of fund equity that is set aside and not appropriated or spent, or that is legally or contractually restricted for a specific future.

Revenues: Amounts received from taxes, fees, permits, licenses, interest earnings and intergovernmental sources.

Special Revenue Fund: A fund used to account for the proceeds of specific revenue sources that are legally restricted to expenditures for specified purposes. Usually eligible expenses are very specific and known to a reasonable degree of accuracy.

Strategic Goal: A long-term organizational target or direction of development. The established long range priorities that the organization strives to achieve.

Unreserved/Undesignated Fund Balance: The portion of fund balance that is available for financing the budget requirements for the current or future fiscal period. Also known as spendable fund balance.

#### **ABBREVIATIONS**

CAO: Chief Administrative Officer

CDBG: Community Development Block Grant

CSA: County Service Area

CSAC: California State Association of Counties CSS: Department of Child Support Services

**CWS:** Child Welfare Services

FEMA: Federal Emergency Management Agency

FY: Fiscal Year

GAAP: Generally Accepted Accounting Principles GASB: Governmental Accounting Standards Board GFOA: Government Finance Officers Association

GIS: Geographic Information System IHSS: In-Home Supportive Services

ISF: Internal Service Fund IT: Information Technology

NACO: National Association of Counties OES: Office of Emergency Services OPEB: Other Post Employment Benefit

TOT: Transient Occupancy Tax VLF: Vehicle License Fees

# APPENDIX IV. GENERAL FUND TRANSFERS

g/l object	Description	FY 2020-21 Amended Budget	FY 2021-22 Amended Budget	FY 2022-23 Adopted Budget	FY 2023-24 CAO Recommended Budget
•	roads - SB1 Maintenance of Effort				
60100: transfer out 180		522,033	522,033	522,033	522,033
60100: transfer out 190	painting courthouse	,			10,000
60100: transfer out 151	economic stabilization	1,000,000	1,660,964	500,000	
60100: transfer out 650	CARB comliance	395,000	510,222		
60100: transfer out 198	To debt service for Jail	707,137	-	273,791	89,298
60100: transfer out 198	POB EMS			169,828	
60100: transfer out 188	affordable housing	-	-	200,000	
60100: transfer out 193	Civic center	71,768	150,000		
60100: transfer out 105	tourism: Eastern Sierra Inter-Agency Visitor Center	-	-		
60100: transfer out 105	tourism: CA state fair	-	5,000	5,000	5,000
60100: transfer out 105	Toursim:: Interagency visitor center	5,000	5,000	5,000	5,000
60100: transfer out 109	Community Support: local programming	20,000	20,000	25,000	25,000
60100: transfer out 109	Community Support: air service subsidy	-	-	-	
60100: transfer out 109	Community Support: historical societies	6,000	6,000	9,500	9,500
60100: transfer out 109	Community Support:: Community arts grants	10,000	10,000	18,000	18,000
60100: transfer out 109	Community Support: Youth sports	8,000	8,000	10,000	10,000
60100: transfer out 105	Fish enhancement Fund 105	103,737	103,737	100,000	100,100
60100: transfer out 103	Conway Ranch	104,683	24,365	15,000	37,953
60100: transfer out 610	Cemeteries				
60100: transfer out 110	Social Services - MOE	266,557	265,754	265,754	265,754
60100: transfer out 110	Public Guardian (DSS)	83,443	84.246	87,746	107.210
60100: transfer out 110	Senior Program	74.444	151,596	84,499	118,461
60100: transfer out 110	General Relief	15,000	15,000	15,000	15,000
60100: transfer out 110	Behavioral Health	7,149	7,149	7,149	7,149
60100: transfer out 120	TVGWMD grant match	7,147	7,147	7,147	22,000
00100. transier out 107	1 VOWIND grant materi	3,399,951	3,549,066	2,313,300	1,367,458
		3,377,731	3,347,000	2,313,300	1,507,450
47010: contributions to other govts	PT admin refunds	20,000	34,611	20,000	20,000
	IRWM grant Match	20,000	5 1,011	22,000	20,000
č	OVGWMA: County	75,514	75,514	-	
8	OVGWMA: Tri-Valley				
8	OVGWMA: Wheeler Crest	_	_	1	
5	ESCOG Contribution	25,100	31,250	25,000	25,000
	LAFCO	3.715	3,715	3,700	4,000
	First five visiting program	107,573	150,000	150,000	120,000
5	Transfer CASP revenue	-	-	-	120,000
47010: contributions to other govts	Yosemite Porta potties				50.000
47010: contributions to other govts	WMFPD - EMS expansion		252,000	252,000	300,000
Trofo. contributions to other goves	Will I B Estilo expansion	231,902	547,090	472,700	519,000
		231,702	217,070	.,,,,,,	213,000
47020: contributions to non-profit or	First responder aid	150,000	150,000	150,000	150,000
47020: contributions to non-profit or		- 150,000	120,000	120,000	120,000
romate attoms to non profit of		150,000	150,000	150,000	150,000
			,	,	

# APPENDIX V. MANDATED SERVICES

## **Assessor**

## Core Services

#### Mandated?

1		Review and compare Prop 13 values and Prop 8 values	У
	Complete the	Process new construction	у
	Assessment Roll Process lien date events	Process lien date events	Υ
		Process appkicable exemptions	Υ

# **Behavioral Health**

#### Core Services

		C	ore	Service	S		
		Manda	ted?			Mandat	ted?
		Provide services to individuals, families, groups. Counseling, Case management, telepsychiatry, rehabilitation aide, support groups.	Υ			Provide services to residents. Counseling, intensive out patient, Case Management, groups. Linkage to in patient treatment when needed.	Y
		Provide linkage to Social Serives and Public Health	Υ		Substance Abuse	Provide mandated services. DUI first and multi-offender, 52-week Batterers Intervention group and individual. Spanish and English.	Υ
1	Mental Health Services	Crisis Team to evaluate persons with psychiatric emergencies in the Mammoth Emergency Room. Follow up once a person is placed in locked facility	Υ	2	Treatment	Continued expansion of harm reduction project	Υ
		Implement Cultural Competence Plan, including core internal racial equity work and participation in county-wide JEDI Committee	Υ			Provide group and indivdual counseling in the county jail.	N
				1			Π
	Mental Health Services	Outreach and engagement to outlying communities and expand wellness center programming.	Υ			WRAParound for 'at-risk' youth and families. Collaboration with probation and child welfare for Child and Family Teams, including using the CANS instrament	Y
3		Housing support for those who meet regulations	Υ	4	Expanded Services	Housing project in Mammoth Lakes to provide affordable and Permanent Supportive Housing	N
	Act (MHSA)	Innovation projects, Multi-County Technology Collaborative, Crisis Now Learning Collaborative	Υ			Increase administrative capacity to ensure compliane and promote active quality improvement	N
		Workforce Training and Development	Υ			Continue partnering with Public Health and DSS as we transition to the next stages of COVID-19 response	N
							-
		Life Skill Training Substance Use Prevention curriculum in all schools	Υ				
		Funding for PeaPod though First Five	N				
5	Prevention/Early Intervention	Pending school policies, return to providing					

Intervention

school-based counseling services and build resilience among students through increased school-based staffing.

Partner with DSS to expand services for

isolated seniors.

# **Board of Supervisors**

		Mandat	ted?
		Managing/preparing agendas	N
Clerk to Board of Supervisors	Attending meetings, preparing minutes, etc.	Ν	
	Supervisors	Website updates	N
		Clerking other meetings as required/requested	N

		Mandat	ed?
		Prepare and monitor BOS budget	N
2	Provide Administrative support to BOS members	Work with BOS members on travel and training arrangements	N
2		Assist BOS with any/all requests to help them perform their duties	N
		Assist constituents in communicating with BOS and in processing requests.	N

# **CLERK-RECORDER**

	Mandat	:ed:
	Record all property/other documents as required; index same	Υ
1 Recording	 Offer E-Recording to customers	N
	Assist at front counter with requests	Υ
	Telephone and other research performed for customers as requested	Υ

3 Other Services		Issue and Index all Fictitious Business Name licenses	Υ
	Keep track of and collect all Form 700 forms for county and other agencies	Υ	
	Other Services	Post and process all CEQA documents	Υ
		Maintain public rosters for agencies; maintain and index all contracts	Υ

		Mandat	ed?
	lssue certific marriage ce  Vital Statistics  Assist at from	Issue Marriage Licenses; index same	Υ
2		Issue certified copies of birth, death and marriage certificates	Υ
		Assist at front county with requests; telephone assistance; do research	Υ
		Perform Marriages	Υ

Ex-officio Clerk of the Board		Manage/Prepare agenda packets	N
	Attend meetings, prepare minutes, process minutes orders, etc.		
	Board	Update BOS website	N
		Clerk other conty and other boards as required/requested	N

# **COMMUNITY DEVELOPMENT DEPARTMENT**

		Mandat	ed?			Mandat	ted?
ı		Maintain current General Plan Elements, develop and add an Environmental Justice Element	Υ			Process/maintain/monitor Specific Plans, subdivisions, planning permits and approvals, CIP	Υ
	Maintain an up-to-date	Studies/plans required by law and to update the General Plan in response to legislation	Υ	2	Implement General	Respond to land use issues with a legal nexus	Υ
1	General Plan	Studies/plans to update the General Plan in response to community/ political issues and best practices	N		Plan	Respond to community/political land use issues within authority and consistent with GP policies	N
		Maintain/support required commissions: Planning Commission, ALUC, LVHAC, OVGA, etc.	Υ			Respond to natural resource issues within authority and consistent with GP policies	N
		Implement Overall Work Plan	Υ			Process annexations/changes in district boundaries	Υ
	Local Transportation	Maintain & Implement Regional Transportation Plan	Υ		Local Agency	Respond to issues within LAFCO law and authority	within LAFCO law and Y te boundaries and te
3	Commission (LTC)	Implement Regional Tranportation Improvement Program and MOU projects	Υ	4	Formation Commission (LAFCO)	Maintain up-to-date boundaries and spheres of influence	
		Respond to transportation requirements, laws, and issues	Y/N			Maintain up-to-date municipal service reviews	Υ
		Ensure private development proposals comply with CEQA	Υ	6	Customer Service	Provide one-stop shop for clerk, tax and other N. County services	N
5	Comply with the California	When requested, assist with CEQA compliance for County projects	Υ			Provide one-stop shop for permit review (Land Development Technical Advisory Committee)	N
	Environmental Quality Act	Monitor and review CEQA on other projects outside of County's purview	Z			Provide one-stop shop for building permit processing	N
		Conduct studies and assessments that streamline CEQA analysis	Ν			Respond in a timely, helpful and courteous manner to public inquiries	N
ı		Convene RPACs to foster community-based planning	Z			Convene & participate in committees and engage with state and federal partners	N
	Public Engagement &	Follow best practices for community engagement and empowerment	N		Collaboration &	Work collaboratively across departments to deliver customer service and County services	N
7	Community-Based Planning	Facilitate complex processes with communities to foster consensus around difficult planning policy issues	N	8	Regional Initiatives	Engage in projects and programs with other agencies, departments, and entities	N
		Accurately represent community feedback to decision makers	N				

		Respond to violations threatening public health & safety	Υ
	Code Compliance	Respond to citizen complaints about violations	
9		Assist other departments with compliance issues (e.g., TOT)	Ν
		Monitoring of permit and/or project conditions, including LVHAC	Υ

П		Manage building permit process to ensure compliance with CA Building Code	Υ		
1	D 1111 D1 1 1	Perform field inspections to ensure compliance with CBC			
0	Building Division	Stop unauthorized and/or unpermitted construction work	Υ		
П		Collaborate with other entities to ensure Mono County and Special District regulations are met	Υ		

		Participate in technical training to ensure we are up to date with current legislation and best practices	N		
1	1 Staff Development and 1 Training	Participate in training on "soft skills" and leadership to support collaboration and building relationships			
		Foster a team environment	N		
		Participate in writing and communication training	N		

1 2		Until Housing Coordinator is hired, apply for and manage implementation grants	N	
	Housing	Until Housing Coordinator is hired, assist Finance with financial grants for housing		
		Until Housing Coordinator is hired, administer Housing Authority	Υ	
		Maintain and report on Housing Element, apply for and manage housing grants related to planning policy	Υ	

# **County Administration**

		Mandat	ted?			Mandat	ted?
		Plan, Monitor, & Oversee County Operations	Z			Ensure Policy Implementation	N
	ADMINISTRATION	Formulate Short & Long Range Plans & Budgets	N	2	BOARD OF	Monitor & Recommend Programs, Services, & Budgets	N
1		Supervise County Departments & Related Government Entities	N	2	SUPERVISORS	Report & Advise on Current Events & Relevant Issues	N
		Develop County Culture	Ν			Prepare & coordinate Board agendas	N
		Conduct Employee Bargaining Unit Negotiations	Υ			Administration of benefits for employees & retirees	N
3	PERSONNEL	Recruiting, Testing, & Selection	N	4	EMPLOYEE SERVICES	Orientation & ongoing provision of employee services	N
	ADMINISTRATION	Maintain Personnel Files & Allocation List	Υ	4	EMPLOYEE SERVICES	Act as liason between parties	N
		Investigate & Advise on Displinary Action & Litigation	N				
		Safety Program Coordination	<b>Y</b>		CONTRACT REVIEW	Insurance Procurement	N
5	SAFETY	Hazard & Accident Reporting	Υ	6		Appropriate Policy Types & Limits	N
		Corrective Action	Υ			Insurance & Risk Transfer	N
		Loss Prevention	N			Indemnification	N
		Claims Management & Oversight	Υ			Claims Management & Oversight	Υ
7	WORKER'S	Accommodations/Early Return to Work	Υ	8	GENERAL LIABILITY	Litigation	Υ
	COMPENSATION	Claim Closures	Υ			Settlement	Υ
		Recommendations to Departments for Improved Outcomes	N			Prevention/Corrective	Υ
		Cost Effective Policy Structures	Υ			Development of Next Generation	N
	TRINDEL & CSAC EIA	Uncovered Losses	Υ	1	LEADERSHIP &	Improve Current Leadership	N
9	BOARD	Policy Improvements	Υ	0	TRAINING	Countywide Safety	Υ
		Pooling and SIR	Υ			Liablility, Training, & Loss Prevention	Υ
							_

# **COUNTY COUNSEL**

		Mandat	ed?			Mandate	ed?
		Provide thorough review of every document approved by county	У			Conduct thorough research	Υ
1	LEGAL DOCUMENT	Provide clear guidance, revisions or suggestions	У	2	LEGAL RESEARCH AND	Provide clear and concise advice	Υ
_	REVIEW	Provide a timely response	Υ		ADVICE	Produce clearly written legal opinions	Υ
		Provide resources and training to non-legal staff	n			Provide a timely response	Υ
		Attend meetings of Brown Act-covered bodies	У			Provide a timely and complete response	Υ
3	BROWN ACT	Be prepared to answer basic questions on the spot	У	4	PUBLIC RECORDS ACT	Coordinate among departments where request involves multiple	Υ
3	COMPLIANCE	Advise if more research needed	У	4	COMPLIANCE	Stay up-to-date on legal developments	Υ
		Review all agendas and agenda materials	У			Provide accurate advice to clients re county obligations	Υ
		Draft petitions, warrants, court orders and misc. legal documents	Υ		GENERAL LITIGATION AND CLAIMS	Timely file all pleadings and other materials	Υ
	CHILD PROTECTIVE SERVICES	Respond to emergencies	Υ	6		Supervise work of all outside counsel	Υ
5		Attend court hearings and related meetings	Υ			Conduct thorough research & analysis to make informed decisions	Υ
		Review social worker reports	Υ			Keep Board apprised of status	Υ
_							
		Regularly meet with staff regarding projects and workload	N		PROPERTY TAX -	Represent Assessor, Assessment Appeals Board and Treasurer/Tax C.	Υ
-	STAFF WELLNESS,	Conduct timely performance evaluations	N			Stay up-to-date on legal developments	Υ
,	TRAINING AND SUPPORT	Provide training and resources	N	8	IMPOSITION AND COLLECTION	Attend all property tax appeal hearings	Υ
		Review work product and provide advice and assistance re tactics	Ν			Draft findings and orders (AAB)	Υ
		Provide legal advice and document review for CC officers	N			Attend labor negotiations	у
	CODE COMPLIANCE	Draft pleadings or other legal documents	N	1_	LABOR NEGOTIATIONS	Stay up-to-date on legal developments	Υ
9	ENFORCEMENT	Negotiate re resolution of violations	N	0		Draft MOUs, resolutions, rules and policies	Υ
		Pursue collection of fines	N			Review and analyze proposals	Υ

		Mandat	ted?			Mandat	ted?
		Advise HR and CAO regarding employment and labor laws	Υ			Draft declarations of emergency, Mutual Aid agreements and related materials	Υ
1	DEDCOMME	Stay up-to-date on legal developments	Υ	1	EMERGENCY	Stay up-to-date on legal developments	Υ
1	PERSONNEL	Draft or review disciplinary and other employment notices	Υ	2	PREPAREDNESS	Advise UC and other emergency responders	
	CONCEDVATORCHIRC	Draft petitions, reports and other court documents	у			Advise Elections Official regarding election procedures/requirements	У
1	CONSERVATORSHIPS AND ADULT	Attend court hearings and related meetings	У	1	ELECTIONS	Review all elections materials	Υ
3	PROTECTIVE SERVICES	Stay up-to-date on legal developments	У	4		Draft impartial analyses for ballot measures	Υ
						Stay up-to-date on legal developments	Υ
		Attend all Planning Commission meetings	Υ			Safety Program Coordination	N
1 5	LAND USE AND PLANNING	Ensure compliance with CEQA and other laws	Υ	1 6	SAFETY	Hazard & Accident Report	N
Э	PLAINING			8		Corrective Action	N
						Loss Prevention	N
		Claims Management & Oversight	N			Claims Management & Oversight	
1	WORKERS'	Accomodations/Early Return to Work	Ν	1		Litigation	
7	COMPENSATION	Claim Closures	N	8	GENERAL LIABILITY	Settlement	
		Recommendations to Departments for Imiproved Outcomes	N			Prevention/Corrective	
		Insurance Procurement	N			Cost Effective Policy Structures	Υ
1	CONTRACT REVIEW	Appropriate Policy Types & Limits	Ν	2	TRINDEL & CSAC EIA	Uncovered Losses	Υ
9	CONTRACTREVIEW	Insurance & Risk Transfer	Ν	0	BOARD	Policy Improvements	Υ
		Indemnification	N			Pooling and SIR	Υ
		Development of Next Generation	Ν				
2	LEADERSHIP &	Improve Current Leadership	N				
1	TRAINING	Countywide Safety	Ν				
		Liability, Training, & Loss Prevention	N				

# DISTRICT ATTORNEY

## Core Services

Mandated?

		COMPASIONATE AND EFFECTIVE PROSECUTION OF CRIMES					
1	PROSECUTION	APPROPRIATE AND EFFECTIVE TRAINING	Υ				
_	PROSECUTION	BALANCED JUSTICE	Υ				
		SUPPORT ALLIED AND OTHER DEPARTMENTS	N				
		TIMELY AND EFFECTIVE RESPONSE	Υ				
	VICTIM/WITNESS	KNOWLEDGE OF SERVICES THAT CAN BE PROVIDED	Υ				
3	SERVICES	CERT. FORENSIC TRAINING FOR DOMESTIC VIOLENCE AND SEXUAL ASSULT	Υ				
		SUPPORT VICTIMS AND WITNESS OF CRIME					

THROUGHOUT PROCESS

		Mandat	tea?		
		TIMELY AND EFFECTIVE RESPONSE	Υ		
2	INVESTIGATIONS	EFFICIENT AND SUPPORTIVE TO VICTIMS			
		APPROPRIATE TRAIING TO DEVELOP EXPERTISE FOR COURT			
		SUPPORT ALLIED AND OTHER DEPARTMENTS	N		

		RESPECTFULLY HANDLE INDIGENT DEATHS AND THEIR ESTATE.	Υ		
	PUBLIC ADMINSITRATOR	STATE AND FEDERAL COMPLIANCE.			
4		STATUTORY REQUIRED TRAINING AND CERTIFICATIONS.	Υ		
			Υ		

# **ECONOMIC DEVELOPMENT**

		Mandat		S Sel Vice		Manda	ted?
		Develop/communicate Mono County brand, image, and messaging	N			Strengthen existing business sectors; help retain and build year-round viability/jobs	N
1	TOURISM MARKETING	Drive overnight visitation to increase lodging occupancy, ADR and TOT revenues; support year-round business economy	N	2	ECONOMIC DEVELOPMENT	Business Retention & Expansion - communicate state/fed/local assistance programs to help business recovery	N
		Communicate COVID-19 public health messaging to manage visitor expectations	N		GROWTH	Leverage migration of remote workers/small businesses to rural regions	N
		Amplify visitor messaging regarding responsible travel and sustainable tourism/recreation.	N			Conduct business and market research, visitor travel intentions during recovery	N
		Support and promote film production in Mono County	N			Work collaboratively with regional and local agencies/organizations to bolster regional recovery	N
3	FILEA CONANAISSION	Collaborate/support land management agencies with permits	N	4	COLLABORATIVE	Sit on Boards of relevant, active agencies and organizations	N
	FILM COMMISSION	Communicate COVID-19 health and safety protocols to film productions		4	PARTNERSHIPS	Staff ED, Tourism & Film Commission and Fish & Wildlife Commission	N
						Amplify regional engagement; join Central Sierra Economic Development District	N
	FISH ENHANCEMENT	Bolster fishing economy through fish stocking and sustainable practices	N		TRAINING &	Professsional development & growth for staff / commissioners	N
_		Plan and manage resources from Fish Fine Fund	Ν			Provide training, technical assisance, webinars for businesses to aid in recovery	N
5				6	EDUCATION		
		Assist local non-profits to provide programs that benefit community	N			Establish/maintain consistent, relational outreach with business community	N
7	COMMUNITY SUPPORT	Work closely with local Chambers of Commerce to support their initiatives		8	DELIVER EXCEPTIONAL	Professional, helpful, friendly, expeditious response to inquiries; anticipate needs	N
					CUSTOMER SERVICE	Provide seminars/webinars for business community to assist with recovery	N
		Explore and apply for available state/ federal funding sources to aid in recovery	N				
9	NEW FUNDING SOURCES	Administer CDBG Cares Act - CV 1,2,3 funding to provide assistance to businesses impacted by pandemic	Ν				

# **EMERGENCY MEDICAL SERVICES**

				Sel vice	:3		
		Manda:	ted?			Manda	ted?
		Advanced Life Support (ALS)	N			Firs Aid/CPR	N
1	LEVEL OF PATIENT	Basic Life Support (BLS)	N	2	INSTRUCTION	Pediatric Advanced Life Support	N
•	CARE/TRANSPORT	Intra-Facility Transports	N	2	MSTRUCTION	Advanced Cardiac Life Support	N
		Critical Care Transports	N			EMT/Paramedic Level Continuing Education	N
		Swift Water First Responder	N			HIPAA Compliance	Υ
3	RESCUE	Ice Rescue Awareness	N	4	AMBULANCE BILLING/REVENUE SERVICES	Medical Insurance Billing	N
3	RESCUE	Low Angle Rope Rescue	N	4		Court Ordered Restitution Collection	N
		Backcountry Access	N			Maddy Fund Management	N
		Automated External Defibrillator	N		DIASASTER RESPONSE	All Hazard Incident Manangement Team Member - Incident Command	N
5	COMMUNITY	Narcan Distribution	N	6		Medical and Health Operational Area Coordinator - EMS	N
3	PROGRAMS	Blood Pressure/Wellness Checks	N	U		NIMS Compliance	Υ
		Ambulance Membership	N			COVID-19 Unified Command - Operations	N
				1			
		Vaccination Administration	N				
7	COVID-19 RESPONSE	Clinic Stand-By	N				
	TO VID 13 NESI ONSE	COVID-19 Testing Support	N				
		Dedicated COVID-19 Transport Ambulance	N				

# FINANCE DEPARTMENT - Auditor/Controller Division

		Mandat	ted?				Manda	ted?
		Receive, audit, & process deposits	Υ				Professional development & growth	N
1	Receivables / Payables	Audit & process payments	Υ				Peer mentoring	N
1	(Deposits / A/P)	Credit card &/ contract processing & maintenance	Υ		2	Training & Education	Procedure manuals	N
		Federal & State reporting (1099/sales tax/withholding)	Υ				Knowledging sharing database	N
	Payroll	Audit & process bi-weekly payroll	Υ			Financial Accounting &	General ledger maintenance	Υ
3		Federal & State reporting (W2, Calpers, CA Gov Comp Report, DOL)	Υ	4	4		Federal & State reporting (Cost Plan, PTA, SB90, FTRs, TC-31)	Υ
3		Maintenance of EE & Vendor records	Υ		Reporting	Annual audits (County, Special Districts)	Υ	
		Implement changes (EE requested, policy & agreement changes, benefit updates)	Υ				Account mangement (funds, bank, captial assets)	Υ
				_				
		Development and Adoption	Υ				Tax roll maintenance	Υ
	Budget	State reporting	Υ		6	Property Tax	Rate calculations	Υ
5	Budget	Adjustments	Υ		6	Accounting	Apportionment process	Υ
		Monitoring	Υ				State reporting	Υ

# FINANCE DEPARTMENT - Treasurer/Tax Collector

		Manda	ted?			Mandat	:ed?
		Receive & process deposits	Υ			Professional development & growth	Z
1	:	Audit & balance deposits	Υ	2		Peer mentoring	Ν
•	Treasury Functions	Cash management	Υ		Training & Luucation	Procedure manuals	Ν
		Ensure custody of cash balances	Υ			Knowledging sharing database	N
	Investments	Investment of monies not required for immediate needs	Υ		Property Tax Collection	Produce tax bills for all assessments	Υ
3		Cash analysis (liquidity)	Υ	4		Process tax paymetns	Υ
3		Investment reporting	Y			Collection of late & delinquent taxes	Υ
		Cntinuing credit analysis	Υ			Assist taxpayers	Υ
		_					
		Process returns & payments	Y			Buisness license processing & collections	Υ
5	Transient Occupancy	Collection of late & delinquent taxes	Υ	6	Other Processes	Processing returns & paymetns for cannabis taxes	Y
3	Тах	Auditing of operators	N		Other Flucesses	Implement & manage fee studies	Υ
		TOT reporting	N			Collection of franchise tax fees	Υ

# INFORMATION TECHNOLOGY DEPARTMENT

_		Manda	ted?	_		Mandat	ted?
		Timely & effective response	N		INFRASTRUCTURE	Lice-cycle Management	N
1	USER SUPPORT & HELP	Quality engagement experiences for users	Ν	2		Cores Service Business Continuity	N
•	DESK	Work Order Management	N		MINASTROCTORE	Standardized & integrated systems	N
		Self Help Portal	N			Disaster Response & Recovery	N
		Stable network & reliable fast internet	N			Data and network protection	N
3	COMMUNICATIONS	Integrated voice, video, chat communications	N	N 4	SECURITY & COMPLIANCE	Patches & updates	N
3	COMMUNICATIONS	Disaster ready communications systems	N			State & Federal Compliance	Υ
		Interoperable radio communications	N			Security training & education	N
_			_	_			_
		Devices: Laptop, Desktop, Tablet, etc.	N		TECHNOLOGY FOR PUBLIC ENGAGEMENT	Beautiful, modern website	N
5	BUSINESS OPERATIONS	Project Management / Business Process Improvement	N	6		Intuitive civic engagement opportunities	N
3	& APPLICATIONS	Industry standard application suites	N			Open and transparent government resources	N
		System integration & design	N			Highly leveraged GIS for storytelling	N
		Tech Resources Library	N			Develop and maintain modern IT policies	N
	TRAINING &	On-Boarding	N		POLICY, PRACTICE,	Look toward and implement best practices	N
7	EDUCATION	Professional development & growth	N	8	& LEADERSHIP	Maintain awareness of emerging trends	N
		Peer mentoring	N			Innovation	N

## Probation

		Manda	ted?			Mandat	ed?
		Effort Case plans include the Needs/Risk Assessments	Υ			Effort Officers trained	У
1	Preventing Crime by changing criminal thinking	Effort Needs are assigned by Probation Officer (e.g., counseling, etc/)	Υ	2	Objectively assessing	Effort Reports completed and research within time limits	У
•		Effort EBP programming provided by certified staff	Υ	_	the law and facts	Effort Reports meet need of the Bench	у
		Effort Individual EBP Cognitive Behavioral Workbooks with DPO	Υ			Effort Victims statements and interviews included in report	У
		Reports include victim's statement and requests	у			Effective client community contacts	У
3	Restoring victims and preventing future	Empathetic interviewing style	У	4	Holding clients accountable through	Quality record keeping	У
3	victimization	Support through entire process	У	4	community supervision	Supervision e through technology (e.g. GPS, UA, etc)	У
		Response to contacts by victims	У			Attend Tri-County Fair and other events for supervision	Υ
				_			
		Provide EBP treatments, assessments, and practices	Υ			Visual inspection of contracted detention facilities	Υ
5	Rehabilitating our clients with evidence-informed strategies that change behavior	Meaningful referrals to EBP treatment	Υ	6	Ensuring secure and effective detention services and successful reentry	Case plan for youth outlines re-entry services (e.g., provide WRAP, Independent Living Skills, Reunification services, STRTP etc.)	Υ
		DPO one on one meeting with client include EBP	Υ			Case plan for PRCS and MS outlines re-entry plans	Υ
		EBP groups provided by certified staff	Υ			Providing safe transport of youth to treatment and/or detention	у
				_			_
		Employees receive intial 6 weeks of Core	Υ			Provide automated written directives on internet.	Υ
		Employees receive training required by STC and Social Services (e.g., CCR, Placement, JSORRAT, SARATSO, supervisor, weapons qualification etc.)	Υ		Provide automated	Supervisor assigned Lexipol generates written directives	N
7	Provide training	Officers complete certifications and qualifications annually	Υ	8	Policies and Procedures	Procedures are simple, thoughtful, in compliance with law	Υ
		Each staff to attend implicit bias training	Υ			Change CMS system through County IT	Υ
		Ensure employees have safety gear for training (PC 832) and add Taser for nonlethal defense	Υ			Provide training for effected staff	Υ
		Maria Correct Hardle and C. Carlos				Decided and advantage	
		Mono County Health and Safety Fairs				Provide law related education	
	Drovention and	Fourth of July information Booth		1	Drobation Seheel	Immediate truancy response	
9	Prevention and Community Education	Presence during community events such as Bluezapoola		0	Probation School Resource Officer	Teen Court Development	
		Administer Prop 64 After School Program to reduce delinquency				After School Program	
		Community Advisory Board for CCP				Additional presence at school events	

# **Public Health**

## 10 Essential Public Health Services

		Mandat	ted?			Mandat	ted?
		Conduct community health needs assessments	Υ			Provide access to Public Health Labs	Υ
1	Monitor Health	Determine health service needs and gaps in care	Υ	2	Diagnose &	Infectious disease surveillence, investigation, and response to outbreaks	Υ
1		Identify social and environmental threats to the health of the community	Υ	2	Investigate	Plan for and respond to public health emergencies	Υ
		Identify community assets and resources	Υ			Investigate foodborne outbreaks	Υ
		Provide health promotion activities including flu clinics and smoking cessation support.	Υ			Build coalitions to bring together resources from the whole community	Υ
	Inform, Educate,	Collaborate on health education effors with schools and local agencies	Υ		Mobilize	Health improvement planning efforts, programs, and projects	Υ
3	Empower	Send MonoGrams to inform the community about seasonal and ongoing public health issues	Υ	4	Community Partnerships	Convene partners to develop a community health improvement plan	Υ
		Provide accessible, bilingual, health information and resources via multiple media outlets	Υ			Develop MOUs with other organizations to improve continutity of care	Υ
				·			
	Develop Policies	Develop and track measureable objectives	Υ		Enforce Laws	Enforce sanitation codes	Υ
5		Foster leadership at all levels	Υ	6		Protect drinking water supplies	Υ
		Develop policies and ordinances to improve public health	Υ			Conduct timely inspections and response to complaints	Υ
		Advocate for legislation that supports public health and funding	Υ			Follow up on hazardous environmental exposures	Υ
		Provide outreach and education for special populations	Υ		Assure Competent Workforce	Provide education, training, and evaluation	Υ
		Provide culturally appropriate communication and materials	Υ			Provide monetary support and efficient procedures for license renewal	Υ
7	Link to Services	Refer and provide warm-hand offs to health & human services	Υ	8		Provide public health nursing internships and training programs	Υ
		Distribute mass qualntities of antibiotics or vaccines in the event of an outbreak or bioterrorism related attack	Υ			Test emergency response plan during a mock event to evaluate performance.	Υ
		-					
		Evaluate effectiveness of public health programs and services	Υ			Utilize best practices to guide work	Υ
		Allocate resources and reshape programs or organizational structure	Υ			Link with institutions of higher learning	Υ
9	Evaluate	Monitor trends in disease rates to assess effectiveness of disease prevention activities	Υ	0	Research	Monitor rapidly changing disease prevention and health promotion research	Υ
		Monitor trends in risk behaviors to assess effectiveness of health promotion activites	у			Revise practices in order to remain current with recommended preactices resulting from evidence based work	Υ

# **PUBLIC WORKS**

	Mandat	ted?			Manda <sup>-</sup>	ted?
	providing adequate road systems for tranportation throughout the County	У			providing office and techincal buildings for County services to be provided	У
	utilizing available funding to maintain and improve transportation systems	У	2		ensure energy efficiency of county buildings	N
Transportation Services	planning projects to maintain and enhance transportation systems	У	2	County Facilities	ensure access for all public to county buildings	у
	removing snow from county road system	У			provide for the future of county building needs	N
	Provide environmentally sustainable facilities for the disposal of solid waste	У			Provide safe and adequate vehicles and equipment to accomplish the mission of all county departments	n
Solid Waste	provide recycling and diversion programs to meet regulatory mandates	у	4	Matau Daal and Float	efficiently maintain and repair County fleet	n
Management	plan for the next generation of solid waste infrastructure	у	4	Motor Pool and Fleet	procure new vehicles and equipment and auction surplus vehicels and equipment	n
	coordinate with local jurisdictions to achieve a regional approach to solid waste management				provide a safe and evinronmentally safe workplace to maintain County fleet	У
	Maintain and manage 3 public cemeteries	n			providing campground for public use and enjoyment	n
	ensuring cemeteries are managed for current and future use	n		C	ensuring campground is maintained	n
Cemeteries			ь	Campgrounds	ensuring campground is safe with limited environmental impacts	n
	Providing safe and comfortable facilities for	n			Road Clousres for special events	n
	Managing and maintaining community facilities	n			General Support for Special Events	n
Community Facilities	Developing and renovating existing facilities	n	8	Community Support	Emergency Response to Community needs	n
	planning the future of community facilities	n			Responding to road issues and community requests	n
	Management  Cemeteries	Transportation Services  Transportation Services  Transportation Services  Individual to maintain and improve transportation systems  planning projects to maintain and enhance transportation systems  planning projects to maintain and enhance transportation systems  removing snow from county road system  Provide environmentally sustainable facilities for the disposal of solid waste generated within the County provide recycling and diversion programs to meet regulatory mandates  plan for the next generation of solid waste infrastructure coordinate with local jurisdictions to achieve a regional approach to solid waste management  Maintain and manage 3 public cemeteries ensuring cemeteries are managed for current and future use  Providing safe and comfortable facilities for community use  Managing and maintaining community facilities  Developing and renovating existing facilities	Transportation Services  It is importation throughout the County utilizing available funding to maintain and improve transportation systems  Planning projects to maintain and enhance transportation systems  Provide environmentally sustainable facilities for the disposal of solid waste generated within the County provide recycling and diversion programs to meet regulatory mandates  Management  Maintain and manage 3 public cemeteries  Maintain and manage 3 public cemeteries  Maintain and future use  Providing safe and comfortable facilities for community use  Managing and maintaining community facilities  Developing and renovating existing facilities in	Transportation Services  Transportation Services  Transportation Services  Transportation Services  In providing adequate road systems for transportation throughout the County utilizing available funding to maintain and improve transportation systems  planning projects to maintain and enhance transportation systems  Provide environmentally sustainable facilities for the disposal of solid waste generated within the County provide recycling and diversion programs to meet regulatory mandates  Plan for the next generation of solid waste infrastructure coordinate with local jurisdictions to achieve a regional approach to solid waste management  Maintain and manage 3 public cemeteries  Maintain and future use  Cemeteries  Providing safe and comfortable facilities for community use  Managing and maintaining community facilities  Developing and renovating existing facilities in	Transportation Services  Transportation Servic	Transportation Services    Providing adequate road systems for transportation throughout the County utilizing available funding to maintain and improve transportation systems planning projects to maintain and enhance transportation systems planning projects to maintain and enhance transportation systems provide for the future of county buildings and adaptate vehicles and equipment and accurate and adaptate vehicles and equipment and accurate and adaptate vehicles and equipment and accurate and accurate and adaptate vehicles and equipment and accurate and accurate and accurate a

#### **SHERIFF'S OFFICE Core Services** Mandated? Mandated? Preserve the peace (GC 26600) Civil processes (GC 26607, 26608, 26609) Make arrests (GC 26601) Υ Court Bailiff (GC 26611) 1 2 **Law Enforcement Law Enforcement** Investigate Crimes (GC 26602) Υ Search and Rescue (GC 26614) Patrol Ν Coroner Functions (GC 27460) House inmates pending court appearance County Director of Emergency Services (GC 26605) (MCC 2.60.090) House convicted misdemeanants (GC 9-1-1 Public Safety Answering Point / Υ 26605) Dispatch 3 Jail **Emergency Services** House certain convicted felons (AB

Υ

	Boa	Boating Patrol	N
5	Essential Services	OHV Patrol	N
5	Essential services	School Resource Officer	N
		Inmate workers	N

Provide programming to inmates

		CCW Permits	Υ
6	Essential Services	Explosive Permits	Υ
U	Laseittiai Services		

Code Red / IPAWS coordinator

# **Social Services**

		Manda	ted?			Mandat	ed?
		Child Protective Services (CPS) - emergency response, investigation	У			Adult Protective Services (APS) - emergency response, investigation	У
1	Child Welfare Services	Resource Family Approval; Family Reunification; Adoptions	у	2	Adult Samiana	Information and Referral, Case Management	У
1		Case Management; WRAPAround Program for at-risk children/families	у	2	Adult Services	Probate Conservator Referrals & Case Management	у
		Child Abuse Prevention program administration (CAPIT; CBCAP; PSSF); County Children's Trust Fund			Cross report allegations & coordination	Υ	
		Social Worker Assessments and Reassessments	У			Conservatorship referrals and investigations	N
3	In-Home Supportive	Quality Assurance	У	4	Probate	Inventory & Appraisal; Placement; On-going Case Management	N
<b>5</b>	Services (IHSS)	Case Management, Information and Payrolling System (CMIPS)	У	4	Conservatorships	Estate administration services; Representative Payee	N
		Non-profit consortium/Provider relations	Υ			Training and Certification by California PA PG PC Association	N
		Medi-Cal Eligibility & Enrollment	Υ		Financial Assistance &	CalWorks Eligibility & Case Management	У
	Health Coverage	Covered California Enrollment	Υ	6		General Assistance/General Relief	У
5		County Medical Services Program	Υ	0	Case Management	Emergency Assistance	У
		Effective transition to CalSAWS system	Υ			Homelessness Prevention Programs: HDAP and Homeless Assistance; CoC	N
		CalFresh Eligibility & Enrollment	Υ			Welfare to Work	Υ
7	Food Assistance	CalFresh Pandemic programming and enhancements	Υ	8	Workforce Services	Workforce Innovation and Opportunity Act (WIOA) Program: On-the-Job-Training	N
,	Food Assistance	CalFresh Expansion to SSI	Υ	0	Workforce Services	Employer & Employee Employment Services	Υ
		Fraud monitoring	Υ			Expanded Subsidized Employment	N
				. <u></u>			
		Antelope Valley Senior Center operations; Tri-Valley operations	N			Countywide Emergency Shelter Operations & Disaster Response	Υ
	Somion Somiono	Nutrition Programs (congregate and homedelivered meals)	N	1	5	Red Cross Coordination; Disaster Action Team (DAT); Recovery Services	Υ
9	Senior Services	Assisted Transportation services	N	0	Disaster Services	Recruitment, training & implementation - residents & staff	Υ
		Senior activities; Information & Assistance; COVID-19 support	N			Inter-agency coordination & planning	Υ

		Policy direction; leadership activities in County Welfare Director's Assoc.	Υ
11 Ad	Administration and	Financial planning and accounting	Υ
	Support Staff Development; new staff and on-boarding	Staff Development; new staff orientation and on-boarding	Υ
		Special projects and initiatives	Υ



# NOTICE OF AVAILABILITY OF 2023-2024 MONO COUNTY RECOMMENDED BUDGET AND PUBLIC HEARING BY THE MONO COUNTY BOARD OF SUPERVISORS

Notice is hereby given that the Recommended County Budget for fiscal year 2023-2024 will be available to members of the general public on July 31st, 2023, on the Mono County website.

Notice is also hereby given that the Board of Supervisors will meet at 9:00 A.M. as a special board meeting on Thursday, August 10, 2023 in the Board Chambers, 2<sup>nd</sup> floor, County Courthouse, Bridgeport, California, 93517. For the purpose of conducting a public hearing regarding the fiscal year 2023-2024 Recommended Budget, prior to adoption on September 12, 2023. Any member of the general public may appear at the hearing and be heard regarding any item related to the budget. The Board may continue the public hearing to Tuesday, August 15, 2023, if necessary. Members of the public may provide testimony in Bridgeport, at the address above, or at the Mammoth Lakes Civic Center located at 1290 Tavern Road, or via zoom.

https://monocounty.ca.gov/bos/page/board-supervisors-special-meeting-budget-hearing

Mary Booher Interim County Administrative Officer