

MAKES UP FOR **63%**YOUR APARTMENT

From the moment you lay your eyes on the 2003 Lancer, you'll know it's fighting above its weight class. Decked out with an embarrassing number of standard options, it isn't hard to see why this vehicle hates to be mentioned with other cars in its category. The '03 Lancer, If it had a shoulder, there'd be a chip on it.


Not all features standard on every Lancer model. See specifications for details on optional equipment and accessories

## STYLING


The style section. Unlike a lot of other cars in its category, the Lancer actually warrants one. Need proof? The tinted glass, power sunroof, roof-mounted antenna and optional spoiler are happy to act as exhibits A through D. Still skeptical? You won't be after taking in the Lancer's overall sleek, refined body style. Combine this with the tailored look of the clean, creased side panels and you're going to find yourself looking back over your shoulder more times than a snitch in a mob trial.

mitsubishicars.com/styling

ot all features standard on every Lancer model. See specifications for details on optional equipment and accessorie









## **PERFORMANCE**

Sporting a world-class chassis that spawned the legendary Lancer Evolution, this car keeps a grin on your face both behind the wheel and in front of the mirror. A high-torquing 2.0L engine, rack-and-pinion steering and 4-wheel independent suspension make sure of that. In fact, in addition to the 5-speed manual, the Lancer offers an adaptive shift control automatic transmission. It learns individual acceleration habits, then shifts gears to accommodate you driving style. If that weren't enough, this car also boasts a stainless steel exhaust system and has achieved Ultra Low Emissions Vehicle standards Considering all that this car has to offer, you'll understand why the 2003 Lancer has a hard time making small talk with its peers.







# WE CONSIDERED A WELCOME MAT

## **INTERIOR**

With this vehicle's cabin space, you'll close the door, but you might not believe you're inside. Especially when your undercarriage finds itself seated in an 8-way adjustable driver's seat. But don't get too high and mighty, you're not the only one with a good view. Rear, theatre-style inclined seating lets all your passengers vie for bystander attention. And a wide door opening allows them to pile in easily without the mastery of some forgotten yoga.

But make no mistake. Once you're inside, the air conditioning, cruise control, power door locks, power windows and folding power mirrors ensure you are the undisputed master of the interior. Any dissenters? Let them voice their concerns against the six-speaker in-dash CD system. Forget about your friends questioning who's in the driver's seat. With features like 60/40 rear fold-down seats, auto-off headlights and dimming interior lights, you might be searching for your reflection in the dual vanity mirrors to keep from doubting it yourself.



mitsubishicars.com/interior

Not all features standard on every Lancer model. See specifications for details on optional equipment and accessories.




### **SECURITY**

and available front side air bags. The ventilated front discs, flex-resistant RISE chassis and optional anti-lock









#### **FEATURES LIKE THESE OUGHT** TO BE WRAPPED.

IT'S THE EXTRAS THAT COME STANDARD ON ALL '03 MITSUBISHI CARS.

- · Dual front air bags1
- 3-point safety belts at all
- seating positions
- Height-adjustable front safety belt anchors
- · Steel side-guard door beams
- Child safety locks
- Front-wheel drive
- 4-wheel independent suspension
- · Power-assisted rack-and-pinion steering
- RISE chassis
- · Unibody construction
- auto-down
- · Stainless steel exhaust system Air conditioning
- Power windows + driver's side
  - Power door locks
  - · Power-assisted brakes
  - · Adaptive shift control (when
  - equipped with auto transmission)
  - · Rear window defroster
  - · Adjustable steering column
  - Auto-off headlights
  - · Remote release for hood and trunk

#### **OPTIONAL EQUIPMENT**

#### • Remote keyless entry **FACTORY OPTION** for

One-touch power sunroof

+ vent feature

## FACTORY OPTION for

Rear spoiler

# PREFERRED EQUIPMENT PACKAGE for LS

- Anti-lock brakes
- Dual front side air bags<sup>1</sup>

• 60/40 split rear seat + center

armrest + cup holders

Color-keyed door handles

#### LANCER ES



Shown in Munich Silver Metallic

#### FEATURES

- 140W Mitsubishi CD audio +4 speakers 8-way adjustable driver's seat
- Roof-mounted antenna · Power windows and door locks
- Power sideview mirrors
- Inside hood, trunk and fuel door releases
- Front door storage pockets
- Auto-off headlights
- Height-adjustable steering column
- Front side-mounted turn indicators
- Liquid-filled engine mounts Rear window defroster + timer
- 2-speed intermittent wipers
- Tinted glass
- 14" steel wheels + full covers

#### COMFORT

- Dual front vanity mirrors
- Dimming interior lights + time delay
- Trunk light
- Woodgrain interior trim

- POWERTRAIN
   2.0L 16-valve 4-cyl engine
- 5-speed manual transmission or
- 4-speed auto transmission + adaptive shift control

#### FUEL USE<sup>2</sup>

- 5-speed MT 27/33 (city/highway)
- 4-speed AT 24/31 (city/highway)
- Fuel tank (gal) 13.2

## LANCER LS



Shown in Thunder Gray Metallic

- 140W Mitsubishi CD audio + 6 speakers Liquid-filled engine mounts
- 60/40 split rear seat + center armrest + cup holders
- Available one-touch power sunroof
- Remote keyless entry
- Auto-off headlights
- Cruise control
- Inside hood, trunk and fuel door releases
- Height-adjustable steering column
- Available front side air bags¹
- 4-wheel independent suspension + front and rear stabilizer bars
- 15" alloy wheels
- Available anti-lock brakes
- Front side-mounted turn indicators • Power sideview mirrors

- Rear window defroster + timer
- Variable intermittent wipers

#### COMFORT

- Same as ES plus Rear-seat headrests
- Rear-seat center armrest + cup holders

#### POWERTRAIN

Same as ES

- 4-speed AT 24/31 (city/highway)
- Fuel tank (gal) 13.2

## LANCER O-Z® RALLY



Shown in Lightning Yellow

- 140W Mitsubishi CD audio + 4 speakers Power sideview mirrors
- 60/40 split rear seat + center armrest + cup holders
- · Available one-touch power sunroof
- Remote keyless entry
- Auto-off headlights • EVO VII instrument gauge cluster
- Cruise control
- Inside hood, trunk and fuel door releases
- Height-adjustable steering column
- 4-wheel independent suspension + front and rear stabilizer bars
- 15" O•Z® Racing alloy wheels Available rear spoiler
- Front, rear and side ground effects Front side-mounted turn indicators

#### • Liquid-filled engine mounts

#### COMFORT

Same as ES plus

 Brushed metal-finish interior trim Sport-touch steering wheel, shift knob and hand brake lever

#### **POWERTRAIN**


Same as ES

FUEL USE<sup>2</sup> Same as ES

#### **ACCESSORIES**

Make it your own. There's no better way than with Mitsubishi Genuine Accessories. Add them at the time of purchase and they'll not only be installed, but covered under a 3yr/36,000-mile limiter warranty. And even better, you may be able to work them into your monthly car payment. Why not? Let the leather-trimmed seats soothe your body as the 6-disc in-dash CD changer takes care of your mind. Crack the sunroof, take in the rays and let the wind deflector deal with the breeze. After all, why should the spoiler get all the fun.

mitsubishicars.com/accessories





- 6-CD in-dash changer
- Bike carrier (fork mount
- Rike carrier (upright)\*
- Cargo po
- Cargo organizer
- 01 1 11 11 1
- Door eill souff plat
- , and the second se
- . Lineare alate forms

- Luggage basket\*
- Mudguards
- Nose mas
- Polished-steel exhaust tip
- Rear spoile
- Seat cover
- Sport chift kno

- Mhool look

\* Sport rack kit required.



WARRANTIES\* Every 2003 Mitsubishi comes with a 3-year/36,000-mile New Vehicle Limited Warranty, a 5-year/60,000-mile Powertrain Limited Warranty, and a 7-year/100,000-mile Anti-Corrosion/Perforation Limited Warranty.

DIAMOND CARE\*\* DELIVERY Your new Mitsubishi will be prepared, inspected and explained to you prior to deliver DIAMOND CARE PROTECTION PLAN Extended service coverage is available for up to seven years or 100,000 miles after your purchase. LEASING AND FINANCING Many leasing and financing programs are available through Mitsubishi Motors Credit of America, Inc. See your Retailer for details. Not all customers will qualctude.

DIAMOND CARE ROAD SERVICE Should your Mistabishi become inoperable due to a warratable failure in the first three years or 36,000 miles, Mistabishi Motor Sales of America, Inc. (MMSA) will authorize your vehicle to be towed to the nearest Authorized Retailer or Service Center at no charge." Yowing beyond the three-year or 38,000-mile limit for Diamond Care Road Service is covered and reimbursable if the problem that CONCLERGE SERVICE Available 24 hours a day, 386 days a year for the first three years or 36,000 miles. Well do everything to help gly you back not read and take cared you if you've stranded.

We will assist you in making arrangements such as rental car and hotel reservations. We will also call your home or office to advise family members or colleagues of your inconvenience.

NOTE Technical data, features, options and other equipment shown in this brochure are based on the latest information available at the time of printing and are subject to change without notice. Headlights, parking lights, fog lights and instrument panel lights on whicles may be illuminated to fillustration purposes only. Some whicles may be shown with optional equipment and accessories. O "Z" Racing is a registered trademark of O.Z. Italy, S.p.A.

SAFETY Safety is a two-way street. It requires your attention and cooperation. Please fasten your safety belt, drive responsibly and obey all local traffic laws.

OPTIONAL EQUIPMENT Availability of vehicles with specific features may vary. For further information contact your Retailer. For the Retailer nearest you, call 1-888-MITSU2003 or visit our website at mitsublishicars.com.

See your Missubshi Motors Retailer for all Limited Warranty details. Towing will not be covered if your whole is divineable and driving would not pose a safety problem or cause further damage to your vehicle; or if wehicle is inoperable as a result of an accident, owner abuse, tack of maintenance, or driver error. Diamond Care Road Service towing coverage applies only to vehicles within the contenental US, Alaska and Hawaii.

#### **DIAMOND CARE**

# EXTERIOR COLORS









Innsbruck White

Phoenix Red









Diamond White Pearl

Rio Red Pearl

Labrador Black Pearl

Royal Blue Pearl

Lightning Yellow

# INTERIOR COLORS



Black Sport Fabric



Gray Sport Fabric (ES, LS)



Tan Sport Fabric

#### COLOR SCHEMES

|    |    | O=Z®  |                        |                         |
|----|----|-------|------------------------|-------------------------|
| ES | LS | RALLY | EXTERIOR COLORS        | INTERIOR COLORS         |
| •  |    |       | Innsbruck White        | Gray, Tan               |
|    |    | •     | Phoenix Red            | Black                   |
| •  | •  |       | Thunder Gray Metallic  | Gray                    |
|    | •  | •     | Thunder Gray Metallic  | Black                   |
| •  | •  |       | Munich Silver Metallic | Gray                    |
|    | •  | •     | Munich Silver Metallic | Black                   |
| •  | •  |       | Coronado Sand Metallic | Tan (+ Gray, ES)        |
|    | •  |       | Diamond White Pearl    | Black, Gray, Tan        |
|    |    | •     | Diamond White Pearl    | Black                   |
| •  | •  |       | Rio Red Pearl          | Gray, Tan               |
| •  | •  |       | Labrador Black Pearl   | Gray, Tan               |
|    | •  | •     | Labrador Black Pearl   | Black                   |
| •  | •  |       | Royal Blue Pearl       | Gray, Tan (+ Black, LS) |
|    |    |       | Lightning Yellow       | Black                   |

# WHEEL DETAILS



14" steel + cover (ES)



15" alloy (LS) P195/60 R15 All-Season



15" O•Z® Racing alloy (O•Z® RALLY) P195/60 R15 All-Season

|             |   | ES | LS | O•Z® RALLY |
|-------------|---|----|----|------------|
| ENGINEERING | 2.0L SOHC 16-valve 4-cylinder engine                    | •  | •  | •          |
|             | Horsepower: 120 hp @ 5500 rpm                           | •  | •  | •          |
|             | Torque: 130 lb-ft @ 4250 rpm                            | •  | •  | •          |
|             | Multi-port fuel injection                               | •  | •  | •          |
|             | Electronic ignition + anti-theft engine immobilizer     | •  | •  | •          |
|             | 5-speed manual transmission or                          | •  |    | •          |
|             | 4-speed automatic transmission + adaptive shift control | •  | •  | •          |
|             | Stainless steel exhaust system                          | •  | •  | •          |
| CHASSIS &   | Unibody construction                                    | •  | •  | •          |
| SUSPENSION  | Front independent suspension + MacPherson struts        |    | •  | •          |
|             | Front stabilizer bar                                    |    | •  | •          |
|             | Rear independent multi-link suspension + coil springs   | •  | •  | •          |
|             | Rear stabilizer bar                                     |    | •  | •          |
|             | Power-assisted rack-and-pinion steering                 | •  | •  | •          |
|             | Power-assisted front disc brakes                        | •  | •  | •          |
|             | Available anti-lock braking system (ABS)                |    | •  |            |
| SECURITY    | 3-point safety belts for all seating positions          | •  | •  | •          |
|             | Available dual front side air bags*                     |    | •  |            |
|             | Dual front air bags*                                    | •  | •  | •          |
|             | Child safety locks                                      | •  | •  | •          |
|             | Lower and upper anchors for child seat installation     | •  | •  | •          |
|             | Emergency illuminated inside trunk release              | •  | •  | •          |
|             | RISE (Refined Impact Safety Evolution) chassis          | •  | •  | •          |
|             | Steel side-guard door beams                             | •  | •  | •          |
|             | Front and rear crumple zones                            | •  | •  | •          |
|             |   |    |    |            |
| EXTERIOR    | Auto-off headlights                                     | •  | •  | •          |
|             | Power sideview mirrors                                  | •  | •  | •          |
|             | Electric rear-window defroster + timer                  | •  | •  | •          |
|             | Variable intermittent windshield wipers + mist control  |    | •  | •          |

| Auto-off headlights                                    | • | • | • |
|--|---|---|---|
| Power sideview mirrors                                 | • | • | • |
| Electric rear-window defroster + timer                 | • | • | • |
| Variable intermittent windshield wipers + mist control |   | • | • |
| Tinted glass   | • | • | • |
| Roof-mounted antenna                                   | • | • | • |
| Available one-touch power sunroof + vent feature       |   | • | • |
| Color-keved front, side and rear ground effects        |   |   | • |

#### **DIMENSIONS**

INTERIOR MEASUREMENTS: Headroom (in., front/rear) – 38.8/36.7; with sunroof 38.8/36.4; Legroom (in., front/rear) – 43.2/36.6; Shoulder room (in., front/rear) – 54.1/53.3; Cargo volume (cu tt) – 11.3; Passenger volume (cu tt) – 93.9; with sunroof 92.05



<sup>&</sup>quot;Always place an infant in a rear-facing infant seat in the rear seat. Always transport children 1 to 12 years old in the rear seat and use appropriate child restraints. Always buckle your safety belt. Keep 10" between the center of the front air bag cover and your breastbone. Sit well back and upright without leaning against the window or door.



**ECLIPSE COUPE** 



OUTLANDER



MONTERO



MONTERO SPORT



LANCER



GALANT





ECLIPSE SPYDER

#### mitsubishicars.com/heritage



We are Mitsubishi. We build quality cars. Yet we also offer something more. Because while a car should answer your needs, it should also stir your emotions. Like it or not, cars are a window through which the world views us. Through that window we can appear dull and lifeless—sensible to the point of boring. Or we can show the world that our hearts beat strong, and our minds are quick. Mitsubishi takes pride in building cars that ignite the vital spark which often lies sleeping just beneath the surface in each of us. Cars that challenge us to wake up and drive."

1-888-MITSU2003 mitsubishicars.com