

fleet.ford.com • 1.800.34.FLEET

To Serve You

GOVERNMENT SALES REGIONAL MANAGERS

Don Cobb Northeast States:

CT, DE, MA, MD, ME, NH, NJ, NY, PA, RI, VT 860.250.9914 dcobb@ford.com

James Morgan Southeast States:

AL, FL, GA, NC, SC, TN, VA 901.230.0125 jmorga12@ford.com

Jeff Nichols

North Central States: IA, IL, IN, KY, MI, MN, OH, WI, WV 313.595.4691 jnichol3@ford.com

Greg Dugan South Central States: AR, KS, LA, MO, MS, OK, TX 972.632.8643 gdugan@ford.com

Scott Clark

Western States: AK, AZ, CO, MT, ND, NE, NM, SD, UT, WY 801.808.4982 sclark10@ford.com

Steve Hoe

Western States: CA, HI, ID, NV, OR, WA 916.705.5350 shoe@ford.com

GOVERNMENT SALES MANAGER

Tony Gratson 313.390.1041 tgratson@ford.com

STATE & LOCAL GOVERNMENT SALES MANAGER

Ron Anderson 313.390.1058 randers1@ford.com

VEHICLE SPECIAL ORDER (VSO) SALES COORDINATOR

Cale Kehoe VSO Coordinator 313.390.0855 ckehoe1@ford.com

FEDERAL GOVERNMENT SALES MANAGER

Debra Hairston 313.390.1095 dhairsto@ford.com

MUNICIPAL BUSINESS **DEVELOPMENT MANAGERS** Tabitha Crawford

CO, CT, DC, DE, IA, ID, IL, MA, MD, ME, MN, MT, ND, NE, NH, NJ, NY, PA, RI, SD, UT, VT, WI, WY 313.594.1825 tcrawf22@ford.com

Janet Doty

jdoty@ford.com

FINANCE PROGRAM 1.800.241.4199 (Press 1)

• FIN Enrollment/Website (Press 1) Fleet Sales/Order-to-Delivery (Press 2)

The FCIC supports Fleet Accounts by providing a single source to answer all of your Fleet-related questions.

FORD FLEET CUSTOMER SERVICE

Choose from the following selections:

Fleet Customer Information

1.800.668.5515 (CANADA)

Open 8:30 AM - 5:00 PM EST

1.800.34.FLEET (U.S.)

Center (FCIC):

POLICE INTERCEPTOR® MODIFIERS GUIDE

Call Center: 877.840.4338 Downloadable PDF: fordpoliceinterceptorupfit.com

FORD FLEET

North American Fleet, Lease & Remarketing Operations

www.ford.com/fordpoliceinterceptor

Some features discussed may be optional. Vehicles shown may contain optional or modifier-installed equipment. Features shown may be offered only in combination with other options or subject to additional ordering requirements or limitations. Information in this brochure was developed from Order Guides as of July 2015. Following publication of this catalog, certain changes in standard equipment, options and the like, or product delays may have occurred which would not be included in these pages. • Always wear your safety belt, secure children in the rear seat and follow airbag warning label instructions. • Ford SYNC®: Driving while distracted can result in loss of vehicle control. Only use SYNC/other devices, even with voice commands, when it is safe to do so. Some features may be locked out while the vehicle is in gear. Not all features are compatible with all phones. • For more information, visit fleet.ford.com. • Ford Motor Company reserves the right to change product specifications at any time without incurring obligations. Comparisons based on competitive models, publicly available information and Ford certification data at time of printing. • Unity is a registered trademark of Unity Manufacturing Co. • Vertex Standard is a trademark of Vertex Standard LMR, Inc. • Whelen is a registered trademark of Whelen Engineering Co., Inc.



Printed in USA. Please recycle.



AK, AL, AR, AZ, CA, FL, GA, HI, IN, KS, KY, LA, MI, MO, MS, NC, NM, NV, OH, OK, OR, SC, TN, TX, VA, WA, WV 313.390.7184

FORD CREDIT MUNICIPAL

2016 **POLICE & SPECIAL SERVICE VEHICLES**



Go Further



¹Assembled in the U.S.A. with domestic and foreign parts. ²Based on IHS Polk U.S. Police Industry registration data through May 2015. ³Available feature. ⁴Compared to the previous generation. ⁵Tested with 93-octane fuel. ⁶Based on Michigan State Police and L.A. County Sheriff's Dept. test results for 2015 models. 7Statistical tie for best time in L.A. County Sheriff's Dept. testing.

One's Refined, One's Reissued; Both Command R-E-S-P-E-C-T

United in the fight against crime, the Ford Police Interceptors comprised of both Sedan and Utility - are America's best-selling pursuit-rated police vehicles.² In fact, the made-in-America¹ Ford Police Interceptor[®] lineup is the market-share leader in 41 states? Unique features such as EcoBoost[®] power,³ Surveillance Mode,³ Pursuit Mode, safety-oriented telematics,³ and police-calibrated Intelligent AWD all contribute to the strong demand. So do the roomy, durable front seats, employing slim bolsters for easy ingress and egress.⁴ Since the new 2016 Utility and carryover 2015 Sedan hail from the same platform, each one comes equipped with common components and shared key maintenance parts. Actions, of course, speak louder than words: The 365-hp⁵ EcoBoost V6-powered³ Interceptors continue to outgun the V8-equipped competition in official testing⁶ (highlighted below; segmented by sedan and utility).

TOP MARKS FOR POLICE INTERCEPTORS EQUIPPED WITH THE 3.5L ECOBOOST V63 AND STANDARD AWD



High-Speed Dynamics: Best Lap Average – Utility L.A. County Sheriff's Dept. & Michigan State Police



High-Speed Dynamics: Best Lap Average – Sedan L.A. County Sheriff's Dept.



Pursuit Dynamics: Best Lap Average – Sedan/Utility L.A. County Sheriff's Dept. (exclusive test)



Acceleration: Best 0-30, 60 & 100 MPH - Sedan/Utility L.A. County Sheriff's Dept. & Michigan State Police



Acceleration: Best 30-60 & 60-100 MPH – Sedan/Utility L.A. County Sheriff's Dept. (exclusive test)



Acceleration: Best Quarter Mile – Sedan⁷/Utility L.A. County Sheriff's Dept. & Michigan State Police



Braking: Best 60-0 MPH – Utility L.A. County Sheriff's Dept. & Michigan State Police







New 2016 Police Interceptor[®] Utility Is The Law's Top Enforcement Pick¹

North America's best-selling pursuit-rated police vehicle' receives a refresh.

Previously, the direct-injected, twin-turbocharged, 365-hp² 3.5L EcoBoost® V6 was made available, and the front seats were markedly improved for greater room and durability, plus quicker entry and exit.³ This year, exterior styling is sleeker, with new front and rear fascias, plus strategically placed air curtains that improve aerodynamics. The new, bolder grille boosts cooling and is now common to every model. It's flanked by new headlamps with LED low beams – halogen high beams can wig-wag.^{4,5} Taillamps are redesigned, the decklid lock cylinder is relocated, and there's a new downforce-inducing rear spoiler. Spacious accommodations are fortified with new instrumentation, a new steering wheel setup, and a new center stack with larger controls for improved ergonomics. A new liftgate release switch in the overhead console is not only handy, but helps provide added security by relocking the mechanism after 45 seconds if unopened. One-touch-up/-down power driver and front-passenger windows and a rear view camera with washer are now standard – the camera display in the 4" center-stack LCD screen is standard too, or choose to have that display in the rearview mirror as a no-charge option. The new Individual Tire Pressure Monitoring System (TPMS) displays pinpoint accuracy. Surveillance Mode technology^{4,6} alerts for a presence behind the vehicle. And the new Ford Telematics[™] powered by Telogis[®] – Law Enforcement Edition^{4,7} displays insights into driver behavior, engine performance and much more through a single portal. Unchanged interior dimensions means current equipment can readily transfer, and some common components - front seats, brakes, etc. - are shared with the Sedan.

The 2016 Ford Police Interceptor Utility also features a new Shadow Black exterior, a new Blue Jeans exterior, and a slew of lighting solutions⁴ that include:

- New forward indicator pocket warning lamps⁸ custom-designed, multifunctional Park/Turn/Warn (PTW) LED assemblies integrated into the headlamp system
- New front warning auxiliary lamps⁸ integrated, custom-designed LED assemblies
 New taillamp housing⁹
- Front Headlamp Lighting Solution, and Taillamp Lighting Solution each with side warning LEDs; headlamps have high-beam halogen bulbs for wig-wag simulation⁵
- Sideview mirror side markers backlit-flashing, linear, high-intensity LEDs
- Spot lamps high-intensity LEDs and swivel mounts
- Integrated grille lamps high-intensity LEDs (Ready-for-the-Road Package only)
- Rear quarter-glass side markers wide-angle LEDs



¹Based on IHS Polk U.S. Police Industry registration data through May 2015. ²Tested with 93-octane fuel. ³Compared to the previous generation. ⁴Available feature. ⁵Does not include controller. ⁶System can be configured to meet specific agency needs. For new-production ship through, contact Crown North America at 1.800.321.4934, ext. 3425, or visit crown-na.com. For aftermarket system ordering, contact Intermotive Vehicle Controls at 1.800.969.6080, or visit intermotive.net. ⁷Ford Licensed Accessory. ⁸Requires pre-wiring for grille lamp, siren and speaker. ⁹Does not include installation of LEDs.



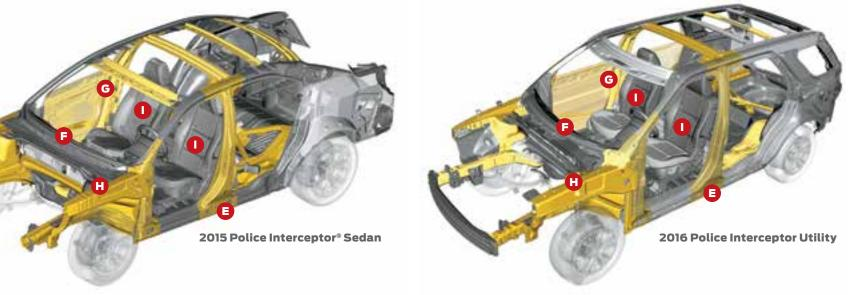
Officer Protection Comes First (Proof Is in the Details)

- **A. 75-mph rear-impact crash tested.**¹ Ford Police Interceptors continue a proud tradition of being the only pursuit-rated vehicles to pass extreme rear-impact crash testing.¹ The Special Service Police Sedan passes too.
- **B. Surveillance Mode.**^{2,3} This system warns that someone is approaching the rear of the vehicle. Upon detection, a chime sounds, the driver's window automatically rises and all doors lock. Intermittent Fault Filter[®] (IFF) technology sifts out erroneous changes in sensor signals.
- **C. Manual key lock cylinders.** The 3 exterior cylinders on the front doors and decklid/ liftgate – provide quick, reliable access with a simple fleet key.
- D. Ballistic front-door panels.² Manufactured by DEW Engineering, each panel is certified to full NIJ Level III specifications⁴ National Institute of Justice Standard 0108.01. Per LAPD (Los Angeles Police Department) requirements, they're also designed to withstand special-threat rounds⁴ 7.62 x 39 mm mild steel core type 56, plus 5.56 x 45 mm M193 and M855.

- **E. SPACE (Side Protection And Cabin Enhancement) Architecture.** A hydroformed cross-vehicle beam solidifies the vehicle's sides.
- **F. Multiple airbags.**⁵ Just in case, the front-seat Personal Safety System[™] (with front airbags), front-seat side airbags, and 1st- and 2nd-row Safety Canopy[®] System (housing side-curtain airbags) are at the ready.
- **G. Hidden rear door-lock plungers.**² These out-of-sight plungers are manually operable only by officers in front.
- **H. Virtual force field of assurance.** Safety cell construction helps direct the force of a collision around the occupant compartment. Ultra-high-strength boron steel, high-strength aluminum alloy, and advanced plastics add reinforcement.
- **I. Extra-tough anti-stab plates.** To help keep unruly types at bay, deflective steel intrusion plates are built into the driver and front-passenger seat backs.

A.

¹The full-size spare tire secured in the factory location is necessary to achieve police-rated 75-mph rear-impact crash-test performance attributes. ²Available feature. ³System can be configured to meet specific agency needs. For new-production ship through, contact Crown North America at 1.800.321.4934, ext. 3425, or visit crown-na.com. For aftermarket system ordering, contact Intermotive Vehicle Controls at 1.800.969.6080, or visit intermotive.net. ⁴Contact 1-800-34-FLEET for panel performance specifications. Visit fleet.ford.com for more details. **Warning: As with any body armor, protection provided by the ballistic door panel is limited. Certain rounds or combinations of rounds may penetrate the panel and cause serious injury or death. ⁵Always wear your safety belt and follow airbag warning label instructions.**



Get a Grip: They're the Only Pursuit-Rated Vehicles with AWD' Standard

Police-calibrated Intelligent AWD isn't an add-on package – for every Ford Police Interceptor,[®] it's a full-time, self-activating system that continually adjusts torque distribution during all conditions. And it's easy to operate: Just drive. Preemptive torque is delivered by the millisecond among all 4 wheels to help maximize traction in snow or rain, on ice or gravel, and even when maneuvering on dry pavement. An active, on-demand coupler allocates a precise amount of torque from the front to the rear; up to 100% of available torque to either axle. There's no delay in delivery, and no wayward noises or clunks emanate from the system. Aggressive handling at any speed is predictable and easy. Intelligent AWD was co-developed with EVOC (Emergency Vehicle Operator Course) instructors for the utmost responsiveness and performance in challenging situations.

Police-programmed AdvanceTrac[®] electronic stability control provides the confidence to hit corners hard? Monitoring driving situations through wheel speeds, steering angle, lateral acceleration, and vehicle rotation for both the vertical yaw axis and horizontal roll axis, AdvanceTrac adjusts automatically. To help avoid skidding and fishtailing, it utilizes the Anti-Lock Brake System (ABS) and all-speed traction control whenever wheelslip, understeer, oversteer or roll motion is detected. Roll Stability Control[™] is unique to the Utility: Gyroscopic sensors check body-roll angle at least 100 times per second.

¹Front-wheel drive available on Sedan. ²Remember that even advanced technology cannot overcome the laws of physics. It's always possible to lose control of a vehicle due to inappropriate driver input for the conditions. Visit fleet.ford.com for more information on AdvanceTrac electronic stability control or AdvanceTrac with RSC[®] (Roll Stability Control).



Power on Demand: EcoBoost® Responds Without Hesitation, in Cold or Heat



High-powered Police Interceptor® V6 output is just the ticket to optimize closing speed for rapid takedowns. Generating a formidable 365 hp! the twin-turbo, direct-injection EcoBoost® V6 – tuned exclusively for police operations, and now available on both the Utility and Sedan – also delivers a powerful flat torque curve across the rev range. Output for the standard 3.7L V6 Interceptor Utility is a robust 304 horses. A 305-hp flex-fuel² 3.7L V6 is standard on the Interceptor Sedan AWD, while the available FWD-configured Interceptor Sedan performs with a 288-hp, flex-fueled 3.5L V6. Naturally aspirated V6 muscle employs twin independent variable camshaft timing (Ti-VCT) to help achieve peak power or efficiency, as conditions warrant.



Horsepower Torque (lb.-Drivetrain Top speed (r EPA-estimat ratings (mpg

Tested with 93-octane fuel.²Flex fuel is not available in states with California emissions standards: CA, CT, MA, MD, ME, NJ, NY, OR, PA, RI, VT and WA.³The earlier of 5 years or 100,000 miles with PowertrainCARE coverage is a Ford Protect Ford Extended Service Plan (ESP) – with a zero deductible – that's standard on all Police Utility and Sedan models, except in Florida and New York, where it is the earlier of 5 years or 100,000 miles with a PowertrainCARE Limited Warranty. See your dealer for full details. In Texas, Ford ESP is a Service Contract from Ford Motor Service Company (License #SCP-165). "Electronically limited in police powertrain calibrations. "Actual mileage will vary.


Shift points for the 6-speed automatic are programmed to maximize V6 acceleration. The transmission adapts to officer driving habits, tracking maneuvers for optimal response in cruising situations as well as pursuit mode. Police-tuned, electric power-assisted steering (EPAS) ensures light turning effort at low speeds. Suspension components are finely calibrated for deft maneuvering at any speed. All of which reinforces the maxim of "Just drive."

Engine and transmission components are backed by the assurance of the earlier of 5 years or 100,00 miles with Ford Protect PowertrainCARE This coverage is further proof of the faith in dependability – backed by Ford Motor Company, honored at all Ford Dealerships, and fixed with Ford authorized parts installed by factory-trained and -certified technicians.



EXTRAORDINARY POWERTRAINS – EMPLOYING SMART 6-SPEED TRANSMISSIONS – OFFER DISTINCT PERFORMANCE AND EFFICIENCY ADVANTAGES OVER THE COMPETITION:

	2016 Interceptor Utility 3.7L Ti-VCT V6 FFV ² (Standard)	2016 Interceptor Utility 3.5L EcoBoost V6 (Optional)	2015 Interceptor Sedan 3.7L Ti-VCT V6 FFV ² (Standard)	2015 Interceptor Sedan 3.5L Ti-VCT V6 FFV ² (Optional)	2015 Interceptor Sedan 3.5L EcoBoost V6 (Optional)	2015 Special Service Sedan 2.0L EcoBoost I-4 (Optional)
rer (hp @ rpm)	304 @ 6,500	365 @ 5,500 ¹	305 @ 6,500	288 @ 6,500	365 @ 5,500 ¹	240 @ 5,500 ¹
oft. @ rpm)	279 @ 4,000	350 @ 1,500-5,000 ¹	279 @ 4,000	254 @ 4,000	350 @ 1,500-5,000 ¹	270 @ 3,000 ¹
	All-wheel drive	All-wheel drive	All-wheel drive	Front-wheel drive	All-wheel drive	Front-wheel drive
l (mph) ⁴	131	131	131	131	148	120
nated ipg)⁵	15 city/20 hwy	15 city/20 hwy	18 city/25 hwy	18 city/26 hwy	16 city/23 hwy	20 city/30 hwy
	FLEX FUEL	Seconost	FLEX FUEL	FLEX EUEL	Seconost	Seconost





Going Beyond the Call

Heavy-duty durability is a result of being tested thoroughly. Evaluations are scrutinized for structural and mechanical integrity.

Heavy-duty steering and suspensions respond in the name of control, capability and comfort. Electric power-assisted steering (EPAS) adjusts to vehicle speed, crowned roads and crosswinds. For smooth, predictable, high-speed handling at every turn, the front and multilink rear suspensions are fully independent – each one also incorporates a sturdy stabilizer bar to combat body lean. Helical coil springs and stiffened, gas-pressurized hydraulic shocks are made for the rigors of police work. Premium hubs and bearings are extra-large for extra-long durability. The unique Ford designed underbody deflector plate¹ helps divert debris and guard against scrapes – crucial to the integrity of the oil pan. The plate's shape facilitates oil-filter changes.

Heavy-duty anti-lock disc brakes contribute to extreme high performance. Because police vehicles don't just need to go fast, they must halt rapidly – under control. Developed in association with the Los Angeles County Sheriff's Department and Michigan State Police, this long-wear-life system's unique, inverted-hat vented rotors are paired with unique calipers and pads for high thermal capacity.

Heavy-duty cooling system regulates extreme heat. The high-capacity radiator, engine oil cooler and transmission fluid cooler – working with the police-calibrated fan and grille – optimize operation in times of pursuit or periods of idling.

Heavy-duty wheels are teamed with police-purposed tires. Hefty 18" steel wheels are designed to withstand the punishment of daily duty no matter where the trail leads. The 5-spoke design lets the brakes breathe freely and stay cool. Tires are constructed to maximize grip, handling, rigidity and tread wear. To keep things rolling, the spare is not only full size, it's equipped with a Tire Pressure Monitoring System (TPMS) sensor. While TPMS is a standard vehicle feature, the Utility now takes it one step further with Individual TPMS, which can display exact pressure figures – tire by tire.


Heavy-duty alternator meets demands. Ample support for radar, lights, radios, cameras, computers and more.

Heavy-duty door tethers strengthen hinge action during police work. A front-door exclusive.











¹Available feature. ²Driving while distracted can result in loss of vehicle control. Only use mobile phones and other devices, even with voice commands, when it is safe to do so. Not all features are compatible with all phones. ³SYNC Services varies by trim level and model year and may require a subscription. Traffic alerts and turn-by-turn directions available in select markets. Message and data rates may apply. Ford Motor Company reserves the right to change or discontinue this product service at any time without prior notification or incurring any future obligation. ⁴Driver-assist features are supplemental and do not replace the driver's attention, judgment and need to control the vehicle. ⁵System can be configured to meet specific agency needs. For new-production ship through, contact Crown North America at 1.800.321.4934, ext. 3425, or visit crown-na.com. For aftermarket system ordering, contact Intermotive Vehicle Controls at 1.800.969.6080, or visit intermotive.net.

From Electronics to Ergonomics, It's One Heckuva Law-Abiding Cockpit

Police-purposed cabin. Within the ergonomically designed living guarters of the Sedan and Utility. police-specific amenities are numerous. A pair of info-packed MyFord® screens 🔕 – featuring an engine-idle meter readout - can be operated by 5-way steering wheel-mounted controls. The certified speedometer (also available in digital format through a MyFord screen) provides accurate readouts at a glance, and an engineered-in, column-mounted shifter 🕑 is a durable space saver. For convenience, pedals 🕝 are adjustable, and the Sedan trunk release 🖸 or new Utility liftgate release are finger-touch-activated. Dual 12-volt powerpoints () are also guick-access handy.

Voice-activated Ford SYNC.^{®1,2} Once paired, SYNC recognizes a cell phone and supports hands-free voice calling. Press a switch on the steering wheel, then speak commands. SYNC Services³ provides turn-by-turn driving directions,² custom traffic alerts,² and much more. SYNC even enables some verbal command of devices plugged into the USB port¹ 🕞 that's conveniently integrated with an auxiliary audio input jack. (Check out www.ford.com/technology/sync for more details.)

Customizable, auxiliary control buttons.¹ Minimize distraction while performing police tasks on the go: Ford engineers integrated 4 remappable switches G (Sedan shown) on the steering wheel. They can connect the driver to aftermarket equipment, including lights, sirens, speakers and canine door releases. Whatever the need, grounded outputs are on board for use with the switches.

Aftermarket cost-savings potential. A recessed universal top tray (1) is sized ideally for speed-sensing systems. The removable, Ford designed steel console mounting plate $\mathbf{0}$ is a another solid foundation for aftermarket equipment. Center-console space measures a wide-open 9" between the driver and frontpassenger seats, matching the width of the Crown Victoria Police Interceptor (CVPI) center console. So transfer of an existing CVPI apparatus is easy and direct; channel wiring from the back of the vehicle and/or the instrument panel.

Radar detection. While driving, BLIS[®] (Blind Spot Information System) with cross-traffic alert^{1,4} can lend an assist before changing lanes: Look for an amber warning light in a sideview mirror if a vehicle is detected on either side. When slowly backing up, cross-traffic alert sounds an alarm, flashes a light in the sideview mirror, and issues a message-center notice if any vehicles are sensed to be approaching – from up to 15 yards away.

More ways to raise awareness. The ultrasonic Reverse Sensing System¹ issues audible notifications when objects are recognized within 6' of the vehicle while slowly backing up. A rear view camera⁴ 1 that transmits a full-color image of what's happening behind is now standard – with a washer – on the Utility (view the image on the standard center-stack screen or choose to have it displayed in the rearview mirror instead, at no charge); opt for a camera¹ on the Sedan. Surveillance Mode^{1,5} is another way to add "eyes" in back: It utilizes existing driver-assist technologies to warn the driver, roll up the driver's window, and lock all doors when an individual is detected moving near the vehicle's rear.



Utility: as Comfortable as It Is Capable

A big patrol vehicle that accommodates officers big-time. This intimidating-to-criminals ride offers commanding views and presence. Head room, shoulder room and hip room are generous throughout. Since every second counts, the front seats feature slim, uniquely shaped seat back bolsters that enable officers to quickly and ergonomically get in, get going and get out. Those minimized bolsters supply ample room for a holstered pistol (left- or right-hand). Front seats are also reinforced with extra-tough, long-wear cloth to help ensure resistance against gun butts, duty belts and other implements. To allow for a finessed officer fit, the 6-way power driver's seat is standard; a 6-way power front-passenger seat is newly available.

60/40 split-fold bench in back. Reconfigure it as circumstances dictate, or quickly and conveniently fold the full bench for a capable 85.1 cu. ft. of load space. Recessed seating positions are outfitted in easy-clean vinyl.

Capacity for cargo, carbines and canines too. Cavernous carry-all room makes the Utility the perfect choice for K-9 officers and SWAT team members with gear. Devices and dogs can be kept cooler with the auxiliary air conditioning.¹ Without compromising the 800-lb. load-floor capacity or the increased 1,630-lb. standard payload capacity, a full-size spare – complete with TPMS sensor – is stored under the flat workspace. And now the liftgate can be unlocked simply at the pull of a switch in the cabin's overhead console.





Sedan: as Comfortable as It Is Practical

Improved front seats and modified B-pillar trim¹ Compared to the previous generation of seating, reduced seat back bolsters create a noticeable, time-saving difference when rushing in and out of the vehicle. When officers are buckled up, those redesigned bolsters supply room for a holstered pistol. Seat-wear resistance is test-proven to be greater than the previous material. Dramatically slimmed B-pillar trim¹ for both the driver and front passenger allows for easier entrances and exits, along with creating more outboard elbow room. Note: The high-strengh steel pillar on each side wasn't touched – only a 2-piece section of front trim was redesigned. A 6-way power driver's seat is standard; the 6-way power front-passenger seat is available.

Exemplary rear-seat transport. The rear bench maximizes space and is wrapped in heavy-duty vinyl. Access is made easy with wide-opening rear-door hinges (a Sedan exclusive). Door panels are simplified – no mapholders or cupholders – for ease of cleaning. For added security, hidden, manual door-lock plungers² can be ordered on each rear door.

Super-capacity trunk. A wealth of low-liftover room stows equipment out of sight. Pull up the flat load floor for the standard full-size spare stationed inside. It's identical to the other 4 wheels and comes ready-to-roll with a TPMS sensor. A slide-out, custom-fit electronics tray¹ and an auto-running circulation fan² are designed to keep conditions temperate for sensitive devices.










FORD **TELEMATICS**[™] Powered by Telogis*- Law Enforcement Edition

This new, powerful telematics solution was expressly built for integration with Ford police vehicles and the special demands of law enforcement. Ford Telematics tracks real-time vehicle status across an entire fleet via a single web portal to foster safety, efficiency and productivity. Authorized personnel have secure access to both real-time and historical intelligence on numerous subjects, including driving behavior, and vehicle location and health. Details are delivered through a GPS-enabled "black box" – that constantly processes and records data – connected to the vehicle's computer systems.





Encourage safe driving behavior. Ford is committed to vehicle safety; Ford Telematics provides the ability to extend this commitment beyond the vehicle, helping to improve driving behavior. Driver safety scorecards and dashboards provide at-a-glance insight into safety belt utilization, excessive speeding, harsh acceleration, hard braking, and other objective vehicle information. Empowering officers with details about their driving habits can assist with training and promote safe driving, which helps reduce collisions, injuries and liability.

Trim maintenance costs and reduce downtime with new

fleet insights. In addition to helping to avoid catastrophic and costly vehicle failures, proactive maintenance can result in less vehicle downtime and longer vehicle life. Efficiently monitor routine maintenance needs, then send real-time alerts directly to the service department to schedule appointments.

Get the system safeguards that law enforcement agencies

demand. Understanding that agency security is crucial, Ford Telematics manages vehicle location and other data in different streams; communications are firewalled, separated and secure. Data is accessible only to authorized users – and that access is encrypted.

STANDARD FEATURES

Miles driven	Light-bar status
Vehicle location	ABS events
Effective utilization	Stability/traction control events
Excessive speeding events	50+ analytic reports
Airbag deployment indicator	Real-time insight alerts
Harsh acceleration	Fleet overview dashboard
Hard braking	Animated vehicle history
Safety belt use	Fuel economy

Standard Features, Plus Drivetrains, Powertrains & Wheels

2015 Police Interceptor® Sedan and New 2016 Police Interceptor Utility

STANDARD FEATURES

SIANDARD FEAI URES	
9" space between driver's seat and front- passenger seat for aftermarket consoles	Headliner – Easy-to-drop
12-volt powerpoints (2)	Independent front and rear s
75-mph rear-impact crash tested ¹	Liftgate unlock switch – Over
	Mirrors – Power sideview, ma
All-wheel drive (AWD)	integrated blind spot mirrors
Alternator – Heavy-duty 220-amp ² Audio – AM/FM stereo/single-CD player with MP3 capability, clock and 4 speakers (Sedan), 6 speakers (Utility)	MyFord® with 4.2" color LCD digital speed readout in polic and center stack "smart disp
Badge – Flex Fuel/AWD	Power-adjustable pedals
5	Power door locks
Badge – Police Interceptor ²	Power windows with one-to
Battery – Heavy-duty (78-amp-hr/750 CCA)	driver's side with disable feat
Brakes – 4-wheel heavy-duty disc with Anti-Lock Brake System (ABS) (police-calibrated)	Power windows with one-tou front-passenger side with dis
Built-in steel intrusion plates in both front seat backs	Powertrain mounts – Heavy-
Climate controls – Manual air conditioning and rear defrost	Rear recovery hook (Utility; 3.5L EcoBoost® is lat
Column-mounted shifter	Red/white dome light – 1st re
Console mounting plate – Front	Redundant digital speedome
Cooling system – Heavy-duty	Seat – Front heavy-duty clot driver's with manual lumbar
Cruise control	Seat – Front heavy-duty clot
Door-sill scuff plates – Front and rear	Seat – Rear vinyl bench (Sec
Easy Fuel® capless fuel filler	
Electric power-assisted steering – Heavy-duty	Seat – Rear vinyl 60/40 split
Engine – 3.7L Ti-VCT V6 FFV	Taillamps – Halogen (Sedan
Engine-hour meter	Taillamps – LED (Utility)
Engine idle meter	Tilt/telescoping steering colu
Exterior key locks – Driver and front-passenger	Tilt steering column (Utility)
doors and decklid/liftgate	Tires – 245/55R18 all-seaso
Fleet key – Low-cost replacement	Tires – 235/55R18 all-season
Flooring – Heavy-duty vinyl	(Sedan with 2.0L EcoBoost)
Front fascia lower grille	Transmission – 6-speed auto (police-calibrated)
Full-size spare wheel and tire with TPMS	Trunk/cargo area – Flat load
Glass – Solar-tinted (Sedan)	Underbody deflector plate ²
Glass – Solar-tinted 1st row; privacy glass 2nd row and rear quarter and liftgate (Utility)	(Sedan; Utility with 3.5L Eco
	Universal top tray for police e

Headlamps – Projector-beam halogen (Sedan)

Headlamps – LED low beams; incandescent (halogen) high beams (Utility)

Headliner – Easy-to-drop	Adva
Independent front and rear suspensions	in th
Liftgate unlock switch – Overhead console (Utility)	Adva Adva
Mirrors – Power sideview, manual foldaway with integrated blind spot mirrors	(Rol
MyFord® with 4.2" color LCD displays including digital speed readout in police instrument cluster and center stack "smart display"	Airba Airba Syste
Power-adjustable pedals	Child
Power door locks	Ignit
Power windows with one-touch-up/-down driver's side with disable feature (Sedan)	
Power windows with one-touch-up/-down driver/ front-passenger side with disable feature (Utility)	DR Polic
Powertrain mounts – Heavy-duty	Polic
Rear recovery hook (Utility; 3.5L EcoBoost® is late availability)	Polic
Red/white dome light – 1st row	
Redundant digital speedometer display	PO
Seat – Front heavy-duty cloth, 6-way power driver's with manual lumbar	Sed 3.7L
Seat – Front heavy-duty cloth passenger	3.5L
Seat – Rear vinyl bench (Sedan)	3.5L
Seat – Rear vinyl 60/40 split (Utility)	2.0L
Taillamps – Halogen (Sedan)	Utili 3.7L
Taillamps – LED (Utility)	3.5L
Tilt/telescoping steering column (Sedan)	0.01
Tilt steering column (Utility)	
Tires – 245/55R18 all-season BSW	WH
Tires – 235/55R18 all-season BSW (Sedan with 2.0L EcoBoost)	
Transmission – 6-speed automatic (police-calibrated)	
Trunk/cargo area – Flat load floor	1
Underbody deflector plate ² (Sedan; Utility with 3.5L EcoBoost)	

Universal top tray for police equipment

Wheels – Heavy-duty 18" 5-spoke steel

STANDARD SAFETY & SECURITY

Advanced, ultra-high-strength boron steel n the A-, B- and C-pillars	LATCH – Lower Anchors and Tether Anchors for Children in rear outboard seating positions	
AdvanceTrac® electronic stability control (Sedan)	Personal Safety System [™] for driver and front passenger ³	
AdvanceTrac with RSC®		
(Roll Stability Control™) (Utility)	Rear view camera with washer (Utility)	
Airbag – Front-passenger knee (Utility)	SOS Post-Crash Alert System™	
Airbags – Front-seat side, plus Safety Canopy® System with side-curtain airbags and rollover sensor	SPACE (Side Protection And Cabin Enhancement) Architecture	
Child-safety rear door locks	Tire Pressure Monitoring System (TPMS); Utility features a true location Individual TPMS	
gnition-wired trunk release (Sedan)		
	Traction control	

RIVETRAINS

Police Interceptor Sedan (AWD) – Standard	P2M
Police Interceptor Sedan (FWD) – Optional; 501A – Standard	P2L
Police Interceptor Utility (AWD) – Standard	🗌 K8A

OWERTRAINS dan

Sedan	
3.7L Ti-VCT V6 FFV with 6-speed automatic transmission – Standard (top speed 131 mph)	🗆 99K
3.5L Ti-VCT V6 FFV with 6-speed automatic transmission – Optional (top speed 131 mph)	□ 998
3.5L EcoBoost V6 with 6-speed automatic transmission – Optional (top speed 148 mph)	□ 99T
2.0L EcoBoost I-4 with 6-speed automatic transmission ⁴ – Optional (top speed 120 mph)	□ 999
Utility	
3.7L Ti-VCT V6 FFV with 6-speed automatic transmission – Standard (top speed 131 mph)	🗆 99R
3.5L EcoBoost V6 with 6-speed automatic transmission – Optional (top speed 131 mph)	🗆 99T

HEELS



Standard: Set of 5 heavyduty 18" 5-spoke steel wheels with center caps (5th wheel is full-size spare)



Optional: Set of 4 heavy-duty 18" full-face wheel covers with metal clips (65L)



Optional: Set of 4 18" painted aluminum wheels (Sedan 642/ Utility 64E)



¹The full-size spare tire secured in the factory location is necessary to achieve police-rated 75-mph rear-impact crash-test performance attributes. ²Not available on 2.0L EcoBoost I-4. ³Includes dual-stage front airbages, safety belt pretensioners, safety belt energy-management retractors, safety belt usage sensors, driver's seat position sensor, crash severity sensor, restraint control module and Front-Passenger Sensing System. 4Includes Active Grille Shutter System.

POLICE POLICE TERCEPTOR 32

FORD FLEET

Options, Packages, Vinyl Treatments & Dimensions

Eadan

I I te i li te v

2015 Police Interceptor[®] Sedan and New 2016 Police Interceptor Utility

OPTIONS¹

	Sedan	Utility
1st- and 2nd-row carpeting	171	16C
NEW – 6-way power front-passenger seat with manual lumbar and recline	61P	87P
18" full-face wheel covers (4)	65L	65L
18" painted aluminum wheels (4)	642	64E
100-watt siren/speaker	96P	18X
Automatic headlamps	55D	86L
Badge delete – Deletes all "Interceptor"/"Special Service Police" badging	19D	16D
Ballistic door panels – Driver's door only	65E	90D
Ballistic door panels – Driver and front-passenger doors only	65C	90E
$BLIS^{\otimes}$ (Blind Spot Information System) with cross-traffic alert and heated sideview mirrors	□ 55B	55B
Bumper to frame rail bracket kit (required for aftermarket Push Bar installation)	☐ 60B	_
Climate control – Auxiliary air conditioning	_	🗌 17A
Dark car feature	13C	43D
Daytime running lamps	942	942
Dome light – Red/white in cargo area	_	🗌 17T
Engine block heater	41H	41H
Enhanced Power Transfer Unit (PTU) cooler ²	_	52B
Ford SYNC [®] (Sedan requires Reverse Sensing System)	53M	53M
NEW – Ford Telematics™ powered by Telogis® – Law Enforcement Edition ³	TBD	TBD
Front console plate delete ¹	67C	85D
NEW – Front warning auxiliary lamps	—	21L
NEW – Forward indicator pocket warning lamps	—	21W
Glass – Solar-tinted 2nd row, rear quarter and liftgate window	_	92G
Glass – Solar-tinted 2nd row only, privacy glass on rear quarter and liftgate	_	92R
Heated sideview mirrors	549	549
Hidden door lock plungers (for rear doors)	63B	🗌 52H
Hidden door lock plungers and inoperable rear door handles	63P	52P
Inoperable rear door handles/inoperable locks	🗌 18G	68G
Inoperable rear door handles/operable locks	18L	68L
Keyed alike – 1435x	43E	59E
Keyed alike – 1284x	43B	59B
Keyed alike – 1294x	43C	59C
Keyed alike – 0135x	43D	59D
	43F	59F
Keyed alike – 0576x	43F	
Keyed alike – 0576x Keyed alike – 0151x	43F	59G
-		59G 59J
Keyed alike – 0151x	43G	

	Sedan	Utility
Noise-suppression bonds	20P	60R
Perimeter anti-theft alarm (requires key fob)	59B	593
Pre-wiring for grille lamp, siren and speaker	51G	60A
Rear console plate ⁴	97D	85R
Rear view camera – Image displayed in rearview mirror	77B	87R
Rear-window power disable (operable from driver's side)	67D	18W
Remappable switches (4)	47J	🗌 61R
Remappable switches with SYNC	47K	61S
Remote Keyless Entry System (key fob; not available with keyed-alike)	60P	595
Reverse Sensing System	76R	76R
Roof-rack side rails – Black	_	68Z
Scuff guards	59E	55D
Seat – Rear heavy-duty cloth	88C	88F
Side marker LED lamps – Fender	96E	_
Side marker LED lamps – Rear quarter glass	_	63L
Side marker LED lamps – Sideview mirrors	_	63B
Spot lamp, incandescent bulb – Driver and front-passenger ⁴	21P	51Z
Spot lamp, incandescent bulb – Driver only ⁴	21D	51Y
Spot lamp, LED bulb, Unity® – Driver and front-passenger	21B	51S
Spot lamp, LED bulb, Unity – Driver only	21L	51R
Spot lamp, LED bulb, Whelen® – Driver and front-passenger	21G	51V
Spot lamp, LED bulb, Whelen – Driver only	21F	🗌 51T
Spot lamp prep – Driver and front-passenger	21J	51W
Spot lamp prep – Driver only	21H	51P
Trunk/cargo area storage vault (includes lockable door)	19T	63V
Trunk circulation fan (wire harness not included)	97T	_
Trunk electronics tray	62D	_
Trunk release button (battery-powered)	62B	_
Underbody deflector plate	_	76D





NEW Remote Keyless Entry System key fob.5 (Utility only.)

PACKAGES

Cargo Wiring Upfit Pack Front Headlamp Lightin Headlamp Housing Light Controller Packag Police Interior Upgrade Police Wire Harness Co Police Wire Harness Co Ready-for-the-Road Pa Rear Lighting Solution

NEW – Taillamp Housi

Taillamp Lighting Solut Trunk Upfit Package Ultimate Wiring Packag

Two-Tone Vinyl Package Two-Tone Vinyl Package Two-Tone Vinyl Package Vinyl word wrap – POLI non-reflective white Vinyl word wrap – POLI reflective black Vinyl word wrap – POLI reflective white Vinyl word wrap – SHEF Two-tone vinyl front do Two-tone vinyl roof



22

Refer to pages 24-29 for full descriptions.

	Sedan	Utility
kage	_	67G
ing Solution	661	66A
	13P	86P
ge	855	_
e Package	12P	65U
onnector Kit – Front	77E	47C
onnector Kit – Rear	51J	21P
ackage	856	67H
	663	66C
sing	_	86T
tion	662	66B
	854	_
ge	857	67U

VINYL COLOR TREATMENTS & WRAPS

	Sedan	Utility
ge #1 (see page 30)	141	91A
ge #2 (see page 30)	142	_
ge #3 (see page 30)	143	91C
ICE – on left and right sides of vehicle –	144	91D
ICE – on left and right sides of vehicle –	145	91E
ICE – on left and right sides of vehicle –	146	91F
ERIFF – non-reflective white	147	91G
oors	149	91J
	148	91H

EXTERIOR (in.)	Sedan	Utility
Length	202.9	197.1
Wheelbase	112.9	112.6
Width – Mirrors folded Including mirrors	77.3 85.7	82.5 90.2
Height (excluding options)	61.3	69.2
Step-in height	16.6	18.9
Cargo rear opening height	_	32.5
Cargo rear opening width at floor	_	46.6
Liftover height (ground to cargo deck)	_	31.3
Liftgate to ground	_	74.2
Ground clearance	6.0; 5.3 (EcoBoost®)	6.5; 6.4 (EcoBoost)
INTERIOR (in.)		
Front		
Head room	39.0	41.4
Shoulder room	57.9	61.3
Hip room	56.3	57.3
Leg room	41.9	40.6
Rear		
Head room	36.7	40.1
Shoulder room	56.9	60.9
Hip room	55.9	56.8
Leg room	39.9	41.6
CAPACITIES		
Passenger volume (cu. ft.)	103.0	118.4
Trunk/cargo area volume with full-size spare (cu. ft.)	16.6	85.1 (behind 1st row) 48.1 (behind 2nd row
Total interior volume (cu. ft.)	119.6	166.5
GVWR (lbs.)	5,460-5,700	6,342
Max. payload (lbs.)	1,220 (3.5L EcoBoost) 1,280 (3.5 Ti-VCT) 1,340 (3.7L AWD)	1,630; 1,580 (EcoBoost)
Cargo capacity (lbs.)	400	800
Fuel (gal.)	19.0	18.6
Seating	5	5



Select Option & Package Highlights

Confidence in the compatibility and capability of police equipment authorized by Ford. Components and installations are verified through the comprehensive Ford Quality System – for exacting evaluation in terms of crash testing, cycle testing, vibration testing, hot/cold testing, humidity testing, corrosion testing and the like.

FREE-STANDING OPTIONS

- **A. Trunk electronics tray** Aluminum, retractable locking tray installed at plant; no height adjustment (Sedan only)
- **B. Auxiliary air conditioning** Offers climate control for the rear cargo area; not available with storage vault (Utility only)
- **C. Rear console plate** Interfaces with front console mounting plate and extends through 2nd-row occupant area to seat bottom; acting as wiring conduit on top of transmission tunnel
- **D. Trunk circulation fan** Wired to ignition to turn on; circulates air from the cabin to the trunk; wiring harness not included (Sedan only)
- E. Trunk/cargo area storage vault Lockable; ideal for contraband/ small arms; located on driver's side
- F. Hidden door lock plungers Manual lock rods; rear door handles inoperable

G. 100-watt siren/speaker – Includes wire

- H. Fender side marker LED lamps¹ Backlit flashing, linear high-intensity (Sedan only)
- I. Rear quarter-glass side marker LED lamps¹ Wide angle, backlit flashing, linear high-intensity (Utility only)
- J. Sideview mirror side marker LED lamps¹ Backlit flashing, linear high-intensity (Utility only)
- **K. Spot lamp** High-intensity incandescent or LED (shown) with swivel mount

Pre-wiring for grille lamp, siren and speaker² – Electrical harness inlay (14290) includes: (2) light connectors that support up to (3) LED lights each (in engine compartment), (1) grille LED light connector that supports (2) LED lights, and (1) front driver's side speaker siren cable (not shown)

POLICE INTERIOR UPGRADE PACKAGE³


(Sedan 12P/Utility 65U)

L. Cloth rear seat – Heavy-duty fabric with Medium Dark Flint inserts


M. Center floor console – 2 cupholders and unique police finish

Front and rear floor mats – Carpeted and custom-fit (not shown) Front and rear carpeted floor covering – Premium-grade (not shown)




















FORD FLEET





Sedan (97T)





Sedan (63P)/Utility (52P)





Utility (63B)







Lighting Solutions

HEADLAMP HOUSING

(Sedan 13P/Utility 86P)





Police front housing: Eliminates the need to drill or modify housing assemblies; with incremental hole for side marker lights.

26

FRONT HEADLAMP LIGHTING SOLUTION (Sedan 661/Utility 66A)





Police headlamp: Includes base headlamp with high beam wig-wag function and (2) white LED side warning lights.

SIDE MARKER LED LAMPS

(Sedan 96E/Utility 63L)





Police side lamps: Fender side markers on the Sedan and rear quarter-glass side markers on the Utility feature backlit flashing, linear high-intensity LED lamps.

TAILLAMP LIGHTING SOLUTION (Sedan 662/Utility 66B)





Police taillamp: Includes halogen base lamp, plus (2) integrated hemispheric lighthead LED side warning lights (Sedan with red lens; Utility with white lens).

FORD FLEET

REAR LIGHTING SOLUTION

(Sedan 663/Utility 66C)





Police back-window/liftgate-glass lights: Includes (2) backlit flashing, linear high-intensity LED lights with surround cover (driver's side red; passenger side blue) – Sedan lights are mounted inside of the back window and Utility lights are mounted on the inside of the liftgate glass.





Police trunk/liftgate lights: Includes (2) backlit flashing, linear high-intensity LED lights (driver's side red; passenger side blue) – Sedan lights are mounted on the inside of the trunk decklid and Utility lights are installed on the inside lip of the liftgate. (Lights activate when trunk/liftgate is open.)

Factory-Installed Upfit Solutions











TRUNK UPFIT PACKAGE

(Sedan 854)

- **A. Trunk electronics tray** Aluminum, retractable locking tray installed at plant; no height adjustment
- **B. Trunk circulation fan** Wired to ignition to turn on; circulates air from the cabin to the trunk; wiring harness not included
- **C. Rear console plate** Interfaces with front console mounting plate and extends through 2nd-row occupant area to seat bottom; acting as wiring conduit on top of transmission tunnel
- **D. Wiring harness** Includes (2) light connectors supports up to (3) LED lights each (engine compartment); (1) grille LED light connector - supports (2) LED lights; (2) 50-amp battery ground circuits in power distribution junction block (in-trunk); (1) 10-amp siren/speaker circuit (engine to trunk); trunk circulation fan maintains airflow from cabin to trunk; trunk electronics tray (4 sq. ft.) with 18" of travel when fully extended; and pre-wiring for grille LEDs and siren/speaker

LIGHT CONTROLLER PACKAGE

(Sedan 855)

A. Trunk electronics tray – Aluminum, retractable locking tray installed at plant; no height adjustment

B. Trunk circulation fan – Wired to ignition to turn on; circulates air from the cabin to the trunk

- **C. Rear console plate** Interfaces with front console mounting plate and extends through 2nd-row occupant area to seat bottom; acting as wiring conduit on top of transmission tunnel
- **D. Wiring harness** Includes (2) light connectors supports up to (3) LED lights each (engine compartment); (1) grille LED light connector – supports (2) LED lights; (2) 50-amp battery ground circuits in power distribution junction block (in-trunk); (1) 10-amp siren/speaker circuit (engine to trunk); trunk circulation fan maintains airflow from cabin to trunk; trunk electronics tray (4 sq. ft.) with 18" of travel when fully extended: and pre-wiring for grille LEDs and siren/speaker

E. Control system - Includes PCC8R controller, control head, and wire

CARGO WIRING UPFIT PACKAGE

(Utility 67G)

- **C. Rear console plate** Interfaces with front console mounting plate and extends through 2nd-row occupant area to seat bottom; acting as wiring conduit on top of transmission tunnel
- **D. Wiring harness** Includes (2) light connectors supports up to (6) LED lights (engine compartment); (2) grille light connectors; (2) 50-amp battery ground circuits in right-hand rear guarter power distribution junction block; and (1) 10-amp siren/speaker circuit (engine to cargo area)
- E. Control system Includes PCC8R controller, light relay center, control head, cable from controller to control head (console to cargo area), and wire

READY-FOR-THE-ROAD PACKAGE

(Sedan 856/Utility 67H)



Police headlamp housing: Eliminates the need to drill or modify housing assemblies: with incremental hole for side marker lights.



Police headlamp: Includes base headlamp with high beam wig-wag function and (2) white LED side warning lights.



Police rear lighting: Includes (2) backlit flashing, linear high-intensity LED lights (driver's side red; passenger side blue) - Sedan lights are mounted on the inside of the trunk decklid and Utility lights are installed on the inside lip of the liftgate. (Lights activate when trunk/liftgate is open.)



Hidden door lock plunger: Manual lock rod; rear door handles inoperable.



100-watt siren/speaker: Includes wire.




Grille LED lights: Includes (2) backlit flashing linear high-intensity LED lights (driver's side red: passenger side blue).



Police taillamp: Includes halogen base lamp. plus (2) integrated hemispheric lighthead LED side warning lights (Sedan with red lens; Utility with white lens).



Police rear lighting: Includes (2) backlit flashing, linear high-intensity LED lights with surround cover (driver's side red: passenger side blue). Sedan lights are mounted on the inside of the back window and Utility lights are mounted on the inside of the liftgate glass.



Trunk storage vault (Sedan only): Lockable ideal for contraband/small arms: located in



Trunk electronics tray (Sedan only): Aluminum, retractable locking tray installed at plant; no height adjustment.



Trunk circulation fan (Sedan only): Wired to ignition to turn on; circulates air from the cabin to the trunk.



Rear console plate: Interfaces with front console mounting plate and extends through 2nd-row occupant area to seat bottom (acting as wiring conduit on top of transmission tunnel).



Control system: Includes CenCom™ controller, control head, and wire,



Wiring harness (Sedan): Includes (2) light connectors – supports up to (3) LED lights each (engine compartment); (1) grille LED light connector – supports (2) LED lights; (2) 50-amp battery ground circuits in power distribution junction block (in-trunk); (1) 10-amp siren/speaker circuit (engine to trunk); trunk circulation fan; trunk electronics tray (4 sq. ft.); and pre-wiring for grille LEDs and siren/speaker



Wiring harness (Utility): Includes (2) light connectors – supports up to (6) LED lights (engine compartment); (2) grille light connectors; (2) 50-amp battery ground circuits in right-hand rear quarter power distribution junction block; and (1) 10-amp siren/speaker circuit (engine to cargo area)

Two-Tone Vinyl Color Treatments & Wraps

TWO-TONE VINYL PACKAGE #1

(Sedan 141/Utility 91A)

Vinyl on front doors, rear doors and roof. (Not available with Two-Tone Vinyl Package #2 or #3, or vinyl word wrap.)



TWO-TONE VINYL ROOF (Sedan 148/Utility 91H) Vinyl on roof only.

30

TWO-TONE VINYL PACKAGE #2 (Sedan 142)

Vinyl on roof, hood and decklid. (Not available with Two-Tone Vinyl Package #1 or #3, or vinyl word wrap.)



TWO-TONE VINYL PACKAGE #3

(Sedan 143/Utility 91C)

Vinyl on front doors and roof. (Not available with Two-Tone Vinyl Package #1 or #2, or vinyl word wrap.)

EXCLUSIVE "POLICE" AND "SHERIFF" VINYL WORD WRAPS

These bold graphics are stop-in-your-tracks arresting. The POLICE wrap comes in your choice of non-reflective white, reflective white or reflective black. And the SHERIFF wrap is offered in non-reflective white only. (Available on both the Sedan and Utility; not available with Two-Tone Vinyl Packages.)



TWO-TONE VINYL FRONT DOORS (Sedan 149/Utility 91J) Vinyl on front doors only.





FORD FLEET



Passenger side – Sedan (144)



Driver's side – Sedan (147)



Passenger side – Utility (91D)



Driver's side – Utility (91G)

Exterior Paint & Interior Fabric

EXTERIOR COLORS

Oxford White (YZ)	NEW – Shadow Black (G1)	Smokestone (HG)	Arizona Beige (E3)	Medium Brown (BU)
Kodiak Brown (J1)	Dark Toreador Red (JL)	Light Blue (LN)	Ultra Blue (MM)	Royal Blue (LM)
Norsea Blue (KR)	Deep Impact Blue (J4 – Sedan only)	NEW – Blue Jeans (N1 – Utility only)	Dark Blue (LK)	Medium Titanium (YG)
Silver Gray (TN)	Ingot Silver (UX)	Sterling Gray (UJ)		

INTERIOR COLORS/FABRICS



Charcoal Black heavy-duty cloth (standard for front row, optional for rear row)



Charcoal Black heavy-duty vinyl (standard for rear row)

VSO provides special paint and equipment options that are not currently available through regular - fleet-only production. Visit fleet.ford.com/orders/vehicle-special-order for up-to-date offerings.

New option development (VSO inquiries). Establishing new VSO options is initiated by a customer request called a "VSO inquiry." Your dealer representative will submit the VSO inquiry. All requests are received, reviewed and approved by the VSO department to ensure the end product is compatible with regular and limited options. The end product must also meet Ford Motor Company standards of quality, durability, safety and performance.

Production timing. VSO vehicles with existing VSO options take 60-90 days to go from order receipt to production. For vehicles with newly developed VSO options, please include the development timing provided within the inquiry response. For your fleet planning purposes, VSO production typically begins a month after Job One and balances out a month prior to Job Last.

¹To view all current and special paint options, have your dealer access the VSO order guide via fleet.ford.com. The guide is live and options are always up to date.

NOTE: Because of occasional variations in printing, consult your Ford Dealer to ensure the true color choice you make is correct. Colors shown are representative only. Colors are metallic except for Oxford White and Shadow Black. See your dealer for actual paint/trim options. Visit fleet.ford.com for more information on colors and special paint options.

Vehicle Special Order (VSO)



VSO color and equipment availability.¹ The bright Fire Engine Red VSO paint finish is a popular choice. VSO lighting packages allow you to adhere to state law requirements.

VSO EXTERIOR COLOR



Fire Engine Red

VSO POLICE LIGHTING OPTIONS

Grille LED lights – Red/red or blue/blue
Rear LED lights – Red/red or blue/blue
Side marker lights (Sedan only) – Red/red or blue/blue
Sideview mirror lights (Utility only) – Red/red or blue/blue
Front marker lights – Red/red, blue/blue or red/blue split
Rear marker lights (Utility only) – Red/red, blue/blue or red/blue split
Rear quarter lights (Utility only) – Red/red or blue/blue
Front indicator pocket warning light – Red/red or blue/blue
Forward warning auxiliary light – Red/red or blue/blue
Front PTW (park/turn/wig wag) lights – Red/red or blue/blue



PRISONER TRANSPORT VEHICLE (PTV)

- Built Ford Tough® RWD lineup can be compartmentalized and customized with heating/cooling, lighting, surveillance cameras and more⁴
- Unibody construction with choice of 3 roof heights,² 3 lengths² and 3 powertrains² (including EcoBoost[®] and diesel options)
- CNG/Propane Gaseous Engine Prep Package conversion¹ and flex-fuel capability available for 3.7L Ti-VCT V6
- Maximum payload ratings of up to 4,560 lbs.^{2,3}

STANDARD FEATURES

12-volt powerpoints (2)	Power door locks Power windows Remote Keyless Entry System		
25-gallon fuel tank capacity			
60/40 split side cargo door (Low Roof)			
Air conditioning – Front only (manual)	Seating – Front bucket seats with adjustable head		
Alternator – 150-amp	restraints (includes driver's side inboard armrest)		
Engine – 3.7L Ti-VCT V6	Sliding passenger-side cargo door (Medium Roof and High Roof) Tilt/telescoping steering column		
Full-size spare wheel and tire			
Grab handle on passenger-side A-pillar	Transmission – 6-speed SelectShift® automatic		
Halogen headlamps			
Mirrors – Short-arm, power sideview	Windshield wipers – Variable-intermittent		

STANDARD SAFETY & SECURITY

3-point safety belts for all seating positions
AdvanceTrac® with RSC® (Roll Stability Control™)
Airbags – Driver and front-passenger front, front-seat side, and Safety Canopy® System with side curtains

AVAILABLE FEATURES

3 body lengths: Regular, Long and Extended Length	Mirror
3 roof heights: Low, Medium and High⁵	turn s
Alternator – Heavy-duty	MyKe
Cruise control	Privac
Engine – 3.2L Power Stroke® I-5 Turbo Diesel	Rever
Engine – 3.5L EcoBoost V6	Secur
Engine block heater	Traile
Ford SYNC [®] 3	Upfitt
Ford Telematics [™] powered by Telogis ^{®6}	Whee
Integrated trailer brake controller	_
Lane-keeping alert with driver alert	FLEE
Message center – Level 1	Daytir
Mirrors – Long-arm, power sideview	Mirror
	Mirror
Mirrors – Long-arm, power, heated sideview with turn signal indicators	Speed

Brakes – 4-wheel disc with Anti-Lock Brake System (ABS)
Rear view camera
SOS Post-Crash Alert System™
Tire Pressure Monitoring System (excludes spare, SRW only)

	Mirrors – Short-arm, power, heated sideview with :urn signal indicators
ľ	MyKey [®]
F	Privacy glass
F	Reverse Sensing System
2	SecuriLock® Passive Anti-Theft System
	Trailer wiring provisions
ι	Jpfitter switches (4)
١	Wheels – 16" aluminum

ET EXCLUSIVES

ime running lamps ors – Long-arm, manual sideview ors – Short-arm, manual sideview ed limitation – 65-, 70- and 75-mph

AVAILABLE PACKAGES⁷

Ambulance Prep Package (47B) Cargo Area Load Compartment Lighting Package Interior Upgrade Package (96C) (LED) (85D) CNG/Propane Gaseous Engine Prep Package (98C) Exterior Upgrade Package (18D)

Heavy-Duty Trailer Tow Package (53B) Load Area Protection Package (96D) Premium Package (96J)

DIMENSIONS & CAPACITIES⁸

WHEELBASE (in.)

Roof height

Passenger capacity Rows of seats

EXTERIOR (in.)

Wheelbase Length Height Width – Excluding mirro Width – Including mirro Width – Mirrors folded Front track Rear track Front overhang Rear overhang Load height (curb)

Side-door opening heigl Side-door opening widt Side-door opening widtl Rear cargo door opening Rear cargo door opening

INTERIOR (in.)

Head room Shoulder room Hip room Leg room (max.) Passenger volume (cu. Cargo length front (at flo Cargo length front (at be Cargo width between wh

Cargo height maximum CARGO CAPACITY (CU. Cargo volume behind 1st Maximum cargo volume seat removed

ENGINES

ENGINE 3.7L Ti-VCT V6 3.5L EcoBoost V6 3.2L Power Stroke I-5 T

Not rated for pursuit.

¹Through a Ford Qualified Vehicle Modifier. ²Available on select series. Restrictions may apply. See your dealer for details. ³When properly equipped. Cargo, load and trailer tow capacities limited by weight and weight distribution. ⁴Aftermarket upfit. ⁵High Roof not available on Transit 150. ⁶Ford Licensed Accessory. ⁷Visit fleet.ford.com for complete package content. See your dealer for details. ⁶Dimensions and capacities shown may vary due to optional features and/or production variability. Cargo and load capacity limited by weight and weight distribution. ⁹Fleet only.

	150/250 SRW		150/250/350 SRW			250/350 SRW; 350 HD DRW	
	Regul	ar 130	Long 148		Long EL 148		
	Low Roof	Medium Roof	Low Roof	Medium Roof	High Roof	High Roof	
	2	2	2	2	2	2	
	1	1	1	1	1	1	
	129.9	129.9	147.6	147.6	147.6	147.6	
	219.9	217.8	237.6	235.5	235.5	263.9	
	83.6	100.8	83.2	100.7	110.1	109.4	
ors	81.3	81.3	81.3	81.3	81.3	83.7	
ors	97.4	97.4	97.4	97.4	97.4	97.4	
	83.2	83.2	83.2	83.2	83.2	83.2	
	68.2	68.2	68.2	68.2	68.2	68.5	
	68.6	68.6	68.6	68.6	68.6	65.7	
	40.3	40.3	40.3	40.3	40.3	40.3	
	49.7	47.6	49.7	47.6	47.6	76.0	
	28.9	28.9	28.7	28.7	28.7	28.0	
ght	49.6	63.0	49.6	63.0	63.0	63.0	
th – 60/40 swing-out	51.2	-	51.2	-	_	-	
th – Sliding	51.2	51.2	51.2	51.2	51.2	51.2	
ng height	49.5	64.9	49.5	64.9	74.3	74.3	
ng width	61.7	61.7	61.7	61.7	61.7	61.7	
	40.8	52.0	40.8	52.0	56.6	56.6	
	67.9	67.9	67.9	67.9	67.9	67.9	
	67.5	67.5	67.5	67.5	67.5	67.5	
	41.3	41.3	41.3	41.3	41.3	41.3	
ft.)	63.7	81.1	63.7	81.1	88.3	88.3	
floor)	126.0	126.0	143.7	143.7	143.7	172.2	
belt)	115.9	115.9	133.6	133.6	133.6	162.0	
wheelhouses	54.8	54.8	54.8	54.8	54.8	45.4	
n	56.9	72.0	56.9	72.0	81.5	81.5	
J. ft.)							
strow	246.7	315.2	277.7	357.1	404.3	487.3	
e with front-passenger	285.0	363.8	316.1	405.6	459.2	542.2	

	Horsepower (hp @ rpm)	Torque (lbft. @ rpm)
	275 @ 6,000	260 @ 4,000
	310 @ 5,500	400 @ 2,500
Turbo Diesel	185 @ 3,000	330 @ 1,500-2,500


EXTERIOR COLORS²



INTERIOR COLORS²







SPECIAL SERVICE VEHICLE (SSV) PACKAGE (66S)

- Available on XL SuperCab and SuperCrew only
- 5.0L Ti-VCT 4-valve V8 FFV or 3.5L EcoBoost® 4-valve V6 engine (shown right)
- 240-amp alternator
- Cloth 40/blank/40 front seats (SG) with center-seat section deleted (restraint control module cover provided)
- Vinyl rear bench seat
- Column-mounted shifter

STANDARD FEATURES

12-volt powerpoint, front 23.0-gallon fuel tank capacity Black vinyl floor covering Cargo box tie-downs (4) Daytime running lamps – Controllable Easy Fuel[®] capless fuel filler Electronic shift-on-the-fly (ESOF) (4x4)

STANDARD SAFETY & SECURITY

AdvanceTrac[®] with RSC[®] (Roll Stability Control[™]) and Curve Control

Airbags – Front-seat side and Safety Canopy[®] System with side-curtain airbags and rollover sensor

Belt-Minder[®] front safety belt reminder Brakes – Power 4-wheel vented disc with

Anti-Lock Brake System (ABS) LATCH – Lower Anchors and Tether Anchors

for Children

AVAILABLE PACKAGES¹

CNG/Propane Gaseous Engine Prep Package (68G) FLEET EXCLUSIVES (requires 5.0L engine) FX4 Off-Road Package (55A) Heavy-Duty Payload Package (627) Trailer Tow Package (53A) Max. Trailer Tow Package (53C) XL Chrome Appearance Package (86A) XL Power Equipment Group (85A) XL Sport Appearance Package (861)

Ford SYNC[®] (XL 101A) Mirrors – Power sideview (XL 101A) Power windows and door locks (XL 101A) Quick-release tailgate with lock and tailgate assist Transmission – 6-speed SelectShift® automatic with progressive range select and tow/haul mode (not available with 3.5L Ti-VCT engine)

MyKey[®] (XL101A) Personal Safety System[™] for driver and rightfront passenger with dual-stage front airbags Remote Keyless Entry System (XL 101A) SecuriLock[®] Passive Anti-Theft System SOS Post-Crash Alert System™ Tire Pressure Monitoring System (excludes spare) Trailer sway control

	AM/FM stereo/single-CD player with clock and 6 speakers (58B)
	Backup alarm system (85H)
	Cruise control (50S)
	Daytime running lamps – Non-controllable (942)
	Engine block heater (41H)
	Fixed rear window with privacy glass and defroster (924/57Q)
_	Full-coverage rubber floor mats (47R)
	Mirrors – Manual-folding, power, heated sideview with integrated turn signal indicators, high- intensity LED security approach lamps, LED spotlights, driver's side auto-dimming feature, and black mirror caps (54R/59S)

Power-sliding rear window with privacy glass and defrost (924/435/570)

Rear view camera with Dynamic Hitch Assist (XL100A; requires Power Equipment Group) (76C)

Skid plates (4x4) (413)

SYNC (XL100A) (52B)

Tires – LT245/70R17E BSW all-terrain (T7C) Wheels - 18" Silver heavy-duty aluminum (64H)

AVAILABLE FEATURES

BoxLink[™] with 4 premi Class IV trailer hitch Fog lamps Ford Telematics[™] pow Integrated trailer brake Plastic drop-in bedliner

CARGO AREA

CARGO AREA (in.) Length at floor Width at wheelhouse Maximum width inside box Volume (cu. ft.)

ENGINES

ENGINE 3.5L EcoBoost 4-valve 5.0L Ti-VCT 4-valve V8

DIMENSIONS & CAPACITIES

		Supe	erCab	SuperCrew		
DIMENSIONS (in.)		61/2' Box	8' Box	51/2' Box	61/21 Box	
Wheelbase	4x2/4x4	145.0	163.7	145.0	156.8	
Length	4x2/4x4	231.9	250.5	231.9	243.7	
Height	4x2/4x4	75.5/77.2	75.5/77.0	75.6/77.2	75.7/77.3	
Width (excluding mirrors)	4x2/4x4	79.9	79.9	79.9	79.9	
CAPACITIES						
Passenger volume (cu. ft.) Total		116.0	116.0	131.8	131.8	
Fuel (gal.)	4x2/4x4	23.0 (36.0 optional)	23.0 (36.0 optional)	23.0 (36.0 optional)	23.0 (36.0 optional)	
Payload ³ (lbs.)	4x2/4x4	2,310/2,200	2,970/2,730	2,150/2,100	2,910/2,660	

Dimensions and capacities shown may vary due to optional features and/or production variability.

¹Visit fleet.ford.com for complete package content. ²Ford Licensed Accessory. ³Maximum when properly equipped. ⁴Available on select series. Restrictions may apply. See your dealer for details.

ium locking cleats	F
	F
	S
vered by Telogis®2	5
controller	Т

51/2' Styleside Box

67.1

50.6

65.2

52.8

ear view camera with dynamic hitch assist	
everse Sensing System	
now plow prep	
oray-in bedliner	
ailgate step includes step, grab bar and tailgate lift assist	

8' Styleside Box

97.6

50.6

65.2

77.4

EXTERIOR COLORS⁴



*Metallic.

Transmission (with tow/haul mode)	Horsepower (hp @ rpm)	Torque (lbft. @ rpm)
6-speed automatic	365 @ 5,000	420 @ 2,500
6-speed automatic	385 @ 5,750	387 @ 3,850
	(with tow/haul mode) 6-speed automatic	(with tow/haul mode)Horsepower (hp @ rpm)6-speed automatic365 @ 5,000

61/2' Styleside Box

78.9

50.6

65.2

62.3

INTERIOR COLORS⁴





2016 Expedition/Expedition EL SSV

Available on XL (Fleet Exclusive)



SPECIAL SERVICE VEHICLE (SSV) PACKAGE (102A)

• 17" steel wheels (265/70R17 AT OWL) • 3.73 limited-slip rear axle • 4x4 skid plates Front tow hooks Less running boards • Black exterior door handles and grille

 Cloth 1st-row/vinyl 2nd-row seating • 3rd-row seat delete with cover/end cap • 3rd-row storage bins Column shifter • Floor console delete • Vinyl floor covering

STANDARD FEATURES

12-volt powerpoints (3)	Mirror – Auto-dimming rearview	
150-amp heavy-duty alternator	Mirrors – Black, power, heated sideview	
Air conditioning with rear auxiliary controls	with integrated blind spot mirrors and security approach lamps	
Audio – AM/FM stereo	MvKev [®]	
Automatic guad-beam reflector headlamps	IVI yr Cey -	
with rainlamp	Power windows and door locks with one-touch- up/-down driver's side window feature	
Control Trac [®] 4WD (4x4 models only)	Rear-wheel drive (RWD)	
Cruise control	Seats – 1st-row buckets with recline and 6-way power driver's with manual lumbar support; 2nd-row 40/20/40 split (CenterSlide®) with recline	
Easy Fuel® capless fuel filler		
Electric power-assisted steering (EPAS)		
Engine – 3.5L EcoBoost® V6	Tilt/telescoping steering column	
Integrated Class IV Trailer Tow Package	Transmission – 6-speed SelectShift® automatic	

STANDARD SAFETY & SECURITY

3-point safety belts for all seating positions AdvanceTrac® with RSC® (Roll Stability Control[™]) Airbags – Dual-stage front Airbags - Front-seat side Airbags – Safety Canopy[®] System with side-curtain airbags and rollover sensor Anti-theft perimeter alarm Belt-Minder® front safety belt reminder Brakes – 4-wheel disc with Anti-Lock Brake System (ABS) Child-safety rear door locks

AVAILABLE FEATURES FLEET EXCLUSIVES Daytime running lamps (43D) Engine block heater (41H) Fleet Convenience Package (50F) Ford SYNC® (52M)

Running boards (186)

Seat – 2nd-row 40/20/40 split bench (cloth) (21F) Seat – 3rd-row 60/40 split manual bench (vinyl) (875) SSV Upgrade Package (65C)

LATCH – Lower Anchors and Tether Anchors

for Children

Rear view camera

(excludes spare)

Traction control

Trailer sway control

Remote Keyless Entry System

SOS Post-Crash Alert System™

Tire Pressure Monitoring System

SecuriCode[™] keyless entry keypad

SecuriLock[®] Passive Anti-Theft System

Heavy-Duty Trailer Tow Package (536)

DIMENSIONS & (

DIMENSIONS (in.)

Length Wheelbase

Width - Excluding mirro Including mirro Mirrors folded

Height

Minimum running ground clearance Liftover height

Cargo rear opening heig Cargo rear opening wid

CAPACITIES (cu. ft.) Cargo volume – Behind Behind Behind (if equi Fuel (gal.)

Seating

ENGINE

Horsepower (hp @ rpm) Torque (lb.-ft. @ rpm)

TRAILER WEIGHT RATINGS⁵

Hitch Class

4x2 Class IV 4x4 Class IV

and weight distribution.

Not rated for pursuit.

¹Available on select series. Restrictions may apply. See your dealer for details, ²Visit fleet ford.com for complete package content, ³Dimensions and capacities shown may vary due to optional features and/or production variability. Cargo and load capacity limited by weight and weight distribution. 4 Tested with 93-octane fuel. 5 Requires optional Heavy-Duty Trailer Tow Package. 6 Fleet only. 7 Additional charge.

AVAILABLE PACKAGE^{1,2}

	Expedition	Expedition EL
	206.0	220.8
	119.0	131.0
ors ors	78.8 91.8 79.7	78.8 91.8 79.7
	77.2	77.7 (4x2); 78.3 (4x4)
	8.3 (4x2); 8.0 (4x4)	8.3 (4x2); 8.0 (4x4)
	34.1 (4x2); 34.0 (4x4)	34.1
ght	34.6	34.1
Ith at floor	56.7	56.7
d 1st row d 2nd row d 3rd row ipped)	108.3 55.0 18.6	130.8 85.5 42.6
	28.0	33.5
	5, 8	5, 8



*Metallic.

INTERIOR COLORS¹ Dune Ebony

3.5L EcoBoost V6 365 @ 5,0004 420 @ 2,2504

Maximum Load (lbs.) Expedition Expedition EL		
9,200	9,200	
9,200	9,100	

Maximum weights shown are for properly equipped vehicles with required equipment and a 150-lb. driver. Weight of additional options, equipment, passengers and cargo must be deducted from this weight. For additional information, see your dealer. Cargo and load capacity limited by weight

More Choices

Full family of vehicles to meet your diversified

needs. Ford Fleet offers you a balanced, high-quality portfolio: Fiesta, Focus, Focus Electric, C-MAX Hybrid, C-MAX Energi, Mustang, Fusion, Fusion Hybrid, Fusion Energi, Taurus, Escape, Edge, Explorer, Flex and Transit Connect. Visit **fleet.ford.com** for details.



Fusion Hybrid Titanium. Ingot Silver. Available equipment





Essential Resources

Elite Police Advisory Board

HOW MANY UNITS WILL YOU BE ABLE TO ADD TO YOUR FLEET THIS YEAR?

The Ford Credit Municipal Lease Purchase Finance Program is a flexible funding plan available to state and local governments that will let you acquire the units you need when you need them.



FORD CREDIT Municipal Finance

BENEFITS

- Maximize limited budget funds typically, you can get the benefit of cost-efficient tax-exempt financing
- Avoid the high cost and downtime of maintaining older high-mileage vehicles
- Add units to your fleet with current technology
- Finance add-on equipment, upfits and extended warranty plans
- No down payment or security deposit required
- Accumulate equity with each payment, and realize ownership at lease-end
- Flexible payment schedules, including monthly, quarterly or annual payments, can be arranged to meet your needs

Best of all – Ford Credit Municipal Finance Specialists will assist you in handling the transaction from start to finish.

LEARN MORE

Ford Motor Credit Company LLC is not acting as a municipal advisor or financial advisor, and has no fiduciary duty to you pursuant to Section 15B of the Securities Exchange Act of 1934. The information contained in this brochure is not intended to be and should not be construed as "advice" within the meaning of Section 15B of the Securities Exchange Act of 1934 and the municipal advisor rules of the SEC.


Contact your Ford Credit Municipal Lease Specialist at 1-800-241-4199 or visit:

www.credit.ford.com/municipal-finance www.credit.ford.com/doc/Giveyourbudgetaboost www.credit.ford.com/doc/Increase_the_Fleet.pdf

OPTION A: Purchase today in cash.¹



OPTION B: Purchase with the Ford Credit Municipal Lease/ Purchase Finance Program



NOTE: Vehicles shown for illustrative purposes only.

FORD PROTECT IS AVAILABLE FOR ALL FORD SPECIAL SERVICE VEHICLES

Upgrade your protection: Select the extended warranty that best suits your needs. There are 4 plans available that wrap around or extend the powertrain warranty – PowertrainCare, BaseCare, ExtraCare, PremiumCare – with comprehensive coverage for up to 8 years and 150,000 miles on new vehicles. In addition, drop-off first-day rental is included on all plans.

GENUINE FORD COLLISION REPLACEMENT PARTS

Dependability is crucial. To do your job, you depend on every piece of your equipment to function as it was designed. The same goes for your police unit, and if you're ever in an accident, you can depend on genuine Ford collision replacement parts: sheet metal, bumpers and lights to help restore your vehicle to pre-accident condition. Genuine Ford collision parts are equal in quality, fit and structural integrity to the original parts that came on your vehicle because they are the same parts used in the production of new vehicles. Designed, engineered, and produced by Ford Motor Company to meet Federal Motor Vehicle Safety Standards. Cheap imitation parts can't make that claim. So don't settle for anything less dependable than genuine Ford collision replacement parts.

QUALITY FLEET CARE (QFC)

Quality Fleet Care is a centralized billing service you can use to make a single monthly payment on behalf of your entire fleet for maintenance and repairs performed at participating Ford Dealers and Quick Lane Tire & Auto Centers. Over-the-counter parts purchases at participating Ford Dealers can also be included. There is no enrollment fee, no pervehicle fee and no administration fee for warranty-covered repairs. Plus, you preset your drivers' spending limits, which cannot be exceeded without your approval. Visit **qfc.ford.com** or call **1-800-367-3221** for more information.











An industry first. Acting as a liaison and resource for law-enforcement agencies nationwide, the Police Advisory Board (PAB) provides frank and direct feedback on the products, programs and policies of Ford. These standout officials help refine current vehicles and create future offerings. Input on safety, reliability and durability is essential to serving unique operational needs, and proves invaluable to the ongoing development of Ford Police Interceptors and Special Service Vehicles. Please visit **fleet.ford.com** for more PAB specifics.

RICK AMELOOT Ontario Provincial Police rick.ameloot@opp.ca 705.826.6933

ANDRE BONIECKI Roval Canadian Mounted Police andre.boniecki@rcmp-grc.gc.ca 613.843.3771

KARL BRENNER Massachusetts State Police karl.brenner@state.ma.us 508.820.2270

LARRY CAMPBELL City of Fort Wayne larry.campbell@cityoffortwayne.org 260.427.5291

JOHN CROOP Kent State University jcroop@kent.edu 330.672.0818

DAVID DO Los Angeles Countv Sheriff's Department dcdo@lasd.org 323.881.3982

JERRY DOUGHERTY Pennsylvania State Police gerdougher@pa.gov 17.705.5928



Unified Police of Greater Salt Lake searl@updsl.org 801.599.4240

SCOTT EARL

RANDY HAHN

907.269.5648

517.256.3689

ASON HUSBY

605.773.5481

PAUL KOCH

239.574.0703

517.322.1787

- ---

23

City of Cape Coral

MIKE McCARTHY

Michigan State Police

mccarthym4@michigan.gov

paulkoch@nc.rr.com

Alaska State Troopers

Michigan State Police

dhalliday430@gmail.com

South Dakota Highway Patrol

jason.husby@state.sd.us

randal.hahn@alaska.gov

DAVID (DOC) HALLIDAY (RET.



Texas Department of Public Safety iason.griffin@dps.texas.gov 254.793.2267



WAYNE NERO Georgetown Police Department wayne.nero@georgetown.org 512.930.8450

STEVE MILLS

916.376.3535

DAVE MOTOLA

954.816.2491

City of Miami Gardens

dmotola@miamigardens-fl.gov

California Highway Patrol

stmills@chp.ca.gov

KEVIN RAUSIS San Diego Police Department krausis@pd.sandiego.gov 619.871.7989



Springfield Missouri Police Department trevell@springfieldmo.gov 417.864.1742

TODD REVELL



Law and Order Magazine esanow@hendonpub.com 765.491.1327



JIM TUROW Guelph Police jturow@guelphpolice.ca i19.824.1212 x7258



LOGAN WERNET Mason City Police lwernet@masoncity.net 641.494.3565

SEAN WILLIAMS Collier County Sheriff's Office sean.williams@colliersheriff.org 239.253.5361



KENNETH WYATT Prince George's County, MD klwyatt@co.pg.md.us 301.808.1722



VARTAN YEGIYAN Los Angeles Police Department vartan.yegiyan@lapd.lacity.org 213.486.7060