

2018 PRESS KIT

# Mazda6



# **CONTENTS**

- 3 Fact Sheet
- 4 Exterior Highlights
- 5 Interior Highlights
- 6 Technology Highlights
- 7 Overview
- 17 Specification Deck
- 28 About Mazda and Contacts



Re-engineered and refined for 2018, Mazda6 features many newly available technologies and premium features, including an available turbocharged SKYACTIV-G 2.5T engine and authentic materials like Deep Chestnut Nappa leather, UltraSuede® NU and Japanese Sen wood in its top-tier Signature trim level. Its all-new interior also include fully redesigned seats with high-density, vibration-absorbing urethane foam that help improve comfort and reduce fatigue. Underneath its sheet metal, Mazda6 has been rethought, using thicker steel in the floor for sound abatement, and its suspension has been completely re-engineered for better driving experience and greater refinement.

EPA - Estimated Fuel Economy (mpg)

	M/T - City / Hwy / Combined	A/T - City / Hwy / Combined
2.5 L Turbo		23 / 31 / 26
2.5 L	24 / 33 / 27	26 / 35 / 29

# Quick Specs:

- New turbocharged SKYACTIV-G 2.5T engine\*\*
- 310 lb-ft torque at 2,000 rpm
- 250 horsepower at 5,000 rpm (93 AKI)
- 227 horsepower at 5,000 rpm (87 AKI)
- 2.5-liter four-cylinder SKYACTIV-G engine
  - 186 lb-ft torque at 4,000 rpm
  - 187 horsepower at 6,000 rpm
- Standard SKYACTIV-MT six-speed manual transmission (Mazda6 Sport only)
- Available SKYACTIV-DRIVE six-speed automatic transmission
- Standard G-Vectoring Control vehicle dynamics enhancements
- Standard cylinder-deactivation on SKYACTIV-G 2.5 with SKYACTIV-DRIVE six-speed automatic transmission
- New Grand Touring Reserve and Signature top trim levels

### New Design Features for 2018:

- Standard LED headlights with integrated fog lamps
- Standard front and rear LED turn lamps
- New authentic interior materials: Nappa leather\*\*\*, UltraSuede® NU\*\*\*\*, Japanese Sen Wood\*\*\*\*
- Newly available Soul Red Crystal exterior paint color
- New front grille design
- New 17-inch and 19-inch alloy wheel design

### New Technology Highlights for 2018:

 Fully redesigned seats with high-density, vibration absorbing urethane foam

Starting MSRP: \$21,9501

- New ventilated front seats\*\*\*
- Standard dual automatic climate control (formerly Mazda6 Touring trim level and above)
- Standard MAZDA CONNECT™ infotainment system with 8-inch full-color touchscreen display
- New reconfigurable 7.0-inch TFT gauge display\*\*\*\*
- New 360° View Monitor with front and rear parking sensors\*\*\*\*
- Windshield-projected, full-color Active Driving Display\*\*\*

### Available i-ACTIVSENSE Safety Features:

- Smart City Brake Support, Mazda Radar Cruise Control with Stop & Go function, Lane Departure Warning with Lane-Keep Assist, Adaptive Front-lighting System

> \* Touring trim level and above \*\* Grand Touring trim level and above \*\*\* Grand Touring Reserve trim level and above

> > \*\*\*\* Signature trim level

MSRP does not include \$890 for destination and delivery (\$935 in Alaska) or additional taxes or fees. Dealers set actual sale prices.



- 1 New front grille design (gunmetal shown\*\*\*\*)
- Newly available Soul Red Crystal exterior paint color
- 3 Power moonroof\*
- 4 New 19-inch alloy wheel design\* (silver finish shown\*\*\*)
- 5 Standard LED headlights with integrated fog lamps
- 6 Heated side mirrors\*\*
- 7 New front and rear parking sensors\*\*\*\*




- 1 Fully redesigned seats with high-density, vibration absorbing urethane foam
- 2 Heated and ventilated front seats\*\*\*
- 3 Heated rear seats (not shown)\*\*\*
- 4 Authentic interior materials:\*\*\*\*
  - a Nappa leather
  - b UltraSuede® NU
  - c Japanese Sen Wood
- 5 Standard MAZDA CONNECT™ infotainment system with 8-inch full-color touchscreen display
- 6 BOSE® 11-speaker surround sound system\*\*
- 7 Heated steering wheel\*\*\*

\* Touring trim level and above

\*\* Grand Touring trim level and above

\*\*\* Grand Touring Reserve trim level and above

\*\*\*\* Signature trim level



Newly available turbocharged SKYACTIV-G 2.5T engine\*\*

New reconfigurable 7.0-inch TFT gauge display\*\*\*\*

New 360° View Monitor\*\*\*\*

Two rear USB inputs\* (not shown)

Standard Smart City Brake Support automatic emergency braking

Full-speed Mazda Radar Cruise Control with Stop & Go function\* (Option on Mazda6 Sport)

Windshield-projected, full-color Active Driving Display\*\*\*

# RE-ENGINEERED, REFINED 2018 MAZDA6


Cosmo. Luce. Millenia. CX-9 Signature. Mazda6.

These are but a small sample of the Mazda vehicles from the past 50 years that have embodied "Mazda Premium," a set of guiding principles that complements the automaker's human-centric design and engineering. Mazda uses these principles to build cars and crossover SUVs that compete in a class above, offering

# "MAZDA'S GOAL TO ENRICH PEOPLE'S LIVES"

a depth of engagement with its owner that satisfies at every touch point. With vehicles like these, it is Mazda's goal to enrich people's lives through a car ownership experience that celebrates driving, and to become a brand with which customers feel a strong emotional connection.

The re-engineered Mazda6 certainly delivers all of the above, elevating Mazda6 from its traditional competitive set into a higher class, with unparalleled craftsmanship, design and technologies for the driver who savors every moment behind the wheel. Yet, Mazda6 is also serene, thoroughly reworked underneath its sheet metal to deliver a refined experience befitting of a far more expensive car.



### WHAT'S NEW?

The 2018 Mazda6 focuses its efforts on a revitalized elegance, passion and maturity. Mazda's design and engineering team has kept busy this year, refining the Mazda6 midsize sedan. The goal in crafting the new 2018 Mazda6 was to enhance Mazda's renowned driving performance with a quieter, more comfortable ride. The result is a compelling midsize sedan that can compete with others in its segment often found at much higher prices.

Here's an at-a-glance list of what's new about the 2018 Mazda6 (for a full list of changes, please see the spec deck on page 17):

- New Grand Touring Reserve and Signature top trim levels Newly available turbocharged SKYACTIV-G 2.5T engine on Grand Touring models and above
- Standard cylinder-deactivation on SKYACTIV-G 2.5 in Mazda6 Sport and Touring models with the automatic transmission
- Newly available Soul Red Crystal exterior paint color
- New interior with authentic interior materials on Signature models: Nappa leather, UltraSuede® NU and Japanese Sen Wood
- Fully redesigned seats with high-density, vibration absorbing urethane foam
- New ventilated front seats on Mazda6 Grand Touring Reserve models and above
- New reconfigurable 7.0-inch TFT gauge display on Signature models
- New 360° View Monitor with front and rear parking sensors on Signature models

- New front grille design on all models
- New 17- and 19-inch wheel designs
- Standard MAZDA CONNECT™ infotainment system with 8-inch full-color touchscreen display on all models
- Standard LED headlights with integrated fog lamps on all models
- Standard front and rear LED turn lamps on all models
- Frameless rearview mirror and overhead console LED courtesy lamps on Signature models
- Windshield wiper de-icer on Grand Touring Reserve models and above
- Smart City Brake Support is now standard on all models
- Smart Brake Support, Full-speed Mazda Radar Cruise Control with Stop & Go function and High Beam Control on Touring models and above
- Windshield-projected, full-color Active Driving Display on Grand Touring Reserve models and above
- Retuned suspension and chassis for improved performance and ride comfort



# A SIGNATURE PATH FORWARD

The 2016 Mazda CX-9 three-row crossover SUV was a remarkable step for Mazda. It once again elevated Mazda, showing if Mazda built an SUV with superior driving dynamics, class-above refinement, an abundance of amenities, technology and a strong engine, customers would come. Approximately 55 percent of all Mazda CX-9 crossover SUVs sold in the U.S. from its launch in mid-2016 through the beginning of 2018 have been either high-level Grand Touring models or top-trim Signature models—an unusually high number. The Signature trim level has been well received, selling more than twice as well as expected, and attracting customers who are trading up from traditional luxury brands.

It was natural, then, that Mazda would follow this plan with its flagship sedan. Mazda6 has received improvements every year it has been on sale. Updates for the previous model year added more sound insulation throughout its cabin and available Nappa leather interior appointments. Mazda6 also received standard G-Vectoring Control, a Mazda-exclusive technology that makes steering response more direct and linear by using a minute reduction of engine torque at turn-in to put extra weight on the front tires. But simply adding Nappa leather and some new technologies does not a Signature model make.

Thus, Mazda6's chassis has also been thoroughly revised to provide a more supple ride, greater agility and dramatically improved NVH. Mazda6's Signature interior features authentic materials—Deep Chestnut Nappa leather whose color is inspired by the aged wood in ancient Japanese temples; UltraSuede® NU that is adorned with a subtle gold tint, using a similar technique to that which is used to make ornate kimonos; and Sen wood accents, a type of wood often used in taiko drums and Japanese furniture.

Perhaps the greatest upgrade of Mazda6 Signature is its source of motivation. Mazda's award-winning, SKYACTIV-G 2.5T gasoline turbo engine returns for its second application. The SKYACTIV-G 2.5T is an engine renowned for its nearly instantaneous, ample torque, courtesy of its Dynamic Pressure Turbo, which accelerates exhaust gasses through a tiny inlet to quickly spool up its turbocharger at low RPM before opening a larger secondary passage to use throughout the engine's operational range. The engine produces torque on par with a 4.0-liter V-8. Mazda6 was already a class favorite among discerning drivers. These latest upgrades launch Mazda6 above the mainstream sedan fray, changing the idea of what a midsize family sedan can and should be.



## 'MATURE ELEGANCE': A DESIGN VISION

Mazda's striking VISION COUPE concept that debuted at the 2017 Tokyo Motor Show portended a revitalized focus on elegance. Mazda6 carries a similar theme, called "Mature Elegance," creating an added level of sophistication to Mazda's KODO-Soul of Motion design language that complements its aspirational ambitions.

# "A SENSE OF SUBTLE SOPHISTICATION"

Upfrontis Mazda6's new grille, which accentuates a look

of depth, with a strong framework, low center of gravity and wide stance. Its standard LED headlights integrate fog lamps and carry a crisp, wide lighting signature. Painted surfaces extend lower on the body, and new 17- and 19-inch wheel designs complement the upgraded appearance. Finally, Soul Red Crystal paint makes its debut on Mazda's sedan, joining Machine Gray Metallic and a full palette of available paint colors.

Inside, the interior is all-new, with only the steering wheel and small trim pieces carried over from its predecessor. Most noticeable is its horizontally stretched dashboard that accentuates Mazda6's width and belies a sense of subtle sophistication. On Mazda6 Signature models, Sen Wood, Nappa leather and UltraSuede® NU adorn the doors, seats and dashboard, providing an atmosphere that can coddle on Rodeo Drive just as easily as it can enliven spirited drives on Mulholland.

### TECHNOLOGY APLENTY

Lest one thinks the new Mazda6 hasn't received the technology to match its upscale interior, there's more in store.

Mazda6's front seats have been fully redesigned. They are wider, with high-density, vibration-absorbing urethane foam that creates a firm, supportive seating surface. Yet, they're supple enough to keep the driver and passengers comfortable for long trips. Introducing next-generation seat materials and concepts, first seen at August 2017's Mazda Frankfurt Technology Forum, Mazda6's seats are designed to help keep front passengers' spines in the natural S-shape humans use when standing.

Available ventilated front seats in Mazda6 are a first for the brand, and wick away warm air from the front passenger and driver's backs to keep them cool. Rear seats have also been redesigned with high-density urethane foam, enabling greater comfort.

In addition to the seats, new technology comes by way of available features:

- 360° View Monitor in Mazda6 Signature
- A reconfigurable 7.0-inch TFT gauge display in Mazda6 Signature
- A new, standard 8.0-inch MAZDA CONNECT™ infotainment display with sharper color contrast
- Available full-speed Mazda Radar Cruise Control with Stop & Go
- Windshield wiper de-icer
- Windshield-projected Active Driving Display head-up unit



### ENGINES TO SUIT CUSTOMERS' TASTES

Mazda6 offers two powertrain options in the U.S., starting with the torquey, fuel-efficient SKYACTIV-G 2.5 naturally aspirated engine. Mazda6's 2.5-liter, four-cylinder engine comes with a host of upgrades to reduce internal friction and improve efficiency across all RPM, and it adds a greater level of refinement.

A new Mazda-unique technology in North America is cylinder deactivation for the SKYACTIV-G 2.5 when equipped with the SKYACTIV-DRIVE six-speed automatic transmission. With cylinder-deactivation, the outside two cylinders can shut down when the vehicle is operated at steady speeds between 25 and 50 mph, but all four cylinders work instantaneously when needed for maximum performance. A centrifugal pendulum has been adopted in the torque converter of the six-speed SKYACTIV-DRIVE automatic transmission, counterbalancing any vibration that might otherwise be felt when running on two cylinders. The result is an imperceptible switchover between two- and four-cylinder modes, yet with very tangible real-world efficiency benefits.

Mazda6 Grand Touring and higher models come with Mazda's award-winning turbocharged SKYACTIV-G 2.5T engine. First available in the current-generation Mazda CX-9 midsize crossover SUV, the SKYACTIV-G 2.5T is a technological tour de force that produces 310 lb-ft of torque from just 2,000 RPM and 250 horsepower on 93-octane fuel (227 horsepower with 87-octane gasoline).

Mazda's industry-first Dynamic Pressure Turbo builds boost nearly instantaneously by using a small inlet port to force air into its turbocharger, akin to how water velocity increases when one holds his or her thumb over a hose. From there, a secondary valve can open up at higher RPM for increased airflow and maximum horsepower. A pulse-scavenging 4-3-1 manifold that prevents exhaust backpressure and helps the engine breathe freely.

Cooled exhaust gas recirculation (EGR) is used to reduce combustion temperatures, preventing knocking and therefore reducing the need for fuel-enrichment



# **ENGINES TO SUIT CUSTOMERS' TASTES - CONTINUED**

(when extra fuel is dumped into the cylinders as a means to cool the engine). Many times when turbocharged engines fail to achieve EPA-estimated fuel-efficiency numbers in the real world, it is because laboratory tests don't replicate the higher-load driving styles that necessitate fuel-enrichment.

In too many instances, turbocharged engines are mated to continuously variable automatic transmissions (CVT), operating in a narrow band of efficiency, sacrificing a connectedness between driver and car—a valued characteristic of all Mazda vehicles called *Jinba Ittai*. Mazda's six-speed SKYACTIV-DRIVE automatic transmission, paired as standard to the SKYACTIV-G 2.5T engine, keeps its torque converter locked through

most of its operation, giving a more connected sense of controllability than many other automatic transmissions.

Both engines complement Mazda6, with the naturally aspirated engine serving as an all-around efficient, responsive powertrain and its turbocharged sibling amplifying the driving performance for which Mazdas are known.

Finally, as a champion of the manual transmission, Mazda6 will continue to offer the SKYACTIV-MT in entry Mazda6 Sport models, paired with the SKYACTIV-G 2.5 engine.




# BUT WHAT'S AN ENGINE WITHOUT A CHASSIS?

In this latest round of thoughtful improvements, engineers have revisited every aspect of Mazda6's chassis, with its suspension offering a smoother, more linear ride quality and greater NVH refinement similar to the ultra-quiet CX-9. Its steering rack is now rigid-mounted to the chassis, offering greater steering response and feel, and its SKYACTIV-CHASSIS has been stiffened in complement with the revised suspension to offer both a smoother ride and to improve outright dynamic performance.

Enabling this more comfortable ride without compromising the Mazda6's handling, the suspension geometry has been revised, with roll-steer changes that promote more neutral handling.

Additionally, body reinforcements, thicker sheet metal in the rear wheel-wells, reinforced chassis bracing and even thicker suspension trailing link mounts help improve interior conversation sound quality, putting Mazda6 into rarified air when it comes to quietness, refinement and capabilities.



### PACKAGING AND PRICING

Thoroughly re-engineered for 2018, Mazda6 is quieter, more comfortable, carries more standard and available features and even comes with a newly available engine option, the torquey, turbocharged SKYACTIV-G 2.5T.

Every detail has been rethought to polish and elevate Mazda6. Yet, Mazda6 doesn't betray its roots, still available with its six-speed SKYACTIV-MT manual transmission in the entry Mazda6 Sport model as well as an available, quick-shifting SKYACTIV-DRIVE six-speed automatic transmission with Sport Mode that recalibrates the transmission for more spirited driving.

Mazda6 Sport comes with an efficient SKYACTIV-G 2.5 engine, which enjoys a number of refinement upgrades for 2018. Smoother and quieter, the engine now produces 187 horsepower and 186 lb-ft of torque. When paired with its available automatic transmission, Mazda6's 2.5-liter engine comes standard with cylinder-deactivation technology, which shuts off its two outside cylinders in cruising conditions for even more efficiency. Mazda is the only automaker to employ this technology in a four-cylinder engine in North America.

Additionally, Mazda6 Sport comes standard with an electronic parking brake, cloth seats, a six-way manual driver's seat with lumbar support, dual-zone climate control, remote keyless entry, push-button start, a 60/40 split-folding rear seat, cruise control, 17-inch alloy wheels,

a six-speaker audio system, Bluetooth phone and audio pairing, MAZDA CONNECT<sup>TM</sup> infotainment system with and Commander control knob and touchscreen control, rearview camera, a new eight-inch display screen, Blind Spot Monitoring and Rear Cross-Traffic Alert. Other newly standard features include LED headlights and tail lights and Smart City Brake Support, which automatically applies the brakes in emergency stops below 19 mph.

When paired with its available six-speed automatic transmission, Mazda6 Sport can be had with the i-ACTIVSENSE package, further adding Smart Brake Support, Lane-Departure Warning, adaptive Mazda Radar Cruise Control, Lane-Keep Assist, High Beam Control, automatic on/off headlights and rain-sensing windshield wipers.

Mazda6 Touring includes all of the convenience and safety features available in Mazda6 Sport but upgrades to leatherette seating surfaces, standard SKYACTIV-DRIVE six-speed automatic transmission, 19-inch alloy wheels, Advanced Keyless Entry and a six-way power driver's seat. Rear HVAC vents, heated front seats and a power moonroof complement the package.

Turbocharged motivation catapults Mazda6 Grand Touring, equipped with Mazda's SKYACTIV-G 2.5T, which can generate a robust 310 lb-ft of torque from just 2,000 RPM. It offers effortless performance, with power sent through



### PACKAGING AND PRICING - CONTINUED

a SKYACTIV-DRIVE six-speed automatic that was developed specifically for high-torque applications. Power comes on nearly instantaneously, courtesy of its innovative Dynamic Pressure Turbocharger, which uses a small valve to create high boost pressure, akin to holding your thumb over the end of a garden hose. Once the engine is up to speed, a secondary valve opens up to allow more airflow through the turbocharger.

Mazda6 Grand Touring also adds an 11-speaker BOSE® Premium audio system, SiriusXM satellite radio with a four-month trial subscription, Mazda Navigation, an auto-dimming interior mirror, auto-dimming driver-side mirror, heated side mirrors and paddle shifters mounted on the steering wheel.

Further upping the ante, Mazda6 Grand Touring Reserve comes with black or Parchment leather-trimmed seats, a windshield-projected Active Driving Display with Traffic Sign Recognition, an eight-way power driver's seat, six-way power front passenger's seat, Adaptive Front-lighting System (AFS), bright silver alloy wheels, rear lip spoiler, windshield wipers de-icer, heated rear seats and a heated steering wheel. Mazda6 Grand Touring Reserve is also the entry point for Mazda's first-ever ventilated front seats, which wick hot air away from the driver and front passenger's backs to keep them cool.

The lineup is bookended with the new Mazda6 Signature, becoming the second Mazda model behind Mazda CX-9 to offer this aspirational trim level, replete with premium amenities. Mazda6 Signature is available with either Parchment or Deep Chestnut Nappa leather seating surfaces, Japanese Sen wood interior accents, gilded UltraSuede® NU whose coloring was inspired by Japanese kimonos, a new 360° View Monitor, front and rear parking sensors, a seven-inch TFT reconfigurable gauge display, frameless rearview mirror and a gunmetal-colored grille.

Thoroughly reworked underneath the sheet metal, Mazda6 integrates many of the learnings introduced in the CX-5 and CX-9 crossover SUVs and goes a step further to build an engaging, confident sedan that only Mazda could build, with as ample a presence at a valet on Rodeo Drive as the snaking roads of Mulholland Drive.


MSRP<sup>2</sup> for all 2018 Mazda6 models is as follows:

Model / Package	6MT	6AT
Sport	\$21,950	\$23,000
Sport i-ACTIVSENSE Package		\$625
Touring		\$25,700
Grand Touring		\$29,200
Grand Touring Reserve		\$31,270
Signature		\$34,750
Available Premium I	Paint Colors:	
Soul Red Crystal		\$595
Machine Gray Metallic		\$300
Snowflake White Pearl Mica		\$200

# IN PURSUIT OF PREMIUM

In pursuit of premium, an engine isn't enough. A chassis isn't enough. An elegant interior and world-renowned design aren't enough. Refinement and technology aren't enough.

But together, they complete what Mazda expects to be yet another step to elevate the brand beyond the realm of mainstream vehicles, offering a "Mazda Premium" experience that will delight customers. As with its predecessor, the new Mazda6 will land among the world's best cars, for those who love to drive. But it will aim higher, moving Mazda's consideration with customers to a new, class-above place, because Mazda never stops challenging.





# 2018 MAZDA6

# **SPECIFICATION DECK**

# LINEUP:

Sport Touring

**Grand Touring** 

Grand Touring Reserve

Signature

## 2018 MAZDA6 PRODUCT CHANGES FROM PRIOR MODEL YEAR

### OVERVIEW

### MODEL / SERIES / AVAILABILITY

- Add Grand Touring Reserve (GTR)
- Add Signature

### **KEY FUNCTIONAL CHANGES**

- SKYACTIV-G 2.5L with Cylinder Deactivation (Sport, Touring)
- SKYACTIV-G 2.5T Dynamic Pressure Turbo (GT, GTR, Signature)

### EXTERIOR CHANGES

### Add

- New 17" Alloy Wheel Design (Sport)
- LED Headlamp, Front & Rear LED Turn Signal Lamp (Sport, Touring)
- New 19" Alloy Wheel Design (Touring, GT, GTR, Signature)
- LED Headlamp with Adaptive Front Lighting / Front & Rear LED Turn Signal Lamp (GTR, Signature)
- Windshield Wiper De-icer (GTR)
- Gunmetal Front Grille (Signature)

- Drop

   LED fog lights (GT)
  - AFLS (GT)
  - Rear Spoiler (GT)

### INTERIOR CHANGES

- Dual zone auto A/C (Sport)
- Power Moonroof (Touring)
- Rear seat center armrest with storage and 2 USB charging ports (Touring, GTR, Signature)
- Full colored Active Driving Display (GTR, Signature)
   Front Seat Ventilation (GTR, Signature)
- Heated Rear Seats (GTR, Signature)
- Heated Steering Wheel (GTR, Signature)
- 360 View Monitor with front & rear sensors (Signature)
   Nappa Leather Seats (Signature)
- Sen Wood trim inserts (Signature)
- Ultrasuede trim inserts (Signature)
- Frameless Rearview Mirror (Signature)
- Black Headliner (Signature)
- Leather-wrapped steering wheel with unique stitching (Signature)
- Overhead Console with LED Courtesy Lamps (Signature)

- Drop

  CD Player (All)
  - Navigation (Touring)

  - Alarm System (GT)
     Leather Seats w/8-way Driver's seat (GT)
  - Power Passenger Seat (GT)

### PACKAGE / OPTION CHANGES

- Drop Touring Bose / Moonroof / Satellite radio Package
- Drop Touring Premium Package
- Drop GT Premium Package

### SAFETY CHANGES

### Add

- Smart City Brake Support (Sport)
- Smart Brake Support (Couring, GT, GTR, Signature)
   Mazda Radar Cruise Control with Stop and Go function (Touring, GT, GTR, Signature)
- Lane Keep Assist (Touring, GT, GTR, Signature)
- Lane Departure Warning (Touring, GT, GTR, Signature)
   High Beam Control (Touring, GT, GTR, Signature)

**Product Changes and Features Availability** 

Features, options and package content subject to change.

		2018 M								
			SUMMARY							
The inear content of SPORT, TOURING, GRAND TOURING, GRAND TOURING RESERVE and SIGNATURE models.  The long consists of SPORT, TOURING, GRAND TOURING, RESERVE and SIGNATURE models.  The long content is standard as indicated. Each trim includes the standard output more of the previous trim,  The standard output models are standard output to the standard output models.										
	The follow	except where additions	/ exceptions are noted:	evious unii,						
Sport MT	Sport AT	Touring AT	Grand Touring AT	Grand Touring Reserve	Signature					
	(in addition to Sport MT)	(in addition to Sport AT)	(in addition to Touring AT)	(in addition to Grand Touring)	(in addition to Grand Touring Reserve)					
unctional / Powertrain	Functional / Powertrain	Functional / Powertrain	Functional / Powertrain	Functional / Powertrain	Functional / Powertrain					
SKYACTIV-G 2.5L DOHC 4-Cylinder Engine with VVT	SKYACTN-Drive 6-Speed automatic transmission with manual shift mode		Functional / Powertrain  227 Horsepower with 87 AKI, 250 HP with 93 AKI							
187 Horsepower / 186 lb-ft Torque	Sport Mode button		310 lb-ft torque							
SKYACTIV-MT 6-speed manual transmission	Cylinder Deactivation									
G-Vectoring Control Front-wheel drive										
Independent front & rear suspension										
Front & rear stabilizer bars										
Electric power-assisted rack-and-pinion steering 4-wheel rise breakes										
4-wheel disc brakes Anti-Lock Brake System with EBD & Brake Assist										
Dynamic Stability Control (DSC)										
Traction Control (TCS)										
Hill Launch Assist (HLA) SKYACTIV-Body Ring Structure										
SKYACTIV-chassis										
xterior 17° allow wheels	Exterior	Exterior  10° alloy wheels	Exterior  Heater exterior side mirrors	Exterior  19" allow wheels with brilliant Silver finish	Exterior  Gunmetal Front Grille					
P225/55R17 all-season tires		P225/45R19 all-season tires	Auto-dimming exterior side mirror (driver's side only)	Rear Lip Spoiler	- Comment From Only					
LED Headlights with Auto Leveling		Auto On/Off Headlights		LED lighting signature headlights						
LED daytime running lights		<ul> <li>Rain-sensing windshield wipers</li> </ul>		Front Lower Molding						
Rear combination lamp, LED type		Power moonroof		Windshield Wiper De-icer						
Variable-intermittent windshield wipers Dual exhaust with bright outlets										
Dual exhaust with bright outlets  Dual power side mirrors with turn signal lamps & manual										
folding										
Integrated rear window radio antenna Rear window defogger										
terior  Dual -zone auto climate control	Interior	Interior  Rear air conditioning vents	Interior  • Auto-dimming rear view mirror with Homelink®	Interior  • Leather-trimmed sport seats	Interior  Frameless rearriew mirror					
AMFM/MP3/AUX 6-sosaker audio		Leatherette-trimmed sport seats	Paddle shifters on steering wheel	S-Way power driver's seat with power lumbar support	Leather-wrapped steering wheel with unique s					
LISB audio insut			•							
		6-way power driver's seat with manual lumbar support	Bose 11-speaker sound system	Unified driving position memory (Seat & ADD)	Glove compartment storage with bright finish in					
Bluetooth hands-free phone and Audio     Center console armrest with covered storage		Illuminated varity mirrors - driver & passenger     Mazda advanced keyless entry	Mazda navigation system	6-way power front passenger seat	Overhead Console with LED Courtesy Lamps					
		, , , , , , , , , , , , , , , , , , , ,	<ul> <li>SiriusXM® satellite radio (with 4-month trial subscription)</li> </ul>	Driver's seat memory (2 settings)	Door Sash Tape (Matte type finish)					
Push button engine start		Heated front seats		<ul> <li>Full-colored Active Driving Display with Traffice Sign Recognition (TSR)</li> </ul>	Nappa Leather Seats					
Electronic parking brake		<ul> <li>Rear seat center armrest with storage and 2 USB charging</li> </ul>		Heated steering wheel	Bright power seat switches with trim finish					
Leather-wrapped shift knob		,		Ventilated front seats	Black headliner					
Leather-wrapped steering wheel				Heated rear seats	7-inch TFT LCD meter display					
Cloth-trimmed sport seats     6-way manual driver's seat with manual lumber support					Sen Wood trim inserts     Ultrasuede trim inserts					
6-way manual passenger's seat					Contractor of the contractor					
Driver's side one-touch up/down window feature										
Dual front & rear cupholders     MID with trip computer										
Cruise control										
Power automatic door locks										
Power windows wione-touch auto up/down feature (4)										
Pwr. window switch illumination (4)										
Pear seat center ammest										
Remote keyless entry Tilt & telescopic steering column										
60/40 split fold-down rear seat with remote trunk operation										
Carpeted floor mats MAZDA CONNECT ** infotainment system with 8* full										
color touch screen Rearview camera										
afety	Safety	Safety	Safety	Safety	Safety					
36-month/36,000 mile "bumper-to-bumper" warranty		Smart Brake Support System (SBS) with Collision Warning			360° View Monitor with front and rear sensors					
60-month/60,000 mile powertrain warranty 24-hour roadside assistance		High Beam Control (HBC)     Mazda Radar Cruise Control (MRCC) with Stop & Go		Adaptive Front-lighting System (AFS)						
5-passenger 3-point safety belts		Lane departure warning								
LATCH rear child safety seat anchors & tethers		Lane Keep Assist System (LKAS)								
Advanced dual front air bags		Advanced Smart City Brake Support (SCBS)								
Front side-impact air bags Front & year side air curtains										
Front & rear side air curtains Anti-theft engine immobilizer										
Tire Pressure Monitoring System (TPMS)										
Blind Spot Monitoring System (BSM)  Rear Cross Traffic Alert (RCTA)										
Rear Cross Traffic Alert (RCTA) Smart City Brake Support (SCBS)										

2018 MAZDA <i>6</i>								
EQUIPMENT & FEATURES	Sport	Touring	Grand Touring	Grand Touring Reserve	Signature			
ENGINE & TRANSMISSION Engine, SKYACTIV			2.5L DOHC 16-valve					
Fuel Type	4-cylinder with CDA Gas, Regular	4-cylinder with CDA Gas, Regular	Turbo Gas, Regular	Turbo Gas, Regular	Turbo Gas, Regular			
Transmission, SKYACTIV-MT 6-speed manual	Std							
Transmission, SKYACTIV-Drive 6-Speed automatic (Straight Shifter)	Opt	Std	Std	Std	Std			
Manual Mode	Opt	Std Std	Std Std	Std Std	Std Std			
Sport Mode Button  Exhaust, dual with bright outlets	Opt Std	Std	Std	Std	Std			
Drivetrain, front wheel drive	Std	Std	Std	Std	Std			
Cylinder Deactivation	Std	Std						
SUSPENSION & CHASSIS	,							
SKYACTIV-Body ring structure	Std Std	Std	Std Std	Std Std	Std Std			
SKYACTIV-Chassis Brakes, power-assisted ventilated front/solid rear disc brakes	Std	Std Std	Std	Std	Std			
Brakes, Anti-lock (ABS) with Electronic Brakeforce Distribution (EBD) & Brake Assist	Std	Std	Std	Std	Std			
Dynamic Stability Control (DSC)	Std	Std	Std	Std	Std			
Front suspension - Independent, MacPherson Strut	Std	Std	Std	Std	Std			
G-Vectoring Control	Std	Std	Std	Std	Std			
Hill Launch Assist Rear suspension - Independent, Multi-link	Std Std	Std Std	Std Std	Std Std	Std Std			
Shock absorbers, gas filled front and rear	Std	Std	Std	Std	Std			
Stabilizer bar, front	Std	Std	Std	Std	Std			
Stabilizer bar, rear	Std	Std	Std	Std	Std			
Steering, power-assisted rack-and-pinion steering with engine speed-sensing variable assist	Std	Std	Std	Std	Std			
Traction Control System (TCS)	Std	Std	Std	Std	Std			
TIRES & WHEELS	Door/EED 17	D005/45040	DODE/AED 40	DOOE/JED 40	Doorwene			
Tires, size / type Wheels, size / type	P225/55R17 17" Alloy	P225/45R19 19" Alloy	P225/45R19 19" Alloy	P225/45R19 19" Alloy	P225/45R19 19" Alloy			
	(Gun Metallic)	(Gun Metallic)	(Gun Metallic)	(Brilliant Silver finish)	(Brilliant Silver finish			
EXTERIOR FEATURES								
Adaptive Front-lighting System (AFS)				Std	Std			
Antenna, in-glass rear window	Std	Std	Std	Std	Std			
Auto-dimming exterior mirror - Driver side only	Std	Std	Std Std	Std Std	Std Std			
Bumpers, front & rear, body-color Door handles, body-color	Std	Std	Std	Std	Std			
Front grille, body-color	Std	Std	Std	Std				
Front grille, gunmetal					Std			
Headlights, LED lighting signature				Std	Std			
Front Lower Molding (bright)	1		l	Std	Std			
Headlight housings, clear Headlights, auto on/off	Std	Std Std	Std Std	Std Std	Std Std			
Headlights, automatic shutoff	Pkg Std	Std	Std	Std	Std			
Headlights, LED day time running lamp	Std	Std	Std	Std	Std			
Headlights, LED with Auto Leveling	Std	Std	Std	Std	Std			
Mirrors, dual power remote, with turn signal lamps, body-color, manual folding	Std	Std	Std	Std	Std			
Mirrors, heated mirrors			Std	Std	Std			
Rear combination lamp, LED type	Std	Std	Std	Std Std	Std Std			
Rear spoiler, lip type (port installation) Windshield wiper de-icer				Std	Std			
Windshield wipers, rain sensing	Pkg	Std	Std	Std	Std			
Windshield wipers, variable-intermittent	Std							
Windshield, green-tinted glass with sunshade	Std	Std	Std	Std	Std			
COMFORT & CONVENIENCE								
12V power outlets, (Quantity:2) Air conditioning with pollen filter, dual zone automatic climate control w/digital display	Std Std	Std Std	Std Std	Std Std	Std Std			
Air conditioning, rear seat vents in center console		Std	Std	Std	Std			
Auto-dimming interior mirror with Homelink® System			Std	Std	Std			
Frameless rearview mirror					Std			
Coat hooks (2)	Std	Std	Std	Std	Std			
Cruise control with steering wheel-mounted controls Defogger, rear window	Std Std	Std Std	Std Std	Std Std	Std Std			
Derogger, rear window Delayed courtesy lights (front door and map lights)	Std	Std	Std	Std	Std			
Door locks, power automatic	Std	Std	Std	Std	Std			
Electronic parking brake	Std	Std	Std	Std	Std			
Floor mats, carpeted	Std	Std	Std	Std	Std			
Heater ducts, rear seat Heater/Defroster with multiple-speed fan	Std Std	Std Std	Std Std	Std Std	Std Std			
Heater/Defroster with multiple-speed fan High Beam Control (HBC)	Std Pkg	Std Std	Std Std	Std Std	Std Std			
gnition, push button start	Std	Std	Std	Std	Std			
instrument panel display, center (digital clock, available dual zone auto A/C)	Std	Std	Std	Std	Std			
interior trim inserts, Sen wood		-	-	-	Std			
Interior trim inserts, Ultrasuede					Std			
Key type: FOB-type key (2) with Mazda Advanced Keyless Entry  Key type: FOB-type key (2) with remote keyless entry	 Std	Std	Std	Std	Std			
Lights, front door (driver & passenger)	Std	Std	Std	Std	Std			
Lights, map, Halogen front (2) & rear (2)	Std	Std	Std	Std				
Lights, map, LED front (2) & rear (2)					Std			
Mazda Radar Cruise Control (MRCC) with Stop & Go	Pkg	Std	Std	Std	Std			
Mirror, day/night rearview			Std	Std	Std			
Mirrors, dual illuminated vanity mirrors w/covers & extensions (driver & passenger) Mirrors, dual vanity mirrors with covers & extensions (driver & passenger)	Std	Std	Std	Std	Std			
wirrors, dual vanity mirrors with covers & extensions (driver & passenger)  Moonroof, power with one-touch open/close and interior sunshade		Std	Std	Std	Std			
Passenger assist grips (4)	Std	Std	Std	Std	Std			
Pillar, exterior A/B/C - gloss accent	Std	Std	Std	Std	Std			
Rear seat center armrest with 2 cupholders	Std							
Rear seat center armrest with storage and 2 USB charging ports		Std	Std	Std	Std			
Remote keyless illuminated entry with trunk lid release	Std Std	Std Std	Std Std	Std Std	Std Std			
Remote releases, trunk lid / fuel door / hood Shift knob, leather-wrapped	Std	Std	Std	Std	Std			
Steering wheel, heated				Std	Std			
	Std	Std	Std	Std	Std			
Steering wheel, leather-wrapped	Old							
Steering wheel, leather-wrapped w/ unique stitch				-	Std			
Steering wheel, leather-wrapped Steering wheel, leather-wrapped w/ unique stitch Steering wheel, Paddle shifters Steering wheel-mounted controls for audio/cruise/MID	  Std	  Std	Std Std	Std Std	Std Std Std			

Senge, note control amonated and instruction prompersonal (1982)	EQUIPMENT & FEATURES	Sport	Touring	Grand Touring	Grand Touring Reserve	Signature
Description of protections of the content of the				- 10		
Section   Comparison   Compar						
Company one companyment. Authorized  0 00 00 00 00 00 00 00 00 00 00 00 00						
Section   Sect		Std	Std	Std	Std	
Courtery speed, EEP down Sight  1 In Execucity activity of Language (Language)  1 No. 1						
Till bilbiograph according accounts   Oct   Oc		Std	Std	Std	Std	
Time to gar processories		Std	Std	Std	Std	
Section   Sect						
SEATING   STRIM   Section   Sectio	Windows, illuminated power switch (4)					
Section   Sect		Std	Std	Std	Std	Std
Service   Serv		Std	Std	Ctd.	Ctd.	Ctd
Compress    Comp						
Compress						
Compress		Std				
Section   Sect						
Americal, Administration of not and rear diors						
Amment, between statisting on total and earl doors  Security or produced and an approximate the statistic product of the statistic product product of the statistic product		Std				
Door sank type (Marte type finish)		Std	Std	Std	Std	Std
Docs of the Color Trans. Extended in control of the Color Trans. Incompress the Colo		Std				
Door trans, substracted property (selfrags)					-	Std
Down seek memory (2 eletings)			Std	Std	Std	Std
Medillane, Black						
Headment new height adjustable (-) passenger seates)	Headliner, Black					Std
Fleated from seals (3 levels)						
Nearbot rest soats						
Seats, loather			510			
Seats, learberriette		Std				
Seats, Nappa leather	Seats, leather				Std	
Seats recitions front busket type   Seat			Std	Std		
Trum Insist, shirt price and plance black on noor handles, AC vents, steering wheel, audio panel and gear aith surround.   Std   S						
Trans Frants, satis reforme and plann black on door handles, AC vents, steering wheel, audoo panel and goes arisht surround   Ventslated, Pront Seat						
Major   Majo						
AUDIO SYSTEM   Speaker sourd system (4-fl/ range door speakers & 2-tweeters)   Sid		Siu	Siū	Siu		
Special Sound system (A-Liul arange door speakers, & 2-breeders)					Std	Std
Str   Marchart contended active production   Std   S		Std	Std			_
New Ford Process   Section   Secti				Ctri		
Audio nerul viole-command						
Solid   Std   St						
Substant   Std						
E011 automatic emergency notification						
Std	BOSE® 11-speaker sound system					
Mazda navigation system						
Multi-Information Commander Control (for 8.0" full-color touch-screen display)		Std				
Pandors internet radio compatibility		Std	Std			
Rearview camera		Std	Std			
Strius XMS extellite radio (w/4-month trial subscription) & roof-mounted "shark fin" antenna Stid Stid Stid Stid Stid Stid Stid Stid						
SMS text message audio delivery and reply						
USB audio input  INSTRUMENTATION  Full-colored Active Driving Display with Traffic Sign Recognition (TSR)  Full-colored Active Driving Display with Traffic Sign Recognition (TSR)  Full-colored Active Driving Display (MiD) in instrument cluster, Type A: displays for fuel gauge, trip computer, cruise control; settings for maintenance, screens, units; and settings/displays for available SCBS, MRCC, LDWS  Multi Information Display (MID) in instrument cluster, Type B: displays for fuel gauge, trip computer, cruise demperature, dometers  Time TFT Motor Display  Time TFT Motor Display  Time TFT Motor Display  Time Display (MID) in instrument cluster, Type B: displays for fuel gauge, trip computer, cruise demperature, dometers  Time Display (MID) in instrument cluster, Type B: displays for fuel gauge, trip computer, cruise demperature, dometers  Time Display (MID) in instrument cluster, Type B: displays for fuel gauge, trip computer, cruise demperature, dometers  Std						
Full-colored Active Driving Display with Traffic Sign Recognition (TSR)  Gauges, Black with while leterinary & white ingither illumination  Sid						
Gauges, black with white lettering & white nighttime illumination Multi Information Display (MID) in instrument cluster, Type A: displays for fuel gauge, trip computer, cruise control, settings for maintenance, screens, units; and settings/displays for available SCBS, MRCC, LDWS Multi Information Display (MID) in instrument cluster, Type B: displays for fuel gauge, trip computer, outside temperature, odometers	INSTRUMENTATION					
Multi Information Display (MID) in instrument cluster, Type A: displays for fuel gauge, trip computer, cruise control; settings of maintenance, screens, units; and settings/displays for available SCBS, MRCC, LDWS Multi Information Display (MID) in instrument cluster, Type B: displays for fuel gauge, trip computer, outside temperature, odometers  T						
computer, cruise control; settings for maintenance, screens, units; and settings/displays for available SCSB, MRCC, LDWS  Multi Information Display (MID) in instrument cluster, Type B: displays for fuel gauge, trip computer, outside temperature, odometers  7-inch TFT Meter Display		Std	Std	Std	Std	Std
available SCBS, MRCC, LDWS  Multi Information Display (MID) in instrument cluster, Type B: displays for fuel gauge, trip computer, outside temperature, odometers  7-inch TFT Meter Display		Opt	Std	Std	Std	Std
Computer, outside temperature, odometers	available SCBS, MRCC, LDWS		**	**	**	-
Tinch TFT Meter Display		Std				
Std						Std
Std		Std	Std			Std
Std						
SAFETY & SECURITY						
3-point safety beits - all seating positions         Std		Std	Std	Std	Std	Std
Seb* View Monitor with Front and Rear Sensors		Std	Std	Std	Std	Strl
Stid						
Dual front air bag supplemental restraint system (SRS)   Std   S		Std	Std			Std
Engine-immobilizer anti-theft system						
Std						
Front safety-belt pretensioners with force-limiters  Std						
Headrests, rear height-adjustable (3 passenger seats)						
LATCH system - rear seat child safety seat lower anchors & upper tethers         Std         S	Headrests, rear height-adjustable (3 passenger seats)	Std	Std	Std	Std	Std
Rear Cross Traffic Alert (RCTA)         Std						
Side air curtains, front & rear coverage         Std						
Side-impact air bags, front coverage*         Std						
Smart Brake Support System (SBS) with Collision Warning         Pkg         Std         <						
Smart City Brake Support System (SCBS)         Std						
Trunk entrapment release system         Std	Smart City Brake Support System (SCBS)					
Lane Departure Warning (LDW) Pkg Std Std Std Std Std						

2018 MAZDA <i>6</i>										
PACKAGES & OPTIONS	Sport	Touring	Grand Touring	Grand Touring Reserve	Signature					
i-Activsense Package (AT only):										
Smart Brake Support (SBS)										
Mazda Radar Cruise Control (MRCC)		-	-	-						
Lane Keep Assist System (LKAS)	0-4									
Lane Departure Warning (LDW)	Opt				-					
High Beam Control (HBC)										
Auto On/Off Headlights										
Rain-sensing Wipers										
SKYACTIV-MT 6-speed manual transmission	Std	-	-	-	-					
SKYACTIV-Drive 6-Speed Sport automatic transmission with Sport mode	Opt	Std	Std	Std	Std					
Snowflake White Pearl Mica Paint	Opt	Opt	Opt	Opt	Opt					
Soul Red Crystal Metallic Paint	Opt	Opt	Opt	Opt	Opt					
Machine Gray Metallic Paint	Opt	Opt	Opt	Opt	Opt					

	2018 Mazda6								
	PIO ACCESSORIES	Sport	Touring	Grand Touring	Grand Touring Reserve	Signature			
ELEC	TRONICS								
MMS	Mazda Mobile Start (A/T only)	Х	Х	Х	Х	Х			
MRF	Mirror, Auto-Dimming w/ Homelink® (Frameless Design)	X	X	N/A	N/A	N/A			
NVF	Navigation System - SD Card (Fleet Only)	X	Х	STD	STD	STD			
<b>EXTE</b>	RIOR								
PSR	Parking Sensors, Rear	Х	Х	Х	Х	N/A			
RBG	Rear Bumper Guard, Stainless Steel	Х	X	Х	X	Х			
RSP	Rear Spoiler, Lip Type, Color-keyed	Х	Х	Х	STD	STD			
WLK	Wheel Locks	X	X	Х	X	Х			
INTE	RIOR								
CGM	Cargo Mat, Trunk - Carpet	Х	Х	Х	Х	Х			
CGN	Cargo Net, Envelope Type	X	X	Х	X	Х			
FLA	Floor Mats, All-Weather	Х	Х	Х	Х	Х			
SCP	Door Sill Trim Plates	X	X	X	X	X			

2018 Mazda6								
DIO ACCESSORIES	Sport	Touring	Grand Touring	Grand Touring Reserve	Signature			
ELECTRONICS								
3.5mm Audio Cable	Х	X	Х	Х	Х			
Mazda Mobile Start (A/T only)	Х	X	Х	X	Х			
Mirror, Auto-Dimming w/ Homelink® (Frameless Design)	Х	Х	N/A	N/A	N/A			
Navigation System - SD Card	X	Х	STD	STD	STD			
Remote Engine Start (A/T only)	Х	Х	Х	Х	X			
EXTERIOR								
Car Cover	Х	Х	Х	Х	Х			
Car Cover Cable Lock	Х	Х	Х	Х	Х			
License Plate Frame, Black (Driving Matters, Mazdaspeed, & Zoom-Zoom)	Х	Х	Х	Х	Х			
License Plate Frame, Black Slimline (Blank, Mazdaspeed, & Zoom-Zoom)	Х	Х	Х	Х	Х			
License Plate Frame, Brushed (Mazda, Mazda6, & Zoom-Zoom)	Х	Х	Х	Х	Х			
License Plate Frame, Brushed Slimline (Blank, Mazda, & Zoom-Zoom)	Х	Х	Х	X	Х			
License Plate Frame, Polished (Driving Matters, Mazda6, & Zoom-Zoom)	Х	Х	Х	Х	Х			
License Plate Frame, Polished Slimline (Blank and Zoom-Zoom)	Х	Х	Х	Х	Х			
License Plate Frame Gift Set, Black (Driving Matters & Zoom-Zoom)-Frame, Key Chain, & Valve Stem Caps	Х	Х	Х	Х	Х			
License Plate Frame Gift Set, Brushed (Mazda) - includes Frame, Key Chain, & Valve Stem Caps	Х	Х	Х	Х	Х			
License Plate Frame Gift Set, Brushed (Zoom-Zoom) - includes Frame, Key Chain, & Valve Stem Caps	Х	Х	Х	Х	Х			
License Plate Frame Gift Set, Polished (Driving Matters & Zoom-Zoom)-Frame, Key Chain, & Valve Stem Caps	X	Х	X	X	Х			
Mazda Keychain, Black (Driving Matters)	Х	Х	Х	Х	Х			
Mazda Keychain, Brushed (Mazda, Mazdaspeed, Zoom-Zoom)	Х	Х	Х	Х	Х			
Mazda Keychain, Polished (Zoom-Zoom)	Х	Х	Х	Х	Х			
Mazda Valve Stem Caps, Set of 4 w/ Mazda Logo (Black or Chrome)	X	Х	X	Х	Х			
Moonroof Wind Deflector	N/A	Х	Х	Х	Х			
Parking Sensors, Rear	X	Х	X	Х	STD			
Rear Bumper Guard	Х	Х	Х	Х	Х			
Rear Spoiler, Lip Type, Color-keyed	Х	X	X	STD	STD			
Side Window Deflectors, Set of 4	Х	Х	Х	Х	Х			
Splash Guards, Front	X	X	X	X	Х			
Splash Guards, Rear	Х	Х	Х	Х	X			
Touch-Up Paint, Color-keyed	X	X	Х	X	Х			
Wheel Locks, Black Finish	Х	Х	Х	X	X			
Wheel Locks, Chrome Finish	Х	X	Χ	Х	X			
INTERIOR								
Alloy Pedals / Footrest	Х	Х	Х	Х	Х			
Ashtray, LED	X	X	X	X	X			
Cargo Mat, Trunk - Carpet	X	X	X	X	X			
Cargo Net, Envelope Type	X	X	X	X	X			
Cargo Tray, Trunk	Х	X	Х	X	X			
Door Sill Trim Plates	X	X	X	X	X			
First Aid Kit	Х	X	Х	X	Х			
Floor Mats, All-Weather	X	X	X	X	X			
Roadside Assistance Kit	X	X	X	X	X			
Soft Cargo Tote	X	X	X	X	X			
Windshield Sunscreen	X	X	X	X	X			

	2018 MAZDA6 INTERIOR & EXTERIOR COLORS												
		Sp	ort	Tou	ring	Grand 1	Touring	Grand Tour	ing Reserve	Sign	ature		
COLOR	INTERIOR	Black Cloth GT7	Sand Cloth GT8	Black Leatherette GT7	Sand Leatherette GT8	Black Leatherette GT7	Sand Leatherette GT8	Black Leather GT7	Parchment Leather GT9	Deep Chestnut Nappa Leather GU1	Parchment Nappa Leather GU0		
25D	Snowflake White Pearl Mica	•	•	•		•	•	•	•	•	•		
46V	Soul Red Crystal Metallic	•	•	•	•	•	•	•	•	•	•		
41W	Jet Black Mica	•	•	•	•	•	•	•	•	•	•		
42B	Blue Reflex Mica	•	•	•	•	•	•	•	•	•	•		
42M	Deep Crystal Blue	•	•	•	•	•	•	•	•	•	•		
42S	Titanium Flash Mica	•	•	•	•	•	•	•	•		•		
45P	Sonic Silver Metallic	•	•	•	•	•	•	•	•	•	•		
46G	Machine Gray Metallic		•		•	•	•	•	•		•		

<sup>■ =</sup> availability

SPECIFICATIONS	Sport	Touring	Grand Touring	Grand Touring Reserve	Signature			
ENGINE								
Engine Type	2.5L DOHC 16-valve 4- cylinder with CDA	2.5L DOHC 16-valve 4- cylinder with CDA	2.5L DOHC 16-valve Turbo					
Horsepower, SAE net Regular unleaded 87 AKI	187/60	000		227/5000				
Premium unleaded 93 AKI	-			250/5000				
Torque, SAE net (lb./ft.)	186/40	000		310/2000				
Displacement (cc)			2488					
Bore x Stroke (mm)			89.0x100					
Compression Ratio	13.0:		<u> </u>	10.5:1	1.0.07			
Valvetrain			, 4 valves per cylinder w	ith variable valve timing	VVI)			
Redline	6500			6300				
Top Speed (mph)	MT: 137 AT: 132	AT: 132	L	AT: 149				
Engine Block			Aluminum					
Cylinder Heads			Aluminum					
FUEL SYSTEM			Discret injection					
Fuel Injection Recommended Fuel			Direct injection					
	CLILEVOO /T:	2D:-20\	Regular Unleaded	LILE)/405 /T:==0D:=405				
Emission Control (50 state emissions)  ELECTRICAL SYSTEM	SULEV30 (Ti			ULEV125 (Tier3Bin125				
Ignition System		Direct coil-on-plug electr	onic ignition with platinu					
Alternator	12V-10	00A		12V-150A				
Battery (cold area)			55D23L/75D234					
Starter			12V;1.4KW					
DRIVETRAIN Type			FWD					
Transmissions, Manual	6-speed MT/6-speed AT	6-speed AT		6-speed AT				
Clutch Type for Manual Transmission	Dry Single Plate			-				
Clutch Type for Automatic Transmission		Torque Co	onverter with Electronic I	_ockup				
GEAR RATIOS (:1)								
1st	3.700 / 3.552	3.552		3.487				
2nd	1.947 / 2.022	2.022		1.992				
3rd	1.300 / 1.452	1.452		0.449				
4th	1.029 / 1.000	1.000		1.000				
5th	0.837 / 0.708	0.708		0.707				
6th	0.680 / 0.599	0.599		0.600				
Reverse	3.724 / 3.893	3.893		3.990				
Final Drive CHASSIS	4.105 / 3.812	3.812		4.090				
Body Type Front Suspension	5-passeng		coque unibody with front rson Strut type coil sprin	and rear suspension sub	frames			
Rear Suspension			ti-link type coil spring an					
Shock Absorbers			Twin tube					
Steering Type			Rack-and-pinion					
Power Assist			Electric Power Assist					
Overall Steering Ratio			15.5:1					
Steering Wheel Turns, Lock-to-Lock			2.81					
Turning Circle, Curb-to-Curb (feet)			36.7					
Braking System			Diagonal hydraulic					
Front Brakes			ated disc (11.7in) diameter; 1.1in/28mm thick					
Rear Brakes		1 piston caliper, solic	d disc (10.9in) diameter;	0.4in/10mm thick				
Parking Brake			Electronic					
TIRES & WHEELS								
Tires	P225/55 R17			45 R19				
Wheels	17 X 7.5J			( 7.5J				
Temporary Spare Tire			T125/70D17					
Temporary Spare Wheel			17 X 4T					

SPECIFICATIONS	Sport	Touring	Grand Touring		
0. 200710110	M6G ISP	M6G ITR	M6G IGT		
INTERIOR DIMENSIONS					
Headroom without Moonroof, front/rear (inches)	38.4	/ 37.1	-		
Headroom with Moonroof, front/rear (inches)		_	37.4 / 37.1		
Hip Room, front/rear (inches)		56.1 / 56.1			
Shoulder Room, front/rear (inches)		57.1 / 55.5			
Leg Room, front/rear (inches)		42.2 / 38.7			
Rear Knee Clearance (inches)		3.4			
Passenger Volume (cubic feet)		99.7			
Cargo Volume (cubic feet)		14.8			
Total Volume		114.5			
EXTERIOR DIMENSIONS					
Wheelbase (inches)		111.4			
Track, front (inches)	62.4		62.8		
Track, rear (inches)	62.0		62.4		
Length (inches) (w/o license plate holder)		191.5			
Width (inches)		72.4			
Height (inches)		57.1			
Minimum Ground Clearance, laden (inches)	6.4		6.7		
Coefficient of Drag (Cd)	0.	27	0.26		
WEIGHTS					
Weight Distribution, % front: rear		58 : 42			
Curb Weight (lbs) - M/T	3,2	240	-		
Curb Weight (lbs) - A/T		3,305			
GVW (lbs.) - M/T	4,2	259	-		
GVW (lbs.) - A/T		4,356			
GVW - Front (lbs.) - M/T	2,2	218	-		
GVW - Front (lbs.) - A/T	2,313				
GVW - Rear (lbs.) - M/T	2,052 -				
GVW - Rear (lbs.) - A/T	2,055				
CAPACITIES					
Oil (U.S. quarts)	4.3				
Engine Coolant (U.S. quarts) - MT/AT		6.9 / 7.2			
Fuel Tank (gallons)		16.4			

SPECIFICATIONS	Sport	Touring	Grand Touring	Grand Touring Reserve	Signature	
INTERIOR DIMENSIONS						
Headroom without Moonroof, front/rear (inches)	38.4 / 37.1	•	<u> </u>	-		
Headroom with Moonroof, front/rear (inches)	-		37.4	/ 37.1		
Hip Room, front/rear (inches)		•	53.5 / 53.5			
Shoulder Room, front/rear (inches)			55.9 / 55.1			
Leg Room, front/rear (inches)			42.2 / 38.7			
Rear Knee Clearance (inches)			3.4			
Passenger Volume (cubic feet)			99.7			
Cargo Volume (cubic feet)			14.7			
Total Volume			114.5			
EXTERIOR DIMENSIONS						
Wheelbase (inches)			111.4			
Track, front (inches)	62.4		62	2.8		
Track, rear (inches)	62.0		62	2.4		
Length (inches) (w/o license plate holder)			192.7			
Width (inches)			72.4			
Height (inches)			57.1			
Minimum Ground Clearance, Unladen (inches)			6.5			
Coefficient of Drag (Cd)			0.285			
WEIGHTS						
Weight Distribution, % front: rear	58 : 42	59 : 41		60 : 40		
Curb Weight (lbs) - M/T	3,326			-		
Curb Weight (lbs) - A/T	3,4	127		3,560		
GVW (lbs.) - M/T	4,358			-		
GVW (lbs.) - A/T	4,4	73		4,552		
GVW - Front (lbs.) - M/T	2,255			-		
GVW - Front (lbs.) - A/T	2,3	377		2,440		
GVW - Rear (lbs.) - M/T	2,114					
GVW - Rear (lbs.) - A/T	2,110 2,123					
CAPACITIES				,		
Oil (U.S. quarts)			4.3			
Engine Coolant (U.S. quarts) - MT/AT	6.8 / 7.2	7.2 8.3				
Fuel Tank (gallons)		16.4				
FUEL ECONOMY						
EPA Mileage, City/Highway/Combined (mpg) - M/T	24/33/27	-		-	·	
EPA Mileage, City/Highway/Combined (mpg) - A/T	26/3	5/29		23/31/26		



# ABOUT MAZDA NORTH AMERICAN OPERATIONS

Mazda North American Operations is headquartered in Irvine, California, and oversees the sales, marketing, parts and customer service support of Mazda vehicles in the United States and Mexico through nearly 600 dealers. Operations in Mexico are managed by Mazda Motor de Mexico in Mexico City. For more information on Mazda vehicles, including photography and B-roll, please visit the online Mazda media center at <a href="InsideMazda.MazdaUSA.com/Newsroom">InsideMazda.MazdaUSA.com/Newsroom</a>.

Follow MNAO's social media channels through Twitter and Instagram at @MazdaUSA and Facebook at Facebook.com/MazdaUSA

### Contact:

Jacob Brown, Mazda North American Operations, 949-727-6751 Tim Olson, Mazda North American Operations, 949-727-6651

