CHATHAM AREA TRANSIT (CAT)



SERVICE CHARACTERISTICS

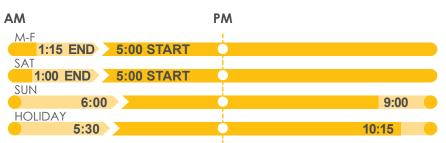
Service Area:	Savannah Urbanized Area
Service Area Size (sqmi):	328
Service Type:	2 Circulator Routes, 15 Fixed Routes, 1 Express Route, 1 Ferry, Paratransit

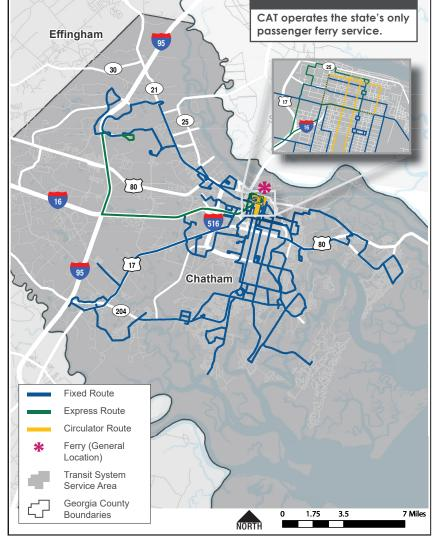
OPERATING TIME

Days Per Week

MON	TUE	WED	тни	FRI	SAT	SUN
-----	-----	-----	-----	-----	-----	-----

Service Hours

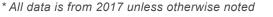




For More Information:



www.catchacat.org/maps-and-schedules/

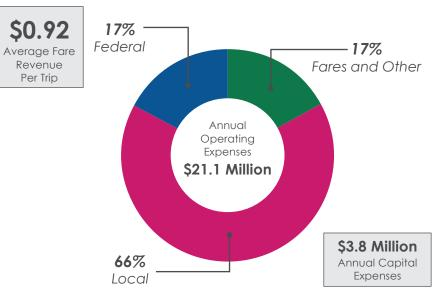




Service Area Population

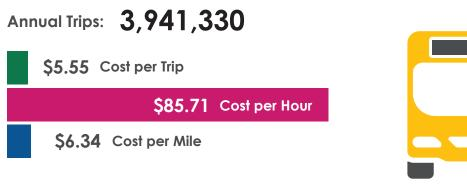
	Service Area	Statewide
Population:	237,736	10,201,653
Population Density (per sqmi):	724.80	171.7
Median Household Income:	\$51, 429	\$52,977
Median Age:	34.1	36.4
Minority:	48.3%	40.6%
Low Income:	1 7.9 %	16.9%
Zero Car Households:	8.5%	6.7%
Household Smartphone Access:	75.9%	72.6%

Funding



* Operating and capital expense totals reflect a three-year average from NTD data (2015-2017) and may include funding from FTA, USDOT, and other federal sources.







Revenue Vehicle Miles:	3,449,665
Peak Vehicle Count:	86
Trips Per Capita:	16.58
Revenue Hours	255,308
Hours Per Capita:	1.07
Standard Fare:	\$1.50

* All data is from 2017 unless otherwise noted



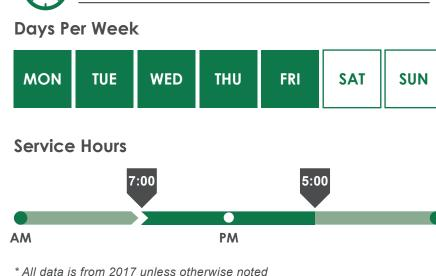
COASTAL REGIONAL COMMISSION (CRC)



SERVICE CHARACTERISTICS

Service Area:	Bryan, Bulloch, Camden, Chatham, Effingham, Glynn, Liberty, Long, McIntosh, and Screven Counties
Service Area Size (sqmi):	5,501
Service Type:	Demand Response
Advance Notice Needed:	1 business day

OPERATING TIME





For More Information:

(866) 543-6744

Ó

www.crc.ga.gov/departments/trans/trans.html#



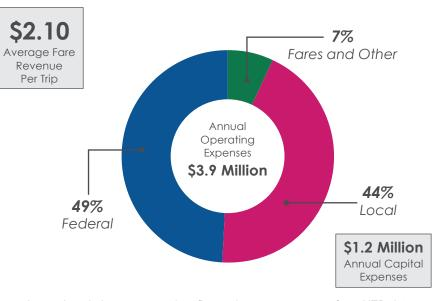
Service Area Population

	Service Area	Statewide
Population:	418,213	10,201,653
Population Density (per sqmi):	76.02	171.7
Median Household Income:	\$50,934	\$52,977
Median Age:	34.8	36.4
Minority:	38.8%	40.6%
Low Income:	17.8%	16.9%
Zero Car Households:	6.7%	6.7%
Household Smartphone Access:	74.6 %	72.6%

§ Funding

Georgia Department

of Transportation



* Operating and capital expense totals reflect a three-year average from NTD data (2015-2017) and may include funding from FTA, USDOT, and other federal sources.







Revenue Vehicle Miles:	1,836,533
Peak Vehicle Count:	54
Trips Per Capita:	0.31
Revenue Hours	110,848
Hours Per Capita:	0.27
Standard Fare:	\$3.00
Fare Type:	Destination Based

* All data is from 2017 unless otherwise noted