

## On The Road and P11D pricing

1.0 TSI 110PS Estate

107

CO2	VED Band	Insurance group (50)	Recommended Basic	VAT	RRP	Recommended OTR	BiK 2019/20	P11D value
110	F	1E	£9,537.50	£1,907.50	£11,445.00	£12,260.00	26%	£12,055.00
111	G	2E	£10,254.17	£2,050.83	£12,305.00	£13,140.00	26%	£12,915.00
106	F	8E	£10,879.17	£2,175.83	£13,055.00	£13,870.00	25%	£13,665.00
111	G	2E	£11,104.17	£2,220.83	£13,325.00	£14,160.00	26%	£13,935.00
105	F	8E	£11,729.17	£2,345.83	£14,075.00	£14,890.00	25%	£14,685.00
107	F	11E	£12,270.83	£2,454.17	£14,725.00	£15,540.00	25%	£15,335.00
CO2	VED Band	Insurance group (50)	Recommended Basic	VAT	RRP	Recommended OTR	BiK 2019/20	P11D value
111	G	3E	£11,329.17	£2,265.83	£13,595.00	£14,430.00	26%	£14,205.00
106	F	9E	£11,954.17	£2,390.83	£14,345.00	£15,160.00	25%	£14,955.00
107	F	12E	£12,495.83	£2,499.17	£14,995.00	£15,810.00	25%	£15,605.00
106	F	12E	£13,329.17	£2,665.83	£15,995.00	£16,810.00	25%	£16,605.00
111	G	3E	£12,300.00	£2,460.00	£14,760.00	£15,595.00	26%	£15,370.00
105	F	9E	£12,925.00	£2,585.00	£15,510.00	£16,325.00	25%	£16,120.00
107	F	12E	£13,466.67	£2,693.33	£16,160.00	£16,975.00	25%	£16,770.00
110	F	12E	£14,300.00	£2,860.00	£17,160.00	£17,975.00	26%	£17,770.00
110	l <u>.</u>			,	·			
CO2	VED Band	Insurance group (50)	Recommended Basic	VAT	RRP	Recommended OTR	BiK 2019/20	P11D value
		Insurance	Recommended	·				<b>P11D value</b> £15,135.00
CO2	VED Band	Insurance group (50)	Recommended Basic	VAT	RRP	OTR	2019/20	
CO <sub>2</sub>	<b>VED Band</b>	Insurance group (50)	Recommended Basic £12,104.17	<b>VAT</b> £2,420.83	RRP £14,525.00	<b>OTR</b> £15,360.00	2019/20	£15,135.00
co <sub>2</sub> 111 106	VED Band G	Insurance group (50) 3E 9E	Recommended Basic £12,104.17 £12,729.17	<b>VAT</b> £2,420.83 £2,545.83	£14,525.00 £15,275.00	£15,360.00 £16,090.00	2019/20 26% 25%	£15,135.00 £15,885.00
CO <sub>2</sub> 111 106	VED Band G F  VED Band G F	Insurance group (50) 3E 9E Insurance group (50)	Recommended Basic £12,104.17 £12,729.17	VAT £2,420.83 £2,545.83	RRP £14,525.00 £15,275.00	£15,360.00 £16,090.00	2019/20 26% 25% BiK 2019/20	£15,135.00 £15,885.00
CO <sub>2</sub> 111 106  CO <sub>2</sub> 111	VED Band G F VED Band G	Insurance group (50) 3E 9E Insurance group (50) 3E	Recommended Basic £12,104.17 £12,729.17  Recommended Basic £12,454.17	VAT     £2,420.83     £2,545.83  VAT     £2,490.83	RRP £14,525.00 £15,275.00 RRP £14,945.00	£15,360.00 £16,090.00 Recommended OTR £15,780.00	2019/20 26% 25% BiK 2019/20 26%	£15,135.00 £15,885.00 P11D value £15,555.00
CO <sub>2</sub> 111 106  CO <sub>2</sub> 111 106	VED Band G F  VED Band G F	Insurance group (50) 3E 9E  Insurance group (50) 3E 9E	Recommended Basic £12,104.17 £12,729.17  Recommended Basic £12,454.17 £13,079.17	VAT £2,420.83 £2,545.83  VAT £2,490.83 £2,615.83	RRP £14,525.00 £15,275.00  RRP £14,945.00 £15,695.00	£15,360.00 £16,090.00 Recommended OTR £15,780.00 £16,510.00	2019/20 26% 25% BiK 2019/20 26% 25%	£15,135.00 £15,885.00 P11D value £15,555.00 £16,305.00
CO <sub>2</sub> 111 106  CO <sub>2</sub> 111 106 107	VED Band G F  VED Band G F F	Insurance group (50) 3E 9E Insurance group (50) 3E 9E 12E	Recommended Basic £12,104.17 £12,729.17  Recommended Basic £12,454.17 £13,079.17 £13,620.83	VAT £2,420.83 £2,545.83  VAT £2,490.83 £2,615.83 £2,724.17	RRP £14,525.00 £15,275.00 RRP £14,945.00 £15,695.00 £16,345.00	E15,360.00 £16,090.00  Recommended OTR £15,780.00 £16,510.00 £17,160.00	2019/20 26% 25% BiK 2019/20 26% 25%	£15,135.00 £15,885.00 P11D value £15,555.00 £16,305.00
CO <sub>2</sub> 111 106  CO <sub>2</sub> 111 106 107	VED Band G F  VED Band G F  F  F	Insurance group (50) 3E 9E  Insurance group (50) 3E 9E 12E 12E	Recommended Basic £12,104.17 £12,729.17  Recommended Basic £12,454.17 £13,079.17 £13,620.83 £14,454.17	VAT £2,420.83 £2,545.83  VAT £2,490.83 £2,615.83 £2,724.17 £2,890.83	RRP £14,525.00 £15,275.00  RRP £14,945.00 £15,695.00 £16,345.00 £17,345.00	E15,360.00 £16,090.00  Recommended OTR £15,780.00 £16,510.00 £17,160.00 £18,160.00	2019/20 26% 25% BiK 2019/20 26% 25% 25%	£15,135.00 £15,885.00 P11D value £15,555.00 £16,305.00 £16,955.00
CO <sub>2</sub> 111 106  CO <sub>2</sub> 111 106 107 106 105	VED Band G F  VED Band G F F F F	Insurance group (50) 3E 9E Insurance group (50) 3E 9E 12E 12E 9E	Recommended Basic £12,104.17 £12,729.17  Recommended Basic £12,454.17 £13,079.17 £13,620.83 £14,454.17 £13,837.50	VAT	RRP £14,525.00 £15,275.00  RRP £14,945.00 £15,695.00 £16,345.00 £16,605.00	E15,360.00 £16,090.00  Recommended OTR £15,780.00 £16,510.00 £17,160.00 £18,160.00	2019/20 26% 25%  BiK 2019/20 26% 25% 25% 25%	£15,135.00 £15,885.00 P11D value £15,555.00 £16,305.00 £16,955.00 £17,955.00
CO <sub>2</sub> 111 106  CO <sub>2</sub> 111 106 107 106 105 107	VED Band G F  VED Band G F F F F F	Insurance group (50) 3E 9E  Insurance group (50) 3E 9E 12E 12E 9E 12E	Recommended Basic £12,104.17 £12,729.17  Recommended Basic £12,454.17 £13,079.17 £13,620.83 £14,454.17 £13,837.50 £14,379.17	VAT £2,420.83 £2,545.83  VAT £2,490.83 £2,615.83 £2,724.17 £2,890.83 £2,767.50 £2,875.83	RRP £14,525.00 £15,275.00  RRP £14,945.00 £15,695.00 £16,345.00 £16,605.00 £17,255.00	E15,360.00 £16,090.00  Recommended OTR £15,780.00 £16,510.00 £17,160.00 £17,420.00 £18,070.00	2019/20 26% 25% BiK 2019/20 26% 25% 25% 25% 25%	£15,135.00 £15,885.00 P11D value £15,555.00 £16,305.00 £16,955.00 £17,955.00 £17,215.00
CO <sub>2</sub> 111 106  CO <sub>2</sub> 111 106 107 106 105 107 110	VED Band G F  VED Band G F F F F F F	Insurance group (50) 3E 9E  Insurance group (50) 3E 9E 12E 12E 12E 12E 12E Insurance	Recommended Basic £12,104.17 £12,729.17  Recommended Basic £12,454.17 £13,079.17 £13,620.83 £14,454.17 £13,837.50 £14,379.17 £15,212.50	VAT £2,420.83 £2,545.83  VAT £2,490.83 £2,615.83 £2,724.17 £2,890.83 £2,767.50 £2,875.83 £3,042.50	RRP £14,525.00 £15,275.00  RRP £14,945.00 £15,695.00 £16,345.00 £16,605.00 £17,255.00	©TR  £15,360.00 £16,090.00  Recommended  ©TR  £15,780.00 £16,510.00 £17,160.00 £17,160.00 £17,420.00 £18,070.00 £19,070.00	2019/20 26% 25%  BiK 2019/20 26% 25% 25% 25% 25% 25% 26%	£15,135.00 £15,885.00 P11D value £15,555.00 £16,305.00 £17,955.00 £17,215.00 £17,865.00
CO <sub>2</sub> 111 106  CO <sub>2</sub> 111 106 107 106 107 110  CO <sub>2</sub>	VED Band G F VED Band G F F F F F VED Band	Insurance group (50) 3E 9E Insurance group (50) 3E 9E 12E 12E 12E 12E Insurance group (50)	Recommended Basic £12,104.17 £12,729.17  Recommended Basic £12,454.17 £13,079.17 £13,620.83 £14,454.17 £13,837.50 £14,379.17 £15,212.50  Recommended Basic	VAT £2,420.83 £2,545.83  VAT £2,490.83 £2,615.83 £2,724.17 £2,890.83 £2,767.50 £2,875.83 £3,042.50	RRP £14,525.00 £15,275.00  RRP £14,945.00 £15,695.00 £16,345.00 £16,605.00 £17,255.00 £18,255.00	### Fig. 2000 Fi	2019/20 26% 25%  BiK 2019/20 26% 25% 25% 25% 25% 26%  BiK 2019/20	£15,135.00 £15,885.00 P11D value £15,555.00 £16,305.00 £16,955.00 £17,215.00 £17,215.00 £18,865.00
CO <sub>2</sub> 111 106  CO <sub>2</sub> 111 106 107 106 105 107 110  CO <sub>2</sub> 1106	VED Band G F VED Band G F F F F VED Band F	Insurance group (50) 3E 9E Insurance group (50) 3E 9E 12E 12E 12E 12E 12E 12E 19E 19E 19E	Recommended Basic £12,104.17 £12,729.17  Recommended Basic £12,454.17 £13,079.17 £13,620.83 £14,454.17 £13,837.50 £14,379.17 £15,212.50  Recommended Basic £13,641.67	VAT £2,420.83 £2,545.83  VAT £2,490.83 £2,615.83 £2,724.17 £2,890.83 £2,767.50 £2,875.83 £3,042.50  VAT £2,728.33	RRP £14,525.00 £15,275.00  RRP £14,945.00 £15,695.00 £16,345.00 £16,605.00 £17,255.00 £18,255.00  RRP £16,370.00	©TR  £15,360.00 £16,090.00  Recommended  ©TR  £15,780.00 £16,510.00 £17,160.00 £18,160.00 £17,420.00 £18,070.00  Recommended  ©TR  £17,185.00	2019/20 26% 25%  BiK 2019/20 26% 25% 25% 25% 25% 26%  BiK 2019/20 25%	£15,135.00 £15,885.00  P11D value £15,555.00 £16,305.00 £16,955.00 £17,955.00 £17,215.00 £17,865.00 £18,865.00
	110 111 106 111 105 107  CO <sub>2</sub> 111 106 107 106 111 105	110 F 111 G 106 F 111 G 105 F 107 F  CO <sub>2</sub> VED Band 111 G 106 F 107 F 106 F 111 G 105 F	CO2         VED Band         group (50)           110         F         1E           111         G         2E           106         F         8E           111         G         2E           105         F         8E           107         F         11E           CO2         VED Band         Insurance group (50)           111         G         3E           106         F         9E           107         F         12E           111         G         3E           105         F         9E           107         F         12E	CO2         VED Band         group (50)         Basic           110         F         1E         £9,537.50           111         G         2E         £10,254.17           106         F         8E         £10,879.17           111         G         2E         £11,104.17           105         F         8E         £11,729.17           107         F         11E         £12,270.83           CO2         VED Band         Insurance group (50)         Recommended Basic           111         G         3E         £11,329.17           106         F         9E         £11,954.17           107         F         12E         £12,495.83           106         F         12E         £13,329.17           111         G         3E         £12,300.00           105         F         9E         £12,925.00           107         F         12E         £13,466.67	CO2         VED Band         group (50)         Basic         VAT           110         F         1E         £9,537.50         £1,907.50           111         G         2E         £10,254.17         £2,050.83           106         F         8E         £10,879.17         £2,175.83           111         G         2E         £11,104.17         £2,220.83           105         F         8E         £11,729.17         £2,345.83           107         F         11E         £12,270.83         £2,454.17           111         G         3E         £11,329.17         £2,265.83           106         F         9E         £11,954.17         £2,390.83           107         F         12E         £12,495.83         £2,499.17           106         F         12E         £13,329.17         £2,665.83           111         G         3E         £12,300.00         £2,460.00           105         F         9E         £12,925.00         £2,585.00           107         F         12E         £13,466.67         £2,693.33	CO2         VED Band         group (50)         Basic         VAT         RRP           110         F         1E         £9,537.50         £1,907.50         £11,445.00           111         G         2E         £10,254.17         £2,050.83         £12,305.00           106         F         8E         £10,879.17         £2,175.83         £13,055.00           111         G         2E         £11,104.17         £2,220.83         £13,325.00           105         F         8E         £11,729.17         £2,345.83         £14,075.00           107         F         11E         £12,270.83         £2,454.17         £14,725.00           CO2         VED Band         Insurance group (50)         Recommended Basic         VAT         RRP           111         G         3E         £11,329.17         £2,265.83         £13,595.00           106         F         9E         £11,954.17         £2,390.83         £14,345.00           107         F         12E         £12,495.83         £2,499.17         £14,995.00           106         F         12E         £13,329.17         £2,665.83         £15,995.00           111         G         3E	CO2         VED Band         group (50)         Basic         VAT         RRP         OTR           110         F         1E         £9,537.50         £1,907.50         £11,445.00         £12,260.00           111         G         2E         £10,254.17         £2,050.83         £12,305.00         £13,140.00           106         F         8E         £10,879.17         £2,175.83         £13,055.00         £13,870.00           111         G         2E         £11,104.17         £2,220.83         £13,325.00         £14,160.00           105         F         8E         £11,729.17         £2,345.83         £14,075.00         £14,890.00           107         F         11E         £12,270.83         £2,454.17         £14,725.00         £15,540.00           111         G         3E         £11,329.17         £2,265.83         £13,595.00         £14,430.00           106         F         9E         £11,954.17         £2,265.83         £13,595.00         £14,430.00           107         F         12E         £12,495.83         £2,499.17         £14,995.00         £15,810.00           106         F         12E         £13,329.17         £2,665.83         £15,995.00	CO2         VED Band         group (50)         Basic         VAT         RRP         OTR         2019/20           110         F         1E         £9,537.50         £1,907.50         £11,445.00         £12,260.00         26%           111         G         2E         £10,254.17         £2,050.83         £12,305.00         £13,140.00         26%           106         F         8E         £10,879.17         £2,175.83         £13,055.00         £13,870.00         25%           111         G         2E         £11,104.17         £2,220.83         £13,325.00         £14,160.00         26%           105         F         8E         £11,729.17         £2,345.83         £14,075.00         £14,890.00         25%           107         F         11E         £12,270.83         £2,454.17         £14,725.00         £15,540.00         25%           111         G         3E         £11,329.17         £2,265.83         £13,595.00         £14,430.00         26%           106         F         9E         £11,954.17         £2,390.83         £14,345.00         £15,160.00         25%           107         F         12E         £12,495.83         £2,499.17         £14,995.00

12E

£14,920.83

£2,984.17

£17,905.00

£18,720.00

£18,515.00

## On The Road and P11D pricing - continued

Company car tax is based on the vehicle's carbon dioxide emissions. The higher the emissions, the higher its tax liability. When a company car is made available for private use a 'Benefit in Kind' value is calculated for tax purposes. To help you calculate your tax liability, please see the table below.

## P11D (expenses and benefits)

The P11D value is calculated by taking the On The Road (OTR) price for the vehicle, less the Road Fund Licence (RFL) and First Registration Fee (FRF).

## **BiK (Benefit in Kind)**

The BiK percentage value is based on the CO<sub>2</sub> emissions of the vehicle for the current tax year 2019/2020.

BiK calculation example FABIA S Hatch 1.0 MPI 60PS		
P11D value		£12,055.00
Company car BiK tax based on CO <sub>2</sub> emission level		26%
Taxable BiK (for 2019/2020 tax year):	26% of £12,055.00	£3,134.30
Annual company car tax (2019/20)		
20% income tax	20% of £3,134.30	£626.86
40% income tax	40% of £3,134.30	£1,253.72
Monthly company car tax (2019/20)		
20% income tax	£626.86 divided by 12 months	£52.24
40% income tax	£1,253.72 divided by 12 months	£104.48

## Standard specification

S

### WHEELS

15" Costa steel wheels

#### EXTERIOR

Body coloured door mirrors and door handles

Electrically adjustable and heated door mirrors

LED daytime running lights

### **INTERIOR**

Three-spoke plastic steering wheel

Black 'Onyx' fabric upholstery

### SAFETY AND SECURITY

Front assist

Multifunction trip computer

ESC incl. ABS, MSR, ASR, EDS, HBA

ISOFIX child seat fittings on outer rear seats

Tyre pressure monitor

 $\label{lem:continuous} \mbox{Driver and front passenger airbag with front passenger airbag deactivation}$ 

Curtain and side airbags

Remote central locking

Front and rear passenger seatbelt warning light

Rear fog light

### **ENTERTAINMENT AND COMMUNICATION**

Radio Swing with 6.5" touch screen display, Bluetooth, SD card slot, USB port and four speakers.

### **COMFORT AND CONVENIENCE**

Height adjustable drivers seat

Luggage hooks in the boot

Front and rear interior lights

Vanity mirror in sun visors

Electric front windows

Height and reach adjustable steering wheel

Stop/start system

## SE (above S)

### **WHEELS**

15" Cygnus alloy wheels

#### **EXTERIOR**

Rear parking sensors

### INTERIOR

Black 'Oynx' grey with brush-effect dashboard

Leather multifunction steering wheel

### **SAFETY AND SECURITY**

Alarm with interior monitoring

Front fog lights

### **ENTERTAINMENT AND COMMUNICATION**

Radio Swing Plus with 6.5" touch screen display, Bluetooth, SD card slot, USB port and six speakers.

DAB digital radio

SmartLink+

### **COMFORT AND CONVENIENCE**

Manual air conditioning

Height adjustable driver and passenger seat

Leather handbrake and gearshift lever

Umbrella under front passenger seat

Speedlimiter

## SE L (above SE)

### **WHEELS**

16" Alore alloy wheels

## INTERIOR

'Satin black' cloth and Microsuedia upholstery

## ENTERTAINMENT AND COMMUNICATION

Amundsen touchscreen navigation system

## COMFORT AND CONVENIENCE

Climate control air conditioning

Front and rear floor mats

Front centre armrest

Light assistant (coming home, leaving home, daytime running lights)

Auto-dimming rear view mirror

Cruise control

Keyless start/stop

## Standard specification - continued

## Monte Carlo (above SE)

### **WHEELS**

16" Italia alloy wheels in black

### **EXTERIOR**

Monte Carlo logo and exterior styling including rear spoiler, rear diffuser, front grille and door mirrors in black

Privacy glass

Black roof (Hatch only)

LED rear lights

### INTERIOR

Monte Carlo styling with 'carbon' leather bolstered seats

Centre console in black

Door sill inserts with Monte Carlo logo (front only)

Front and rear floor mats

Sports leather multifunction steering wheel with red stitching

### **COMFORT AND CONVENIENCE**

Rear electric windows

Climate control air conditioning

# Colour Edition (above SE) Hatch only

### **WHEELS**

16" Vigo alloys in a choice of black, white or silver

### **EXTERIOR**

Coloured roof and door mirrors in a choice of black, white or silver (to match wheels)

### **COMFORT AND CONVENIENCE**

Cruise control

	w	S	SEL	Monte Carlo	Colour Edition	Basic exc VAT	RRP inc VAT
15" Matone alloy wheels with anti-theft wheel bolts.	0	-	-	-	-	£408.33	£490.00
	-	•	_	_	-	FOC	FOC
6" Alore alloy wheels with anti-theft wheel bolts.	-	0	•		-	£345.83	£415.00
7" Camelot alloy wheels with anti-theft wheel bolts.	-	0	-	-	-	£595.83	£715.00
	-		0		-	£304.17	£365.00
7" Savio alloy wheels with anti-theft wheel bolts.	-		0		-	£300.00	£360.00
7" Torino black alloy wheels with anti-theft wheel bolts.	-	-	-		-	£300.00	£360.00
6" Vigo black/white/silver alloy wheels with anti-theft wheel bolts.	_	0	-	-	•	£304.17	£365.00
PH	-		0		-	£179.17	£215.00
5" super optimised rolling resistance tyres.  Sports suspension.	0	<u> </u>	- 0	- 0	-	£54.17 £104.17	£65.00 £125.00
Femporary space saver steel spare wheel.* & ***		0	0	0	0	£91.67	£125.00
Femporary steel spare wheel.** & ***	0	0				£91.67	£110.00
Fowbar (removable). Please note in some instances it is not possible to etrospectively fit a tow bar if the car is not fitted with tow bar preparation at Factory. Please speak to your Retailer to confirm the exact towing eligibility.	0	0	0	-	0	£345.83	£415.00
HATCH ONLY							
18" Vega black polished alloy wheels with anti-theft wheel bolts. Only in combination with sports suspension)	-	-	-	0	-	£508.33	£610.00
EXTERIOR							
Trans for lights	0	_	•			C14E 00	C17F C1
Front fog lights.	0				0	£145.83 £204.17	£175.00 £245.00
Cornering front fog lights.	-	<u> </u>	0	0	-	£120.83	£245.00 £145.00
<b>Full LED headlights</b> with adaptive front light system and front cornering og lights.	-	0	0	0	0	£800.00	£960.00
.ED rear combination lamps.	0	0	0	•	0	£129.17	£155.00
Solid colour.	•	•	•	-	•	FOC	FOO
Special colours (Candy white and Corrida red).	0	0	0	•	•	£495.83	£595.00
Monte Carlo colours (Meteor grey and Laser white).	-		-	_ 0	-	£350.00	£420.00
exclusive colours.	0	0	0	0		£812.50	£975.00
	-		-		0	£316.67	£380.00
Metallic and pearl effect colours.	0	0	0	0	-	£495.83	£595.00
Metallic and pearl effect colours for Colour Edition only.			-		•	FOC	FO(
Colour Concept (coloured roof, coloured wing mirror housing, 16" Vigo alloy wheel with anti-theft wheel bolts) available in black, white or silver.		<u> </u>	0			£516.67 £391.67	£620.00
Privacy glass.		0	0		0	£183.33	£220.00
	-	U	O	_	U	£103.33	£220.00
ESTATE ONLY							
Black roof rails.	0	•	•	•	-	£170.83	£205.00
Silver roof rails.	-		0		-	£75.00	£90.00
INTERIOR							
Three spoke leather steering wheel.	0		-		-	£212.50	£255.00
Three spoke supersport multifunction steering wheel for radio and elephone and small leather pack (chrome, Piano black cover).	-	0	0	-	-	£129.17	£155.00
Cherry red centre console (Monte Carlo only).	-	_	-	0	-	£41.67	£50.00
Black seat upholstery and black centre console (Monte Carlo only).	-		-	0	-	£108.33	£130.00
Rear electric windows.	-	0	0	•	0	£137.50	£165.00
Decorative insert - satin black for brushed dashboard.	-	0	-	_	0	FOC	FOC
Decorative insert - piano black for beige interior.	-		0		-	£45.83	£55.00
Decorative insert - brushed beige for black or beige interior.	-		0		-	£41.67	£50.00
Front centre armrest.	0		•		0	£83.33	£100.00
Front centre armrest for Monte Carlo.	-		-	0	-	£125.00	£150.00
Front centre armrest with USB ports.	-		-	0	-	£166.67	£200.00
Simply Clever package - Net program and storage compartment in boot, nolder for multimedia devices and waste bin in door panel.  Simply Clever package (Smoker's pack) - Net program and storage	0	0	0	0	0	£104.17	£125.00
compartment in boot, cigarette lighter, ashtray and waste bin in door panel.	0	0	0	0	0	£112.50	£135.00
Winter package. Separately controlled heated seats with heated washer nozzles.	0	0	0	0	0	£208.33	£250.00
Panoramic sunroof.	-	0	0	0	-	£520.83	£625.00
	0	0		•	0	£45.83	£55.0

INTERIOR -							
continued				a c	j 6	o \ ∀	ΑΤ
	v	SE	SEL	Monte Carlo	Colour Edition	<b>Basic</b> exc VAT	<b>RRP</b> inc VAT
· · · · · · · · · · · · · · · · · · ·	U)	U)	U)	20	ОШ	ш Ф	Œ.≦
ESTATE ONLY							
Panoramic sunroof with black roof rails.	-	0	0	0	-	£550.00	£660.00
Panoramic sunroof with silver roof rails.	-	0	0	_	-	£591.67	£710.00
Variable boot floor.	0	0	0	0	-	£95.83	£115.00
SAFETY AND SECURITY							
Third rear headrest.	0	O	0	O	0	£45.83	£55.00
Hill hold control.**	0		0		0	£54.17	£65.00
ENTERTAINMENT AND COMMUNICATION							
Amundsen touchscreen navigation system.	-		•		0	£641.67	£770.00
Amundsen touchscreen navigation system (for panoramic roof).	-	0	-	0	-	£641.67	£770.00
Voice control only in combination with Amundsen sat nav.	-		-		0	£29.17	£35.00
Voice control.  Care connect three years includes Emergency call.	-	0	0			£29.17 £333.33	£35.00 £400.00
Infotainment Online one year - only in combination with Amundsen sat				-			
nav.	-	0	•	0	0	FOC	FOC
Care Connect three years and Infotainment Online one year - includes	_	0	_	0	0	£333.33	£400.00
Emergency call - only in combination with Amundsen sat nav.							2400.00
DRIVER ASSISTANCE							
Driver fatigue assistant.	-	O	0	O	0	£45.83	£55.00
Acoustic rear parking sensors.	0	_	•	•	•	£245.83	£295.00
Acoustic front and rear parking sensors.	0	-	-	-	-	£379.17	£455.00
A	-	0	0	0	0	£245.83	£295.00
Adaptive Cruise Control (only available on 1.0 TSI engines).	-	<u> </u>	- 0	<u> </u>	<u> </u>	£316.67	£380.00 £235.00
Cruise control.	0					£195.83 £154.17	£235.00 £185.00
Cruise control and speedlimiter.	-	0	•	0	•	£154.17	£185.00
<b>Light assistant -</b> automatic light switching, coming and leaving home.	-	0	•	0	-	£66.67	£80.00
Light and rain assistant with auto-dimming rear view mirror and rain	-	0	-	0	0	£170.83	£205.00
sensor (includes coming, leaving home and tunnel light).	-		0		-	£108.33	£130.00
Blind spot detection with rear traffic alert audio signal.	-	O	0	0	0	£329.17	£395.00
Rear view camera with washer nozzle.	-		0		0	£220.83	£265.00
COMFORT AND CONVENIENCE							
Manual air conditioning.	0	•	-		•	£641.67	£770.00
Climate control air conditioning.	-	0	•	•	0	£254.17	£305.00
Keyless start/stop - Allows the car to be started with a button as long as	-	0	•	0	0	£137.50	£165.00
the sensor detects the key is with the driver. <b>Keyless entry and start/stop</b> - Allows the car to be locked, unlocked and							
started with a button as long as the sensor detects the key is with the driver.	-	<u> </u>	-	0	<u> </u>	£270.83 £137.50	£325.00 £165.00
Height adjustable passenger seat.	0	<u> </u>	<u> </u>	•	•	£66.67	£80.00
Heated washer nozzles in front.	0	0	0	0	0	£33.33	£40.00
ESTATE ONLY							
Partition net screen.	0	0	0	0	_	£95.83	£115.00
							2113.00
CERVICE AND WARRANTS							
SERVICE AND WARRANTY							
Establishment statistics 20,000 iii	_	^	_	_	_	6450.00	C40C 02
Extended warranty total four years or 80,000 miles.	0	0	0	0	0	£150.00	£180.00
Extended warranty total five years or 100,000 miles.  Service Plan your first two services.	0	0	0	0	0	£270.00 £285.00	£324.00 £342.00
							23-2.00

<sup>\*</sup> Spare wheels are restricted to 50mph.

<sup>\*\*</sup> Standard on 110PS models.

<sup>\*\*\*</sup> Not available in combination with panoramic roof and tow bar.

<sup>\*\*\*\*</sup> Standard on DSG models.

## **Technical Specification**

	Hatch		Estate			
FABIA S	1.0 MPI 60 PS	1.0 MPI 75 PS	1.0 TSI 95 PS	1.0 MPI 75 PS	1.0 TSI 95 PS	1.0 TSI 110 PS
EMISSIONS						
NEDC equivalent CO <sub>2</sub> combined - g/km	110	111	106	111	105	107
Standard Euro emissions	EU6d Temp	EU6d Temp				
ENGINE AND DRIVETRAIN			·			
Cubic capacity	999	999	999	999	999	999
Cylinders	3	3	3	3	3	3
Cylinders - bore - mm	74.5	74.5	74.5	74.5	74.5	74.5
Cylinders - stroke - mm	76.4	76.4	76.4	76.4	76.4	76.4
Number of gears	5	5	5	5	5	6
Number of valves	12	12	12	12	12	12
Transmission type	Manual	Manual	Manual	Manual	Manual	Manual
PERFORMANCE						
0 to 62 mph - secs	16.6	14.9	10.8	15.2	10.9	9.7
Engine power - PS	60	75 55	95 70	75	95 70	110
Engine power - kW	6,000			55		81 5,000,5,500
Engine power - RPM Engine torque - Nm	95	6,200 95	5,000 - 5,500 160	6,200 95	5,000-5,500 160	5,000-5,500
Engine torque - lbs/ft	70	70	118	70	118	148
Engine torque - RPM	3,000 - 4,300	3,000-4,300	1,800-3,500	3,000-4,300	1,800-3,500	2,000-3,500
Max speed - MPH (km/h)	98 (157)	104 (168)	114 (184)	105 (169)	115 (185)	122 (196)
FUEL CONSUMPTION						
WLTP - Combined - mpg (I/100km)	50.4 (5.6) - 45.6 (6.2)	49.6 (5.7) - 45.6 (6.2)	51.4 (5.5) - 47.1 (6.0)	49.6 (5.7) - 45.6 (6.2)	51.4 (5.5) - 47.1 (6.0)	51.4 (5.5) - 45.6 (6.2)
TYRES						
Wheel type	Steel	Steel	Steel	Steel	Steel	Steel
Space saver spare	No	No	No	No	No	No
Tyre size front	185/60 R15	185/60 R15				
Tyre size rear	185/60 R15	185/60 R15				
Wheel style	6 spoke	6 spoke				
VEHICLE DIMENSIONS						
Height - mm	1,467	1,467	1,467	1,467	1,467	1,467
Height (inc. roof rails) - mm	N/A	N/A	N/A	4.262	4.202	4.202
Length - mm Wheelbase - mm	3,997 2,470	3,997 2,470	3,997 2,470	4,262 2,470	4,262 2,470	4,262 2,470
Width - mm	1,732	1,732	1,732	1,732	1,732	1,732
Width (inc. mirrors) - mm	1,958	1,958	1,958	1,958	1,958	1,958
CAPACITY		1,000		,,000	,,,,,,,,,,,,,,,,,,,,,,,,,,,,,,,,,,,,,,,	1,000
No. of seats	5	5	5	5	5	5
Luggage capacity (seats down / seats removed) - litres	1,150	1,150	1,150	1,395	1,395	1,395
Luggage capacity (seats up) -	330	330	330	530	530	530
Fuel tank capacity - litres	45	45	45	45	45	45
Turning circle - kerb to kerb	9.8	9.8	9.8	9.8	9.8	9.8
WEIGHT						
Gross vehicle weight - kg	1,541	1,541	1,576	1,561	1,596	1,607
Minimum kerbweight (without driver) - kg	1,011 - 1,116	1,011 - 1,116	1,046 - 1,151	1,031 - 1,136	1,066 - 1,171	1,077 - 1,182
Max. roof load - kg	75	75	75	75	75	75
	800/1,000	800/1,000	1,000/1,000	800/1,000	1000/1,000	1,100/1,100
Max. towing weight - braked 12% / 8% gradient - kg**	000/ 1,000					
braked 12% / 8% gradient - kg**  Max. towing weight - unbraked - kg**	540	540	560	550	570	570

		На	Hatch			
FABIA SE	1.0 MPI 75 PS	1.0 TSI 95 PS	1.0 TSI 110 PS	1.0 TSI 110 PS DSG		
EMISSIONS						
NEDC equivalent CO <sub>2</sub> combined - g/km	111	106	107	106		
Standard Euro emissions	EU6d Temp	EU6d Temp	EU6d Temp	EU6d Temp		
ENGINE AND DRIVETRAIN						
Cubic capacity	999	999	999	999		
Cylinders	3	3	3	3		
Cylinders - bore - mm	74.5	74.5	74.5	74.5		
Cylinders - stroke - mm	76.4	76.4	76.4	76.4		
Number of gears	5	5	6	7		
Number of valves	12	12	12	12		
Transmission type	Manual	Manual	Manual	Automatic		
PERFORMANCE						
0 to 62 mph - secs	14.9	10.8	9.6	10.1		
Engine power - PS	75	95	110	110		
Engine power - kW	55	70	81	81		
Engine power - RPM	6,200	5,000-5,500	5,000-5,500	5,000-5,500		
Engine torque - Nm	95	160	200	200		
Engine torque - lbs/ft	70	118	148	148		
Engine torque - RPM	3,000-4,300	1,800-3,500	2,000-3,000	2,000-3,500		
Max speed - MPH (km/h)	104 (168)	114 (184)	121 (195)	120 (194)		
FUEL CONSUMPTION	10.6 (5.7) 15.6 (6.3)		E4.4 (E.E.) 4E.C.(C.O.)	470 (50) 40 5 (65)		
WLTP - Combined - mpg (I/100km)	49.6 (5.7) - 45.6 (6.2)	51.4 (5.5) - 47.1 (6.0)	51.4 (5.5) - 45.6 (6.2)	47.9 (5.9) - 43.5 (6.5)		
TYRES						
Wheel type	Alloy	Alloy	Alloy	Alloy		
Space saver spare	No	No	No	No		
Tyre size front	185/60 R15	185/60 R15	185/60 R15	185/60 R15		
Tyre size rear Wheel style	185/60 R15	185/60 R15	185/60 R15	185/60 R15		
white style	5 spoke	5 spoke	5 spoke	5 spoke		
VEHICLE DIMENSIONS	1 407	1.467	1 467	1.467		
Height - mm	1,467	1,467	1,467	1,467		
Height (inc. roof rails) - mm	N/A	N/A	N/A	N/A		
Length - mm	3,997	3,997	3,997	3,997		
Wheelbase - mm	2,470	2,470	2,470	2,470		
Width - mm Width (inc. mirrors) - mm	1,732 1,958	1,732 1,958	1,732 1,958	1,732 1,958		
CAPACITY	1,550	1,550	1,550	1,550		
No. of seats	5	5	5	5		
Luggage capacity (seats down /	1,150	1,150	1,150	1,150		
seats removed) - litres  Luggage capacity (seats up) -	330	330	330	330		
Fuel tank canacity - litres						
Fuel tank capacity - litres  Turning circle - kerb to kerb	9.8	9.8	45 9.8	9.8		
WEIGHT				-		
	15/1	1576	1597	1620		
Gross vehicle weight - kg	1,541	1,576	1,587	1,620		
Minimum kerbweight (without driver) - kg	1,011 - 1,116	1,046 - 1,151	1,057 - 1,162	1,090 - 1,195		
Max. roof load - kg	75	75	75	75		
Max. towing weight - braked 12% / 8% gradient - kg**	800/1,000	1,000/1,000	1,100/1,100	1,100/1,100		
Max. towing weight - unbraked - kg**	540	560	560	580		
Nose weight - kg**	50	50	50	50		
11030 Weight - Ng	30		50	30		

	Estate				
FABIA SE	1.0 MPI 75 PS	1.0 TSI 95 PS	1.0 TSI 110 PS	1.0 TSI 110 PS DSG	
EMISSIONS					
NEDC equivalent CO <sub>2</sub> combined - g/km	111	105	107	110	
Standard Euro emissions	EU6d Temp	EU6d Temp	EU6d Temp	EU6d Temp	
ENGINE AND DRIVETRAIN					
Cubic capacity	999	999	999	999	
Cylinders	3	3	3	3	
Cylinders - bore - mm	74.5	74.5	74.5	74.5	
Cylinders - stroke - mm	76.4	76.4	76.4	76.4	
Number of gears	5	5	6	7	
Number of valves	12	12	12	12	
Transmission type	Manual	Manual	Manual	Automatic	
PERFORMANCE					
0 to 62 mph - secs	15.2	10.9	9.7	10.2	
Engine power - PS	75	95	110	110	
Engine power - kW	55	70	81	81	
Engine power - RPM	6,200	5,000-5,500	5,000-5,500	5,000-5,500	
Engine torque - Nm	95	160	200	200	
Engine torque - lbs/ft	70	118	148	148	
Engine torque - RPM	3,000-4,300	1,500-3,500	2,000-3,500	2,000-3,500	
Max speed - MPH (km/h)	105 (169)	115 (185)	122 (196)	121 (195)	
FUEL CONSUMPTION					
WLTP - Combined - mpg (I/100km)	49.6 (5.7) - 43.5 (6.5)	51.4 (5.5) - 47.1 (6.0)	50.4 (5.6) - 45.6 (6.2)	47.9 (5.9) - 43.5 (6.5)	
TYRES					
Wheel type	Alloy	Alloy	Alloy	Alloy	
Space saver spare	No	No	No	No	
Tyre size front	185/60 R15	185/60 R15	185/60 R15	185/60 R15	
Tyre size rear	185/60 R15	185/60 R15	185/60 R15	185/60 R15	
Wheel style	5 spoke	5 spoke	5 spoke	5 spoke	
VEHICLE DIMENSIONS					
Height - mm	1,467	1,467	1,467	1,467	
Height (inc. roof rails) - mm	1,488	1,488	1,488	1,488	
Length - mm	4,262	4,262	4,262	4,262	
Wheelbase - mm	2,470	2,470	2,470	2,470	
Width - mm	1,732	1,732	1,732	1,732	
Width (inc. mirrors) - mm	1,958	1,958	1,958	1,958	
CAPACITY					
No. of seats	5	5	5	5	
Luggage capacity (seats down / seats removed) - litres	1,395	1,395	1,395	1,395	
Luggage capacity (seats up) -	530	530	530	530	
Fuel tank capacity - litres	45	45	45	45	
Turning circle - kerb to kerb	9.8	9.8	9.8	9.8	
WEIGHT					
Gross vehicle weight - kg	1,561	1,596	1,607	1,640	
Minimum kerbweight (without driver) - kg	1,031 - 1,136	1,066 - 1,171	1,077 - 1,182	1,110 - 1,215	
Max. roof load - kg	75	75	75	75	
Max. towing weight -		-			
braked 12% / 8% gradient - kg**	800/1,000	1,000/1,000	1,100/1,100	1,100/1,100	
Max. towing weight - unbraked - kg**	550	570	570	590	
ulibrakeu - kg					

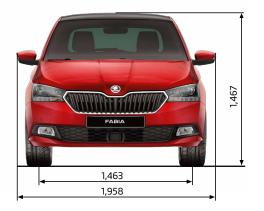
	Hatch				
FABIA SE L	1.0 MPI 75 PS	1.0 TSI 95 PS	1.0 TSI 110 PS	1.0 TSI 110 PS DSG	
EMISSIONS					
NEDC equivalent CO <sub>2</sub> combined - g/km	111	106	107	106	
Standard Euro emissions	EU6d Temp	EU6d Temp	EU6d Temp	EU6d Temp	
ENGINE AND DRIVETRAIN					
Cubic capacity	999	999	999	999	
Cylinders	3	3	3	3	
Cylinders - bore - mm	74.5	74.5	74.5	74.5	
Cylinders - stroke - mm	76.4	76.4	76.4	76.4	
Number of gears	5	5	6	7	
Number of valves	12	12	12	12	
Transmission type	Manual	Manual	Manual	Automatic	
PERFORMANCE					
0 to 62 mph - secs	14.9	10.8	9.6	10.1	
Engine power - PS	75	95	110	110	
Engine power - kW	55	70	81	81	
Engine power - RPM	6,200	5,000-5,500	5,000-5,500	5,000-5,500	
Engine torque - Nm	95	160	200	200	
Engine torque - lbs/ft	70 3,000-4,300	118 1,800-3,500	148 2,000-3,500	148 2,000-3,500	
Engine torque - RPM  May speed - MPH (km/h)				120 (194)	
Max speed - MPH (km/h)	104 (168)	114 (184)	121 (195)	120 (194)	
FUEL CONSUMPTION					
WLTP - Combined - mpg (I/100km)	48.7 (5.8) - 45.6 (6.2)	50.4 (5.6) - 47.1 (6.0)	50.4 (5.6) - 45.6 (6.2)	47.9 (5.9) - 43.5 (6.5)	
TYRES					
Wheel type	Alloy	Alloy	Alloy	Alloy	
Space saver spare	No	No	No	No	
Tyre size front	215/45 R16	215/45 R16	215/45 R16	215/45 R16	
Tyre size rear	215/45 R16	215/45 R16	215/45 R16	215/45 R16	
Wheel style	5 spoke	5 spoke	5 spoke	5 spoke	
VEHICLE DIMENSIONS					
Height - mm	1,467	1,467	1,467	1,467	
Height (inc. roof rails) - mm	N/A	N/A	N/A	N/A	
Length - mm	3,997	3,997	3,997	3,997	
Wheelbase - mm	2,470	2,470	2,470	2,470	
Width - mm	1,732	1,732	1,732	1,732	
Width (inc. mirrors) - mm	1,958	1,958	1,958	1,958	
CAPACITY		<u> </u>			
No. of seats	5	5	5	5	
Luggage capacity (seats down / seats removed) - litres	1,150	1,150	1,150	1,150	
Luggage capacity (seats up) - litres	330	330	330	330	
Fuel tank capacity - litres	45	45	45	45	
Turning circle - kerb to kerb	9.8	9.8	9.8	9.8	
WEIGHT					
Gross vehicle weight - kg	1,541	1,576	1,587	1,620	
Minimum kerbweight	1,011 - 11,116	1,046 - 11,151	1,057 - 11,162	1,090 - 1,195	
(without driver) - kg	75	75	75	75	
Max. roof load - kg  Max. towing weight -		· ·			
braked 12% / 8% gradient - kg**	800/1,000	1,000/1,000	1,100/1,100	1,100/1,100	
Max. towing weight - unbraked - kg**	540	560	560	580	
Nose weight - kg**	50	50	50	50	

	_	Estate	
FABIA SE L			1.0 TSI
	1.0 TSI 95 PS	1.0 TSI 110 PS	110 PS DSG
EMISSIONS			
NEDC equivalent CO <sub>2</sub>	105	107	110
combined - g/km Standard Euro emissions	EU6d Temp	EU6d Temp	EU6d Temp
ENGINE AND DRIVETRAIN	·		·
Cubic capacity	999	999	999
Cylinders	3	3	3
Cylinders - bore - mm	74.5	74.5	74.5
Cylinders - stroke - mm	76.4	76.4	76.4
Number of gears	5	6	7
Number of valves	12	12	12
Transmission type	Manual	Manual	Automatic
PERFORMANCE			
0 to 62 mph - secs	10.9	9.7	10.2
Engine power - PS	95	110	110
Engine power - kW	70	81	81
Engine power - RPM	5,000-5,500	5,000-5,500	5,000-5,500
Engine torque - Nm	160	200	200
Engine torque - lbs/ft	118	148	148
Engine torque - RPM	1,800-3,500	2,000-3,500	2,000-3,500
Max speed - MPH (km/h)	115 (185)	122 (196)	121 (195)
FUEL CONSUMPTION			
WLTP - Combined - mpg (I/100km)	50.4 (5.6) - 47.1 (6.0)	49.6 (5.7) - 45.6 (6.2)	47.1 (6.0) - 43.5 (6.5)
TYRES			
Wheel type	Alloy	Alloy	Alloy
Space saver spare	No	No	No
Tyre size front	215/45 R16	215/45 R16	215/45 R16
Tyre size rear	215/45 R16	215/45 R16	215/45 R16
Wheel style	5 spoke	5 spoke	5 spoke
VEHICLE DIMENSIONS			
Height - mm	1,467	1,467	1,467
Height (inc. roof rails) - mm	1,488	1,488	1,488
Length - mm	4,262	4,262	4,262
Wheelbase - mm	2,470	2,470	2,470
Width - mm	1,732	1,732	1,732
Width (inc. mirrors) - mm	1,958	1,958	1,958
CAPACITY			
No. of seats	5	5	5
Luggage capacity (seats down / seats removed) - litres	1,395	1,395	1,395
<b>Luggage capacity</b> (seats up) - litres	530	530	530
Fuel tank capacity - litres	45	45	45
Turning circle - kerb to kerb	9.8	9.8	9.8
WEIGHT			
Gross vehicle weight - kg	1,596	1,607	1,640
Minimum kerbweight (without driver) - kg	1,066 - 1,171	1,077 - 1,182	1,110 - 1,215
Max. roof load - kg	75	75	75
Max. towing weight -			
braked 12% / 8% gradient - kg**	1,000/1,000	1,100/1,100	1,100/1,100
Max. towing weight - unbraked - kg**	570	570	590
Nose weight - kg**	50	50	50

		Hatch		Es	tate
FABIA MONTE CARLO	1.0 TSI 95 PS	1.0 TSI 110 PS	1.0 TSI 110 PS DSG	1.0 TSI 95 PS	1.0 TSI 110 PS
EMISSIONS					
NEDC equivalent CO <sub>2</sub> combined - g/km	106	107	106	105	107
Standard Euro emissions	EU6d Temp	EU6d Temp	EU6d Temp	EU6d Temp	EU6d Temp
ENGINE AND DRIVETRAIN					
Cubic capacity	999	999	999	999	999
Cylinders	3	3	3	3	3
Cylinders - bore - mm	74.5	74.5	74.5	74.5	74.5
Cylinders - stroke - mm  Number of gears	76.4 5	76.4 6	76.4	76.4 5	76.4 6
Number of yalves	12	12	12	12	12
Transmission type	Manual	Manual	Automatic	Manual	Manual
PERFORMANCE	10.0	0.6	101	10.0	0.7
0 to 62 mph - secs Engine power - PS	95	9.6	10.1	10.9 95	9.7
Engine power - kW	70	81	81	70	81
Engine power - RPM	5,000-5,500	5,000-5,500	5,000-5,500	5,000-5,500	5,000-5,500
Engine torque - Nm	160	200	200	160	200
Engine torque - lbs/ft	118	148	148	118	148
Engine torque - RPM	1,800-3,500	2,000-3,500	2,000-3,500	1,800-3,500	2,000-3,500
Max speed - MPH (km/h)	114 (184)	121 (195)	120 (194)	115 (185)	122 (196)
FUEL CONSUMPTION					
WLTP - Combined - mpg (I/100km)	50.4 (5.6) - 47.1 (6.0)	49.6 (5.7) - 45.6 (6.2)	47.1 (6.0) - 43.5 (6.5)	50.4 (5.6) - 47.1 (6.0)	49.6 (5.7) - 45.6 (6.2)
TYRES					
Wheel type	Alloy	Alloy	Alloy	Alloy	Alloy
Space saver spare	No	No	No	No	No
Tyre size front	215/45 R16	215/45 R16	215/45 R16	215/45 R16	215/45 R16
Tyre size rear	215/45 R16	215/45 R16	215/45 R16	215/45 R16	215/45 R16
Wheel style	10 spoke	10 spoke	10 spoke	10	10
VEHICLE DIMENSIONS	1.450	1.452	1.450	1.452	1.450
Height - mm Height (inc. roof rails) - mm	1,452 N/A	1,452 N/A	1,452 N/A	1,452 1,473	1,452 1,473
Length - mm	4,009	4,009	4,009	4,271	4,271
Wheelbase - mm	2,470	2,470	2,470	2,470	2,470
Width - mm	1,732	1,732	1,732	1,732	1,732
Width (inc. mirrors) - mm	1,958	1,958	1,958	1,958	1,958
CAPACITY					
No. of seats	5	5	5	5	5
Luggage capacity (seats down / seats removed) - litres	1,150	1,150	1,150	1,395	1,395
Luggage capacity (seats up) - litres	330	330	330	530	530
Fuel tank capacity - litres	45	45	45	45	45
Turning circle - kerb to kerb	9.8	9.8	9.8	9.8	9.8
WEIGHT					
Gross vehicle weight - kg	1,576	1,587	1,620	1,596	1,607
Minimum kerbweight (without driver) - kg	1,046 - 1,151	1,057 - 1,162	1,090 - 1,195	1,066 - 1,171	1,077 - 1,182
Max. roof load - kg	75	75	75	75	75
Max. towing weight - braked 12% / 8% gradient - kg**	1,000/1,000	1,100/1,100	1,100/1,100	1,000/1,000	1,100/1,100
Max. towing weight - unbraked - kg**	560	560	580	570	570
Nose weight - kg**	50	50	50	50	50

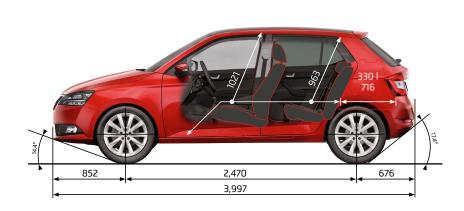
FABIA		Hat	tch
NEDC equivalent CO2 combined - g/km   EU6d Temp   EU			
combined - g/km         III         IUG           ENGINE AND DRIVETRAIN         EU6d Temp         EU6d Temp           Cubic capacity         999         999           Cylinders         3         3           Cylinders - bore - mm         74.5         74.5           Cylinders - stroke - mm         76.4         76.4           Number of gears         5         5           Number of valves         12         12           Transmission type         Manual         Manual           PERFORMANCE         U         10.8           O to 62 mph - secs         14.9         10.8           Engine power - PS         75         95           Engine power - RPM         6,200         5,000-5,500           Engine borque - Nm         95         160           Engine torque - Nm         95         160           Engine torque - RPM         3,000-4,300         1,800-3,500           Max speed - MPH (km/h)         104 (168)         114 (184)           FUEL CONSUMPTION         487 (5.8) - 45.6 (6.2)         51.4 (5.5) - 47.1 (6.0)           TYRES         Wheel type         Alloy         Alloy           Space saver spare         No         No         No <td>EMISSIONS</td> <td></td> <td></td>	EMISSIONS		
Standard Euro emissions         EU6d Temp         EU6d Temp           ENGINE AND DRIVETRAIN         999         999           Cubic capacity         999         999           Cylinders         3         3           Cylinders - bore - mm         74.5         74.5           Cylinders - stroke - mm         76.4         76.4           Number of gears         5         5           Number of valves         12         12           Transmission type         Manual         Manual           PERFORMANCE         Manual         Manual           PERFORMANCE         10.8         75           O to 62 mph - secs         14.9         10.8           Engine power - PS         75         95           Engine power - RPM         6,200         5,000-5,500           Engine torque - Ibs/ft         70         118           Engine torque - RPM         3,000-4,300         1800-3,500           Max speed - MPH (km/h)         104 (168)         114 (184)           FUEL CONSUMPTION         487 (5.8) - 45.6 (6.2)         51.4 (5.5) - 47.1 (6.0)           TYRES         Wheel type         Alloy         Alloy         Alloy           Space saver spare         No         N	NEDC equivalent CO <sub>2</sub>	111	106
Cubic capacity			
Cubic capacity         999         999           Cylinders         3         3           Cylinders - bore - mm         74.5         74.5           Cylinders - stroke - mm         76.4         76.4           Number of gears         5         5           Number of valves         12         12           Transmission type         Manual         Manual           PERFORMANCE         Manual         Manual           PERFORMANCE         10.8         10.8           O to 62 mph - secs         14.9         10.8           Engine power - PS         75         95           Engine power - RPM         6,200         5,000-5,500           Engine torque - Nm         95         160           Engine torque - RPM         3,000-4,300         1,800-3,500           Max speed - MPH (km/h)         104 (168)         114 (184)           VELIC CONSUMPTION         48.7 (5.8) - 45.6 (6.2)         51.4 (5.5) - 471 (6.0)           TYRES         Alloy         Alloy         Alloy           Wheel type         Alloy         No         No           Space saver spare         No         No         No           Tyre size front         215/45 R16         215/45 R16 <td>Standard Euro emissions</td> <td>EU6d Iemp</td> <td>EU6d Temp</td>	Standard Euro emissions	EU6d Iemp	EU6d Temp
Cylinders - bore - mm         74.5         74.5           Cylinders - bore - mm         76.4         76.4           Number of gears         5         5           Number of valves         12         12           PERFORMANCE         I4.9         10.8           O to 62 mph - secs         14.9         10.8           Engine power - PS         75         95           Engine power - RPM         6,200         5,000-5,500           Engine torque - Nm         95         160           Engine torque - Ibs/ft         70         118           Engine torque - RPM         3,000-4,300         1,800-3,500           Max speed - MPH (km/h)         104 (168)         114 (184)           FUEL CONSUMPTION         48.7 (5.8) - 45.6 (62)         51.4 (5.5) - 47.1 (6.0)           TYRES         Wheel type         Alloy         Alloy           Space saver spare         No         No           Wheel type         Alloy         Alloy           Space saver spare         No         No           VEHICLE DIMENSIONS         Tyre size front         215/45 R16         215/45 R16           Tyre size rear         1,467         1,467           Wheight - mm         1,732	ENGINE AND DRIVETRAIN		
Cylinders - bore - mm         74.5         74.5           Cylinders - stroke - mm         76.4         76.4           Number of gears         5         5           Number of valves         12         12           Transmission type         Manual         Manual           PERFORMANCE           Ot o 62 mph - secs         14.9         10.8           Engine power - PS         75         95           Engine power - RPM         6,200         5,000-5,500           Engine torque - Nm         95         160           Engine torque - RPM         3,000-4,300         1,800-3,500           Max speed - MPH (km/h)         104 (168)         114 (184)           FUEL CONSUMPTION           WLTP - Combined - mpg (l/100km)         48.7 (5.8) - 45.6 (6.2)         51.4 (5.5) - 47.1 (6.0)           TYRES           Wheel type         Alloy         Alloy           Alloy         Alloy         No           Tyre size front         215/45 R16         215/45 R16           Tyre size rear         No         No           Wheel type         5 spoke         5 spoke           VEHICLE DIMENSIONS           Height - mm         1,467	Cubic capacity	999	-
Cylinders - stroke - mm         76.4         76.4           Number of gears         5         5           Number of valves         12         12           Transmission type         Manual         Manual           PERFORMANCE           O to 62 mph - secs         14.9         10.8           Engine power - PS         75         95           Engine power - RPM         6,200         5,000-5,500           Engine torque - Ibs/ft         70         118           Engine torque - Ibs/ft         70         118           Engine torque - RPM         3,000-4,300         1,800-3,500           Max speed - MPH (km/h)         104 (168)         114 (184)           VEL CONSUMPTION           WLTP - Combined - mpg (l/100km)         48.7 (5.8) - 45.6 (62)         51.4 (5.5) - 47.1 (6.0)           TYRES           Wheel type         Alloy         Alloy           Space saver spare         No         No           VELICE ONSUMPTION         215/45 R16         215/45 R16           Tyre size front         215/45 R16         215/45 R16           Tyre size front         215/45 R16         215/45 R16           Tyre size front         1,467         1,467	<u> </u>		
Number of gears   5   5   5   5   Number of valves   12   12   12   12   12   12   12   1			
Number of valves   12   12   12   12   17   14   15   15   15   15   15   15   15	<u></u>		-
Deference			-
14.9		Manual	Manual
14.9	DEDECRIVANION		
Engine power - PS		14.0	10.0
Engine power - kW 55 70  Engine power - RPM 6,200 5,000-5,500  Engine torque - Nm 95 160  Engine torque - lbs/ft 70 118  Engine torque - RPM 3,000-4,300 1,800-3,500  Max speed - MPH (km/h) 104 (168) 114 (184)  FUEL CONSUMPTION  WLTP - Combined - mpg (l/100km) 48.7 (5.8) - 456 (6.2) 51.4 (5.5) - 471 (6.0)  TYRES  Wheel type Alloy Alloy Alloy Space saver spare No No No Tyre size front 215/45 R16 215/45 R16 Tyre size rear 215/45 R16 215/45 R16  Wheel style 5 spoke 5 spoke  VEHICLE DIMENSIONS  Height - mm 1,467 1,467  Height (inc. roof rails) - mm N/A N/A Length - mm 3,997 3,997  Wheelbase - mm 2,470 2,470  Width - mm 1,732 1,732  Width (inc. mirrors) - mm 1,958 1,958  CAPACITY  No. of seats 5 5 5  Luggage capacity (seats down / seats removed) - litres  Luggage capacity (seats up) - litres  Fuel tank capacity - litres 45 45  Turning circle - kerb to kerb 9.8 9.8  WEIGHT  Gross vehicle weight - kg Minimum kerbweight (without driver) - kg Max. towing weight - braked 12% / 8% gradient - kg**  Max. towing weight - braked 12% / 8% gradient - kg**  Max. towing weight - braked 12% / 8% gradient - kg**  Max. towing weight - braked 12% / 8% gradient - kg**  Max. towing weight - braked 12% / 8% gradient - kg**  Max. towing weight - braked 28% / 8% gradient - kg**	·		-
Engine power - RPM			
Engine torque - Nm Engine torque - lbs/ft Fugine torque - lbs/ft Fugine torque - RPM 3,000-4,300 1,800-3,500 1,14(184)  FUEL CONSUMPTION WLTP - Combined - mpg (l/100km) 48.7 (5.8) - 456 (6.2) 51.4 (5.5) - 471 (6.0)  FUEL CONSUMPTION Whele type Alloy Alloy No No Space saver spare No No No No No Space saver spare No No No No No No No No No Space saver spare No			
Engine torque - RPM 3,000-4,300 1,800-3,500  Max speed - MPH (km/h) 104 (168) 114 (184)  FUEL CONSUMPTION  WLTP - Combined - mpg (l/100km) 48.7 (5.8) - 45.6 (6.2) 51.4 (5.5) - 471 (6.0)  TYRES  Wheel type Alloy Alloy No No No No Space saver spare No No No 215/45 R16 215/45 R16 215/45 R16 215/45 R16 215/45 R16 215/45 R16 5 spoke 5 spoke  VEHICLE DIMENSIONS  Height - mm 1,467 1,467 1,467 N/A N/A Length - mm 3,997 3,997 3,997 Mheelbase - mm 2,470 2,470 2,470 1,732 1,732 1,732 1,732 1,732 1,732 1,958 1,958  CAPACITY  No. of seats 5 5 5 5 Luggage capacity (seats down / seats removed) - litres 1,150	<del></del>		
## Title Consumption    FUEL CONSUMPTION	Engine torque - lbs/ft	70	118
### FUEL CONSUMPTION  WLTP - Combined - mpg (I/100km)	Engine torque - RPM	3,000-4,300	1,800-3,500
WLTP - Combined - mpg (I/100km)         48.7 (5.8) - 45.6 (6.2)         51.4 (5.5) - 471 (6.0)           TYRES         Wheel type         Alloy         Alloy           Space saver spare         No         No           Tyre size front         215/45 R16         215/45 R16           Tyre size rear         215/45 R16         215/45 R16           Wheel style         5 spoke         5 spoke           VEHICLE DIMENSIONS         4467         1,467           Height (inc. roof rails) - mm         N/A         N/A           Length - mm         3,997         3,997           Wheelbase - mm         2,470         2,470           Width (inc. mirrors) - mm         1,732         1,732           Width (inc. mirrors) - mm         1,958         1,958           CAPACITY         5         5           No. of seats         5         5           Luggage capacity (seats down / seats removed) - litres         1,150         1,150           Luggage capacity (seats up) - litres         45         45           Fuel tank capacity - litres         45         45           Fuel tank capacity - kg         1,541         1,576           Minimum kerbweight (without driver) - kg         1,011 - 1,116         1,046 - 1,151 <td>Max speed - MPH (km/h)</td> <td>104 (168)</td> <td>114 (184)</td>	Max speed - MPH (km/h)	104 (168)	114 (184)
TYRES         Alloy         Alloy           Space saver spare         No         No           Tyre size front         215/45 R16         215/45 R16           Tyre size rear         215/45 R16         215/45 R16           Wheel style         5 spoke         5 spoke           VEHICLE DIMENSIONS           Height - mm         1,467         1,467           Height (inc. roof rails) - mm         N/A         N/A           Length - mm         3,997         3,997           Wheelbase - mm         2,470         2,470           Width - mm         1,732         1,732           Width (inc. mirrors) - mm         1,958         1,958           CAPACITY           No. of seats         5         5           Luggage capacity (seats down / seats removed) - litres         1,150         1,150           Luggage capacity (seats up) - litres         45         45           Fuel tank capacity - litres         45         45           Fuel tank capacity - litres         45         9.8           WEIGHT           Gross vehicle weight - kg         1,541         1,576           Minimum kerbweight (without driver) - kg         1,011 - 1,116         1,046 - 1,15	FUEL CONSUMPTION		
TYRES         Alloy         Alloy           Space saver spare         No         No           Tyre size front         215/45 R16         215/45 R16           Tyre size rear         215/45 R16         215/45 R16           Wheel style         5 spoke         5 spoke           VEHICLE DIMENSIONS           Height - mm         1,467         1,467           Height (inc. roof rails) - mm         N/A         N/A           Length - mm         3,997         3,997           Wheelbase - mm         2,470         2,470           Width - mm         1,732         1,732           Width (inc. mirrors) - mm         1,958         1,958           CAPACITY           No. of seats         5         5           Luggage capacity (seats down / seats removed) - litres         1,150         1,150           Luggage capacity (seats up) - litres         45         45           Fuel tank capacity - litres         45         45           Fuel tank capacity - litres         45         9.8           WEIGHT           Gross vehicle weight - kg         1,541         1,576           Minimum kerbweight (without driver) - kg         1,011 - 1,116         1,046 - 1,15	WLTP - Combined - mpg (I/100km)	48.7 (5.8) - 45.6 (6.2)	51.4 (5.5) - 47.1 (6.0)
No			
Tyre size front Tyre size rear  215/45 R16 2	Wheel type	Alloy	Alloy
Tyre size rear         215/45 R16         215/45 R16           Wheel style         5 spoke         5 spoke           VEHICLE DIMENSIONS         1,467         1,467           Height (inc. roof rails) - mm         N/A         N/A           Length - mm         3,997         3,997           Wheelbase - mm         2,470         2,470           Width - mm         1,732         1,732           Width (inc. mirrors) - mm         1,958         1,958           CAPACITY         5         5           No. of seats         5         5           Luggage capacity (seats down / seats removed) - litres         1,150         1,150           Luggage capacity (seats up) - litres         330         330           Fuel tank capacity - litres         45         45           Turning circle - kerb to kerb         9.8         9.8           WEIGHT         1,541         1,576           Minimum kerbweight (without driver) - kg         1,011 - 1,116         1,046 - 1,151           Max. roof load - kg         75         75           Max. towing weight - braked 12% / 8% gradient - kg**         540         560			
Wheel style         5 spoke         5 spoke           VEHICLE DIMENSIONS         1,467         1,467           Height (inc. roof rails) - mm         N/A         N/A           Length - mm         3,997         3,997           Wheelbase - mm         2,470         2,470           Width - mm         1,732         1,732           Width (inc. mirrors) - mm         1,958         1,958           CAPACITY         5         5           No. of seats         5         5           Luggage capacity (seats down / seats removed) - litres         1,150         330           Luggage capacity (seats up) - litres         45         45           Fuel tank capacity - litres         45         45           Turning circle - kerb to kerb         9.8         9.8           WEIGHT         1,541         1,576           Minimum kerbweight (without driver) - kg         1,011 - 1,116         1,046 - 1,151           Max. roof load - kg         75         75           Max. towing weight - braked 12% / 8% gradient - kg**         800/1,000         1,000/1,000           Max. towing weight - unbraked - kg**         540         560	<u> </u>		
VEHICLE DIMENSIONS           Height - mm         1,467         1,467           Height (inc. roof rails) - mm         N/A         N/A           Length - mm         3,997         3,997           Wheelbase - mm         2,470         2,470           Width - mm         1,732         1,732           Width (inc. mirrors) - mm         1,958         1,958           CAPACITY         5         5           No. of seats         5         5           Luggage capacity (seats down / seats removed) - litres         1,150         1,150           Luggage capacity (seats up) - litres         330         330           Fuel tank capacity - litres         45         45           Turning circle - kerb to kerb         9.8         9.8           WEIGHT         1,541         1,576           Minimum kerbweight (without driver) - kg         1,011 - 1,116         1,046 - 1,151           Max. roof load - kg         75         75           Max. towing weight - braked 12% / 8% gradient - kg**         800/1,000         1,000/1,000           Max. towing weight - unbraked - kg**         540         560	<del></del>		-
Height - mm	wheel style	Э ѕроке	Э зроке
N/A   N/A   N/A	VEHICLE DIMENSIONS		
Substitute			
Wheelbase - mm       2,470       2,470         Width - mm       1,732       1,732         Width (inc. mirrors) - mm       1,958       1,958         CAPACITY       1,958       1,958         No. of seats       5       5         Luggage capacity (seats down / seats removed) - litres       1,150       1,150         Luggage capacity (seats up) - litres       330       330         Fuel tank capacity - litres       45       45         Turning circle - kerb to kerb       9.8       9.8         WEIGHT       1,541       1,576         Minimum kerbweight (without driver) - kg       1,011 - 1,116       1,046 - 1,151         Max. roof load - kg       75       75         Max. towing weight - braked 12% / 8% gradient - kg**       800/1,000       1,000/1,000         Max. towing weight - unbraked - kg**       540       560			
Width - mm       1,732       1,732         Width (inc. mirrors) - mm       1,958       1,958         CAPACITY       1,958       1,958         No. of seats       5       5         Luggage capacity (seats down / seats removed) - litres       1,150       1,150         Luggage capacity (seats up) - litres       330       330         Fuel tank capacity - litres       45       45         Turning circle - kerb to kerb       9.8       9.8         WEIGHT       1,541       1,576         Minimum kerbweight (without driver) - kg       1,011 - 1,116       1,046 - 1,151         Max. roof load - kg       75       75         Max. towing weight - braked 12% / 8% gradient - kg**       800/1,000       1,000/1,000         Max. towing weight - unbraked - kg**       540       560			-
Width (inc. mirrors) - mm       1,958       1,958         CAPACITY       1,958       1,958         No. of seats       5       5         Luggage capacity (seats down / seats removed) - litres       1,150       1,150         Luggage capacity (seats up) - litres       330       330         Fuel tank capacity - litres       45       45         Turning circle - kerb to kerb       9.8       9.8         WEIGHT       1,541       1,576         Minimum kerbweight (without driver) - kg       1,011 - 1,116       1,046 - 1,151         Max. roof load - kg       75       75         Max. towing weight - braked 12% / 8% gradient - kg**       800/1,000       1,000/1,000         Max. towing weight - unbraked - kg**       540       560			-
No. of seats   5   5   5			· ·
No. of seats		,	,
Luggage capacity (seats down / seats removed) - litres       1,150       1,150         Luggage capacity (seats up) - litres       330       330         Fuel tank capacity - litres       45       45         Turning circle - kerb to kerb       9.8       9.8         WEIGHT         Gross vehicle weight - kg       1,541       1,576         Minimum kerbweight (without driver) - kg       1,011 - 1,116       1,046 - 1,151         Max. roof load - kg       75       75         Max. towing weight - braked 12% / 8% gradient - kg**       800/1,000       1,000/1,000         Max. towing weight - unbraked - kg**       540       560		-	
1,150	·	5	5
Luggage capacity (seats up) - litres       330       330         Fuel tank capacity - litres       45       45         Turning circle - kerb to kerb       9.8       9.8         WEIGHT         Gross vehicle weight - kg       1,541       1,576         Minimum kerbweight (without driver) - kg       1,011 - 1,116       1,046 - 1,151         Max. roof load - kg       75       75         Max. towing weight - braked 12% / 8% gradient - kg**       800/1,000       1,000/1,000         Max. towing weight - unbraked - kg**       540       560		1,150	1,150
Turning circle - kerb to kerb  WEIGHT  Gross vehicle weight - kg  Minimum kerbweight (without driver) - kg  Max. roof load - kg  Max. towing weight - braked 12% / 8% gradient - kg**  Max. towing weight - unbraked - kg**  Ps.  9.8  9.8  9.8  1,541  1,576  1,046 - 1,151  75  800/1,000  1,000/1,000  560		330	330
WEIGHT         Gross vehicle weight - kg       1,541       1,576         Minimum kerbweight (without driver) - kg       1,011 - 1,116       1,046 - 1,151         Max. roof load - kg       75       75         Max. towing weight - braked 12% / 8% gradient - kg**       800/1,000       1,000/1,000         Max. towing weight - unbraked - kg**       540       560		45	45
1,541   1,576     1,576     1,576     1,046 - 1,151     1,046 -	Turning circle - kerb to kerb	9.8	9.8
Minimum kerbweight (without driver) - kg       1,011 - 1,116       1,046 - 1,151         Max. roof load - kg       75       75         Max. towing weight - braked 12% / 8% gradient - kg**       800/1,000       1,000/1,000         Max. towing weight - unbraked - kg**       540       560	WEIGHT		
(without driver) - kg     1,011 - 1,116     1,046 - 1,151       Max. roof load - kg     75     75       Max. towing weight - braked 12% / 8% gradient - kg**     800/1,000     1,000/1,000       Max. towing weight - unbraked - kg**     540     560		1,541	1,576
Max. towing weight -       800/1,000       1,000/1,000         braked 12% / 8% gradient - kg**       540       560		1,011 - 1,116	1,046 - 1,151
braked 12% / 8% gradient - kg**       800/1,000       1,000/1,000         Max. towing weight - unbraked - kg**       540       560	Max. roof load - kg	75	75
unbraked - kg**	<u> </u>	800/1,000	1,000/1,000
<b>Nose weight -</b> kg** 50 50	<u> </u>	540	560
	Nose weight - kg**	50	50

# **Dimensions (Hatch)**

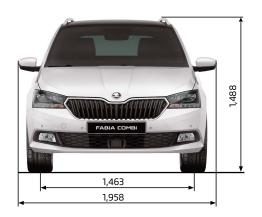






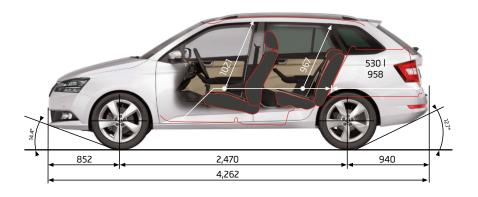


# **Dimensions (Estate)**









## Additional information

## **ŠKODA Financial Services**

ŠKODA Financial Services offer a wide range of finance, insurance and servicing packages designed to fit your needs.

We specialise in providing simple and convenient funding options for drivers. The Solutions Personal Contract Plan offers a flexible, fixed-rate plan designed around your budget, by deferring a proportion of the car's value until the end of the agreement. This means a significantly lower monthly repayment compared to a loan or hire purchase agreement, so you can have more car for your money or just reduce the size of your repayments.

You choose the size of your deposit, from as little as one monthly payment, and a repayment period that suits you. At the end of the term, there are three options:

- 1. Part exchange your car for a new ŠKODA on a Solutions contract.
- 2. Pay the optional final payment to own the car.
- 3. Return the car (subject to terms and conditions).

ŠKODA Financial Services also offers hire purchase, contract hire and service and maintenance plans. Speak to your ŠKODA Retailer for your personalised quotation today.

Finance subject to status. 18s plus. Terms and conditions apply. ŠKODA Financial Services.

## **ŠKODA Car Insurance**

### Complimentary drive away cover

You can enjoy your new car from day one, thanks to our complimentary five day insurance. To activate, simply call **0345 877 6348**. Subject to eligibility. If you are eligible we will provide you with an annual quotation giving you the option to purchase 12 months cover, so you can have continued peace of mind for a whole year after your five day cover ends.

### Annual car insurance

Our annual cover is designed specifically for ŠKODA drivers and includes the following benefits at no extra cost:

- Repairs carried out by ŠKODA trained technicians using ŠKODA genuine parts and paints when repaired by a ŠKODA approved repairer
- Guaranteed courtesy car
- Child seat replacement
- Uninsured driver promise
- Vandalism promise
- 24 hour accident recovery

For more information or to get a quote, visit

insurewithskoda.co.uk or alternatively call us on 0345 246 9091.

We're available Monday to Friday 8am-8pm and Saturday 9am-5pm.

ŠKODA Car Insurance is underwritten by U K Insurance Limited. Registered Office: The Wharf, Neville Street, Leeds LS1 4AZ. Registered in England and Wales No. 1179980. U K Insurance Limited is authorised by the Prudential Regulation Authority and regulated by the Financial Conduct Authority (FCA) and the Prudential Regulation Authority. Calls may be recorded.

ŠKODA Financial Services is a trading name of Volkswagen Financial Services (UK) Limited ("VWFS UK"), registered in England and Wales No.2835230 (registered office: Brunswick Court, Yeomans Drive, Blakelands, Milton Keynes MK14 5LR). Volkswagen Insurance Service (Great Britain) Ltd is an appointed representative of VWFS UK. VWFS UK is authorised and regulated by the FCA, registration number 311988. Authorisation details for both organisations can be checked on the Financial Services Register by visiting fca.org.uk. VWFS UK and UK Insurance Limited are not part of the same corporate group.

### **Ensurance**

## Free accident and repair cover

Ensurance works alongside your existing comprehensive motor insurance policy, no matter who you are insured with, to help get

you back on the road as smoothly as possible. Better still, it's free for three years and is available on both new and older models.

To benefit from Ensurance you'll need to activate your free cover, which takes less than a minute. Remember, in the event of an accident, to call us first and Ensurance will help to deal with the rest.

### For more information visit: insurewithskoda.co.uk

Ensurance from ŠKODA Financial Services is sold and administered by Lawshield UK Limited, registered in England number: 3360532. Registered office: 850 lbis Court, Lakeside Drive, Centre Park, Warrington, Cheshire, WA11RL and underwritten by UK General Insurance Limited on behalf of Great Lakes Insurance SE. Great Lakes Insurance SE is a German insurance company with its headquarters at Königinstrasse 107, 80802 Munich. UK Branch office: Plantation Place, 30 Fenchurch Street, London, EC3M 3AJ. Lawshield UK Limited is authorised and regulated by the Financial Conduct Authority (FCA). Authorisation details can be checked on the FCA's register at www.fca.org.uk. Great Lakes Insurance SE, UK Branch, is authorised by Bundesanstalt für Finanzdienstleistungsaufsicht and subject to limited regulation by the Financial Conduct Authority and Prudential Regulation Authority. Details about the extent of their regulation by the Financial Conduct Authority are available on request.

### Service and maintenance

Our range of servicing and maintenance plans will help to keep your ŠKODA in prime condition. Plus, the price is fixed so you won't be caught out by any unbudgeted costs.

All our service plans use genuine ŠKODA approved parts and trained technicians so you know your car is in the hands of experts. Parts and labour also come with two years warranty too.

### Service Plan for cars under a year old

This covers your first two services for one payment of just  $\pounds 342$  or 18 monthly payments of £19.00. The service plan includes a maximum of one oil service and one oil and inspection service. The vehicle service regime affects the entitlement service plan if you choose to purchase this.

Our service plans are designed for customers that travel 10,000 miles or less per year. If you travel over 10,000 miles per year, or would prefer to add maintenance or tyres, then speak to your ŠKODA Retailer to create a more tailored service plan.

All cars must be set to time and distance servicing. Exclusions and terms and conditions apply. Offer is available to retail customers only from participating ŠKODA Retailers. Offers may be varied or withdrawn at any time. Freepost ŠKODA Financial Services.

ŠKODA Financial Services is a trading name of Volkswagen Financial Services (UK) Limited, Brunswick Court, Yeomans Drive, Blakelands, Milton Keynes MK14 5LR Registered in England number 2835230.

### Service intervals

When you order your FABIA, you can choose whether your car is on a fixed or a flexible service regime. Your ŠKODA retailer will help you decide which regime suits how your car will be driven, enabling your car to stay in the best possible shape.

Fixed regime: service every 10,000 miles or one year (whichever comes first).

This is recommended if the vehicle is likely to be used in the following way:

- > Driven fewer than 10,000 miles per annum.
- > Mainly short journeys, driven mostly in towns or cities.
- > High vehicle loading/towing and frequent hill climbs.
- > Heavy accelerating and braking, using high revs.

Flexible regime: Sensors in the engine detect when a service is needed. A service light will show between 9,000 and 20,000 miles or up to 24 months (whichever comes first).

The flexible service regime is recommended for vehicles with a daily mileage of more than 25 miles where the vehicle is driven regularly and mainly at a constant speed with minimum vehicle and engine loading, minimal towing and driven in an economical manner.

## Additional information - continued

### Roadside assistance

A three year, European-wide, unlimited mileage ŠKODA Assistance policy comes free of charge with every new ŠKODA. There's a team of specially trained technicians who carry the right diagnostic equipment and parts to get you back on the road as quickly as possible in the unfortunate event of a breakdown.

Provided in partnership with the AA. Exclusions and terms and conditions apply. For details please speak to your local ŠKODA Retailer.

### **Customer services**

Talk to us on **03330 037 504.** No matter what the query, our dedicated call centre is always ready to listen. No matter how big or small the request, speak to one of our customer care advisors to see if they can help. The call centre is open Monday to Friday from 8.30am-5.30pm. You can also talk to one our advisors via live chat, on Monday to Friday from 8am-8pm.

### A network that's here to help

You can be sure that as a ŠKODA customer, your retailer will look after you from the moment you walk through the door and throughout the life of your ŠKODA. Your FABIA will be serviced and maintained by specially trained ŠKODA technicians, and when you need a spare part you'll be happy to know that most are held in stock, or ordered within 24 hours. So if top class customer satisfaction is what you're after, the ŠKODA network will be there for you.

## **Motability**

People who are in receipt of one of the following allowances, and have at least 12 months remaining on their reward, may be eligible for a vehicle via the Motability scheme.

Higher Rate Mobility Component of the Disability Living Allowance (HRMC of DLA), Enhanced Rate of the Mobility Component of Personal Independence Payment (ERMC of PIP), War Pensioners' Mobility Supplement (WPMS) or Armed Forces Independence Payment (AFIP).

For full details of the scheme, current model availability and pricing, please contact the Motability specialist at your local ŠKODA Retailer.

## **Warranty**

### Peace of mind with a ŠKODA warranty

In the first two years of owning your car, you'll get the peace of mind of a two year unlimited mileage warranty. In addition, you'll also get a further warranty on new vehicles supplied through the appointed retail network until the vehicle has completed 60,000 miles or the end of the third year, whichever is sooner. Your FABIA also benefits from a three-year paint warranty and 12-year body protection warranty.

Exclusions and terms and conditions apply.

## Owning a ŠKODA

### Three-year vehicle warranty from new

First two years unlimited mileage. Third year with 60,000 mile limitation, whichever is sooner. Four to five years Optional Extended Warranty.

## Three-year paint warranty

Up to 12 years body protection.

### **Exclusions and limitations**

Wear and tear components will only be considered under the terms of the warranty for the first of six months or 6,500 miles, whichever is soonest. These include, but are not limited to brake linings and disc pads, clutch release bearings, clutch pressure plates and centre plates, tyres, wiper blades, seat and backrest covers, floor coverings, spark plugs, batteries for key fobs and alarms, light bulbs and shock absorbers. Mechanical adjustments including but not limited to adjustments to doors, flaps, boot lids, bonnets and sunroof, brake adjustment, clutch adjustment, v belt adjustment, headlight adjustment, steering geometry adjustments and wheel balancing are excluded.

Damage (including but not limited to the following) is excluded:

- > Damage caused by your failure to take all reasonable steps to prevent mechanical damage from occurring.
- > Damage or defects caused by not having the vehicle serviced in accordance with the manufacturer's guidelines.
- > Damage or defects caused by improper use of the vehicle, neglect or use of the vehicle for motor sports activities.
- > Damage caused by an accident.
- > Damage to paintwork or chrome caused by external influences, such as climatic, chemical or industrial pollution.
- > Damage resulting from the use of non-original replacement parts.

Routine maintenance and servicing is not covered by the warranty. Incidental or consequential costs such as hotel charges, car hire, and loss of personal effects or income are not recoverable under the terms of the warranty.

## Adding that little extra to your car

If the standard specification and factory fitted options aren't enough for you, then why not take a look at our range of retailer fitted accessories? A separate accessories brochure can be found at your local retailer, or can be viewed online at:

www.skoda.co.uk/owners/accessories-and-merchandise

## **VED (Vehicle Excise Duty)**

From 1st April 2019

VED BAND*	CO <sub>2</sub> (g/km)	First year rate	First year rate diesel vehicles*/**	Standard rate*
A	0	£O	£Ο	£O
В	1-50	£10	£25	£145
С	51-75	£25	£110	£145
D	76-90	£110	£130	£145
E	91-100	£130	£150	£145
F	101-110	£150	£170	£145
G	111-130	£170	£210	£145
Н	131-150	£210	£530	£145
1	151-170	£530	£855	£145
J	171-190	£855	£1,280	£145
K	191-225	£1,280	£1,815	£145
L	226-255	£1,815	£2,135	£145
М	over 255	£2,135	£2,135	£145

Vehicle Excise Duty (VED) is correct at time of publication, but this may alter to reflect any change in the applicable VED rate. \*Vehicles with a list price of over £40,000 when new pay an additional rate of £320 per year on top of the first year and standard rate, for a further four years (total of five years). \*\*This rate applies to diesel vehicles that do not meet RDE2 Standards.

### OTR (On The Road)

Recommended 'On The Road' prices include delivery, 12 months Road Fund Licence, DVLA First Registration Fee and apply to the UK only.

## **VED (Vehicle Excise Duty)**

All vehicles will be subject to Vehicle Excise Duty based on the fuel type of the vehicle and its carbon dioxide ( $CO_2$ ) emissions level, measured in grams per kilometre (g/km). Due to changes in vehicle emissions data,  $CO_2$  figures may differ on these vehicles if taken from current ŠKODA UK stock.

Figures shown in this document are for comparability purposes; only compare fuel consumption and  $\mathrm{CO}_2$  figures with other vehicles tested to the same technical procedures. These figures may not reflect real life driving results, which will depend upon a number of factors including the accessories fitted (post-registration), variations in weather, driving styles and vehicle load. There is a new test used for fuel consumption and  $\mathrm{CO}_2$  figures (known as WLTP). The  $\mathrm{CO}_2$  figures shown however, are based on a calculation designed to be equivalent to the outgoing (NEDC) test cycle and will be used to calculate vehicle tax on first registration. Choice of wheels and other options may affect fuel consumption and emissions data. For more information, please see http://www.skoda.co.uk/owners/wltp-info or consult your retailer.

For fuel consumption data based on the outgoing test cycle (NEDC equivalent data), which is the 'official' UK fuel consumption data until 31.12.18, please consult your retailer.

ŠKODA UK may change RRPs at any time (this includes where there are government changes in regulation and/or legislation). There may be a delay to any RRP displaying correctly on our materials. Always obtain prices from your chosen ŠKODA Retailer.

The information in this document referring to specification, design, equipment, material and external appearance relates to the time at which this brochure was created.

Whilst every effort is made to ensure its accuracy, the information in this document is not binding and is subject to alteration. Some images within this document depict left hand drive models, with both standard and optional equipment shown. Please confirm exact specifications, prices and colour availability with your ŠKODA Retailer who will be notified of any changes as they occur.