

FCS PLAYOFF
2010
2018
2019
2022

5

Jeff Honza, Associate Director of Athletics for Strategic Communications Office: (573) 651-2933 | Cell: (618) 528-1145 Email: jhonza@semo.edu, redhawk1@me.com

SCHEDULE



All Times Central & Subject to Change Home Games in Bold

* - Denotes Big South-OVC Association Game



Southeast Missouri or SEMO

is the preferred reference for Southeast Missouri State University athletic teams. Southeastern Missouri State is **NOT** an acceptable reference.



GAME 10 // SOUTHEAST MISSOURI at #16 UT MARTIN

Nov. 11 // 2 p.m., CT // Graham Stadium (7,500) // Martin, Tenn. // Series: Tied, 19-19 Listen: Real Rock 99.3 FM // Video: ESPN+ // Live Stats: UTMSports.com // X (formerly Twitter): @SEMOFootball



Head Coach

Career Record (Yrs.)...

Record at SEMO (Yrs.).....

Big South-OVC Record ...



.....Tom Matukewicz

55-57 (9)

......54-57 (9)

41-28





#16 UT MARTIN SKYHAWKS

Head Coach	Jason Simpson
Career Record (Yrs.)	114-86 (18)
Record at UTM (Yrs.)	114-86 (18)
Big South-OVC Record	

// Redhawks Head to #18 UT Martin

Southeast Missouri (4-5, 3-1) hits the road to face #16 UT Martin (7-2, 4-1) in a Big South-OVC showdown Saturday. Kickoff is set for 2 p.m., CT at Graham Stadium.

SEMO REDHAWKS

// Follow the Redhawks

Fans can listen live on the radio at Real Rock 99.3 FM. Erik Sean will be on the call. Video can be accessed online at ESPN+. Live stats are available at UTMSports.com. Twitter updates will be provided @SEMOFootball.

// Series History

The series between Southeast Missouri and UT Martin is deadlocked at 19-19. SEMO won four of the last five games of the series. The Redhawks came away with a win in Martin two of the previous three triips there. SEMO and UTM did not play each other a year ago.

// Three-Game Winning Streak Ends

The Redhawks saw their season-long three-game winning streak end with a 21-20 loss to Robert Morris (Nov. 4) in their home finale. Southeast Missouri beat Eastern Illinois (35-28, Oct. 14) at home and both Tennessee Tech (28-3, Oct. 21) and Nicholls (35-31, Oct. 28) on the road during its winning streak.

// Big South-OVC Picture

UT Martin stands atop the Big South-OVC standings with a 4-1 record as one of three teams with one league loss. Southeast Missouri and Gardner-Webb are also in the hunt with 3-1 records. SEMO will travel to Bryant for its last regular-season game on Nov. 18. If the Redhawks win out and Gardner-Webb loses, they will clinch the Big South-OVC title and the league's automatic berth to the NCAA Football Championship Subdivision Playoffs.

// Good Luck Seniors

Southeast Missouri honored its 17 seniors prior to kickoff of its game vs. Robert Morris (Nov. 4). Ryan Flournoy, Damoriea Vick, Christian Fuhrman, Mike Matthews, Dalyn McDonald, Garrett Todd, Q'Nairies Anderson, Jacob Morrissey, Lunden Manuel, AJ Laux, Clive Truschel, LaWilliam Holmes, Geno Hess, Lawrence Johnson, Ty Leonard and student-assistants Izeal Terrell and Caleb Williams were recognized.

// Hess Approaching 5,000 Rushing Yards

Geno Hess is just 58 rushing yards away from reaching 5,000 in his career. Hess, Southeast Missouri's all-time leading rusher, has 4,942 yards. He is

#16 UT MARTIN // NOV. 11

// Quick Facts

Location	•
Founded	
Enrollment	
Nickname	Redhawks
Colors	Red & Black
Affiliation	NCAA Division I (FCS)
Conference	Ohio Valley
President	Dr. Carlos Vargas
Director of Athletics	Brady Barke
Football Office Phone	(573) 651-2110
Stadium (Capacity)	Houck Field (8,000)
Year First Constructed	
Surface	FieldTurf
First Year of Football	
First Year of Division I (FCS)	
OVC Championships (Years)	3 (2010, 2019, 2022)
NCAA FCS Playoff Berths (Years)	4 (2010, 2018, 2019, 2022)
2022 Record	
Home	4-1
Away	
OVC Record/Finish	
Basic Offensive Set	Multiple/Spread
Basic Defensive Set	Pro Style 3-4
Starters Returning/Lost	
Offense	
Defense	
Specialists Returning/Lost	
Newcomers	41

// FCS Top-25 Polls (Nov. 6)

	AFCA Coaches		Stats Perform Media
1.	South Dakota State	1.	South Dakota State
2.	Furman	2.	Furman
3.	Montana	3.	Montana
4.	Idaho	4.	Idaho
5.	Montana State	5.	Montana State
6.	South Dakota	6.	South Dakota
7.	North Carolina Central	7.	North Carolina Central
8.	Delaware	8.	Delaware
9.	Florida A&M	9.	Sacramento State
0.	Incarnate Word	10.	North Dakota
11.	Sacramento State	11.	Southern Illinois
2.	North Dakota	12.	North Dakota State
13.	North Dakota State	t13.	Florida A&M
4.	Austin Peay	t13.	Villanova
15.	Southern Illinois	15.	Northern Iowa
6.	UT Martin	16.	Incarnate Word
17.	Chattanooga	17.	Western Carolina
8.	Villanova	18.	Albany
19.	Harvard	19.	Chattanooga
0.	Northern Iowa	20.	Austin Peay
21.	Western Carolina	21.	UT Martin
2.	Holy Cross	22.	Youngstown State
23.	Lafayette	23.	Mercer
4.	Central Arkansas	24.	Harvard
25.	Albany	25.	Lafayette

on pace to become the first player in program history to ever rush for 5,000 career yards.

// Another 1,000-Yard Season in Sight

Geno Hess enters Saturday's game with 830 rushing yards and needs 170 more to get 1,000 in a season for the third year in a row. Hess finished with 1,116 rushing yards in 2021 and 1,691 yards in 2022.

// Norman Brings Home Big South-OVC Defensive Player of the Week Honors

Inside linebacker Bryce Norman was named **Big South-OVC Association Co-Defensive** Player of the Week on Nov. 5. A native of nearby Jackson, Norman put together a massive performance against Robert Morris (Nov. 4). He collected a game-high 12 tackles, career-high three sacks, 3.5 tackles for loss, a forced fumble and fumble return for a touchdown. With just under eight minutes left in the second quarter, Norman sacked Anthony Chiccitt. Chiccitt fumbled on the play and Norman scooped up the ball and raced 46 yards to the end zone for SEMO's final TD of the game. At the time, the score put the Redhawks ahead, 17-14, with 7:57 on the clock. It is the second Defensive Player of the Week honor during Norman's career.

// Nine of 10 League Wins

Southeast Missouri has won nine of its last 10 conference games dating back to the end of the 2021 season. SEMO recently had its nine-game conference winning streak snapped with a 21-20 setback vs. Robert Morris (Nov. 4). The Redhawks were undefeated at 5-0 in league play a year ago.

// Ruble Gets First Career Carries

Freshman Cole Ruble saw his first action in the Redhawk backfield against Robert Morris (Nov. 4). Ruble gained five yards on two carries in that game.

// 2023 Big South-OVC Standings

	<u>Conference</u>	<u>Overall</u>
UT Martin	4-1	7-2
Gardner-Webb	3-1	5-4
Southeast Missouri	3-1	4-5
Eastern Illinois	2-2	6-3
Tennessee State	2-2	6-3
Bryant	2-2	4-5
Charleston Southern	2-2	4-5
Robert Morris	1-3	3-6
Tennessee Tech	1-3	3-6
Lindenwood	1-4	3-6

// 2023 Big South-OVC Preseason Poll

(First-Place Votes)	Points
Southeast Missouri (6)	96
Gardner-Webb (2)	86
UT Martin (1)	85
Tennessee Tech (1)	58
Tennessee State	57
Bryant	48
Lindenwood	45
Eastern Illinois	33
Charleston Southern	30
Robert Morris	10

Selected by Big South-OVC Head Football Coaches

// Big First Half

On the defensive side of the football, Southeast Missouri put together a big first half against Robert Morris (Nov. 4). During the opening 30 minutes of play, SEMO blocked a field goal, posted two takeaways and scored a touchdown. Bryce Norman returned a fumble 46 yards for the Redhawks second defensive touchdown of the season. Additionally, SEMO executed an on-side kick that Logan Bruns recovered.

// Strong October

The Redhawks completed a strong October with their 35-31 road win at Nicholls (Oct. 28). Southeast Missouri posted a 3-1 record in October, its best month of the season so far. SEMO scored 131 points for an average of 33 points per game in October.

// Lewis Celebrates Decisive Takeaway

In a back-and-forth game that featured six ties and two lead changes, Southeast Missouri used an interception on Nicholls' final offensive play to nail down a 35-31 victory on Oct. 28. On third-and-10 at

2

2

2

2

2

2

#16 UT MARTIN // NOV. 11

SEMO's 14-yard line, Nicholls running back Collin Guggenheim threw a pass back to quarterback Pat McQuaide on a trick play. However, defensive lineman Steven Lewis intercepted the pass and ran 36 yards to the Colonels' 44. After that, the Redhawks ran the last 45 seconds off the clock to hang on. Lewis' first career pick marked SEMO's 12th takeaway in 2023.

// Two-Straight Road Wins

The Redhawks picked up their first road win of the season when it beat Tennessee Tech, 28-3, on Oct. 21. Southeast Missouri ended a four-game road losing streak dating back to its FCS Playoff loss at Montana in 2022. A week later, SEMO pulled off a 35-31 win to complete a two-game sweep of Southland Conference member Nicholls (Oct. 28). The matchup with Nicholls was the Redhawks final non-conference game of the season.

// McDonald Takes Big South-OVC Co-Specialist of the Week

Southeast Missouri senior return specialist Dalyn McDonald claimed Big South-OVC Association Co-Specialist of the Week honors on Oct. 30. SEMO picked up one of the league's awards for the second week in a row. A native of Gautier, Mississippi, McDonald ran back three punts for 75 yards and two kickoffs for 47 yards in the Redhawks' 35-31 road win at Nicholls. The game was tied at 21-21 when McDonald returned a punt 65 yards for a touchdown and SEMO did not trail from that point on. His first career punt return for a touchdown marked the first special teams TD for the Redhawks this year. Additionally, the 65-yard punt return is the fifth-longest for a touchdown in program history.

// Flournoy Nabs Big South-OVC

Co-Offensive Player of the Week Honor Senior wide receiver Ryan Flournoy became the first Southeast Missouri player to win a Big South-OVC Association weekly honor this season when he was named Co-Offensive Player of the Week on Oct. 23. A native of Hazelcrest, Illinois, Flournoy exploded for 203 receiving yards and one touchdown on six catches in SEMO's first road victory of the season at Tennessee Tech (Oct. 21). His 203 receiving yards marked a single-game high in the Big South-OVC this year. Flournoy averaged 33 yards per reception and scored on a career long 89-yard catch in the first quarter, the third-longest touchdown reception in SEMO football history. His 203 yards rank sixth-most in a game among Football Championship Subdivision players in 2023. Eastern Illinois guarterback Pierce Holley (Co-Offensive), Tennessee State's Terrell Allen (Defensive) and Jordan Gant (Freshman), and UT Martin's Aidan Laros (Specialist) rounded out the honorees.

// Quarter Scoring Streak Ends at 24

Southeast Missouri scored in 24-straight quarters prior to the final 15 minutes of its 35-31 win at Nicholls (Oct. 28). It marked the first scoreless quarter for the Redhawks since the third quarter of the Lindenwood game on Sept. 9.

// Over 100 Yards Again

For the fourth time in five starts, Geno Hess ran for over 100 yards. Hess recently finished with 150 rushing yards and on 20 carries vs. Robert Morris (Nov. 4). He averaged 7.5 yards per carry. Additionally, Hess caught four passes for 10 yards.

// Nice Job Defense

Southeast Missouri's defense shut out Tennessee Tech for three quarters and did not give up a touchdown. The Redhawks held TTU to only three points and kept the Golden Eagles under 100 rushing yards (98). SEMO had one takeaway and stopped TTU once on fourth down. The Redhawk defense has held its opponent under 100 rushing yards in two of its last three contests. The Golden Eagles' 244 total yards were also the fewest by an opponent against SEMO's defense this season.

// 2023 Statistics SEMO UTM Overall Record..... 4-5..... 3-1..... Conference Record..... .4-1 2-2 Home Record4-0 2-3.....Road (Neutral) Record.....3-2National Ranking...... #18 NR..... 28.8.....Points/Game... 32.3 26.7 Points Allowed/Game 24.8 430.0.....Total Defense/Game...... 126.8.....Rushing Yards/Game.... ..216.0Rushing Touchdowns...... 15 Rushing TDs Allowed...... 7 13 252.1.....Passing Yards/Game......212.9 19.....Passing TDs Allowed...... ..20 11.9.....Punt Return Average..... 7-4..... Fumbles-Lost.... 14-8 68.4.....Penalty Yards/Game 569 37.4.Net Yards Per Punt..... ..42.7TOP/Game..... 31.29 29.45 58-135/43%......3rd-Down Conversions.........54-134/40%



On Feb. 22, 2022, the Big South Conference and Ohio Valley Conference announced the creation of an association of their football member institutions, to begin with the 2023 NCAA Division I football season and have an initial term of at least four years. The unique agreement combines the two conferences' football membership to ensure NCAA championship access and stability for the multisport conferences. In creating the association, presidents from each of the multisport conferences pointed to the similarities of the OVC and the Big South, with their complementary geographies and intercollegiate athletic philosophies, as key to making this association possible. Schools comprising the association are Bryant, Charleston Southern, Eastern Illinois, Gardner-Webb, Lindenwood, Robert Morris, Southeast Missouri, Tennessee State. Tennessee Tech and UT Martin. Western Illinois will join the association beginning with the 2024 season.

#16 UT MARTIN // NOV. 11

// Offense Hits Season-Bests

The Redhawks posted season-highs in both passing yards and yards per play during their win over Tennessee Tech (Oct. 21). Southeast Missouri finished with 363 passing yards and an average of 7.2 yards per play.

// Heitert Plays Strong

Backup redshirt-freshman guarterback Patrick Heitert put together a strong performance at Tennessee Tech (Oct. 21). Heitert replaced starter Paxton DeLaurent who left the game with a shoulder injury early in the second quarter. Heitert completed 12-of-14 passes for 179 yards and one touchdown, and ran for 21 yards and another score. He threw his first career touchdown pass for seven yards to Dalyn McDonald capping a 13-play, 74-yard drive with 7:07 left to play in the second quarter. Heitert later scored on a 1-yard run with 6:36 remaining in the third quarter. Heitert will make his third-straight start and fourth of his career under center at UT Martin this weekend.

// Hess Goes Over 5,000 All-Purpose Yards

A week after breaking Southeast Missouri's all-time career record in all-purpose yards, Geno Hess cleared 5,000 all-purpose yards in his six-year tenure. Hess ran for 48 yards and one touchdown, and caught two passes for 16 yards against Tennessee Tech (Oct. 21). He now has 5,337 all-purpose yards in his career.

// Among the Top-Five

Southeast Missouri has two players among the top-five in the Big South-OVC Association in tackles. Bryce Norman currently stands second with 73 stops and Lawrence Johnson is fifth with 65.

// Homecoming Win

The Redhawks ended a three-game losing streak (all three losses by a combined nine points) when they took down Eastern Illinois, 35-28, on Oct. 14. Southeast Missouri scored a season-high 14 fourth-quarter points and used a 1-yard touchdown run by Keveon Robbins to seal the victory. SEMO improved to 17-15 in Homecoming games since joining the NCAA Division I Football Championship Subdivision ranks in 1991. The Redhawks also moved to 6-3 in such matchups under Head Coach Tom Matukewicz.

// Career-High for Clinkenbeard

Reserve wide receiver Jack Clinkenbeard established a new career-high with 64 receiving yards at Tennessee Tech (Oct. 21). Clinkenbeard had three catches, including a career-long 56-yard reception. He is third on the team with 240 receiving yards this season.

// Two More Records for Hess

Graduate running back Geno Hess ran for 129 yards and two touchdowns, and caught four passes for 53 yards in Southeast Missouri's win over Eastern Illinois (Oct. 14). Hess broke SEMO's all-time career record in all-purpose yardage and the Ohio Valley Conference all-time career record in rushing touchdowns. He now has 5,337 all-purpose yards and 61 rushing touchdowns in his career. Hess surpassed Spencer Davis (4,919, 2010-14) for his program's all-purpose yardage record and Eastern Kentucky's Elroy Harris (28 TDs, 1985-88) for the new OVC rushing touchdowns mark.

// DeLaurent Near 5,000 Yards of Total Offense

Paxton DeLaurent needs 161 yards to reach 5,000 yards of total offense in his career. DeLaurent, who is in his second year as Southeast Missouri's starting quarterback, ranks seventh among the school's all-time career leaders with 4,839 yards. He is on pace to become the fifth quarterback in program history to get 5,000 or more yards of total offense. Matt Scheible (7,436, 2008-11), Jeff Brown (5,935, 1983-87), Jason Liley (5,764, 1989-92) and Daniel Santacaterina (5,633, 2018-19) are the others.

// 22nd Career 100-Yard Game

Geno Hess ran for 100 or more yards for the 22nd time in his career when he gained 150 on 20 carries vs. Robert Morris (Nov. 4). Hess averaged 7.5 yards per carry in that game. His twenty-two 100-yard games are a program record.

// Defense Rises

Southeast Missouri's defense registered a season-high five sacks against Robert Morris (Nov. 4). The Redhawks also had two takeaways, scored a touchdown on a fumble return and blocked a field goal. In addition, the defense stopped RMU on fourth-and-Goal inside their own 1-yard line to get the ball back with one last scoring opportunity late in the contest.

// Huge Touchdown for Robbins

Backup running back Keveon Robbins scored the biggest touchdown of his career when he scored on a 1-yard run to give Southeast Missouri a 35-21 lead with 8:06 left to play in the fourth quarter against Eastern Illinois (Oct. 14). Robbins' touchdown proved to be the game-winner after EIU scored with a little under seven minutes left to make it a one-score game. For Robbins, it was the second touchdown of his career.

// Close Losses

Southeast MIssouri lost four games by a combined 10 points this season. The Redhawks led until the last 11 seconds of their game against #15 Southern Illinois (Sept. 16). Desman Hearns stripped the ball away from Geno Hess and recovered with 1:46 left. On fourth-and-1, Nic Baker threw a 9-yard touchdown pass to Izaiah Hartrup to give the Salukis a 26-25 win with 11 seconds on the clock. A week later, the Redhawks held a 38-31 lead with 2:34 left to play at Eastern Kentucky (Sept. 23).

#16 UT MARTIN // NOV. 11

EKU marched 93 yards in 2:04 to tie the game with 30 seconds to go. On the second play of SEMO's ensuing drive, Paxton DeLaurent fumbled and the Colonels recovered at the Redhawks 29-vard line. Patrick Nations then kicked a game-winning 46-yard field goal as time expired giving EKU a 41-38 victory. Central Arkansas scored 32 points in the fourth quarter to wipe out a 24-point deficit in a 38-33 win over SEMO on Oct. 7. Kylin James scored the game-winning touchdown on a 9-yard run with 19 seconds on the clock. Most recently, the Redhawks suffered their second one-point loss of the season, 21-20, vs. Robert Morris (Nov. 4).

// Tale of Two Halves

Southeast Missouri is outscoring its opponents, 152-110 (+42), in the first half this year. However, the second half has been a different story. Opponents hold a 130-107 (+23) advantage over the Redhawks in the final two quarters. Opponents have scored 86 of their points in the fourth quarter alone. SEMO has not scored in the fourth quarter each of its last two games.

// Norman Surpasses 200 Career Tackles

With his 10 tackles at Eastern Kentucky (Sept. 23), Bryce Norman surpassed 200 in his career. Norman, a Preseason All-American and Buck Buchanan Award candidate, led Southeast Missouri in tackles each of his first two seasons as a Redhawk. He finished with 119 as the Ohio Valley Conference's second-leading tackler in 2022. The year before that, Norman registered 66 stops. So far this season, he is first on the team with 73 stops. Norman has 258 tackles in his career.

// Flournoy Returns

Starting wide receiver Ryan Flournoy returned for Southeast Missouri's game at Central Arkansas (Oct. 7). Flournoy missed both the Southern Illinois (Sept. 16) and Eastern Kentucky (Sept. 23) contests due to a fractured left hand. Flournoy had a receiving touchdown in two-straight games since his return.

// Red Zone Offense

The Redhawks lead the Big South-OVC Association and rank 15th in the Football Championship Subdivision in red zone offense through nine games this season. Southeast Missouri scored on all but two of its chances (28-of-30) in the red zone. SEMO scored 22 touchdowns and kicked six field goals inside its opponent's 20-yard line.

// Turnover Time

Southeast Missouri won the turnover battle in five of its nine games this season. SEMO has 14 takeaways for a +7 turnover margin thus far. The Redhawks are third in the Big South-OVC Association and rank 12th in the Football Championship Subdivision in that category.

// Active Conference Leaders

Redhawks Geno Hess, Paxton DeLaurent and Ryan Flournoy are presently active leaders in Big South-OVC Association categories. Hess is the conference's active career leader in rushing (4,942 yards), scoring (378 points), rushing touchdowns (61) and all-purpose yards (5,336). DeLaurent is the active leader in passing average per game (263.3), pass efficiency (140.1 rating) and total offense (4,839 yards). Flournoy tops the Association in receptions (5.58) and receiving yards (87.6) per game.

// 50th Game for Hess

Geno Hess played in the 50th game of his Southeast Missouri career at Eastern Kentucky (Sept. 23). Hess ran for 43 yards on 11 carries against the Colonels. He has played in 55 games and made 37 starts at running back during his six-year SEMO career.

// DeLaurent Climbing Record Lists

After his big performance at Eastern Kentucky (Sept. 23), Paxton DeLaurent cracked Southeast Missouri's top-10 career lists in passing completions, most touchdown passes and total offense. DeLaurent ranks sixth in passing completions (369), seventh in total offense 4,839 yards) and tied for fifth in most touchdown passes (30).



#16 UT MARTIN // NOV. 11

// Touchdown Pass Streak

Paxton DeLaurent threw a touchdown pass in six-straight games before his injury at Tennessee Tech (Oct. 21). DeLaurent most threw an 89-yard touchdown pass to Ryan Flournoy in that game. His season-high is three touchdown passes vs. Lindenwood (Sept. 9) and at Eastern Kentucky (Sept. 23).

// Double-Digit Tackles

Since returning from his shoulder injury which kept him out the Lindenwood game on Sept. 9, Bryce Norman posted double-digit tackles in five contests. Norman recorded 12 tackles vs. Southern Illinois (Sept. 16) and followed that up with 10 at Eastern Kentucky (Sept. 23). He had 11 vs. Eastern Illinois (Oct. 14), added 12 at Nicholls (Oct. 28) and finished with 12 more vs. Robert Morris (Nov. 4). Norman finished with 10 or more tackles a total of 14 times in his career.

// Sellout at Houck Field

In a battle of top 15 teams, #13 Southeast Missouri and #15 Southern Illinois played in front of a sellout crowd of 8,613 at Houck Field on Sept. 16. SEMO's last official sellout was on Oct. 30, 2010 when a program record crowd of 11,126 turned out to see the Redhawks beat UT Martin. The 2010 season marked SEMO's first-ever Ohio Valley Conference title.

// Big South-OVC Leaders

Several Southeast Missouri players are first in the Big South-OVC Association in various statistical categories this season. Damoriea Vick is first in receptions (7.0) per game, Ryan Flournoy is first in receiving yards per game (97.1) and DC Pippin tops the conference in scoring (kick) (7.8 ppg). As a team, SEMO leads the Big South-OVC in fewest interceptions (3), punt return average (11.8 ypr), third down conversions (58-of-135, 43 pct.) and red zone offense (28-of-31, 90 pct.)

// Ivory Jr. Gets Two Picks

Eric Ivory Jr. had two interceptions to lead Southeast Missouri's defense against Southern Illinois (Sept. 16). Ivory Jr. posted seven tackles to go along with his careerhigh two picks. He recorded five solo stops as the Redhawks held the Salukis scoreless in the first half.

// Eight Points for the Defense

The Redhawks defense is off to a great start in 2023. Southeast Missouri has scored eight points and forced eight turnovers through three games. Henry Pickens III returned an interception for a touchdown and Harris Adams and Steven Lewis tackled Southern Illinois' Ro Elliott in the end zone for a safety. The safety was SEMO's first in a game in two years.

// Vick Steps Up

Damoriea Vick finished with a career-high 135 receiving yards and two touchdowns on 11 catches at Eastern Kentucky (Sept. 23). It was Vick's second 100-yard receiving game this season.

// Redhawks Get First Win

The Redhawks picked up their first win of the season in dominating fashion with a 45-7 victory over Lindenwood (Sept. 9). Southeast Missouri led, 38-0, at halftime in the blowout home-opening win. SEMO is now 2-0 against the Lions.

// Hess Goes Over 100 Yards

Geno Hess surpassed 100 rushing yards for the fifth this season when he gained 150 yards vs. Robert Morris (Nov. 4). It was the 22nd 100-yard game of Hess' career.

// Pickens III Scores First Defensive Touchdown

Henry Pickens III returned his first career interception 72 yards for a touchdown late in the first half against Lindenwood (Sept. 9). Pickens III scored Southeast Missouri's first defensive touchdown of the season on his return which ranks as the fourth-longest interception return for a touchdown in program history.

// Taylor Does it Again

Antonio Taylor recorded an interception for the second-straight game against Lindenwood (Sept. 9). Taylor leads the Redhawks with two picks so far. As a team, Southeast Missouri is tied for first in the Big South-OVC Association with four interceptions. SEMO also leads the Association with 114 interception return yards. The Redhawks finished with three interceptions against the Lions.

// Open for Business

Southeast Missouri celebrated the grand opening of the first phase of SEMO's new Houck Project vs. Lindenwood (Sept. 9). Phase One includes demolition of the original south grandstand structure and construction of a new south sideline, construction and replacement of the south sideline and grandstand of Houck Field as well as new seating, turf replacement, concession stands, restrooms, ADA access and associated HVAC, mechanical and other systems work. Houck Field has served as the home of Redhawk Football for 93 years.

// Home Openers

With their 45-7 win over Lindenwood (Sept. 9), the Redhawks improved to 6-4 in home openers under Head Coach Tom Matukewicz. Southeast Missouri is now 20-13 all-time in home-openers during its NCAA Division I Football Championship Subdivision tenure.

// Conference Openers

The Redhawks gave Head Coach Tom Matukewicz his eighth win in a conference opener when they smashed Lindenwood, 45-7, on Sept. 9. Southeast Missouri moved to 8-2 in conference openers under Matukewicz. SEMO is also 13-19 all-time in Big South-OVC Association openers.

#16 UT MARTIN // NOV. 11

// Redhawks Drop Season-Opener

With its loss to #16 Kansas State, Southeast Missouri fell to 10-23 all-time in season-openers during its NCAA Division I era. SEMO is 2-8 in such games under Head Coach Tom Matukewicz. Six of those season-opening losses were to Football Bowl Subdivision (FBS) opponents on the road.

// Season 119

The 2023 campaign is the Redhawks 119th season of college football. Southeast Missouri is in its 33rd season at the NCAA Division Football Championship Subdivision (FCS) level. The Redhawks joined the FCS in 1991 and are 143-227 with three Ohio Valley Conference titles (2010, 2019, 2022) and four NCAA Playoff appearances (2010, 2018, 2019, 2022) as a Division I program.

// 41 and Counting

Tom Matukewicz is 41-28 in Ohio Valley Conference/Big South-OVC games during his career as the Redhawks head coach. Matukewicz's 41 conference wins are most of any head coach in program history.

// Big South-OVC Association Preseason Favorite

Southeast Missouri is this year's Big South-OVC Association Preseason Favorite. SEMO accumulated 96 points and six first-place nods in the voting by Big South and Ohio Valley Conference Head Coaches. The Redhawks are coming off a 9-3 season which saw them claim a share of the OVC regular-season title and advance to the FCS Playoffs.

// Association Creation

On February 22, 2022, the Big South Conference and Ohio Valley Conference announced the creation of an association of their football member institutions, to begin with the 2023 NCAA Division I football season and have an initial term of at least four years. The unique agreement combines the two conferences' football membership to ensure NCAA championship access and stability for the multisport conferences. Schools comprising the association are Bryant, Charleston Southern, Eastern Illinois, Gardner-Webb, Lindenwood, Robert Morris, Southeast Missouri, Tennessee State, Tennessee Tech and UT Martin. Western Illinois will join the association beginning with the 2024 season. SEMO's six-game conference schedule will include four matchups with OVC schools and two with Big South schools.

// Preseason Rankings

The Redhawks were ranked as high as #9 entering the 2023 season. Southeast Missouri was ranked in four Top-25 polls this preseason. SEMO was #9 in the Athlon Sports, #11 in the HERO Sports, #12 in the Stats Perform and #13 in the FCS Coaches preseason polls. The preseason rankings are the highest SEMO achieved in each poll in program history.

// Redhawks in the Top-25

After its 41-38 loss at Eastern Kentucky (Sept. 23), Southeast Missouri dropped out of the Top-25 in both the AFCA Coaches and Stats Perform Media Polls for the first time in 2023. SEMO has been ranked a total of 31 weeks in either the FCS Stats Perform Media or American Football Coaches Association (AFCA) Coaches Top-25 Polls under Head Coach Tom Matukewicz. Here is how the Redhawks have ranked this season.

<u>AFCA</u>	Coaches	Stats Perform		
8/14	#11	8/7	#12	
9/4	#16	9/4	#14	
9/11	#15	9/11	#13	
9/18	#20	9/18	#16	
9/25	NR	9/25	NR	

// Preseason All-Americans

Five Southeast Missouri players earned Preseson All-America honors in 2023. Wide receiver Ryan Flournoy (Phil Steele, Stats Perform, Bluebloods), offensive lineman Zack Gieg (Athlon Sports, HERO Sports, Phil Steele, Stats Perform, Bluebloods), safety Lawrence Johnson (Athlon Sports, HERO Sports, Stats Perform, Phil Steele, Bluebloods), running back Geno Hess (HERO Sports, Phil Steele, Stats Perform, Bluebloods) and inside linebacker Bryce Norman (Phil Steele, Stats Perform, Bluebloods) all landed spots on multiple All-America teams.

// Hess Named to Stats Perform Walter Payton Award Watch List

Graduate running back Geno Hess is among 35 players named to the 2023 Stats Perform Walter Payton Award Preseason Watch List, Presented by FedEx Ground. A native of Peoria. Illinois. Hess was a finalist for the award in each of the last two seasons. The Walter Payton Award is given annually to the national offensive player of the year in Division I FCS college football. Hess finished fifth in the overall voting in 2022, the highest finish in the voting by an Ohio Valley Conference player since Eastern Illinois' Jimmy Garropolo won the honor in 2013. All 15 FCS conferences, which combine to form 13 leagues, are represented on the watch list, which includes 12 past finalists.

// Norman and Johnson Make Buck Buchanan Award Watch List

Junior inside linebacker Bryce Norman and graduate defensive back Lawrence Johnson are among 35 players on the 2023 Stats Perform Buck Buchanan Award Preseason Watch List. Presented by FedEx Ground. Norman, who hails from Jackson, Missouri, was a finalist for the distinguished award in 2022. Johnson, a native of St. Louis, makes the list for the first time in his career. The Buck Buchanan Award is presented annually to the national defensive player of the year in Division I FCS college football. All 15 FCS conferences, which combine to form 13 leagues, are represented on the watch list, including 13 past finalists.

#16 UT MARTIN // NOV. 11

// Flournoy on Reese's Senior Bowl Watch List

Southeast Missouri wide receiver Ryan Flournoy is one of three Big South-OVC Association players on the Reese's Senior Bowl Watch List. The Reese's Senior Bowl is the nation's most prestigious college all-star game and it annually serves as the first step in the NFL Draft Process. The 2024 Reese's Senior Bowl will be played on Feb. 3 in Mobile. Alabama and broadcast on the NFL Network. The 11th Annual Reese's Senior Bowl Watch List seeks to identify the "best of the best" draft prospects at every level of college football for the 2024 NFL Draft. All 720 position players (non-specialists) who made the list were evaluated by the Senior Bowl staff and tape-based grades were logged. Flournoy earned First-Team All-Ohio Valley Conference honors after catching 61 passes for 984 vards and seven touchdowns in 2022. SEMO has had only one player in its program history play in the Reese's Senior Bowl and that was fellow wide receiver Paul McRoberts in 2016.

// Hess and Johnson on East-West Shrine Bowl 1000 List

Running back Geno Hess and defensive back Lawrence Johnson represent Southeast Missouri on this year's East-West Shrine Bowl 1000 List. Every year, approximately 1000 all-star eligible players are drafted, signed after the draft, or attend a rookie mini-camp. The Shrine Bowl 1000 aims to serve as a look into the scouting process, as well as begin to preview college players who are currently all-star game eligible for the 2024 East-West Shrine Bowl and 2024 NFL Draft Class. The East-West Shrine Bowl is a best-in-class all-star event that will take place at the Dallas Cowboys Facility in Frisco, Texas on Feb. 1, 2024. Players will be coached by NFL coaches, in an NFL facility, and will have access to NFL-level resources, facilities, player-friendly schedules, and opportunities at the highest level. SEMO has never had a player participate in the East-West Shrine Game.

// Year 10 for Matukewicz

Tom Matukewicz, a two-time Ohio Valley Conference Coach of the Year, is in his 10th season as Southeast Missouri's head coach. Matukewicz has 54 total wins and 41 OVC/Big South-OVC victories, most of any head coach during the Redhawks NCAA Division I era. He also guided SEMO to a program record two OVC titles (2019, 2022), three NCAA FCS Playoff appearances (2018, 2019, 2022) and eight wins over ranked FCS opponents.

// Johnson and Hess Back for Sixth Year

Graduate safety Lawrence Johnson and graduate running back Geno Hess are back for their sixth season with the Redhawks in 2023. Johnson and Hess both graduated with degrees in Corporate Communications last fall. Johnson (55) and Hess (54) have currently played a combined 109 games in their strong Southeast Missouri careers.

// All Aboard the Hess Express

Geno Hess is 208 yards away from breaking the Ohio Valley Conference all-time career rushing record. Hess is Southeast Missouri's all-time leading rusher with 4,942 yards. Eastern Kentucky's Markus Thomas presently holds the record with 5,149 yards from 1989-92. Hess also owns SEMO career records in rushing attempts (839), rushing touchdowns (61), most 100-yard games (22), most 200-yard games (4), points scored (378), total touchdowns (63) and all-purpose yardage (5,337). He is the OVC's all-time leading scorer, career rushing touchdowns leader and career all-purpose yardage leader as well.

// Roster Breakdown

Southeast Missouri's 2023 roster sits at 106 players with 21 seniors, three graduates, 17 juniors, 36 sophomores and 32 freshmen. SEMO returns 14 starters, including six on offense and eight on defense. On defense, the Redhawks have nine players back who started six or more games in 2022.

// 100-Yard Man

Geno Hess ran for over 100 yards in 12 of his last 16 starts at running back. Hess has gained 100 or more yards a Southeast Missouri career record 22 times. He has surpassed 200 yards on four occasions, also a program record. Additionally, Hess broke the school and Ohio Valley Conference single-game rushing record with his 317-yard effort vs. Murray State on Nov. 19, 2022.

// 2022 FCS Scoring Leader

Geno Hess became the first Southeast Missouri player to finish a season as the Football Championship Subivision's leading scorer. Hess averaged 11.5 points per game and scored a total of 138 in 12 starts during the 2022 campaign. It was the most points scored by a FCS player in a season since Kennesaw State's Chandler Burks accumulated 174 points in 2018.

// Taking it to the House

To put up points, you have to score a lot of touchdowns and Geno Hess has certainly done that during his decorated career at Southeast Missouri. Hess has scored multiple touchdowns 15 times. Hess' career-high is four rushing touchdowns done three times. His last four-touchdown game was vs. Murray State on Nov. 19, 2022. Hess has 61 rushing touchdowns and 63 total touchdowns in his career. Both are SEMO program records. His 378 points scored are also a program best.

// Nine-Win Seasons

Southeast Missouri completed its 2022 season with a 9-3 record. It marked only the fourth time in its NCAA Division I tenure where SEMO won nine games. The Redhawks also had nine wins in 2010 (9-3), 2018 (9-4) and 2019 (9-4). Three of those nine-win campaigns have come with Tom Matukewicz at the helm.

#16 UT MARTIN // NOV. 11

// Weeks in Top-25

Southeast Missouri has been ranked in either the Stats Perform or AFCA Coaches Top-25 Polls a total of 31 weeks during Tom Matukewicz's tenure as the Redhawks head coach. SEMO matched its highest in-season ranking with Matukewicz at the helm when it was ranked 12th in the Nov. 21, 2022 AFCA Coaches Poll. The Redhawks also ranked 12th (Stats Perform Poll) in 2019.

// Transfer Quarterbacks

A transfer has started at quarterback in all 10 of Southeast Missouri's seasonopening games with Tom Matukewicz at the helm. Kyle Snyder (Ohio University, 2014), Tay Bender (Iowa Western CC, 2015), Jesse Hosket (East Central CC, 2016, 2017), Daniel Santacaterina (Northern Illinois, 2018, 2019), Andrew Bunch (Nebraska, 2021 spring), CJ Ogbonna (Hutchinson CC, 2021 fall) and Paxton DeLaurent (Central Methodist, 2022, 2023) form that group. DeLaurent will start under center for the second year in a row in 2023. He was named Ohio Valley Newcomer of the Week a league-high six times in his first NCAA Division I season a year ago. DeLaurent, who was also named to the OVC All-Newcomer Team, completed 210-of-344 passes for 2,684 yards and 19 touchdowns in 10 starts during 2022.

// Five in a Row

The Redhawks posted winning records in Ohio Valley Conference play a program record five-straight seasons. Last year, Southeast Missouri finished 5-0 in league play en route to claiming a share of the conference title. It was the first time in program history where the Redhawks went undefeated in OVC action.

// Reigning Rimington Award Winner

Zack Gieg became only the third player in Southeast Missouri history to win the Rimington Award in 2022. The Rimington Award goes annually to the top center in the Football Championship Subdivision, Eugen Amano (2003) and Sean Middleton (2010) are the other Redhawks to win the prestigious honor. Gieg is in his third year as SEMO's starting center after coming to Cape Girardeau from Fresno State.

// Thanks for Stopping By

Nineteen NFL teams visited Cape Girardeau to check out the Redhawks this season. Those teams include the Miami Dolphins, Kansas City Chiefs, San Franciso 49ers, Green Bay Packers, Los Angeles Rams, Carolina Panthers, Baltimore Ravens, Arizona Cardinals, Tampa Bay Buccaneers, Cleveland Browns, New Orleans Saints, Indianapolis Colts, Washington Commanders, Dallas Cowboys, Atlanta Falcons, Buffalo Bills, Houston Texans, Las Vegas Raiders and Philadelphia Eagles.

// Redhawks Pick Up Game at North Dakota State for 2025

Southeast Missouri will face nine-time Football Championship Subdivision National Champion North Dakota State during its 2025 season. SEMO and NDSU are scheduled to play at Gate City Bank Field at the Fargodome on Sept. 13, 2025. It will be the first meeting between the two programs. The Bison, a member of the Missouri Valley Football Conference, won the FCS national title in 2011, 2012, 2013, 2014, 2015, 2017, 2018, 2019 and 2021. FCS programs may play a 12-game schedule in 2025.

// SEMO Success at a High Level

Southeast Missouri has reached unprecedented success. Since the start of the 2019 calendar year, SEMO teams have won 26 Ohio Valley Conference championships and has graduated its athletes at a rate of 92%. The 26 titles are most of any OVC school during that span. SEMO claimed eight OVC titles in 2022-23 en route to winning its second OVC Commissioner's Cup trophy in three years. The OVC Commissioner's Cub is the symbol of overall athletic excellence in Conferencesponsored championships.

// L.E.A.D. Revival

The Redhawk football program holds a professional development workshop, L.E.A.D. Revival. In 2022-23, Southeast Missouri hosted an event in Cape Girardeau and one in nearby Sikeston, Missouri. The L.E.A.D. Revival is a professional development opportunity based on the leadership within any type of organization or team. Led by SEMO Football Coach Tom Matukewicz, participants learn the art of leadership and building/maintaining a championship culture. Matukewicz delivers three keynote speeches of leadership. Attendees are also involved in discussion groups with SEMO football assistant coaches and student-athletes. All proceeds from the event go toward summer expenses for football student-athletes.

// Redhawks in the NFL

Currently, four players from Southeast Missouri are on active NFL rosters this 2023 season. Defensive back Mike Ford and offensive lineman Drew Forbes are with the Cleveland Browns, wide receiver Kristian Wilkerson is with the Las Vegas Raiders and linebacker Mark Robinson is with the Pittsburgh Steelers.

// Matukewicz Third All-Time in Wins

// Please Read

Paxton DeLaurent's path to Southeast Missouri started with a hand-written letter by his mother, Heather. Heather's letter reached the Cape Girardeau home of Head Coach Tom Matukewicz. When Matukewicz received the letter in his mailbox, the Redhawks began recruiting DeLaurent and later signed him to a National Letter of Intent. Now, DeLaurent

#16 UT MARTIN // NOV. 11

is in his second season as the Redhawks starting quarterback.

// 39 Wins

Since the start of the 2018 season, Southeast Missouri accumulated 39 wins, most in the Ohio Valley Conference during that span.

// Up Next

Southeast Missouri heads to Bryant for its final game of the 2023 regular-season on Nov. 18.

HOUCK PROJECT



First Phase for Houck Multiuse Complex Now Open

hase One of the Houck Project officially opened for Southeast Missouri's home-opener vs. Lindenwood on Sept. 9. On September 24, 2021, the Southeast Missouri State University Board of Governors took bold action to begin the first phase of construction for a new Houck Field.

The first phase includes demolition of the original south grandstand structure and construction of a new south sideline, construction and replacement of the south sideline and grandstand of Houck Field as well as new seating, turf replacement, concession stands, restrooms, ADA access and associated HVAC, mechanical and other systems work.

After demolition of the original structure following the 2021 season, ground was officially broken for Phase One on September 6, 2022 with construction work by Fager-McGee Commercial Construction in progress.

Future Phases

The Houck Multiuse Complex will not be completed with only the first phase of the south sideline. Future phases will include construction of a new central ticketing office and press box with working and premium seating areas.

The North Sideline, where the walls of the limestone quarry will be uncovered to create a one-of- a-kind setting and fan experience that is uniquely Southeast Missouri, will be complete with its own concessions, restrooms and fan amenities.

The full Houck Project will offer not only improved athletic facilities but also needed academic spaces. Construction of a building in the east end zone may include an allied health laboratory, a biology (physiology) lab, a virtual anatomy laboratory, and a life science (biomechanics) laboratory. In addition, the east end zone building may include spaces for sports medicine and athletic training, football operations and premium seating areas for gameday.

Iconic Houck Field

Houck Field is one of the most identifiable landmarks in Southeast Missouri.

For nearly a century, fans have filled the stadium to cheer on SEMO's football and soccer teams. Houck Field has been the stage for some of the most unforgettable memories. To this day, the stadium has served the community well for 91 years. Now, it's time to turn the page to the future with a heightened sense of urgency to rebuild this beloved landmark.

A new stadium will surely help attract top-quality student-athletes to this great university to compete for championships, and it will no doubt create a great environment where the Redhawks will train and compete. Rebuilding the stadium offers fans modern amenities to make the game day experience even more convenient and comfortable.

HONORS & AWARDS/MEDIA INFORMATION

// 2023 Honors & Awards

Captains Paxton DeLaurent, QB Ryan Flournoy, WR Zack Gieg, OL Geno Hess, RB Lawrence Johnson, DB Lunden Manuel, DL Bryce Norman, ILB

Big South-OVC Preseason Players to Watch Geno Hess, RB Ryan Flournoy, WR Paxton DeLaurent, QB Zack Gieg, OL Keandre Booker, OLB Bryce Norman, ILB Steven Lewis, DL Lawrence Johnson, DB Ty Leonard, DB Dalyn McDonald, RS

Athlon Sports Preseason All-Americans Zack Gieg, OL Lawrence Johnson, DB

HERO Sports Preseason All-Americans Geno Hess, RB Zack Gieg, OL Lawrence Johnson, DB

Phil Steele Preseason All-Americans Ryan Flournoy, WR (First-Team) Lawrence Johnson, DB (First-Team) Zack Gieg, OL (Second-Team) Geno Hess, RB (Second-Team) Bryce Norman, ILB (Second-Team)

Stats Perform Preseason All-Americans Zack Gieg, OL (First-Team) Ryan Flournoy, WR (First-Team) Lawrence Johnson, DB (First-Team) Geno Hess, RB (Second-Team) Bryce Norman, ILB (Second-Team)

Bluebloods Preseason All-Americans Ryan Flournoy, WR (First-Team) Zack Gieg, OL (First-Team) Geno Hess, RB (First-Team) Lawrence Johnson, DB (First-Team) Bryce Norman, ILB (Second-Team)

<u>Stats Perform Walter Payton Award Watch List</u> Geno Hess, RB

Buck Buchanan Award Watch List Lawrence Johnson, DB Bryce Norman, ILB

<u>Reese's Senior Bowl Watch List</u> Ryan Flournoy, WR

East-West Shrine Game Watch List Geno Hess, RB Lawrence Johnson, DB



<u>Big South-OVC Offensive Player of the Week</u> Ryan Flournoy, WR (Oct. 23)

Big South-OVC Specialist of the Week Dalyn McDonald, RS (Oct. 30)

Big South-OVC Defensive Player of the Week Bryce Norman, ILB (Nov. 6) // Strategic Communications The Southeast Missouri Strategic Communications Office is always willing to assist the media with their coverage of Redhawk football. All media and credential requests should be made to Assistant Director of Athletics Jeff Honza. Should you need any information, feel free to call anytime, day or night. Honza can be reached at (573) 651-2933 (work) or (618) 528-1145 (mobile).

// In-Season Interview Policy

All of Southeast Missouri's football student-athletes and coaches will be available to the media throughout the 2023 season. Interviews should be arranged through the Southeast Missouri Strategic Communications Office. Interviews with players and coaches will be conducted either by phone or in-person after practice on Tuesdays and Wednesdays during the season. Please let the Strategic Communications Office know at least 24 hours in advance so interview arrangements can be made. Practices generally run from 3:30-5:30 p.m. during the season.

// Credentials

Credentials are required for all media at Houck Field. To request season or single-game credentials, please contact Jeff Honza in the Southeast Missouri Strategic

MEDIA INFORMATION

Communications Office by phone at (573) 651-2933 or email at redhawk1@me.com/ jhonza@semo.edu. Credentials can be picked up at the will call area located at the south side of Houck Field. Southeast Missouri follows the guidelines set forth by the NCAA governing the issuance of credentials. Credentials will be issued to accredited sports writers of daily and weekly newspapers. Photo credentials will be issued to accredited members of the photo media working for newspapers and television stations. All credential requests should come from sports editors, directors or anchors. Any unauthorized use of credentials will result in revocation of credentials issued by Southeast Missouri State University and credential requests will not be honored for future SEMO athletic events.

// No Press Box Space

There is currently no press box space available for media. Southeast Missouri's Strategic Communications Department will make every effort to assist media with their coverage under these challenging circumstances.

// SEMORedhawks.com

Southeast Missouri's official athletics website is updated daily and information on all 15 sports is available. Complete schedules, results, coaches and player bios, and other information can be accessed.

// Postgame Interviews

The Southeast Missouri Strategic Communications staff will make student-athletes available to the media at the conclusion of each game. Postgame press conferences will be held in the Holcomb Success Center across Bellevue Street. Coach Matukewicz's first postgame responsibility after meeting with the team is his live radio show.

// Photographers

Please observe NCAA regulations and shoot from the designated areas assigned at Houck Field. Photographers are not permitted to shoot in the official team areas (20-yard line to 20-yardline). Photographers must display their credentials at all times and shoot from behind the bold red line outside the team areas.

// Live Stats

StatBroadcast Live is the exclusive live statistics platform of Southeast Missouri football. Live stats can be accessed at **Statb.us/I/SEMO**.

// Redhawks on ESPN+

The Ohio Valley Conference and ESPN have a media rights agreement, which includes a minimum of 600 conference events on ESPN+, the multi-sport, direct-to-consumer subscription streaming service from The Walt Disney Company Direct-to-Consumer & International segment and ESPN. Select Southeast Missouri baseball games air live on ESPN+. ESPN+ offers fans thousands of additional live events, on-demand content and original programming not available on ESPN's linear TV or digital networks. ESPN+ is an integrated part of the completely redesigned ESPN App. ESPN+ is also available through ESPN.com.

// Redhawks Radio Network

All Southeast Missouri football games will be broadcast live on the radio at Real Rock 99.3 FM (KCGQ) and online at SEMORedhawks.com. Erik Sean returns for his 24th year as the "Voice of the Redhawks." Sean is the Director of Sports Operations for Mississippi River Radio's eight radio stations in Cape Girardeau. Sean will be assisted by former SEMO quarterback Rick Wieser (color analyst) at all home games. Radio Network Affiliates Real Rock 99.3 FM (KCGQ) (Flagship) ESPN 93.5 FM (K228FX) ESPN 1220 AM (KGIR) ESPN 1470 AM (KMAL)

// Football Radio Show

Southeast Missouri's football radio show will be on Mondays at Wings Etc. with shows at the Cape Girardeau (3047 William Street), Jackson (2003 E. Jackson Blvd.) and Dexter (529 N. Walnut) locations during the season. The radio show airs live from Noon-1 p.m., CT, on ESPN 93.5 FM and 1220 AM each week. You can also watch all of Southeast Missouri's football radio shows live online at SEMOESPN.com.

Radio Show Schedule

August 28 (Cape Girardeau) September 4 (Cape Girardeau) September 11 (Cape Girardeau) September 18 (Jackson) September 25 (Cape Girardeau) October 2 (Jackson) October 9 (Cape Girardeau) October 16 (Dexter) October 23 (Jackson) October 30 (Cape Girardeau) November 6 (Cape Girardeau) November 13 (Jackson) November 20 (Cape Girardeau)

// Big South-OVC Content Gathering Sessions

Zoom sessions with all Ohio Valley Conference and Big South Head Football Coaches will be conducted each week beginning Aug. 29. The sessions will be on Tuesdays during the season. Southeast Missouri's Tom Matukewicz will be on the call from 11:20-11:30 a.m., CT every week. If you have questions or need more information, contact Kyle Schwartz at (615) 690-6685 or kschwartz@ovc.org.

Zoom Link: https://us02web.zoom. us/j/81453291770?pwd=M3U2a3pqY2U1 MjBBM0twVE1URVRadz09



HEAD COACH TOM MATUKEWICZ





TOM MATUKEWICZ

// Head Coach // 10th Year // Fort Hays State, 1997

ove, Effort, Attitude and Discipline (L.E.A.D) are the pillars of Tom Matukewicz's process-driven Southeast Missouri football program which is earning its place in the national spotlight.

Matukewicz begins his 10th year as the Redhawks head coach in 2023. He guided his teams to two Ohio Valley Conference titles (2019, 2022), three NCAA Football **Championship Subdivision** Playoff appearances (2018, 2019, 2022) and the school's only FCS Playoff win (2018). Matukewicz has eight wins over nationallyranked FCS opponents, most of any head coach in SEMO history. He holds the most wins (50) and OVC victories (38) of any head coach during the school's entire NCAA Division I era.

SEMO put together fivestraight winning seasons in OVC play, another program first for Matukewicz. The Redhawks went undefeated in conference play for the first time ever when they finished the 2022 campaign at 5-0. SEMO put together back-to-back nine-win campaigns for the first time in program history when they went 9-4 in each of the 2018 and 2019 seasons. SEMO was a combined 12-1 at home over that span, as well. Additionally, the Redhawks claimed their third nine-win season under Matukewicz in 2022.

Last season, the Redhawks tied for first in the OVC en route to third regular-season crown in program history. SEMO made the NCAA Playoffs for the fourth time and has finished either first or second in the OVC four of the previous five seasons.

SEMO won its final three regular-season games by a combined score of 125-29. The Redhawks also had the best scoring defense (22.6 ppg allowed), total defense (361.1 ypg allowed), rushing offense (225.6 ypg), rushing defense (106.8 ypg allowed), kick return average (23.3 ypr), PAT kicking percentage (53-of-53, 1.000), first down average (23.2 per game), fourth down conversion percentage (11-of-17, 64.7 pct.) and total offense (468.2 ypg) in the OVC during their 2022 championship run.

Nationally, SEMO led the FCS in tackles for loss allowed (3.7

per game) and ranked among the top 10 in fourth down conversion percentage (8th), fumbles lost (6th), sacks allowed (0.92), total offense (8th) and turnovers lost.

Five Redhawks garnered All-America honors, including Geno Hess, Zack Gieg, Lawrence Johnson, Bryce Norman and Paxton DeLaurent. Hess was also named both OVC Male Athlete of the Year and OVC Offensive Player of the Year, while Gieg became SEMO's third Rimington Award winner. In total, SEMO had 14 All-OVC selections, with nine players securing first-team accolades in 2022.

SEMO topped the OVC in kick returns (25.7 ypr), fourth down conversions (10-of-15, 66.7 pct.), opponent fourth down conversions (10-of-23, 43.5, pct.), red zone offense (33-of-33, 1.00 pct.) and red zone defense (31-of-40, 77.5 pct.) in 2021. The Redhawks led the FCS in red zone offense as one of only two teams in the country that converted all of its chances inside the 20-yard line.

In a challenging year brought on by a global COVID-19 pandemic, SEMO finished its abbreviated 2020 season with an overall record of 4-4 and took fourth in the OVC with a 4-3 mark.

Under Matukewicz, SEMO has ranked among the nation's Top-25 teams in the FCS Stats Perform Media or American Football Coaches Association (AFCA) Polls a total of 28 weeks, including two in 2020, 13 in 2019, three in 2018 and 10 in 2022. The Redhawks enter the 2023 season with their highest preseason ranking ever at #9 in the Athlon Sports Top 25.

Every year that Matukewicz has been head coach at SEMO, the Redhawks finished among the top two in the OVC in either red zone defense, sacks, turnover margin, third down defense or interceptions.

In 2020, SEMO led the OVC and rated eighth in the nation in red zone defense. The Redhawks also ranked eighth in the FCS with 10 interceptions.

The 2019 Redhawks topped the OVC and ranked 20th nationally in interceptions (14). SEMO rated second in the league in red zone defense and had 24 takeaways, which ranked third among conference foes.

Matukewicz's 2019 squad claimed a share of the OVC title and advanced to the FCS Playoffs for the second-straight year. The Redhawks went 7-1 in conference play en route to just their second OVC crown in school history and first since 2010.

The Redhawks upended then-#14 Jacksonville State on the road becoming the first team to beat JSU in Jacksonville, Alabama in SEMO's Division I era. Matukewicz became the first head coach to knock off the Gamecocks in backto-back seasons during the school's entire Division I tenure (since 1991). Additionally, the Redhawks ended JSU's 36-game winning streak in OVC play and 32-game winning streak in home

HEAD COACH TOM MATUKEWICZ

regular-season contests.

SEMO's lone conference blemish that year came on the road at Austin Peay, which shared the regularseason championship with the Redhawks. After that, SEMO won its final six games of the season and hoisted the trophy following a 31-24 home victory over rival Murray State. The Redhawks closed out 2019 with a loss to Illinois State during the first round of the FCS Playoffs in Cape Girardeau.

In 2018, SEMO's program turned the corner with a historic season that saw Matukewicz guide the Redhawks to a 9-4 overall record, second-place finish in the OVC and the school's first NCAA FCS Playoff berth in eight years..

The Redhawks knocked off two ranked opponents and posted their first postseason victory when they toppled #15 Stony Brook in the first-ever NCAA Playoff game played at Houck Field.

The Redhawks nearly swept the league's coveted specialty awards as Matukewicz was named OVC Coach of the Year, linebacker Zach Hall was tabbed Defensive Player of the Year and running back Marquis Terry was selected Offensive Player of the Year.

Statistically, the Redhawks led the FCS in turnover margin (+1.85), turnovers gained (36), interceptions (23), blocked punts allowed (0) and fumbles



lost (1). SEMO also led the OVC in 13 different categories.

Along the way, SEMO broke six single-season school records, including points scored (482), points per game (37.1), touchdowns (63), total plays (891) and all-purpose yards (7,094).

Six players earned All-America recognition. Hall, who became SEMO's first player to win the Buck Buchanan National Defensive Player of the Year award, was named to eight All-America teams alone. Forbes, Terry, Bydarrius Knighten, DJ Freeman and Zion Custis were the Redhawks other All-America honorees.

Nine individuals garnered All-OVC accolades. Daniel Santacaterina, Terry, Forbes, Hall and Knighten were firstteam selections, while Clarence Thornton, Justin Swift, Kristian Wilkerson and Lucas Orchard were second-team picks.

SEMO went a perfect 6-0 at home and later won 13 in a row at Houck Field prior to its firstround FCS Playoff loss to Illinois State (Nov. 30, 2019).

Following the 2018 campaign, Matukewicz received a contract extension through Jan. 31, 2023.

"Coach Matukewicz has a special ability to develop young men both on and off the field, said Director rof Athletics Brady Barke. "He is building a championship caliber football program, and we have a great opportunity to build upon our recent success. We have seen firsthand the positive impact that a successful football program can have on our University and community and I'm excited to have him lead our program into the future."

SEMO led the OVC and ranked sixth in the FCS with 37 sacks in 2017. The Redhawks also finished among the top four teams in the league in scoring defense (21.8 ppg allowed), rushing offense (4th, 137.7 ypg), kickoff returns (3rd, 22.8 ypr), punt return average (3rd, 10.1 ypr), sacks allowed (3rd, 14), fourth-down conversions (3rd, 50 pct.), turnover margin (t2nd, +3) and red zone defense (4th, 75 pct.).

Four Redhawks, including Kendall Donnerson (firstteam), Terry (first-team), Hall (second-team) and Forbes (second-team) garnered All-OVC accolades. Donnerson was later drafted by the Green Bay Packers, becoming the first SEMO player to be drafted in 14 years.

In 2016, SEMO lost four games by a combined 12 points en route to finishing with an overall record of 3-8.

The Redhawks ranked third in the OVC in both scoring defense (24.4 ppg allowed) and rushing defense (138.5 ypg allowed), and boasted the league's second-best red zone defense. Five Redhawks, including Chad Meredith (first-team), Alex Knight (first-team), Alex Knight (first-team), Cameron Sanders (first-team), Will Young (second-team) and Jesse Hosket (all-newcomer) earned All-OVC honors.

HEAD COACH TOM MATUKEWICZ

SEMO completed its 2015 campaign ranked among the top three teams in the OVC in rushing offense (2nd, 182.9 ypg), kickoff returns (20.6 ypr), punt return average (3rd, 9.6 ypr), kickoff coverage (2nd, 40.6 net avg.), sacks (2nd, 31), fourth down conversions (2nd, 60 pct.) and turnover margin (1st, +10). The Redhawks 31 sacks were third-most in a season. In addition, SEMO led the league in turnover margin after ranking last in that category the year before. The Redhawks faced four ranked teams and lost four games by a combined 14 points that year.

Individually, Dante Vandeven, Tremane McCullough, Paul McRoberts, Garret Baker, Mike Ford, Knight and Roper Garrett earned All-OVC honors in 2015.

Vandeven was the league's Freshman of the Year, McCullough and McRoberts were first-team selections and Baker, Garrett, Knight and Ford were second-team picks.

McRoberts went on to sign as an undrafted free agent with the Los Angeles Rams and was then signed to the team's active roster on Dec. 23, 2016. McRoberts was on the practice squad for the Canadian Football League's Saskatchewan Roughriders from 2019-21.

Seven others who played under Matukewicz at SEMO are or were in the professional football ranks. Josh Avery (Seattle Seahawks) and Kristian



Wilkerson (Tennessee Titans, New England Patriots) signed as undrafted free agents shortly after the 2019 NFL Draft. Mike Ford (Detroit Lions, Denver Broncos, Atlanta Falcons, Cleveland Browns), Drew Forbes (Cleveland Browns), Wilkerson (Las Vegas Raiders), Johnny King (Indianapolis Colts) and Shabari Davis (Jacksonville Jaguars) are currently on active NFL rosters. Forbes was SEMO's second-highest draft pick in program history. Meanwhile, Kendall Donnerson had stints with the Green Bay Packers, Las Vegas Raiders, Cincinnati Bengals and Carolina Panthers.

A native of Silver Lake, Kansas, Matukewicz hit the ground running during his head coaching debut in 2014.

That year, SEMO celebrated two wins over ranked opponents, beating then-#3 Southeastern Louisiana and then-#20 Tennessee State. Southeastern Louisiana was the highest-ranked opponent SEMO has ever beaten and the 2014 campaign marked the first time the Redhawks knocked off two ranked opponents in one season.

After those wins, SEMO moved to No. 23 in the Oct. 6, 2014 Sports Network Poll, claiming its first Top 25 ranking since the end of the 2010 season.

The Redhawks led the OVC in third down conversion percentage (45.7), fourth down conversion percentage (66.7) and sacks allowed (9). SEMO was also sixth in the FCS in sacks allowed, 13th in fourth down conversion percentage and 14th in third down conversion percentage.

As a team, the Redhawks scored 384 points, their most in a season since 2002.

The excitement of Matukewicz's brick-by-brick approach generated an increase in home attendance during two of his first three seasons as head coach.

Matukewicz coached a total of 60 All-OVC performers, including two OVC Offensive Players of the Year (Terry, Hess), one OVC Male Athlete of the Year (Hess), one OVC Defensive Player of the Year (Hall), one OVC Freshman of the Year (Vandeven), 35 first-team selections and 25 secondteam picks during his first nine years as SEMO's head coach. McRoberts became the first Redhawk player invited to the Reese's Senior Bowl, as well.

Off the field, Matukewicz's program is highly visible in the community and often engages in random acts of kindness. He simply uses goodwill to teach his players valuable life lessons.

SEMO teamed up with the Cape Girardeau Police Department to raise money for the Minority Police Academy Scholarship Fund on Oct. 10, 2020. The event raised \$13,000, which helped fund two scholarships.

In 2015, SEMO partnered with Saint Francis Medical Center to announce a new collaboration,

HEAD COACH TOM MATUKEWICZ

taking the Redhawks' Pink Up efforts to a new level.

As part of a Pink Up Jersey Auction, the football team raised over \$75,000 for breast cancer awareness over a four-year period. The Redhawks donned special pink jerseys, each personalized with a name in honor or memory of a survivor or loved one during this special initiative.

Before its 2016 seasonopener at Memphis, SEMO visited St. Jude Children's Research Hospital. Redhawk players, coaches and support staff toured the amazing facility that leads the way the world understands, treats and defeats childhood cancer and other life-threatening diseases. SEMO donated teddy bears and other items along with a check for over \$500 to St. Jude Children's Research Hospital.

On July 21, 2016, Matukewicz organized a Cops and Hawks flag football game which brought a whole community together in light of shootings in the United States. Redhawk players and local law enforcement officials were teammates in the event which raised \$4,500 for BackStoppers, a non-profit organization that provides needed financial assistance and support to the spouses and dependent children of fallen and injured service members in the line of duty.

During SEMO's 2014 seasonopener against Missouri Baptist, the Redhawk captains took a No. 14 jersey to midfield for the coin toss to honor the memory of Kaden Robert. Robert was a Kelly High School football player who died in an accidental shooting on June, 2014.

A week later, Michael Douglas, a 16-year old from Kansas, accompanied the Redhawks on the sideline for their game against the Jayhawks on Sept. 6, 2014. Douglas was diagnosed with an interstitial lung disease when he was a year old and has to use an oxygen tank. The teenager initially contacted wide receiver Mike Cyliax for an autograph the summer before the 2014 campaign. Once Matukewicz heard the story, he wrote Douglas a letter and invited him to the game.

SEMOt's football program generously donated to the Nolan Weber Believers 5K & Fun Run/ Walk in nearby Jackson. Weber was a soccer player at Jackson High School who fought brain cancer for almost three years (doubling the life expectancy of what his illness normally came with) before he passed away. The contribution went to the Believing Beyond Nolan Weber Foundation that provides financial and/or spiritual/ emotional support to children and their families battling cancer and other catastrophic illnesses.

Matukewicz also presented a check to the parents of Dominic Hooper -- a Scott City teen who tied in February, 2014 from injuries sustained in an ATV accident -- during the team's annual spring game. In 2022-23, Matukewicz organized two L.E.A.D Revival professional development workshops that focus on leadership within any type of organization or team. The event affords participants the opportunity to learn the art of leadership and building/ maintaining a championship culture. Participants also participate in discussion groups with SEMO Football Assistant Coaches and Student-Athletes through this initiative.

A tireless worker, Matukewicz brings energy and passion unlike any other. His commitment to excellence and brick-by-brick mantra have the Redhawks soaring to new heights.

Popularly known as "Coach Tuke," Matukewicz was introduced as SEMO's 13th head coach on Dec. 18, 2013. Matukewicz is used to transforming programs into winners and he did just that as an assistant coach at Northern Illinois and Southern Illinois.

While at NIU, Matukewicz helped lead the Huskies to the Mid-American Conference West title in 2010 and an outright MAC Championship in 2011. Matukewicz was the linebackers coach in 2011 after serving as defensive run-game coordinator for three seasons under thenhead coach Jerry Kill.

Matukewicz reached the pinnacle of his NIU stint when he was interim head coach for the Huskies' trip to the 2010 Humanitarian Bowl after Kill accepted the Minnesota job at the end of the season. He led NIU to a commanding 40-17 victory over Fresno State in that game.

Matukewicz was responsible for coordinating the Huskies' run defense during his first three seasons at NIU. In 2010, the Huskies ranked 24th nationally and third in the MAC in rushing defense, allowing 126.5 yards per game. NIU also had the MAC's No. 1 total defense in 2008 and 2009.

In his first year in DeKalb, Matukewicz was part of a staff that turned NIU into the No. 1 scoring and total defense in the MAC, and one of the top 20 units in the country. The Huskies boasted the secondmost improved scoring defense in the nation in 2008. That year, NIU allowed only 18 points per game, down from 30.8 the previous season. The Huskies ranked 17th nationally in total defense and was fifth in the country in pass defense.

Before that, Matukewicz spent seven seasons at SIU. As linebackers coach and run-game coordinator, he had a big hand in three Missouri Valley Football Conference championships (2003, 2004, 2005) and five NCAA Football Championship Subdivision playoff berths (2003, 2004, 2005, 2006, 2007). Matukewicz was named the 2007 FCS Assistant Coach

HEAD COACH TOM MATUKEWICZ

of the Year by the American Football Coaches Association after helping turn the Salukis into one of the top rushing defenses in the nation. SIU held its opponents to a rushing average below 135 yards per game every year from 2002-07. The Salukis had three of the top-10 rushing defenses in program history during that time.

Matukewicz's 2004 linebacker corps formed the heart of a defense which gave up just 101.7 rushing yards per game, led the nation in scoring defense and allowed 13.2 points per contest. Matukewicz made one more stop at the University of Toledo prior to accepting his first head coaching job at Southeast.

At Toledo, Matukewicz was defensive coordinator and linebackers coach for the 2012 and 2013 seasons.

In 2012, Matukewicz helped guide a defense that ranked among the top 25 in the nation in fourth-down conversion (9th), red-zone defense (10th), interceptions (18th) and turnovers forced (25th). The Rockets went 9-4 and earned a trip to the 2012 Famous Idaho Potato Bowl.

Matukewicz's defense also featured the nation's leading tackler in linebacker Dan Molls. Molls had 166 tackles, earned First-Team All-MAC honors and became Toledo's first Academic All-American in eight years.

Matukewicz completed his undergraduate work at Fort Hays State. He received his bachelor's degree in physical education in 1997 and then earned his master's degree in administration at Pittsburg State.

Matukewicz coached at Fort Hays State (1996-97), Pittsburg State (1997-99), Coffeyville Community College (1999-2000) and Emporia State (2000-01) prior to his NCAA Division I football tenure.

Matukewicz and his wife, Lenna, have two daughters, Georgia and Shelby.

Matukewicz vs. All Opponents

Arkansas State	0-1
Austin Peay	
Central Arkansas	
Dayton	1-1
Eastern Illinois	
Eastern Kentucky	2-6
Fresno State	1-0
Illinois State	0-1
Indiana State	0-2
lowa State	0-1
Jacksonville State	2-5
Kansas	0-2
Kansas State	0-1
Lindenwood	
Memphis	0-1
Missouri	0-3
Missouri Baptist	1-0

Montana	0-1
Montana State	0-1
Murray State	
Nicholls	
Northwestern State	1-0
Robert Morris	0-1
Sam Houston	0-1
Shorter University (Ga.)	0-1
Southeastern Louisiana	1-0
Southern Illinois	4-6
Stony Brook	1-0
Tennessee State	6-2
Tennessee Tech	7-3
UT Martin	5-4
Weber State	0-1
West Virginia State	1-0
Total	55-57

Matukewicz By the Numbers



All-Ohio Valley Conference Selections

35 First-Team Selections 25 Second-Team Selections

Wins

Most among SEMO head coaches during NCAA Division I era.



Conference Wins (OVC/Big South-OVC)

Most among SEMO head coaches.



Weeks in FCS Top-25 Polls

Matukewicz's teams ranked among the Top-25 in either the FCS Stats Perform Media or AFCA Coaches Polls.



Wins by a Senior Class ⁽²⁰¹⁸⁻²⁰²¹⁾

Most of any senior class under a SEMO head coach.



All-Americans

Thirteen players have earned All-America honors with Matukewicz at the helm.



Wins Over Ranked FCS Opponents

Most of any SEMO head coach.



Consecutive Winning OVC Seasons

First time in program history.

9-Win Seasons

2018 (9-4) • 2019 (9-4) • 2022 (9-3) Most of any SEMO head coach.



FCS Playoff Appearances

2018 • 2019 • 2022 Most of any SEMO head coach.



NFL Draft Picks

Kendall Donnerson, LB, 7th Round, Green Bay (2018); Drew Forbes, OL, 6th Round, Cleveland



Ohio Valley Conference Titles

2019 • 2022 Most of any SEMO head coach.

Matukewicz Year-by-Year Records

HEAD COACH TOM MATUKEWICZ

The Matukewicz File

Experience:

Year

1995

1996

1997

1998

1999

2000

2001

2002

2003

2004

2005

2006

2007

2008

2009

2010

2011

2012

2013

2014

2015

2016

2017

2018

2019

2020

2021

2022

2023

29th Year (10th at SEMO)

Hometown:

Silver Lake, Kan.

Birthdate:

August 5, 1973

Alma Mater:

Fort Hays State, 1997

Education:

B.S. Physical Education (Fort Hays State) Master's Administration (Pittsburg State)

Date Hired:

December 18, 2013

Family:

Wife - Lenna Children - Georgia, Shelby

Coaching Experience:

Fort Hays State, DL/ST, 1995-96 Pittsburg State, OT/TE, 1997-98 Coffeyville CC, OT/TE, 1999 Emporia State, DL, 2000 Southern Illinois, LB/Run Game, 2001-07 Northern Illinois, Run Game, 2008-10 Northern Illinois, LB, 2011 Toledo, Defensive Coordinator, 2012-13 Southeast Missouri, Head Coach, 2014-pr.

School Assignment Record **Conference Finish** Fort Hays State D-Line/Special Teams 8-2-2 Fort Hays State D-Line/Special Teams 7-3 Pittsburg State OffensiveTackles/Tight Ends 9-2 Pittsburg State Offensive Tackles/Tight Ends 7-2 Coffeyville CC Offensive Tackles/Tight Ends 5-5 Emporia State Defensive Line 6-5 Southern Illinois LBs/Run-Game Coordinator 1-10 Southern Illinois LBs/Run-Game Coordinator 4-8 Southern Illinois LBs/Run-Game Coordinator 10-2 Southern Illinois LBs/Run-Game Coordinator 10-2 Southern Illinois LBs/Run-Game Coordinator 9-4 Southern Illinois LBs/Run-Game Coordinator 9-4 Southern Illinois LBs/Run-Game Coordinator 12-2 Northern Illinois Run-Game Coordinator 6-7 Northern Illinois Run-Game Coordinator 7-6 Interim Head Coach Northern Illinois 11-3 Northern Illinois Linebackers 11-3 Defensive Coordinator Toledo 9-4 Toledo Defensive Coordinator 7-5 Head Coach 5-7, 3-5 OVC Southeast Missouri t6th Southeast Missouri Head Coach 4-7. 3-4 OVC 5th Southeast Missouri Head Coach 3-8.3-5 OVC 7th Southeast Missouri Head Coach 3-8.3-5 OVC 6th Southeast Missouri Head Coach 9-4, 6-2 OVC 2nd Southeast Missouri Head Coach 9-4, 7-1 OVC t1st Southeast Missouri Head Coach 4-4, 4-3 OVC 4th

Overall Record: 55-57

Southeast MIssouri

Southeast Missouri

Southeast Missouri

Record at Southeast Missouri, 54-57, 41-28 OVC/Big South-OVC (10 years) Record at Northern Illinois, 1-0, win in Humanitarian Bowl credited to Matukewicz (2010) Record as a College Assistant, 147-79-2 (19 years)

Coaching Honors

- 2022 Roy Kidd OVC Coach of the Year
- 2018 Roy Kidd OVC Coach of the Year
- 2007 FCS Assistant Coach of the Year

Assistant Coaches / Football Staff (In the Press Box: Jeromy McDowell, Skyler Cavanaugh, Ricky Coon, Jo Jackson, Cade Brister)

Head Coach

Head Coach

Head Coach



Jeromy McDowell Offensive Coord./QB Sixth Year



Outside Linebackers First Year



Defensive Coordinator Second Year



Seventh Year

Defensive Backs

First Year

Cole Cook Tight Ends First Year



Justin Drudik Off. Pass Game/WR Sixth Year



Desmond Noird Recruiting First Year



Kevon Beckwith Defensive Line First Year



Brett Blackman **Director of Operations** Fifth Year



4-7 4-2 OVC

9-3, 5-0 OVC

4-5, 3-1 BS-OVC

t2nd

t1st

Lucas Orchard Offensive Line Second Year



Brett Revnolds Graduate Assistant Operations



Running Backs

Skyler Cavanaugh

Graduate Assistant

Offense

Second Year



Postseason

NCAA Division II Playoffs

NCAA FCS Playoffs

NCAA FCS Playoffs

Independence Bowl

International Bowl

Humanitarian Bowl

GoDaddy.com Bowl

NCAA FCS Playoffs (Quarterfinals)

NCAA FCS Playoffs (Quarterfinals)

NCAA FCS Playoffs (Semifinals)

(win credited to Matukewicz)

Famous Idaho Potato Bowl

NCAA FCS Playoffs (Second Round)

NCAA FCS Playoffs (First Round)

NCAA FCS Playoffs (First Round)

Connor Benado Inside LB/Specialists Second Yea



Cade Brister Def. Quality Control/ Video Coordinator

FOLLOW THE REDHAWKS AT SEMOREDHAWKS.COM

NUMERICAL ROSTER

No Name

	2							
<u>No.</u>	<u>Name</u>	Pos.	<u>Ht.</u>	Wt.	<u>Cl.</u>	<u>Years Remaining</u>	<u>Hometown</u>	High School/Previous College
0	Keandre Booker	OLB	6-3	240	Sr.	2	Moss Point, Miss.	Moss Point
1	Ryan Flournoy	WR	6-2	205	Sr.	1	Hazelcrest, Ill.	Homewood-Flossmor/Iowa Western CC
2	Joedrick Lewis	CB	5-11	185	Jr.	2	Houston, Texas	Macarthur/Trinity Valley CC
2	Jackson Bray	WR	5-11	185	Fr.	4	Nixa, Mo.	Nixa
3	Damoriea Vick	WR	6-3	210	Sr.	1	Oklahoma City, Okla.	Westmoore/Missouri State
3	Logan Bruns	K	6-1	200	So.	4	Jackson, Mo.	Jackson
4	Christian Fuhrman	ILB	6-1	235	Jr.	2	Mesa, Ariz.	Queen Creek/Garden City CC
4	Josh Jackson	QB	6-5	215	Fr.	4	Chattanooga, Tenn.	Tyner Academy
5	Ty Leonard	CB	6-0	180	Sr.	2	Louisville, Ky.	Butler
5	Darrell Smith	RB	5-11	205	Sr.	1	Alton, III.	Alton/College of DuPage
6	Geno Hess	RB	5-8	225	Gr.	1	Peoria, III.	Peoria
6	Henry Pickens III	CB	6-1	175	So.	3	Belle Glade, Fla.	Palmetto Prep Academy (S.C.)
7	Lawrence Johnson	S	6-0	205	Gr.	1	St. Louis, Mo.	Riverview Gardens
8	Eric Ivory, Jr.	DB	6-0	188	So.	3	Vienna, Ga.	Crisp County
9	Keveon Robbins	RB	6-0	205	So.	3	Sparta, Ga.	Hancock Central
9	Carter Hensley	QB	6-4	215	Fr.	4	Rogers, Ark.	Heritage
10	Paxton DeLaurent	QB	6-5	220	Jr.	2	Camdenton, Mo.	Camdenton/Central Methodist
10	Dony'e Taylor	DB	6-1	200	Jr.	2	Cape Girardeau, Mo.	Central
11	Patrick Heitert	QB	6-0	215	So.	4	St. Louis, Mo.	Christian Brothers College
	Mike Matthews	ILB	6-1	245	50. Sr.	4		5
11							Fayetteville, N.C.	Jack Britt
12	Sam Cook	OLB	6-4	228	Jr.	2	Neosho, Mo.	Neosho/Western Illinois
12	Greg Menne	QB	6-2	220	Fr.	4	Independence, Mo.	Fort Osage
13	Mali Walton	ILB	6-0	220	Jr.	3	St. Louis, Mo.	Parkway South
14	Dalyn McDonald	WR	5-11	185	Sr.	1	Gautier, Miss.	Gautier/Southwest Mississippi CC
15	Garrett Todd	WR	5-10	175	Sr.	2	Lebanon, Tenn.	Wilson Central
15	Demarkus Brown	DB	6-1	175	Fr.	4	Griffin, Ga.	Griffin
16	Jeremy Walton	OLB	6-1	240	So.	3	Gurnee, Ill.	Warren Township/Trinity International
17	Kyron Downing	WR	5-10	180	So.	4	Vinita, Okla.	Vinita
17	Chris Matlock	DB	5-6	175	Fr.	4	Poplar Bluff, Mo.	Poplar Bluff
18	Carson Smith	WR	6-5	205	So.	4	Eureka, Mo.	Eureka
18	Khalani Riddick	DB	6-0	195	So.	3	Elk Grove, Calif.	Elk Grove/Sacramento City College
19	Danny Joiner	TE	6-3	250	So.	3	Kansas City, Mo.	North Kansas City/Army
20	Q'Nairies Anderson	RB	5-11	200	Sr.	2	Charleston, Mo.	Charleston
21	Camani Cobbs	DB	6-1	180	Fr.	4	McDonough, Ga.	Eagle's Landing
22	Jaleel Chambliss	DB	6-3	180	Fr.	4	Griffin, Ga.	Griffin
23	DJ Delmore	DB	5-11	180	Fr.	4	Baton Rouge, La.	Woodlawn
24	JaQori Williams	S	6-0	190	Jr.	2	Millbrook, Ala.	Stanhope Elmore/Dodge City CC
25	Slade Dollar	ILB	6-2	220	So.	3	Naples, Fla.	Naples
26	Zi'kef Johnson	DB	6-1	178	So.	3	Sumter, S.C.	Westwood/Independence CC
27	Aquarius Winston, Jr.	DB	6-1	200	So.	4	Southaven, Miss.	Southaven
28	Amare Townsend	DB	6-1	170	Fr.	4	Louisville, Ky.	DuPont Manual
29	Antonio Taylor	S	5-11	185	Jr.	3	Ellenwood, Ga.	Cedar Grove
30	Judd Cunningham	ILB	6-0	215	So.	3	Farmington, Mo.	Farmington
31	Devin Wills	RB	5-11	205	30. Jr.	3	Mascoutah, III.	Mascoutah/Missouri Baptist
32	Bryce Norman	ILB	6-0	203	Jr.	2	Jackson, Mo.	Jackson
33	Mitchell Sellers	TE	6-5	250	Jr.	2		
							Paradise, Texas	Paradise/Southern Mississippi
34	Dylan Schnitzler	RB	5-8	190	So.	3	Festus, Mo.	Jefferson
35	Jackson Hills	OLB	6-6	230	Fr.	4	Sullivan, Ind.	Sullivan
36	Cole Ruble	RB	5-10	200	Fr.	4	Imperial, Mo.	Seckman
37	Skyler Young	RB	5-10	205	Fr.	4	Osceola, Ark.	Osceola
38	Joel Logan	OLB	6-3	220	So.	4	Helena, Ala.	Helena
39	Adam Heston	Р	6-1	215	Jr.	2	Sewell, N.J.	St. Augustine Prep/Eastern Michigan
41	Jenson Walker	LS	6-3	235	Sr.	2	Holly, Mich.	Holly
42	Collin Williams	OLB	6-3	230	So.	4	Kansas City, Mo.	Bishop Miege
43	Nolan Reed	TE	6-3	240	So.	4	Bonne Terre, Mo.	North County
44	Jacob Morrissey	ILB	6-0	225	Sr.	2	Edwardsville, Ill.	Edwardsville
45	Andrew Civey	TE	6-3	240	Fr.	4	Bonne Terre, Mo.	North County
46	Joe Bowman	K/P	6-0	180	So.	4	Carlsbad, Calif.	La Costa Canyon/Oregon State
48	Latrevion Thompson	OLB	6-2	230	So.	3	Kennett, Mo.	Kennett
49	DC Pippin	К	6-0	195	Sr.	3	Springfield, Ill.	Springfield
50	Lunden Manuel	DL	6-2	300	Sr.	2	Cordova, Tenn.	St. Benedict at Auburndale
51	Kingston Kamal	OLB	6-4	245	Fr.	4	Jacksonville Beach, Fla.	Ponte Vedra
52	Temidayo Odugbemi	ILB	6-1	230	Fr.	4	Dallas, Ga.	Paulding County
53	Otto Kyler	ILB	6-2	220	So.	4	Zionsville, Ind.	Zionsville
54	Marshakie Applewhite	OL	6-3	300	Jr.	2	Itta Bena, Miss.	Greenwood/Jones CC
55	Nasim Cairo	DL	6-2	250	So.	3	Edwardsville, Ill.	Edwardsville
55 56	Zack Gieg	OL	6-1	230	50. Sr.	1	Morgan Hill, Calif.	Valley Christian/Fresno State
57	Trenton Lathum	ILB	5-11	290 215	Fr.	4	Scott City, Mo.	Scott City
57 59	Logan Leftrick	P	5-11 6-1	215	Fr. Fr.	4	Springfield, Tenn.	Springfield
59	Logan Lennick	I	0-1	220	171.	+	opinigneia, renn.	opinigneiu

NUMERICAL ROSTER

60	AJ Laux	OL	6-4	290	Sr.	3	Gilbe
61	Ja'Mian Golden	DL	6-3	260	So.	4	Parm
63	Zach Hudson	OL	6-4	320	Fr.	4	Impe
64	Chris Frye	OL	6-2	290	So.	4	Kans
65	Tony Failla	OL	6-2	290	So.	4	Omał
66	McKel Brumfield	OL	6-0	320	So.	3	Farm
68	Kayson King	OL	6-2	250	Fr.	4	Popla
69	Kobe Sixkiller	OL	6-1	305	Jr.	2	Jay, C
70	Ethan Hatton	OL	6-3	310	Fr.	4	Mem
71	Tyson Miller	OL	6-5	290	So.	4	Lafay
72	Jamarcus Hill	OL	6-5	290	So.	4	Jeffe
73	Trey Gibbs	OL	6-3	285	So.	3	Jenk
74	Kaleb Pearley	OL	6-5	300	Fr.	4	Meta
75	Clive Truschel	OL	6-3	290	Gr.	1	Clovi
76	Bryce Chrestman	OL	6-5	260	Fr.	4	Ponto
77	Rashad Turner	OL	6-5	305	So.	4	St. Lo
78	Demoni Taylor	OL	6-4	255	Fr.	4	Radc
80	Jacques Wyatt	WR	6-6	190	Fr.	4	Clark
81	Donnie Cheers	WR	6-2	185	Fr.	4	Mario
82	Demetrion Cannon	WR	6-1	205	Fr.	4	St. Lo
83	Jack Clinkenbeard	WR	5-11	200	So.	3	Sprin
84	Anthony Westervelt	WR	6-2	200	Fr.	4	Impe
85	Octavius Henderson	WR	6-3	185	So.	4	Nash
86	Luke Adams	WR	5-11	185	Fr.	4	Sulliv
87	Braden Thompson	TE	6-4	260	So.	3	Nebr
88	Dorian Anderson	WR	6-7	200	Jr.	3	Oakla
89	Jaylan West	WR	6-3	180	So.	3	Mario
90	Servhant Counsellor	DL	6-4	280	Fr.	4	Tulsa
91	LaWilliam Holmes	DL	6-2	300	Sr.	1	Carth
92	Jaylon Stone	DL	6-2	305	Fr.	4	Athe
93	Jehchys Brown	DL	6-2	295	Fr.	4	Centi
94	Harris Adams	DL	6-3	320	Jr.	3	Dicks
95	Sam Keeper	DL	6-1	275	Jr.	3	St. Lo
96	Michael Bradley	DL	6-0	260	Sr.	3	St. Lo
97	Caleb Webb	DL	5-11	275	So.	3	Mem
98	Michael Jamerson	DL	6-2	290	So.	3	Tulsa
99	Steven Lewis	DL	6-1	275	Sr.	2	Ponti

Head Coach:

Tom Matukewicz (10th Year - Fort Hays State, 1997)

Assistant Coaches

Jeromy McDowell (Offensive Coordinator/Quarterbacks - Central Methodist, 2005) Ricky Coon (Defensive Coordinator - Bethel College, 2005) Ray Smith (Defensive Pass Game Coordinator - Northern Illinois, 2006) Justin Drudik (Offensive Pass Game Coordinator/Wide Receivers - Nebraska-Kearney, 2012) Lucas Orchard (Offensive Line - Southeast Missouri, 2018) Cole Cook (Tight Ends - North Carolina State, 2018) Cole Cook (Tight Ends - North Carolina State, 2017) Connor Benado (Inside Linebackers/Specialists - MidAmerica Nazarene, 2015) Quin Jones (Outside Linebackers - Stephen F. Austin, 2019) Kevon Beckwith (Defensive Line - Louisiana-Lafayette, 2015) Jo Jackson (Cornerbacks - Florida Tech, 2018) Desmod Noird (Recruiting Coordinator/Assistant Wide Receivers - Florida A&M, 2017) Cade Brister (Defensive Quality Control/Video Coordinator - Lindenwood, 2022) Skyler Cavanaugh (Graduate Assistant Offense)

Additional Football Staff

Brett Blackman (Director of Operations & Equipment) Ryan Napoli (Director of Sports Performance) Ben Fox (Sports Medicine) Brayden Hull (Graduate Assistant Sports Performance) Drew Brenowitz (Graduate Assistant Operations) Izeal Terrell (Student Assistant) Ja'Kobe Watkins (Student Assistant) Caleb Williams (Student Assistant)

ert. Ariz. na. Mo. erial, Mo. sas City, Mo. aha. Neb. nington, W.Va. lar Bluff, Mo. Okla. nphis, Tenn. yette, Ind. erson, Ga. ks, Okla. airie. La. vis, Calif. totoc, Miss. ouis, Mo. cliff, Ky. ksville, Tenn. ion, Ark. ouis. Mo. ngfield, Mo. erial, Mo. hville, Tenn. ivan. Ind. raska City, Neb. land, Tenn. ion, Ark. a. Okla. thage, Miss. ens, Ga. tralia, III. son Tenn ouis, Mo. ouis, Mo. nphis, Tenn. a, Okla. Pontiac, III.

Higley New Madrid County Central Seckman Lincoln Prep Millard West North Marion Poplar Bluff Jay/Northeastern Oklahoma A&M Lausanne Collegiate School Lafayette Jefferson Jefferson Jenks/Northeastern Oklahoma A&M Archbishop Rummel Clovis West/Fresno State Pontotoc Carnahan North Hardin Clarksville Academy Marion De Smet Jesuit Glendale Seckman Goodpasture Christian School Sullivan Nebraska City Oakland/Shorter University Rivercrest Will Rogers College Louisville/Copiah-Lincoln CC Clarke Central Centralia Nashville Christian Cardinal Ritter Bayless/College of DuPage Cordova Owasso Pontiac

Total Squad Members	106
Seniors	21
Graduate	3
Juniors	17
Sophomores	
Freshmen	32

Pronunciation Guide

Q'Nairies Anderson CUE-nair-ee-us
Jehchys Brownjeh-KYE-us
Nasim Cairona-seem CARE-oh
Andrew Civeysiv-ee
Camani CobbsKUH-mon-ee
Paxton DeLaurentduh-lore-ent
Ryan FlournoyFLOOR-noy
Zack Gieggig
Ja'Mian Goldenja-myan
Zi'kef Johnsonzye-KEEF
Kingston KamalKUH-mall
Greg Mennemany
Temidayo Odugbemi tem-ee-dye-oh
oh-do-bem-ee
Khalani RiddickKUH-lawn-ee
Clive Truscheltruh-shell
Damoriea Vickduh-MORE-ee-ay

ALPHABETICAL ROSTER

	-							
<u>No.</u>	Name	Pos.	<u>Ht.</u>	Wt.	<u>Cl.</u>	Years Remaining	<u>Hometown</u>	High School/Previous College
94	Harris Adams	DL	6-3	320	Jr.	3	Dickson, Tenn.	Nashville Christian
86	Luke Adams	WR	5-11	185	Fr.	4	Sullivan, Ind.	Sullivan
88	Dorian Anderson	WR	6-7	200	Jr.	3	Oakland, Tenn.	Oakland/Shorter University
20	Q'Nairies Anderson	RB	5-11	200	Sr.	2	Charleston, Mo.	Charleston
54	Marshakie Applewhite	OL	6-3	300	Jr.	2	Itta Bena, Miss.	Greenwood/Jones CC
0	Keandre Booker	OLB	6-3	240	Sr.	2	Moss Point, Miss.	Moss Point
46	Joe Bowman	K/P	6-0	180	So.	4	Carlsbad, Calif.	La Costa Canyon/Oregon State
96	Michael Bradley	DL	6-0	260	Sr.	3	St. Louis, Mo.	Bayless/College of DuPage
2	Jackson Bray	WR	5-11	185	Fr.	4	Nixa, Mo.	Nixa
15	Demarkus Brown	DB	6-1	175	Fr.	4	Griffin, Ga.	Griffin
93	Jehchys Brown	DL	6-2	295	Fr.	4	Centralia, Ill.	Centralia
66	McKel Brumfield	OL	6-0	320	So.	3	Farmington, W.Va.	North Marion
3	Logan Bruns	К	6-1	200	So.	4	Jackson, Mo.	Jackson
55	Nasim Cairo	DL	6-2	250	So.	3	Edwardsville, Ill.	Edwardsville
82	Demetrion Cannon	WR	6-1	205	Fr.	4	St. Louis, Mo.	De Smet Jesuit
22	Jaleel Chambliss	DB	6-3	180	Fr.	4	Griffin, Ga.	Griffin
81	Donnie Cheers	WR	6-2	185	Fr.	4	Marion, Ark.	Marion
76	Bryce Chrestman	OL	6-5	260	Fr.	4	Pontotoc, Miss.	Pontotoc
45	Andrew Civey	TE	6-3	240	Fr.	4	Bonne Terre, Mo.	North County
83	Jack Clinkenbeard	WR	5-11	200	So.	3		Glendale
							Springfield, Mo.	
21	Camani Cobbs	DB	6-1	180	Fr.	4	McDonough, Ga.	Eagle's Landing
12	Sam Cook	OLB	6-4	228	Jr.	2	Neosho, Mo.	Neosho/Western Illinois
90	Servhant Counsellor	DL	6-4	280	Fr.	4	Tulsa, Okla.	Will Rogers College
30	Judd Cunningham	ILB	6-0	215	So.	3	Farmington, Mo.	Farmington
10	Paxton DeLaurent	QB	6-5	220	Jr.	2	Camdenton, Mo.	Camdenton/Central Methodist
23	DJ Delmore	DB	5-11	180	Fr.	4	Baton Rouge, La.	Woodlawn
25	Slade Dollar	ILB	6-2	220	So.	3	Naples, Fla.	Naples
17	Kyron Downing	WR	5-10	180	So.	4	Vinita, Okla.	Vinita
65	Tony Failla	OL	6-2	290	So.	4	Omaha, Neb.	Millard West
1	Ryan Flournoy	WR	6-2	205	Sr.	1	Hazelcrest, Ill.	Homewood-Flossmor/Iowa Western CC
64	Chris Frye	OL	6-2	290	So.	4	Kansas City, Mo.	Lincoln Prep
4	Christian Fuhrman	ILB	6-1	235	Jr.	2	Mesa, Ariz.	Queen Creek/Garden City CC
73	Trey Gibbs	OL	6-3	285	So.	3	Jenks, Okla.	Jenks/Northeastern Oklahoma A&M
56	Zack Gieg	OL	6-1	290	Sr.	1	Morgan Hill, Calif.	Valley Christian/Fresno State
61	Ja'Mian Golden	DL	6-3	260	So.	4	Parma, Mo.	New Madrid County Central
70	Ethan Hatton	OL	6-3	310	Fr.	4	Memphis, Tenn.	Lausanne Collegiate School
11	Patrick Heitert	QB	6-0	215	So.	4	St. Louis, Mo.	Christian Brothers College
85	Octavius Henderson	WR	6-3	185	So.	4	Nashville, Tenn.	Goodpasture Christian School
9	Carter Hensley	QB	6-4	215	Fr.	4	Rogers, Ark.	Heritage
6	Geno Hess	RB	5-8	225	Gr.	1	Peoria, III.	Peoria
39	Adam Heston	P	6-1	215	Jr.	2	Sewell, N.J.	St. Augustine Prep/Eastern Michigan
72	Jamarcus Hill	OL	6-5	290	So.	4	Jefferson, Ga.	Jefferson
35	Jackson Hills	OLB	6-6	290	50. Fr.	4	Sullivan, Ind.	Sullivan
							,	
91	LaWilliam Holmes	DL	6-2	300	Sr.	1	Carthage, Miss.	Louisville/Copiah-Lincoln CC
63	Zach Hudson	OL	6-4	320	Fr.	4	Imperial, Mo.	Seckman
8	Eric Ivory, Jr.	DB	6-0	188	So.	3	Vienna, Ga.	Crisp County
4	Josh Jackson	QB	6-5	215	Fr.	4	Chattanooga, Tenn.	Tyner Academy
98	Michael Jamerson	DL	6-2	290	So.	3	Tulsa, Okla.	Owasso
7	Lawrence Johnson	S	6-0	205	Gr.	1	St. Louis, Mo.	Riverview Gardens
26	Zi'kef Johnson	DB	6-1	178	So.	3	Sumter, S.C.	Westwood/Independence CC
19	Danny Joiner	TE	6-3	250	So.	3	Kansas City, Mo.	North Kansas City/Army
51	Kingston Kamal	OLB	6-4	245	Fr.	4	Jacksonville Beach, Fla.	Ponte Vedra
95	Sam Keeper	DL	6-1	275	Jr.	3	St. Louis, Mo.	Cardinal Ritter
68	Kayson King	OL	6-2	250	Fr.	4	Poplar Bluff, Mo.	Poplar Bluff
53	Otto Kyler	ILB	6-2	220	So.	4	Zionsville, Ind.	Zionsville
60	AJ Laux	OL	6-4	290	Sr.	3	Gilbert, Ariz.	Higley
57	Trenton Lathum	ILB	5-11	215	Fr.	4	Scott City, Mo.	Scott City
59	Logan Leftrick	Р	6-1	225	Fr.	4	Springfield, Tenn.	Springfield
5	Ty Leonard	CB	6-0	180	Sr.	2	Louisville, Ky.	Butler
2	Joedrick Lewis	CB	5-11	185	Jr.	2	Houston, Texas	Macarthur/Trinity Valley CC
99	Steven Lewis	DL	6-1	275	Sr.	2	Pontiac, III.	Pontiac
38	Joel Logan	OLB	6-3	220	So.	4	Helena, Ala.	Helena
50	Lunden Manuel	DL	6-2	300	Sr.	2	Cordova, Tenn.	St. Benedict at Auburndale
17	Chris Matlock	DB	5-6	175	Fr.	4	Poplar Bluff, Mo.	Poplar Bluff
17	Mike Matthews	ILB	5-0 6-1	245	Sr.	4	Fayetteville, N.C.	Jack Britt
						1		
14 12	Dalyn McDonald	WR	5-11	185	Sr.		Gautier, Miss.	Gautier/Southwest Mississippi CC
12	Greg Menne	QB	6-2	220	Fr.	4	Independence, Mo.	Fort Osage
71	Tyson Miller	OL	6-5	290	So.	4	Lafayette, Ind.	Lafayette Jefferson
44	Jacob Morrissey	ILB	6-0	225	Sr.	2	Edwardsville, Ill.	Edwardsville

ALPHABETICAL ROSTER

32	Bryce Norman	ILB	6-0	220	Jr.	2	Ja
52	Temidayo Odugbemi	ILB	6-1	230	Fr.	4	D
74	Kaleb Pearley	OL	6-5	300	Fr.	4	Μ
6	Henry Pickens III	CB	6-1	175	So.	3	B
49	DC Pippin	К	6-0	195	Sr.	3	S
43	Nolan Reed	TE	6-3	240	So.	4	B
18	Khalani Riddick	DB	6-0	195	So.	3	El
9	Keveon Robbins	RB	6-0	205	So.	3	S
36	Cole Ruble	RB	5-10	200	Fr.	4	In
34	Dylan Schnitzler	RB	5-8	190	So.	3	Fe
33	Mitchell Sellers	TE	6-5	250	Jr.	2	Pa
69	Kobe Sixkiller	OL	6-1	305	Jr.	2	Ja
18	Carson Smith	WR	6-5	205	So.	4	E
5	Darrell Smith	RB	5-11	205	Sr.	1	A
92	Jaylon Stone	DL	6-2	305	Fr.	4	A
29	Antonio Taylor	S	5-11	185	Jr.	3	El
78	Demoni Taylor	OL	6-4	255	Fr.	4	R
10	Dony'e Taylor	DB	6-1	200	Jr.	2	С
87	Braden Thompson	TE	6-4	260	So.	3	N
48	Latrevion Thompson	OLB	6-2	230	So.	3	K
15	Garrett Todd	WR	5-10	175	Sr.	2	Le
28	Amare Townsend	DB	6-1	170	Fr.	4	L
75	Clive Truschel	OL	6-3	290	Gr.	1	С
77	Rashad Turner	OL	6-5	305	So.	4	St
3	Damoriea Vick	WR	6-3	210	Sr.	1	0
41	Jenson Walker	LS	6-3	235	Sr.	2	Н
16	Jeremy Walton	OLB	6-1	240	So.	3	G
13	Mali Walton	ILB	6-0	220	Jr.	3	St
97	Caleb Webb	DL	5-11	275	So.	3	Μ
89	Jaylan West	WR	6-3	180	So.	3	Μ
84	Anthony Westervelt	WR	6-2	200	Fr.	4	In
42	Collin Williams	OLB	6-3	230	So.	4	K
24	JaQori Williams	S	6-0	190	Jr.	2	Μ
31	Devin Wills	RB	5-11	205	Jr.	3	Μ
27	Aquarius Winston, Jr.	DB	6-1	200	So.	4	S
80	Jacques Wyatt	WR	6-6	190	Fr.	4	С
37	Skyler Young	RB	5-10	205	Fr.	4	0

Head Coach:

Tom Matukewicz (10th Year - Fort Hays State, 1997)

Assistant Coaches

Jeromy McDowell (Offensive Coordinator/Quarterbacks - Central Methodist, 2005) Ricky Coon (Defensive Coordinator - Bethel College, 2005) Ray Smith (Defensive Pass Game Coordinator - Northern Illinois, 2006) Justin Drudik (Offensive Pass Game Coordinator/Wide Receivers - Nebraska-Kearney, 2012) Lucas Orchard (Offensive Line - Southeast Missouri, 2018) Cuke Berblinger (Running Backs - Emporia State, 2018) Cole Cook (Tight Ends - North Carolina State, 2017) Connor Benado (Inside Linebackers/Specialists - MidAmerica Nazarene, 2015) Quin Jones (Outside Linebackers - Stephen F. Austin, 2019) Kevon Beckwith (Defensive Line - Louisiana-Lafayette, 2015) Jo Jackson (Cornerbacks - Florida Tech, 2018) Desmod Noird (Recruiting Coordinator/Assistant Wide Receivers - Florida A&M, 2017) Cade Brister (Defensive Quality Control/Video Coordinator - Lindenwood, 2022) Skyler Cavanaugh (Graduate Assistant Offense)

Additional Football Staff

Brett Blackman (Director of Operations & Equipment) Ryan Napoli (Director of Sports Performance) Ben Fox (Sports Medicine) Brayden Hull (Graduate Assistant Sports Performance) Drew Brenowitz (Graduate Assistant Operations) Izeal Terrell (Student Assistant) Ja'Kobe Watkins (Student Assistant) Caleb Williams (Student Assistnat)

Jackson, Mo. Dallas, Ga. Vetairie La Belle Glade, Fla. Springfield, III. Bonne Terre, Mo. Elk Grove, Calif. Sparta. Ga. mperial, Mo. estus, Mo. Paradise, Texas Jay, Okla. Eureka, Mo. Alton, III. Athens, Ga. Ellenwood, Ga. Radcliff, Ky. Cape Girardeau, Mo. Nebraska City, Neb. Kennett, Mo. ebanon, Tenn. _ouisville, Ky. Clovis. Calif. St. Louis, Mo. Oklahoma City, Okla. Holly, Mich. Gurnee. III. St. Louis, Mo. Memphis, Tenn. Marion, Ark. mperial. Mo. Kansas City, Mo. Millbrook, Ala. Mascoutah, III. Southaven, Miss. Clarksville, Tenn. Osceola, Ark.

Jackson Paulding County Archbishop Rummel Palmetto Prep Academy (S.C.) Springfield North County Elk Grove/Sacramento City College Hancock Central Seckman Jefferson Paradise/Southern Mississippi Jay/Northeastern Oklahoma A&M Eureka Alton/College of DuPage Clarke Central Cedar Grove North Hardin Central Nebraska Citv Kennett Wilson Central DuPont Manual Clovis West/Fresno State Carnahan Westmoore/Missouri State Holly Warren Township/Trinity International Parkway South Cordova Rivercrest Seckman Bishop Miege Stanhope Elmore/Dodge City CC Mascoutah/Missouri Baptist Southaven Clarksville Academy Osceola

Total Squad Members	106
Seniors	21
Graduate	3
Juniors	17
Sophomores	36
Freshmen	32

Pronunciation Guide

Q'Nairies Anderson	CUE-nair-ee-us
Jehchys Brown	jeh-KYE-us
Nasim Cairo	na-seem CARE-oh
Andrew Civey	siv-ee
Camani Cobbs	KUH-mon-ee
Paxton DeLaurent	duh-lore-ent
Ryan Flournoy	FLOOR-noy
Zack Gieg	gig
Ja'Mian Golden	ja-myan
Zi'kef Johnson	zye-KEEF
Kingston Kamal	KUH-mall
Greg Menne	many
Temidayo Odugber	nitem-ee-dye-oh
	oh-do-bem-ee
Khalani Riddick	KUH-lawn-ee
Clive Truschel	truh-shell
Damoriea Vick	duh-MORE-ee-ay

DEPTH CHART / UT MARTIN GAME

Offense

Left Tackle

- 75 Clive Truschel // 6-3 // 290 // Gr. // Clovis, Calif. (Fresno State)
- 72 Jamarcus Hill // 6-5 // 290 // So. // Jefferson, Ga. (Jefferson H.S.)

Left Guard

71 Tyson Miller // 6-5 // 290 // R-Fr. // Lafayette, Ind. (Lafayette Jefferson H.S.) 75 Clive Truschel // 6-3 // 290 // Gr. // Clovis, Calif. (Fresno State)

Center

- 56 Zack Gieg // 6-1 // 290 // Sr. // Morgan Hill, Calif. (Fresno State)*
- 65 Tony Failla // 6-2 // 290 // So. // Omaha, Neb. (Millard West H.S.)

Right Guard

- 69 Kobe Sixkiller // 6-1 // 305 // Jo. // Jay, Okla. (Northeastern Oklahoma A&M)*
- 64 Chris Frye // 6-2 // 290 // So. // Kansas City, Mo. (Lincoln Prep H.S.)

Right Tackle

- 77 Rashad Turner // 6-5 // 305 // So. // St. Louis, Mo. (Carnahan H.S.)
- 54 Marshakie Applewhite // 6-3 // 300 // Jr. // Itta Bena, Miss. (Jones CC)

Tight End

- 19 Danny Joiner // 6-3 // 250 // So. // Kansas City, Mo. (Army)
- 33 Mitchell Sellers // 6-5 // 250 // Jr. // Paradise, Texas (Southern Mississippi) OR -
- 43 Nolan Reed // 6-3 // 240 // R-Fr. // Bonne Terre, Mo. (North County H.S.)

Quarterback

- 11 Patrick Heitert // 6-0 // 215 // So. // St. Louis, Mo. (Christian Brothers College H.S.)
- 12 Greg Menne // 6-2 // 220 // Fr. // Independence, Mo. (Fort Osage H.S.) OR -
- 4 Josh Jackson // 6-5 // 215 // Fr. // Chattanooga, Tenn. (Tyner Academy)

Tailback

- 6 Geno Hess // 5-8 // 225 // Gr. // Peoria, III. (Peoria H.S.)*
- 9 Keveon Robbins // 6-0 // 205 // So. // Sparta, Ga. (Hancock Central H.S.)

Wide Receiver

- 1 Ryan Flournoy // 6-2 // 205 // Sr. // Hazelcrest, Ill. (Iowa Western CC)
- 15 Garrett Todd // 5-10 // 175 // Sr. // Lebanon, Tenn. (Wilson Central H.S.)

Wide Receiver

- 83 Jack Clinkenbeard // 5-11 // 200 // So. // Springfield, Mo. (Glendale H.S.)
- 17 Kyron Downing // 5-10 // 180 // R-Fr. // Vinita, Okla. (Vinita H.S.)

Wide Receiver

- 14 Dalyn McDonald // 5-11 // 185 // Sr. // Gautier, Miss. (Southwest Mississippi CC)
 88 Dorian Anderson // 6-7 // 200 // Jr. // Oakland, Tenn. (Shorter University)
- Donan Anderson // o-/ // 200 // Jr. // Oakland, Tenn. (Shorter University)

Placekicker

- 49 DC Pippin // 6-0 // 195 // Sr. // Springfield, Ill. (Springfield H.S.)*
- 46 Joe Bowman // 6-0 // 180 // So. // Carlsbad, Calif. (Oregon State)

Kickoffs

- 3 Logan Bruns // 6-1 // 200 // R-Fr. // Jackson, Mo. (Jackson H.S.)
- 46 Joe Bowman // 6-0 // 180 // So. // Carlsbad, Calif. (Oregon State)

Punter

24

- 59 Logan Leftrick // 6-1 // 225 // Fr. // Springfield, Tenn. (Springfield H.S.)
- 46 Joe Bowman // 6-0 // 180 // So. // Carlsbad, Calif. (Oregon State)

Defense

Defensive Tackle

- 91 LaWilliam Holmes // 6-2 // 300 // Sr. // Carthage, Miss. (Copiah-Lincoln CC)*
- 50 Lunden Manuel // 6-2 // 300 // Sr. // Memphis, Tenn. (St. Benedict of Auburndale H.S.)

Nose Tackle

- 94 Harris Adams // 6-3 // 320 // Jr. // Dickson, Tenn. (Nashville Christian H.S.)
- 50 Lunden Manuel // 6-2 // 300 // Sr. // Memphis, Tenn. (St. Benedict of Auburndale H.S.)

Defensive Tackle

- 99 Steven Lewis // 6-1 // 275 // Sr. // Pontiac, Ill. (Pontiac H.S.)*
- 95 Sam Keeper // 6-1 // 275 // Jr. // St. Louis, Mo. (Carinal Ritter H.S.)

Outside Linebacker (Rush)

- C Keandre Booker // 6-3 // 240 // Sr. // Moss Point, Miss. (Moss Point H.S.)*
- 48 Latrevion Thompson // 6-2 // 230 // So. // Kennett, Mo. (Kennett H.S.)

Linebacker (Mike)

- 32 Bryce Norman // 6-0 // 220 // Jr. // Jackson, Mo. (Jackson H.S.)*
- 44 Jacob Morrissey // 6-0 // 225 // Sr. // Edwardsville, Ill. (Edwardsville H.S.)

Linebacker (Will)

- 4 Christian Fuhrman // 6-1 // 235 // Jr. // Mesa, Ariz. (Garden City CC)*
- 13 Mali Walton // 6-0 // 220 // Jr. // St. Louis, Mo. (Parkway South H.S.)

Outside Linebacker (Star)

- 12 Sam Cook // 6-4 // 228 // Jr. // Neosho, Mo. (Western Illinois)
- 11 Mike Matthews // 6-1 // 245 // Sr. // Fayetteville, N.C. (Jack Britt H.S.)

Cornerback (Boundary)

18 Khalani Riddick // 6-0 // 195 // So. // Elk Grove, Calif. (Sacramento City College)
6 Henry Pickens III // 6-1 // 175 // So. // Belle Glade, Fla. (Palmetto Prep Academy (S.C.)

Free Safety

- 8 Eric Ivory, Jr. // 6-0 // 188 // So. // Vienna, Ga. (Crisp County H.S.)
- 10 Dony'e Taylor // 6-1 // 200 // Jr. // Cape Girardeau, Mo. (Central H.S.)

Strong Safety

- 7 Lawrence Johnson // 6-0 // 205 // Gr. // St. Louis, Mo. (Riverview Gardens H.S.)*
- 2 Joedrick Lewis // 5-11 // 185 // Jr. // Houston, Texas (Trinity Valley CC)

Cornerback (Field)

- 5 Ty Leonard // 6-0 // 180 // Sr. // Louisville, Ky. (Butler H.S.)*
- 2 Joedrick Lewis // 5-11 // 185 // Jr. // Houston, Texas (Trinity Valley CC)

Special Teams

Long Snapper/Short Snapper

- 41 Jenson Walker // 6-3 // 235 // Sr. // Holly, Mich. (Holly H.S.)*
- 30 Judd Cunningham // 6-0 // 215 // So. // Farmington, Mo. (Farmington H.S.)

Holder

3 Logan Bruns // 6-1 // 200 // R-Fr. // Jackson, Mo. (Jackson H.S.)

Punt Returns

- 14 Dalyn McDonald // 5-11 // 185 // Sr. // Gautier, Miss. (Southwest Mississippi CC)
- 2 Joedrick Lewis // 5-11 // 185 // Jr. // Houston, Texas (Trinity Valley CC)

Kickoff Returns

- 14 Dalyn McDonald // 5-11 // 185 // Sr. // Gautier, Miss. (Southwest Mississippi CC)
 9 Keveon Robbins // 6-0 // 205 // So. // Sparta, Ga. (Hancock Central H.S.)
- * Returning Starter

2023 TEAM S	TATISTICS	F
SEMO		OPP
259		240
28.8		26.7

unati?

	SEMO	OPP
Scoring	259	240
Points per game	28.8	26.7
Points Off Turnovers	34	23
First Downs	191	202
Rushing	66	61
Passing	100	123
Penalty	25	18
Rushing Yardage	1141	1182
Yards gained rushing	1421	1315
Yards lost rushing	280	133
Rushing attempts	310	275
Average per rush	3.7	4.3
Average per game	126.8	131.3
TDs Rushing	15	13
Passing Yardage	2269	2688
Comp-Att-Int	200-322-3	221-379-11
Average per pass	7.0	7.1
Average per catch	11.3	12.2
Average per game	252.1	298.7
TDs Passing	14	19
Total offense	3410	3870
Total plays	632	654
Average per play	5.4	5.9
Average per game	378.9	430.0
Kick returns: #-Yards	28-509	31-541
Punt returns: #-Yards	17-202	6-17
Int returns: #-Yards	11-187	3-32
Kick return average	18.2	17.5
Punt return average	11.9	2.8
Int return average	17.0	10.7
Fumbles-Lost	7-4	7-3
Penalties-Yards	58-616	58-503
Average per game	68.4	55.9
Punts-Yards	49-1940	39-1518
Average per punt	39.6	38.9
Net punt average	37.4	33.5
Kickoffs-Yards	50-2846	47-2712
Average per kick	56.9	57.7
Net kick average	39.4	37.7
Time of possession / game	31:29	28:31
3rd-down conversion	58/135	43/127
3rd-down pct	43%	34%
4rd-down conversion	4/11	17/28



Team Statistics

2023 TEAM STATISTICS

	SEMO	OPP
4rd-down pct	36%	61%
Sacks by-Yards	12-56	28-190
Misc Yards	0	0
Touchdowns scored	32	32
Field goals - attempts	11-14	7-10
On-Side kicks	2-2	0-0
Red-zone scores	(28-31) 90%	(29-36) 81%
Red-zone touchdowns	(22-31) 71%	(24-36) 67%
PAT-attempts	(30-31) 97%	(27-28) 96%
2-point conversion-attempts	(1-1) 100%	(0-4) 0%
Attendance	22927	86610
Games / Avg per game	4/5732	5/17322
Neutral site games	-	0/0

Score by Periods

Team	1st	2nd	3rd	4th	ОТ	тот
Southeast Mo. St.	64	88	66	41	0	259
Opponents	42	68	44	86	0	240



2023 INDIVIDUAL STATISTICS



Rushing

i ao ining									
Player	gp	att	gain	loss	net	avg	td	lg	avg/g
Geno Hess	9	150	873	43	830	5.5	8	64	92.2
Keveon Robbins	8	28	100	1	99	3.5	1	20	12.4
Paxton DeLaurent	7	62	211	136	75	1.2	4	21	10.7
Darrell Smith	4	18	71	10	61	3.4	0	17	15.3
Patrick Heitert	5	40	110	65	45	1.1	1	14	9.0
Ryan Flournoy	7	5	43	13	30	6.0	1	39	4.3
Dalyn McDonald	8	1	8	0	8	8.0	0	8	1.0
Cole Ruble	1	2	5	0	5	2.5	0	3	5.0
Team	9	4	0	12	-12	-3.0	0	0	-1.3
Total	9	310	1421	280	1141	3.7	15	64	126.8
Opponents	9	275	1315	133	1182	4.3	13	51	131.3

Passing

Player	gp	effic	comp-att-int	pct	yds	td	lg	avg/g
Paxton DeLaurent	7	138.4	159-247-2	64.4	1792	11	89	256.0
Patrick Heitert	5	121.9	41-73-1	56.2	477	3	60	95.4
Greg Menne	1	0.0	0-1-0	0.0	0	0	0	0.0
Team	9	0.0	0-1-0	0.0	0	0	0	0.0
Total	9	133.8	200-322-3	62.1	2269	14	89	252.1
Opponents	9	128.6	221-379-11	58.3	2688	19	88	298.7

Receiving

Player	gp	no.	yds	avg	td	lg	avg/g
Damoriea Vick	7	49	485	9.9	4	28	69.3
Ryan Flournoy	7	45	680	15.1	5	89	97.1
Geno Hess	9	27	214	7.9	0	34	23.8
Jack Clinkenbeard	9	23	289	12.6	1	56	32.1
Mitchell Sellers	6	17	176	10.4	1	21	29.3
Dalyn McDonald	8	16	192	12.0	2	32	24.0
Dorian Anderson	8	11	116	10.5	1	34	14.5
Danny Joiner	9	4	44	11.0	0	16	4.9
Garrett Todd	9	3	52	17.3	0	35	5.8
Darrell Smith	4	2	3	1.5	0	5	0.8
Jaylan West	2	1	8	8.0	0	8	4.0
Kyron Downing	7	1	8	8.0	0	8	1.1
Octavius Henderson	9	1	2	2.0	0	2	0.2
Total	9	200	2269	11.3	14	89	252.1
Opponents	9	221	2688	12.2	19	88	298.7

Punt Returns												
Player	no.	yds	avg	td	lg							
Dalyn McDonald	12	152	12.7	1	65							
Joedrick Lewis	4	24	6.0	0	15							
Khalani Riddick	1	26	26.0	0	26							
Total	17	202	11.9	1	65							
Opponents	6	17	2.8	0	12							

Interceptions

Player	no.	yds	avg	td	lg
Eric Ivory Jr.	3	7	2.3	0	7
Antonio Taylor	2	42	21.0	0	22
Joedrick Lewis	2	0	0.0	0	0
Steven Lewis	1	36	36.0	0	36
Mali Walton	1	0	0.0	0	0
Henry Pickens III	1	72	72.0	1	72
Khalani Riddick	1	30	30.0	0	30
Total	11	187	17.0	1	72
Opponents	3	32	10.7	0	17

Kick Returns

Player	no.	yds	avg	td	lg
Dalyn McDonald	18	381	21.2	0	38
Judd Cunningham	2	3	1.5	0	5
Keveon Robbins	2	23	11.5	0	23
Kyron Downing	2	37	18.5	0	19
Joedrick Lewis	2	49	24.5	0	21
Danny Joiner	1	14	14.0	0	14
Khalani Riddick	1	2	2.0	0	2
Total	28	509	18.2	0	38
Opponents	31	541	17.5	0	54

Fumble Returns

Player	no.	yds	avg	td	lg
Bryce Norman	1	46	46.0	1	46
Keandre Booker	1	0	0.0	0	0
Ty Leonard	1	-4	-4.0	0	0
Total	3	42	14.0	1	46
Opponents	4	0	0.0	0	0



2023 INDIVIDUAL STATISTICS

Scoring

				PAT	Г					
Player	td	fg	kick	rush	rcv	pass	dxp	saf	pts	
DC Pippin	-	11-14	30-31	-	-	-	-	-	63	
Geno Hess	8	-	-	-	-	-	-	-	48	
Ryan Flournoy	6	-	-	-	-	-	-	-	36	
Paxton DeLaurent	4	-	-	-	-	-	-	-	24	
Damoriea Vick	4	-	-	-	-	-	-	-	24	
Dalyn McDonald	3	-	-	-	-	-	-	-	18	
Patrick Heitert	1	-	-	1	-	-	-	-	8	
Jack Clinkenbeard	1	-	-	-	-	-	-	-	6	
Bryce Norman	1	-	-	-	-	-	-	-	6	
Keveon Robbins	1	-	-	-	-	-	-	-	6	
Henry Pickens III	1	-	-	-	-	-	-	-	6	1
Dorian Anderson	1	-	-	-	-	-	-	-	6	
Mitchell Sellers	1	-	-	-	-	-	-	-	6	
Total	32	11-14	30-31	1	0	0	0	1	259	
Opponents	32	7-10	27-28	0	0	0	0	0	240	

Player	g	plays	rush	pass	total	avg/g
Paxton DeLaurent	7	309	75	1792	1867	266.7
Geno Hess	9	150	830	0	830	92.2
Patrick Heitert	5	113	45	477	522	104.4
Keveon Robbins	8	28	99	0	99	12.4
Darrell Smith	4	18	61	0	61	15.3
Ryan Flournoy	7	5	30	0	30	4.3
Dalyn McDonald	8	1	8	0	8	1.0
Cole Ruble	1	2	5	0	5	5.0
Team	9	0	-12	0	-12	-1.3
Total	9	632	1141	2269	3410	378.9
Opponents	9	654	1182	2688	3870	430.0

Punting

Total Offense

Player	no.	yds	avg	lg	tb	fc	i20	50+	blk
Logan Leftrick	41	1612	39.3	58	5	15	15	3	0
Adam Heston	8	328	41.0	54	0	6	4	1	0
Total	49	1940	39.6	58	5	21	19	4	0
Opponents	39	1518	38.9	58	1	9	12	6	0

Field Goals

Player	fg	pct.	01-19	20-29	30-39	40-49	50-99	lg	blk
DC Pippin	11-14	78.6	0-0	2-2	3-5	6-6	0-1	48	0
Opponents	7-10	70.0	0-0	2-2	3-6	1-1	1-1	51	1

Kickoffs

Player	no.	yds	avg	tb	ob	retn	net	ydln
Logan Bruns	35	2074	59.3	8	0			
Joe Bowman	15	772	51.5	1	0			
Total	50	2846	56.9	9	0	29	39.4	25
Opponents	47	2712	57.7	15	2	27	37.7	27

FG Sequence
Team Name
1 Contraction of the second se

Team Name	Southeast Mo. St.	Opponents
Lindenwood	(37)	
Southern III.	(48),(39),(40)	
Eastern Ky.	(40)	(35),37,(46)
Central Ark.	51,(27),(46)	(20),(35)
Tennessee Tech	33	(31),37
Nicholls	(24),(43),31	(23)
Robert Morris	(),(33),(43)	30
Kansas St.		(51)

Numbers in (parentheses) indicate field goal was made



2023 INDIVIDUAL STATISTICS

All Purpose

Player	g	rush	rcv	pr	kr	ir	total	avg/g
Geno Hess	9	830	214	0	0	0	1044	116.0
Dalyn McDonald	8	8	192	152	381	0	733	91.6
Ryan Flournoy	7	30	680	0	0	0	710	101.4
Damoriea Vick	7	0	485	0	0	0	485	69.3
Jack Clinkenbeard	9	0	289	0	0	0	289	32.1
Mitchell Sellers	6	0	176	0	0	0	176	29.3
Keveon Robbins	8	99	0	0	23	0	122	15.3
Dorian Anderson	8	0	116	0	0	0	116	14.5
Paxton DeLaurent	7	75	0	0	0	0	75	10.7
Joedrick Lewis	9	0	0	24	49	0	73	8.1
Henry Pickens III	9	0	0	0	0	72	72	8.0
Darrell Smith	4	61	3	0	0	0	64	16.0
Danny Joiner	9	0	44	0	14	0	58	6.4
Khalani Riddick	9	0	0	26	2	30	58	6.4
Garrett Todd	9	0	52	0	0	0	52	5.8
Kyron Downing	7	0	8	0	37	0	45	6.4
Patrick Heitert	5	45	0	0	0	0	45	9.0
Antonio Taylor	8	0	0	0	0	42	42	5.3
Steven Lewis	9	0	0	0	0	36	36	4.0
Jaylan West	2	0	8	0	0	0	8	4.0
Eric Ivory Jr.	9	0	0	0	0	7	7	0.8
Cole Ruble	1	5	0	0	0	0	5	5.0
Judd Cunningham	9	0	0	0	3	0	3	0.3
Octavius Henderson	9	0	2	0	0	0	2	0.2
Team	9	-12	0	0	0	0	-12	-1.3
Total	9	1141	2269	202	509	187	4308	478.7
Opponents	9	1182	2688	17	541	32	4460	495.6



2023 DEFENSIVE STATISTICS

Team Defense

	. <u></u>				ckles		Sacks	Pass of	Pass defense				blkd	
##	Player	gp	ua	а	tot	tfl/yds	no-yds	int-yds	brup	qbh	fr-yds	ff	kick	saf
32	Bryce Norman	8	40	33	73	8-37	4-24		4	4	1-46	1		
7	Lawrence Johnson	9	42	23	65	5-16	1.5-9		3	2		2		
4	Christian Fuhrman	9	24	28	52	3.5-7	1.5-2		3	2				
8	Eric Ivory Jr.	9	27	13	40	0.5-14		3-7	4					
5	Ty Leonard	9	27	9	36	0.5-0			9		14			
18	Khalani Riddick	9	19	12	31	1.5-3		1-30						
99	Steven Lewis	9	9	19	28	3.5-8	0.5-4	1-36	1	2				
2	Joedrick Lewis	9	21	6	27	1-9		2-0	9	1				
12	Sam Cook	9	18	9	27	4.5-15	2-10		2	1				
13	Mali Walton	9	17	9	26			1-0	1	1				
0	Keandre Booker	9	6	15	21	3-25				4	1-0	2	1	
6	Henry Pickens III	9	13	7	20	0.5-2		1-72						
44	Jacob Morrissey	9	8	10	18	0.5-1								
91	LaWilliam Holmes	9	8	10	18	1.5-5	1.5-5						1	
55	Nasim Cairo	6	3	7	10					2				
26	Zi'Kef Johnson	8	9	1	10				2					
94	Harris Adams	9	3	6	9	1-1								
16	Jeremy Walton	8	2	6	8	1-2	1-2			1				
11	Mike Matthews	8	4	4	8									
10	Dony'e Taylor	9	7	1	8									
92	Jaylon Stone	4		8	8	1-2			1	2				
25	Slade Dollar	9	5	3	8	0.5-0				1				
50	Lunden Manuel	7	1	3	4	0.5-0				1				
95	Sam Keeper	3	3	1	4	0.5-3								
14	Dalyn McDonald	8	2	1	3									
5	Darrell Smith	4	3		3									
29	Antonio Taylor	8	2	1	3			2-42	1					
98	Michael Jamerson	4		2	2									
24	JaQori Williams	9		2	2									
97	Caleb Webb	1		2	2									
85	Octavius Henderson	9	2		2									
93	Jehchys Brown	2		2	2									
1	Ryan Flournoy	7	2		2									
41	Jenson Walker	9		2	2									
42	Collin Williams	2	1		1							_		
48	Latrevion Thompson	6		1	1					1				
15	Garrett Todd	9	1		1								<u> </u>	
	Totals	9	329	256		38-150	12-56	11-187		25	3-42		2	1
	Opponents	9	345		:	62-276	28-190	3-32			4-0			



2023 COMBINED STATISTICS



Team Results

	ann neoanco				
	Date	Opponent		Score	Att.
	09/02/2023	at Kansas St.	L	0-45	52066
*	09/09/2023	Lindenwood	W	45-7	7044
	09/16/2023	Southern III.	L	25-26	8620
	09/23/2023	at Eastern Ky.	L	38-41	13477
	10/07/2023	at Central Ark.	L	33-38	9457
*	10/14/2023	Eastern III.	W	35-28	7263
*	10/21/2023	at Tennessee Tech	W	28-3	6577

Rushing

Player	gp	att	gain	loss	net	avg	td	lg	avg/g
Geno Hess	7	112	586	34	552	4.9	7	44	78.9
Paxton DeLaurent	7	62	211	136	75	1.2	4	21	10.7
Keveon Robbins	7	21	72	0	72	3.4	1	11	10.3
Darrell Smith	4	18	71	10	61	3.4	0	17	15.3
Patrick Heitert	3	16	40	8	32	2.0	1	9	10.7
Dalyn McDonald	6	1	8	0	8	8.0	0	8	1.3
Ryan Flournoy	5	2	1	8	-7	-3.5	0	1	-1.4
Team	7	3	0	12	-12	-4.0	0	0	-1.7
Total	7	235	989	208	781	3.3	13	44	111.6
Opponents	7	208	1061	62	999	4.8	10	51	142.7

Passing

Player	gp	effic	comp-att-int	pct	yds	td	lg	avg/g
Paxton DeLaurent	7	138.4	159-247-2	64.4	1792	11	89	256.0
Patrick Heitert	3	203.5	15-17-0	88.2	194	1	60	64.7
Greg Menne	1	0.0	0-1-0	0.0	0	0	0	0.0
Total	7	142.0	174-265-2	65.7	1986	12	89	283.7
Opponents	7	131.7	174-291-8	59.8	2093	15	73	299.0

Receiving

Player	gp	no.	yds	avg	td	lg	avg/g
Damoriea Vick	7	49	485	9.9	4	28	69.3
Ryan Flournoy	5	37	575	15.5	4	89	115.0
Geno Hess	7	22	181	8.2	0	34	25.9
Jack Clinkenbeard	7	18	240	13.3	1	56	34.3
Mitchell Sellers	6	17	176	10.4	1	21	29.3
Dalyn McDonald	6	14	154	11.0	2	27	25.7
Dorian Anderson	6	7	81	11.6	0	34	13.5
Danny Joiner	7	4	44	11.0	0	16	6.3
Garrett Todd	7	2	37	18.5	0	35	5.3
Darrell Smith	4	2	3	1.5	0	5	0.8
Jaylan West	2	1	8	8.0	0	8	4.0
Octavius Henderson	7	1	2	2.0	0	2	0.3
Total	7	174	1986	11.4	12	89	283.7
Opponents	7	174	2093	12.0	15	73	299.0

Record	Overall	Home	Away	Neutra
ALL GAMES	3-4	2-1	1-3	0-0
CONFERENCE	3-0	2-0	1-0	0-0
NON-CONFERENCE	0-4	0-1	0-3	0-0

Team Statistics

	SEMO	OPP
First Downs	157	156
Rushing	48	49
Passing	88	95
Penalty	21	12
Rushing Yardage	781	999
Rushing attempts	235	208
Average per rush	3.3	4.8
Average per game	111.6	142.7
TDs Rushing	13	10
Passing Yardage	1986	2093
Comp-Att-Int	174-265-2	174-291-8
Average per pass	7.5	7.2
Average per catch	11.4	12.0
Average per game	283.7	299.0
TDs Passing	12	15
Total offense	2767	3092
Average per play	5.5	6.2
Average per game	395.3	441.7
Kick returns: #-Yards	20-349	24-438
Punt returns: #-Yards	12-127	3-9
Int returns: #-Yards	8-114	2-17
Fumbles-Lost	6-3	3-2
Penalties-Yards	42-447	46-423
Punts-Avg	39-39.0	29-39.5
Time of possession / game	31:49	28:11
3rd-down conversion	49/105	30/93
4rd-down conversion	3/6	14/23
PAT-attempts	(25-26) 96%	(20-21) 95%
2-point conversion-attempts	(0-0) 0%	(0-4) 0%

Interceptions

Player	no.	yds	avg	td	lg
Antonio Taylor	2	42	21.0	0	22
Eric Ivory Jr.	2	0	0.0	0	0
Joedrick Lewis	2	0	0.0	0	0
Mali Walton	1	0	0.0	0	0
Henry Pickens III	1	72	72.0	1	72
Total	8	114	14.3	1	72
Opponents	2	17	8.5	0	17



GAME-BY-GAME STATISTICS

	@KSU	LU	SIU	@EKU	@UCA	EIU	@TTU	@NICH	RMU	@U
	9/2	9/9	9/16	9/23	10/7	10/14	10/21	10/28	11/4	11
First Downs	13	25	23	26	31	24	15	19	15	
Rushing	3	11	5	5	10	12	2	10	8	
Passing	9	13	14	19	14	9	10	5	7	
Penalty	1	1	4	2	7	3	3	4	0	
hird Downs	14	13	18	14	17	13	16	14	16	
Converted	4	6	6	8	10	7	8	3	6	
fficiency	28.6	46.2	33.3	57.1	58.8	53.8	50.0	21.4	37.5	
urth Downs	2	2	0	0	0	1	1	2	3	
onverted	0	2	0	0	0	0	1	0	1	
fficiency	0.0	1.00	0.0	0.0	0.0	0.0	1.00	0.0	33.3	
al Net Yards	227	488	337	422	415	447	431	349	294	
lays	63	78	78	71	81	69	60	66	66	
ays /g Per Play	3.6	6.3	4.3	5.9	5.1	6.5	7.2	5.3	4.5	
Yards Rushing	6	214	86	64	153	190	68	210	150	
tempts	26	41	31	28	35	38	36	43	32	
g. Per Rush	0.2	5.2	2.8	2.3	4.4	5.0	1.9	4.9	4.7	
Yards Passing	221	274	251	358	262	257	363	139	144	
tempts	37	37	47	43	46	31	24	23	34	
mpletions	25	29	26	31	25	19	19	12	14	
mpletion Pct.	67.6	78.4	53.2	72.0	54.3	61.3	79.2	52.2	41.1	
Per Attempt	6.0	7.4	5.3	8.3	5.7	8.3	15.1	6.0	4.2	
chdowns	0	3	1	3	2	1	2	1	1	
rceptions	0	0	0	0	1	1	0	0	1	
ked	4	0	3	5	3	2	3	5	3	
ds Lost	37	0	28	22	21	8	20	31	23	
hdowns	0	6	2	5	4	5	4	4	2	
hing	0	2	1	2	2	4	2	2	0	
sing	0	3	1	3	2	1	2	1	1	
irns	0	1	0	0	0	0	0	1	1	
ties	5	6	1	7	8	8	7	8	8	
ls Lost	65	75	5	66	84	83	69	89	80	
les	0	1	1	2	0	1	1	0	1	
bles Lost	0	0	1	1	0	1	0	0	1	
S	8	4	8	5	4	5	5	5	5	
al Yards	328	139	315	203	169	202	168	223	196	
oss Avg.	41.0	34.8	39.4	40.6	42.2	40.4	33.6	44.6	39.2	
t Avg.	41.0	29.8	38.2	36.6	42.2	38.4	29.6	43.0	35.2	
side 20	4	2	5	2	0	2	1	2	1	
uchbacks	0	1	0	1	0	1	1	0	1	
Attempted	0	1	3	1	3	0	1	3	2	
is Made	0	1	3	1	2	0	0	2	2	
s Made-Att.	0-0	6-6	2-2	5-5	3-4	5-5	4-4	4-4	2-2	
king M-A	0-0	6-6	0-0	5-5	3-4	5-5	4-4	3-3	2-2	
t. Rushing M-A	0-0	0-0	0-0	0-0	0-0	0-0	0-0	1-1	0-0	
ot. Passing M-A	0-0	0-0	0-0	0-0	0-0	0-0	0-0	0-0	0-0	
koffs-Yds-TB	1-65-0	8-442-1	6-354-0	6-329-1	7-388-1	6-305-2	5-291-3	7-437-1	4-235-0	
eties	0	0	1	0	0	0	0	0	0	
nts Scored	0	45	25	38	33	35	28	35	20	
e of Possession	30:35	34:49	31:41	31:51	33:31	30:26	30:47	30:34	30:00	
TO Ratio	+1	+3	+3	-1	-	-2	+1	+2	-	
	-	-	-			-		-		

OPPONENT GAME-BY-GAME STATISTICS

	@KSU	LU	SIU	@EKU	@UCA	EIU	@TTU	@NICH	RMU	
	<u>9/2</u>	<u>9/9</u>	<u>9/16</u>	<u>9/23</u>	<u>10/7</u>	10/14	<u>10/21</u>	<u>10/28</u>	11/4	
First Downs	28	17	23	31	24	17	16	23	23	
Rushing	11	6	4	14	4	4	6	5	7	
Passing	16	10	19	14	17	12	7	15	13	
Penalty	1	1	0	3	3	1	3	3	3	
hird Downs	10	15	11	12	14	17	14	19	15	
Converted	4	4	2	5	6	5	4	7	6	
fficiency	40.0	26.7	18.2	41.7	42.8	29.4	28.6	36.8	40.0	
urth Downs	2	3	6	2	3	5	2	1	4	
converted	1	1	4	2	2	3	1	0	3	
fficiency	50.0	33.3	66.7	1.00	66.7	60.0	50.0	0.0	75.0	
al Net Yards	588	250	543	532	497	438	244	406	372	
lays	71	68	75	81	67	73	64	81	74	
vg Per Play	8.3	3.7	7.2	6.6	7.4	6.0	3.8	5.0	5.0	
Yards Rushing	228	128	85	272	100	92	98	61	122	
ttempts	40	29	24	32	22	32	29	27	40	
vg. Per Rush	5.7	4.4	3.5	8.5	4.5	2.9	3.4	2.3	3.0	
Yards Passing	360	122	458	260	397	346	146	345	250	
tempts	31	39	51	49	45	41	35	54	34	
mpletions	22	17	37	30	31	22	15	26	21	
mpletion Pct.	71.0	43.6	72.5	61.2	68.8	53.7	43.0	48.1	61.8	
s. Per Attempt	11.6	3.1	9.0	5.3	8.8	8.4	4.2	6.4	7.4	
uchdowns	3	0	3	3	4	2	0	2	2	
erceptions	1	3	2	0	1	0	1	2	1	
icked	0	1	1	0	1	4	0	1	5	
irds Lost		7						7		
	0		0	0	4	13	0		25	
hdowns	6	1	4	5	5	4	0	4	3	
shing	3	1	1	2	1	2	0	2	1	
ssing	3	0	3	3	4	2	0	2	2	
urns	0	0	0	0	0	0	0	0	0	
lties	4	2	7	4	11	8	7	8	4	
ds Lost	36	30	73	22	121	76	65	60	20	
oles	1	0	2	0	0	0	0	2	2	
nbles Lost	0	0	2	0	0	0	0	0	1	
s	2	6	3	4	3	6	6	6	4	
al Yards	82	202	129	158	145	208	262	237	135	
oss Avg.	41.0	33.7	43.0	39.5	48.3	34.7	43.7	39.5	33.8	
t Avg.	41	32.5	40.7	21.5	41.7	31.0	42.2	27.0	33.8	
ide 20	2	0	0	1	1	1	3	3	1	
ouchbacks	0	0	0	0	1	0	0	0	0	
Attempted	1	0	0	3	2	0	2	1	1	
Gs Made	1	0	0	2	2	0	1	1	0	
's Made-Att.	6-6	1-1	2-4	5-5	2-5	4-4	0-0	4-4	3-3	
cking M-A	6-6	1-1	2-3	5-5	2-2	4-4	0-0	4-4	0-0	
ot. Rushing M-A	0-0	0-0	0-0	0-0	0-0	0-0	0-0	0-0	0-0	
pt. Passing M-A	0-0	0-0	0-1	0-0	0-3	0-0	0-0	0-0	0-0	
koffs-Yds-TB	8-520-6	2-125-1	6-335-0	6-370-4	8-420-2	5-288-0	2-130-1	6-326-1	4-198-0	
eties	0	0	0	0	0	0	0	0	0	
nts Scored	45	7	26	41	38	28	3	31	21	
e of Possession	29:25	25:11	28:19	28:09	26:29	29:34	29:13	29:26	30:00	
TO Ratio	-1	-3	-3	+1	-	+2	-1	-2	-	

STATISTICS

Game-by-Game Leaders

Date	Opponent	Scoring	Rushing Yards	Receptions	Receiving Yards	<u>Tackles</u>
09-02-23	at Kansas State	-	Smith - 18	Flournoy - 10	Flournoy - 96	J. Lewis, Fuhrman - 7
09-09-23	Lindenwood	Hess, Vick, 12 pts.	Hess - 115	Vick, Flournoy - 10	Vick - 101	Fuhrman - 8
09-16-23	Southern Illinois	Pippin - 11 pts.	Hess - 99	Vick - 8	Vick - 74	Norman - 12
09-23-23	at Eastern Kentucky	DeLaurent, Vick - 12 pts.	Hess - 43	Vick - 11	Vick - 135	Norman - 10
10-07-23	at Central Arkansas	Pippin - 9 pts.	Hess - 122	Vick, Flournoy - 6	Vick - 80	Johnson - 8
10-14-23	Eastern Illinois	Hess - 12 pts.	Hess - 129	Flournoy - 5	Flournoy - 98	Norman - 11
10-21-23	at Tennessee Tech	Four tied - 6 pts.	Hess - 48	Flournoy - 6	Flournoy - 203	Norman - 9
10-28-23	at Nicholls	Flournoy - 12 pts.	Hess - 128	Flournoy - 4	Flournoy - 62	Norman - 12
11-04-23	Robert Morris	Pippin - 8 pts.	Hess - 150	Flournoy, D. Anderson - 4	Flournoy - 43	Norman - 12
11-11-23	at UT Martin					

Game-by-Game Scoring

			s	outhea	st Miss	ouri						Ор	onents					Point
Date	Opponent	<u>1</u>	<u>2</u>	<u>1H</u>	<u>3</u>	<u>4</u>	<u>2H</u>	<u>от</u>	<u>тот</u>	1	<u>2</u>	<u>1H</u>	<u>3</u>	<u>4</u>	<u>2H</u>	<u>от</u>	TOT	Differential
09-02-23	at Kansas State	0	0	0	0	0	0	-	0	7	28	35	3	7	10	-	45	-45
09-09-23	Lindenwood	17	21	38	0	7	7	-	45	0	0	0	0	7	7	-	7	+38
09-16-23	Southern Illinois	3	12	15	7	3	10	-	25	0	0	0	13	13	26	-	26	-1
09-23-23	at Eastern Kentucky	17	7	24	7	7	14	-	38	7	10	17	7	17	24	-	41	-3
10-07-23	at Central Arkansas	7	10	17	13	3	16	-	33	0	6	6	0	32	32	-	38	-5
10-14-23	Eastern Illinois	7	7	14	7	14	21	-	35	7	7	14	7	7	14	-	28	+7
10-21-23	at Tennessee Tech	7	7	14	7	7	14	-	28	0	3	3	0	0	0	-	3	+25
10-28-23	at Nicholls	3	10	13	22	0	22	-	35	7	14	21	7	3	10	-	31	+4
11-04-23	Robert Morris	3	14	17	3	0	3	-	20	14	0	14	7	0	7	-	21	-1
11-11-23	at UT Martin																	
11-18-23	at Bryant																	
	Totals	64	88	152	66	41	107	-	259	42	68	110	44	86	130	-	240	+19

Southeast Missouri Red Zone Statistics

		Drives In Sc		Scoring		Total	Made	Missed			Avg.	G	OAL-TO	-GO	
Date	Opponent	Red Zone	Scores	<u>%</u>	<u>TDs</u>	Pts.	FGs	FGs	<u>T0</u>	Downs	Points	Drives	<u>TDs</u>	<u>TD %</u>	FGs
09-02-23	at Kansas State	0	0	0.0	0	0	0	0	0	0	0.0	0	0	0.0	0
09-09-23	Lindenwood	5	5	1.00	4	31	1	0	0	0	6.2	4	4	1.00	0
09-16-23	Southern Illinois	2	2	1.00	1	10	1	0	0	0	5.0	1	1	1.00	0
09-23-23	at Eastern Kentucky	5	5	1.00	5	35	0	0	0	0	7.0	2	2	1.00	0
10-07-23	at Central Arkansas	5	5	1.00	4	30	1	0	0	0	6.0	3	3	1.00	1
10-14-23	Eastern Illinois	4	3	75.0	3	21	0	0	0	1	7.0	3	2	66.7	0
10-21-23	at Tennessee Tech	4	3	75.0	3	21	0	1	0	0	7.0	3	3	1.00	0
10-28-23	at Nicholls	4	3	75.0	1	13	2	1	0	0	4.3	2	1	50.0	1
11-04-23	Robert Morris	2	2	1.00	1	10	1	0	0	0	5.0	1	1	1.00	1
11-11-23	at UT Martin														
11-18-23	at Bryant														
	Totals	31	28	90.3	22	171	6	2	0	1	6.1	19	17	89.4	3

11-18-23

at Bryant

STATISTICS

Opponent Red Zone Statistics

		Drives In		Scoring		Total Made		Missed			Avg.		GOAL-TO-GO		
Date	Opponent	Red Zone	Scores	<u>%</u>	TDs	Pts.	FGs	FGs	<u>T0</u>	Downs	Points	Drives	<u>TDs</u>	<u>TD %</u>	FGs
09-02-23	at Kansas State	5	4	80.0	4	28	0	0	0	1	7.0	3	3	1.00	0
09-09-23	Lindenwood	1	1	1.00	1	7	0	0	0	0	7.0	0	0	0.0	0
09-16-23	Southern Illinois	3	3	1.00	3	19	0	0	0	0	6.3	1	1	0.0	0
09-23-23	at Eastern Kentucky	7	6	85.7	5	38	1	1	0	0	6.3	2	2	1.00	0
10-07-23	at Central Arkansas	6	5	83.3	3	25	2	0	0	1	5.0	1	1	1.00	1
10-14-23	Eastern Illinois	3	3	1.00	3	21	0	0	0	0	7.0	3	3	1.00	0
10-21-23	at Tennessee Tech	2	1	50.0	0	3	1	0	0	0	3.0	0	0	0.0	0
10-28-23	at Nicholls	5	4	80.0	3	24	1	0	1	0	6.0	2	1	50.0	1
11-04-23	Robert Morris	4	2	50.0	2	14	0	1	0	1	7.0	2	2	1.00	0
11-11-23	at UT Martin														
11-18-23	at Bryant														
	Totals	36	29	81.0	24	179	5	2	1	3	6.2	14	13	93.0	2

Game-by-Game Comparison (Southeast Missouri/Opponent)

			FIRST DOWNS			RUSHING	PASSING	PASSING		RETURN		
DATE	OPPONENT	Score	<u>Total</u>	<u>Rush</u>	Pass	Pen	NoYds	Comp-Att-Int	Yds	<u>Plays-Yds</u>	Yds	TOs
09-02-23	at Kansas State	0-45	13/28	3/11	9/16	1/1	26-6/40-228	25-37-0/22-31-1	221/360	63-227/71-588	57/44	0/1
09-09-23	Lindenwood	45-7	25/17	11/6	13/10	1/1	41-214/29-128	29-37-0/17-39-3	274/122	78-488/68-250	121/101	0/3
09-16-23	Southern Illinois	25-26	23/23	5/4	14/19	4/0	31-86/24-85	26-47-0/37-51-2	251/458	78-337/75-543	130/93	1/4
09-23-23	at Eastern Kentucky	38-41	26/31	5/14	19/14	2/3	28-64/32-272	31-43-0/30-49-0	358/260	71-422/81-532	117/73	1/0
10-07-23	at Central Arkansas	33-38	31/24	10/4	14/17	7/3	35-153/22-100	25-46-1/31-45-1	262/397	81-415/67-497	34/115	1/1
10-14-23	Eastern Illinois	35-28	24/17	12/4	9/12	3/1	38-190/32-92	19-31-1/22-41-0	257/346	69-447/73-438	101/38	2/0
10-21-23	at Tennessee Tech	28-3	15/16	2/6	10/7	3/3	36-68/29-98	19-24-0/15-35-1	363/146	60-431/64-244	26/11	0/1
10-28-23	at Nicholls	35-31	19/23	10/5	5/15	4/3	43-210/27-61	12-23-0/26-54-2	139/345	66-349/81-406	197/44	0/2
11-04-23	Robert Morris	20-21	15/23	8/7	7/13	0/3	32-150/40-122	14-34-1/21-34-1	144/250	66-294/74-372	157/82	2/2
11-11-23	at UT Martin											

11-18-23 at Bryant

		3rd Down	4th Down	Time of	ТОР	Avg Yds	Avg Yds	Avg Yds	Punting	Penalties
DATE	OPPONENT	Conv	Conv	Possession	<u>Margin</u>	Per Rush	Per Pass	Per Play	NoAvg	NoYds
09-02-23	at Kansas State	4-14/4-10	0-2/1-2	30:35/29:25	1:10	0.2/5.7	6.0/11.6	3.6/8.3	8-41.0/2-41.0	5-65/4-36
09-09-23	Lindenwood	6-13/4-15	2-2/1-3	34:49/25:11	9:38	5.2/4.4	7.4/3.1	6.3/3.7	4-34.8/6-33.7	6-75/2-30
09-16-23	Southern Illinois	6-18/2-11	0-0/4-6	31:41/28:19	3:12	2.8/3.5	5.3/90	4.3/7.2	8-39.4/3-43.0	1-5/7-73
09-23-23	at Eastern Kentucky	8-14/5-12	0-0/2-2	31:51/28:09	3:42	2.3/8.5	8.3/5.3	5.9/6.6	5-40.6/4-39.5	7-66/5-22
10-07-23	at Central Arkansas	10-17/6-14	0-0/2-3	33:31/26:29	7:02	4.4/4.5	5.7/8.8	5.1/7.4	4-42.3/2-52.5	8-84/13-121
10-14-23	Eastern Illinois	7-13/5-17	0-1/3-5	30:26/29:34	0:52	5.0/2.9	8.3/8.4	6.5/6.0	5-40.4/6-34.7	8-83/8-76
10-21-23	at Tennessee Tech	8-16/4-14	1-1/1-2	30:47/29:13	1:34	1.9/3.4	15.1/4.2	7.2/3.8	5-33.6/6-43.7	7-69/7-65
10-28-23	at Nicholls	3-14/7-19	0-2/0-1	30:34/29:26	1:08	4.9/2.3	6.0/6.4	5.3/5.0	5-44.6/6-39.5	8-89/8-60
11-04-23	Robert Morris	6-16/6-15	1-3/3-4	30:04/30:00	0:04	4.7/3.1	4.2/7.4	4.5/5.0	5-39.2/4-33.8	8-80/4-20
11-11-23	at UT Martin									

SEMO SCORING DRIVES

					Drive		Score		Time
Date	Opponent	Obtained	Scoring Play	PAT	Plays-Yards	Time	SEMO-OPP	QTR	Left
09-09-23	Lindenwood	Kickoff	Flournoy 2 yd pass from DeLaurent	Pippin kick	13-85	5:05	7-0	1	9:52
09-09-23	Lindenwood	Interception	Pippin 37 yd field goal	-	8-21	3:34	10-0	1	4:14
09-09-23	Lindenwood	Punt	Hess 2 yd run	Pippin kick	8-67	2:48	17-0	1	0:10
09-09-23	Lindenwood	Punt	Vick 28 yd pass from DeLaurent	Pippin kick	6-55	2:23	24-0	2	12:32
09-09-23	Lindenwood	Punt	Hess 2 yd run	Pippin kick	9-77	3:25	31-0	2	8:00
09-09-23	Lindenwood	Kickoff	Vick 7 yd pass from DeLaurent	Pippin kick	11-75	5:06	45-7	4	8:32
09-16-23	Southern Illinois	Punt	Pippin 48 yd field goal	-	10-38	3:13	3-0	1	3:00
09-16-23	Southern Illinois	Punt	Pippin 39 yd field goal	-	9-41	3:51	6-0	2	13:13
09-16-23	Southern Illinois	Interception	Sellers 21 yd pass from DeLaurent	Pippin kick	8-98	3:45	15-0	2	4:36
09-16-23	Southern Illinois	Kickoff	Hess 9 yd run	Pippin kick	7-70	1:52	22-13	3	6:36
09-16-23	Southern Illinois	Fumble	Pippin 40 yd field goal	-	8-70	3:11	25-13	4	12:37
09-23-23	Eastern Kentucky	Kickoff	Pippin 40 yd field goal	-	9-53	4:11	3-0	1	10:49
09-23-23	Eastern Kentucky	Punt	DeLaurent 1 yd run	Pippin kick	12-45	5:23	10-0	1	3:55
09-23-23	Eastern Kentucky	Kickoff	Vick 13 yd pass from DeLaurent	Pippin kick	4-27	1:23	17-0	1	2:32
09-23-23	Eastern Kentucky	Kickoff	Clinkenbeard 9 yd pass from DeLaurent	Pippin kick	7-75	2:24	24-14	2	1:17
09-23-23	Eastern Kentucky	Kickoff	Vick 15 yd pass from DeLaurent	Pippin kick	5-60	1:49	31-24	3	11:12
09-23-23	Eastern Kentucky	Punt	DeLaurent 1 yd run	Pippin kick	5-32	1:35	38-24	4	8:36
10-07-23	Central Arkansas	Punt	Flournoy 15 yd pass from DeLaurent	Pippin kick	13-80	4:58	7-0	1	7:09
10-07-23	Central Arkansas	Kickoff	McDonald 5 yd pass from DeLaurent	Pippin kick	7-69	2:41	14-3	2	10:11
10-07-23	Central Arkansas	Kickoff	Pippin 27 yd field goal	-	10-66	2:54	17-6	2	1:37
10-07-23	Central Arkansas	Punt	DeLaurent 1 yd run	Pippin kick	12-69	4:17	24-6	3	8:22
10-07-23	Central Arkansas	Downs	Hess 19 yd run	Pippin kick blocked	7-88	4:48	30-6	3	0:53
10-07-23	Central Arkansas	Kickoff	Pippin 46 yd field goal	-	9-47	4:40	33-18	4	4:20
10-14-23	Eastern Illinois	Punt	DeLaurent 21 yd run	Pippin kick	8-80	3:20	7-0	1	10:07
10-14-23	Eastern Illinois	Kickoff	Flournoy 41 yd pass from DeLaurent	Pippin kick	5-65	0:46	14-14	2	0:40
10-14-23	Eastern Illinois	Punt	Hess 3 yd run	Pippin kick	5-44	2:14	21-21	3	4:34
10-14-23	Eastern Illinois	Downs	Hess 44 yd run	Pippin kick	4-67	1:47	28-21	4	13:02
10-14-23	Eastern Illinois	Downs	Robbins 1 yd run	Pippin kick	5-35	2:35	35-21	4	8:06
10-21-23	Tennessee Tech	Punt	Flournoy 89 yd pass from DeLaurent	Pippin kick	1-89	0:11	7-0	1	7:22
10-21-23	Tennessee Tech	Punt	McDonald 7 yd pass from Heitert	Pippin kick	13-74	6:29	14-0	2	7:07
10-21-23	Tennessee Tech	Punt	Heitert 1 yd run	Pippin kick	10-70	4:11	21-3	3	6:36
10-21-23	Tennessee Tech	Missed FG	Hess 3 yd run	Pippin kick	5-80	3:12	28-3	4	9:33
10-28-23	Nicholls	Punt	Pippin 24 yd field goal	-	12-64	6:04	3-0	1	6:08
10-28-23	Nicholls	Interception	Flournoy 3 yd run	Pippin kick	4-32	1:33	10-7	2	12:20
10-28-23	Nicholls	Kickoff	Pippin 43 yd field goal	-	10-47	1:16	13-21	2	0:11
10-28-23	Nicholls	Kickoff	Flournoy 26 yd pass from Heitert	Heitert run	9-67	4:27	21-21	3	10:24
10-28-23	Nicholls	Punt	McDonald 65 yd punt return	Pippin kick	-	-	28-21	3	9:08
10-28-23	Nicholls	Kickoff	Hess 64 yd run	Pippin kick	2-85	0:37	35-28	3	2:31
11-04-23	Robert Morris	Kickoff	Pippin 33 yd field goal	-	10-58	3:54	3-7	1	2:54
11-04-23	Robert Morris	Kickoff	D. Anderson 4 yd pass from Heitert	Pippin kick	9-72	4:01	10-14	2	11:28
11-04-23	Robert Morris	Fumble	Norman 46 yd fumble return	Pippin kick	-	-	17-14	2	7:57
11-04-23	Robert Morris	Punt	Pippin 43 yd field goal	-	4-3	0:16	20-14	3	8:36
	1	1							

OPPONENT SCORING DRIVES

					Drive		Score		Time
Date	Opponent	Obtained	Scoring Play	PAT	Plays-Yards	Time	SEMO-OPP	QTR	Left
09-02-23	Kansas State	Punt	Jackson 33 yd pass from Howard	Tennant kick	9-67	4:03	0-7	1	9:33
09-02-23	Kansas State	Punt	Howard 1 yd run	Tennant kick	13-84	5:45	0-14	2	11:57
09-02-23	Kansas State	Punt	Garcia II 37 yd pass from Howard	Tennant kick	6-87	2:16	0-21	2	8:13
09-02-23	Kansas State	Punt	Ward 3 yd run	Tennant kick	4-60	1:42	0-28	2	5:35
09-02-23	Kansas State	Punt	Howard 8 yd pass from Ward	Tennant kick	9-89	1:36	0-35	2	0:38
09-02-23	Kansas State	Kickoff	Tennant 51 yd field goal	-	7-34	2:37	0-38	3	12:17
09-02-23	Kansas State	Punt	Johnson 7 yd run	Simmering kick	8-79	3:42	0-45	4	14:30
09-09-23	Lindenwood	Kickoff	Dugger 18 yd run	Seibert kick	13-77	5:09	38-7	4	13:38
09-16-23	Southern Illinois	Kickoff	Elliott 5 yd run	Burks kick blocked	9-90	3:45	15-6	3	11:12
09-16-23	Southern Illinois	Punt	Davis 68 yd pass from Baker	Burks kick	2-72	0:31	15-13	3	8:32
09-16-23	Southern Illinois	Kickoff	Hartrup 15 yd pass from Baker	Burks kick	13-76	4:51	25-20	4	7:40
09-16-23	Southern Illinois	Fumble	Hartrup 9 yd pass from Baker	Baker pass failed	6-38	1:35	25-26	4	0:11
09-23-23	Eastern Kentucky	Kickoff	Smith 17 yd pass from McKinney	Nations kick	6-70	2:26	17-7	1	0:00
09-23-23	Eastern Kentucky	Punt	Horn 6 yd pass from McKinney	Nations kick	13-78	6:11	17-14	2	3:49
09-23-23	Eastern Kentucky	Kickoff	Nations 35 yd field goal	-	12-57	1:17	24-17	2	0:00
09-23-23	Eastern Kentucky	Kickoff	Sloan 1 yd run	Nations kick	6-75	1:48	24-24	3	13:06
09-23-23	Eastern Kentucky	Kickoff	Sloan 2 yd run	Nations kick	7-76	2:31	38-31	4	5:59
09-23-23	Eastern Kentucky	Punt	Hensley 2 yd pass from McKinney	Nations kick	13-93	2:04	38-38	4	0:30
09-23-23	Eastern Kentucky	Fumble	Nations 46 yd field goal	-	2-2	0:18	38-41	4	0:00
10-07-23	Central Arkansas	Missed FG	Gaster 20 yd field goal	-	11-66	3:54	7-3	2	12:58
10-07-23	Central Arkansas	Kickoff	Gaster 35 yd field goal	-	11-37	5:34	14-6	2	4:31
10-07-23	Central Arkansas	Kickoff	Butler 10 yd pass from McElvain	McElvain pass failed	4-25	1:27	30-12	4	14:15
10-07-23	Central Arkansas	Punt	Barnes 9 yd pass from McElvain	McElvain pass failed	10-63	3:23	30-18	4	9:00
10-07-23	Central Arkansas	Kickoff	Richmond 73 yd pass from McElvain	Gaster kick	2-73	0:19	33-25	4	4:01
10-07-23	Central Arkansas	Punt	Butler 45 yd pass from McElvain	Barnes pass failed	3-65	0:41	33-31	4	1:34
10-07-23	Central Arkansas	Punt	James 9 yd run	Gaster kick	6-70	0:59	33-38	4	0:19
10-14-23	Eastern Illinois	Interception	Bowick 7 yd pass from Holley	Galloway kick	2-32	0:47	7-7	1	7:09
10-14-23	Eastern Illinois	Downs	Daniels 1 yd run	Galloway kick	11-99	6:54	7-14	2	1:26
10-14-23	Eastern Illinois	Punt	Flowers 7 yd run	Galloway kick	6-48	3:16	14-21	3	9:59
10-14-23	Eastern Illinois	Kickoff	Thomas 21 yd pass from Holley	Galloway kick	3-71	1:14	35-28	4	6:52
10-21-23	Tennessee Tech	Punt	Olsen 31 yd field goal	-	8-31	2:14	14-3	2	1:24
10-28-23	Nicholls	Kickoff	Brown 17 yd pass from McQuaide	Lasseigne kick	12-86	4:47	3-7	1	1:17
10-28-23	Nicholls	Punt	Spears 17 yd run	Lasseigne kick	7-42	2:20	3-14	2	3:09
10-28-23	Nicholls	Punt	Spears 88 yd pass from McQuaide	Lasseigne kick	1-88	0:12	10-21	2	1:29
10-28-23	Nicholls	Punt	Guggenheim 5 yd run	Lasseigne kick	4-47	1:43	28-28	3	3:12
10-28-23	Nicholls	Downs	Lasseigne 23 yd field goal	-	15-60	4:53	31-35	4	7:47
11-04-23	Robert Morris	Interception	Chiccitt 2 yd run	Jenkins kick	4-10	1:41	0-7	1	6:53
11-04-23	Robert Morris	Kickoff	Robinson 51 yd pass from Chiccitt	Jenkins kick	5-75	2:17	3-14	1	0:34
11-04-23	Robert Morris	Kickoff	Jackson 4 yd pass from Chiccitt	Jenkins kick	10-78	6:13	20-21	3	2:19

RUSHES OF 10 OR MORE YARDS

SEMO Rushes of 10 or More Yards

38

Opponent Rushes of 10 or More Yards

						••			
<u>Date</u>	<u>Opponent</u>	QTR	Rusher	<u>Yards</u>	<u>Date</u>	<u>Opponent</u>	QTR	<u>Rusher</u>	<u>Yards</u>
09-02-23	Kansas State	1	Paxton DeLaurent	10	09-02-23	Kansas State	1	Treshaun Ward	17
09-02-23	Kansas State	3	Paxton DeLaurent	14	09-02-23	Kansas State	2	Treshaun Ward	15
09-02-23	Kansas State	4	Darrell Smith	11	09-02-23	Kansas State	2	DJ Giddens	43
09-09-23	Lindenwood	1	Paxton DeLaurent	11	09-02-23	Kansas State	3	DJ Giddens	14
09-09-23	Lindenwood	1	Geno Hess	21	09-02-23	Kansas State	3	DJ Giddens	19
09-09-23	Lindenwood	2	Paxton DeLaurent	11	09-02-23	Kansas State	3	Avery Johnson	15
09-09-23	Lindenwood	2	Geno Hess	16	09-09-23	Lindenwood	3	Robert Giaimo	21
09-09-23	Lindenwood	2	Geno Hess	25	09-09-23	Lindenwood	3	Cole Dugger	18
09-09-23	Lindenwood	2	Darrell Smith	17	09-09-23	Lindenwood	3	Cole Dugger	10
09-16-23	Southern Illinois	2	Geno Hess	14	09-09-23	Lindenwood	4	Cole Dugger	18
09-16-23	Southern Illinois	2	Geno Hess	21	09-09-23	Lindenwood	4	Von Gordon	12
09-23-23	Eastern Kentucky	3	Geno Hess	15	09-16-23	Southern Illinois	2	Ro Elliott	13
09-23-23	Eastern Kentucky	3	Paxton DeLaurent	11	09-16-23	Southern Illinois	3	Ro Elliott	23
10-07-23	Central Arkansas	2	Paxton DeLaurent	10	09-23-23	Eastern Kentucky	2	Joshua Carter	11
10-07-23	Central Arkansas	3	Geno Hess	33	09-23-23	Eastern Kentucky	2	Parker McKinney	11
10-07-23	Central Arkansas	3	Geno Hess	19	09-23-23	Eastern Kentucky	3	Parker McKinney	14
10-07-23	Central Arkansas	4	Geno Hess	11	09-23-23	Eastern Kentucky	3	Joshua Carter	43
10-14-23	Eastern Illinois	1	Geno Hess	11	09-23-23	Eastern Kentucky	3	Parker McKinney	10
10-14-23	Eastern Illinois	1	Paxton DeLaurent	21	09-23-23	Eastern Kentucky	4	Braedon Sloan	14
10-14-23	Eastern Illinois	3	Geno Hess	35	09-23-23	Eastern Kentucky	4	Braedon Sloan	51
10-14-23	Eastern Illinois	4	Geno Hess	44	09-23-23	Eastern Kentucky	4	Braedon Sloan	15
10-14-23	Eastern Illinois	4	Paxton DeLaurent	11	10-07-23	Central Arkansas	1	Christian Richmond	15
10-14-23	Eastern Illinois	4	Keveon Robbins	11	10-07-23	Central Arkansas	3	ShunDerrick Powell	11
10-21-23	Tennessee Tech	2	Geno Hess	28	10-07-23	Central Arkansas	4	ShunDerrick Powell	13
10-28-23	Nicholls	1	Patrick Heitert	14	10-07-23	Central Arkansas	4	Kylin James	20
10-28-23	Nicholls	1	Geno Hess	28	10-14-23	Eastern Illinois	2	Kevin Daniels	11
10-28-23	Nicholls	2	Geno Hess	16	10-14-23	Eastern Illinois	2	Pierce Holley	10
10-28-23	Nicholls	3	Geno Hess	64	10-21-23	Tennessee Tech	2	Marcus Knight	10
10-28-23	Nicholls	3	Keveon Robbins	20	10-21-23	Tennessee Tech	4	Torin Baker	16
10-28-23	Nicholls	4	Ryan Flournoy	39	10-28-23	Nicholls	2	Jaylon Spears	17
11-04-23	Robert Morris	1	Geno Hess	37	10-28-23	Nicholls	4	Collin Guggenheim	12
11-04-23	Robert Morris	1	Geno Hess	14	11-04-23	Robert Morris	1	Anthony Chiccitt	28
11-04-23	Robert Morris	3	Geno Hess	14	11-04-23	Robert Morris	3	DJ Moyer	13
11-04-23	Robert Morris	3	Geno Hess	11	11-04-23	Robert Morris	3	Cyrus Bonsu	25
11-04-23	Robert Morris	4	Geno Hess	14					
11-04-23	Robert Morris	4	Geno Hess	18					

COMPLETIONS OF 20 OR MORE YARDS

SEMO Completions of 20 or More Yards

Opponent Completions of 20 or More Yards

		-				••	•		
<u>Date</u>	<u>Opponent</u>	QTR	Passer/Receiver	<u>Yards</u>	<u>Date</u>	<u>Opponent</u>	QTR	Passer/Receiver	<u>Yards</u>
09-02-23	Kansas State	1	DeLaurent/Flournoy	24	09-02-23	Kansas State	1	Howard/Jackson	33
09-09-23	Lindenwood	1	DeLaurent/Flournoy	30	09-02-23	Kansas State	1	Howard/Sinnott	40
09-09-23	Lindenwood	2	DeLaurent/Vick	28	09-02-23	Kansas State	2	Howard/Brooks	22
09-16-23	Southern Illinois	1	DeLaurent/McDonald	27	09-02-23	Kansas State	2	Howard/Garcia II	37
09-16-23	Southern Illinois	2	DeLaurent/Sellers	21	09-02-23	Kansas State	2	Howard/Sinnott	41
09-16-23	Southern Illinois	3	DeLaurent/Clinkenbeard	30	09-02-23	Kansas State	3	Howard/Garcia II	44
09-16-23	Southern Illinois	4	DeLaurent/Hess	34	09-02-23	Kansas State	3	Johnson/Spivey	24
09-23-23	Eastern Kentucky	1	DeLaurent/Vick	26	09-16-23	Southern Illinois	3	Baker/Elliott	21
09-23-23	Eastern Kentucky	2	DeLaurent/Anderson	34	09-16-23	Southern Illinois	3	Baker/Davis	68
09-23-23	Eastern Kentucky	4	DeLaurent/Sellers	20	09-16-23	Southern Illinois	3	Baker/Hartrup	30
09-23-23	Eastern Kentucky	4	DeLaurent/Vick	32	09-16-23	Southern Illinois	3	Baker/Davis	27
09-23-23	Eastern Kentucky	4	DeLaurent/Clinkenbeard	23	09-16-23	Southern Illinois	4	Baker/Cox	27
10-07-23	Central Arkansas	1	DeLaurent/Flournoy	31		Southern Illinois			
10-14-23	Eastern Illinois	1	DeLaurent/Hess	28	09-16-23		4	Baker/Quinn	24
10-14-23	Eastern Illinois	2	DeLaurent/Flournoy	22	09-23-23	Eastern Kentucky	3	McKinney/Brown	42
10-14-23	Eastern Illinois	2	DeLaurent/Flournoy	26	10-07-23	Central Arkansas	2	McElvain/Robinson	41
10-14-23	Eastern Illinois	2	DeLaurent/Flournoy	41	10-07-23	Central Arkansas	3	McElvain/Robinson	42
10-14-23	Eastern Illinois	3	DeLaurent/McDonald	26	10-07-23	Central Arkansas	4	McElvain/Richmond	73
10-21-23	Tennessee Tech	1	DeLaurent/Flournoy	89	10-07-23	Central Arkansas	4	McElvain/Butler	45
10-21-23	Tennessee Tech	1	DeLaurent/Clinkenbeard	56	10-14-23	Eastern Illinois	1	Holley/Smith	25
10-21-23	Tennessee Tech	3	Heitert/Flournoy	20	10-14-23	Eastern Illinois	1	Holley/Smith	21
10-21-23	Tennessee Tech	3	Heitert/Todd	35	10-14-23	Eastern Illinois	2	Holley/Thomas	43
10-21-23	Tennessee Tech	4	Heitert/Flournoy	60	10-14-23	Eastern Illinois	3	Holley/Mirza	24
10-28-23	Nicholls	3	Heitert/Flournoy	26	10-14-23	Eastern Illinois	3	Holley/Smith	26
11-04-23	Robert Morris	2	Heitert/McDonald	32	10-14-23	Eastern Illinois	4	Holley/Smith	46
11-04-23	Robert Morris	4	Heitert/D. Anderson	21	10-14-23	Eastern Illinois	4	Holley/Thomas	21
					10-14-23	Eastern Illinois	4	Holley/Mirza	20
					10-21-23	Tennessee Tech	3	Potts/Barnhart	20
					10-21-23	Tennessee Tech	3	Potts/Dean	20
					10 21 20	Torritogade Teori	0	i otta/Dean	21

10-21-23 Tennessee Tech

Nicholls

11-04-23 Robert Morris

11-04-23 Robert Morris

10-28-23 Nicholls

10-28-23 Nicholls

10-28-23

4

2

3

4

1

3

Potts/Dean

McQuaide/Spears

McQuaide/Lemay

McQuaide/Robinson

Chiccitt/Robinson

Chiccitt/Ridgley

20

88 32

39

51

25

GAME-BY-GAME TACKLES

	@KSU	LU	SIU	@EKU	@UCA	EIU	@TTU	@NICH	RMU	@UTM	@BRY
Player	<u>9/2</u>	<u>9/9</u>	<u>9/16</u>	<u>9/23</u>	<u>10/7</u>	<u>10/14</u>	<u>10/21</u>	<u>10/28</u>	<u>11/4</u>	<u>11/11</u>	<u>11/18</u>
Harris Adams		1	3	1	-	-	1	2	1		
Keandre Booker	2	4	6	-	3	1	-	2	3		
Jehchys Brown		1	-	-	-	-	-	-	1		
Nasim Cairo	3	1	3	2	-	-	-	-	1		
Sam Cook	2	4	6	3	5	4	3	-	-		
Slade Dollar		2	1	-	-	-	-	-	4		
Christian Fuhrman	7	8	7	3	5	6	5	4	7		
LaWilliam Holmes		3	3	-	1	4	1	3	2		
Eric Ivory, Jr	4	5	7	8	1	4	4	2	5		
Michael Jamerson		1	-	-	-	1	-	-	-		
Lawrence Johnson	5	5	5	8	8	9	7	8	9		
Zi'Kef Johnson	3	1	-	-	1	-	3	-	2		
Sam Keeper		-	-	1	2	1	-	-	-		
Ty Leonard	4	4	9	5	4	5	3	-	5		
Joedrick Lewis	7	1	3	3	4	1	1	4	3		
Steven Lewis	2	3	6	4	1	2	1	2	7		
Lunden Manuel		-	-	-	-	-	1	-	2		
Mike Matthews		1	-	2	1	1	-	3	-		
Jacob Morrissey	3	4	4	-	-	1	3	-	3		
Bryce Norman	2	-	12	10	5	11	9	12	12		
Henry Pickens III		3	2	4	2	-	-	5	3		
Khalani Riddick		4	2	2	5	3	2	4	6		
Jaylon Stone		3	-	-	-	-	4	-	1		
Antonio Taylor		-	-	1	-	-	2	-	-		
Dony'e Taylor		1	1	1	-	-	1	-	-		
Latrevion Thompson		-	-	-	-	-	-	1	-		
Gattett Todd		-	1	-	-	-	-	-	-		
Jeremy Walton		2	-	2	1	1	1	1	-		
Mali Walton		6	2	6	4	-	2	1	3		
Caleb Webb		2	-	-	-	-	-	-	-		
Collin Williams		-	-	-	-	-	-	-	1		
JaQori Williams		-	-	-	-	-	1	-	1		

Sacks	<u>No.</u>	Yds
Bryce Norman	4.5	24
Sam Cook	2.0	10
LaWilliam Holmes	1.5	5
Christian Fuhrman	1.5	2
Steven Lewis	1.0	7
Lawrence Johnson	1.0	6
Jeremy Walton	1.0	2
Keandre Booker	0.5	0
Totals	13.0	56
Tackles for Loss	<u>No.</u>	<u>Yds</u>
Bryce Norman	8.0	35
Lawrence Johnson	5.0	16
Sam Cook	4.5	15
Christian Fuhrman	3.5	7
Keandre Booker	3.0	23
Steven Lewis	3.5	11
LaWilliam Holmes	1.5	5
Khalani Riddick	1.5	3
Joedrick Lewis	1.0	9
Jeremy Walton	1.0	2
Jaylon Stone	1.0	2
Harris Adams	1.0	1
Eric Ivory Jr.	0.5	14
Sam Keeper	0.5	3
Henry Pickens III	0.5	2
Jacob Morrissey	0.5	1
Ty Leonard	0.5	0
Lunden Manuel	0.5	0
Slade Dollar	0.5	0
Totals	38.0	146

40

Forced Fumbles		
Keandre Booker	2	
Lawrence Johnson	2	
Bryce Norman	1	
Fumble Recoveries	<u>No.</u>	<u>Yds</u>
Bryce Norman	1	46
Ty Leonard	1	-4
Pass Breakups		
Joedrick Lewis	9	
Ty Leonard	9	
Bryce Norman	4	
Eric Ivory, Jr.	4	
Christian Fuhrman	3	
Sam Cook	2	
Zi'Kef Johnson	2	
Lawrence Johnson	3	
Mali Walton	1	
Steven Lewis	1	
Antonio Taylor	1	
Jaylon Stone	1	
Totals	40	
Interceptions	<u>No.</u>	<u>Yds</u>
Eric Ivory Jr.	3	7
Antonio Taylor	2	42
Joedrick Lewis	2	0
Henry Pickens III	1	72
Steven Lewis	1	36
Khalani Riddick	1	30
Mali Walton	1	0
Totals	11	187

Blocked Kicks

Keandre Booker (PAT, vs. Southern Illinois, 9/16) LaWilliam Holmes (FG, vs. Robert Morris, 11/4)

Special Teams Touchdowns

Dalyn McDonald (65 yd punt return, at Nicholls, 10/28)

Defensive Touchdowns

Henry Pickens III (72 yd INT return, vs. Lindenwood, 9/9) Bryce Norman (46 yd fumble return, vs. Robert Morris, 11/4)

GAME-BY-GAME STARTERS & PARTICIPATION

Offensive Starters

Date	Opponent	WR	WR	TE	LT	LG	<u>c</u>	RG	<u>RT</u>	QB	RB	WR
09-02-23	at Kansas State	Flournoy	Vick	Joiner	Hill	Truschel	Gieg	Sixkiller	Laux	DeLaurent	Hess	Downing
09-09-23	Lindenwood	Flournoy	Vick	Joiner	Hill	Truschel	Gieg	Sixkiller	Applewhite	DeLaurent	Hess	Anderson
09-16-23	Southern Illinois	Clinkenbeard	Vick	Joiner	Hill	Truschel	Gieg	Sixkiller	Applewhite	DeLaurent	Hess	Anderson
09-23-23	at Eastern Kentucky	Clinkenbeard	Vick	Joiner	Hill	Truschel	Gieg	Sixkiller	Applewhite	DeLaurent	Hess	McDonald
10-07-23	at Central Arkansas	Flournoy	Vick	Joiner	Hill	Truschel	Gieg	Sixkiller	Applewhite	DeLaurent	Hess	McDonald
10-14-23	Eastern Illinois	Flournoy	Vick	Sellers	Turner	Miller	Gieg	Sixkiller	Applewhite	DeLaurent	Hess	McDonald
10-21-23	at Tennessee Tech	Flournoy	Vick	Joiner	Hill	Miller	Gieg	Sixkiller	Applewhite	DeLaurent	Hess	McDonald
10-28-23	at Nicholls	Flournoy	Clinkenbeard	Joiner	Truschel	Miller	Gieg	Sixkiller	Turner	Heitert	Hess	McDonald
11-04-23	Robert Morris	Flournoy	Clinkenbeard	Joiner	Truschel	Miller	Gieg	Sixkiller	Turner	Heitert	Hess	McDonald
11-11-23	at UT Martin											

Defensive Starters

Date	Opponent	S/DT	DT	DT	OLB	LB (Will)	ILB (Mike)	<u>OLB</u>	<u>CB</u>	<u>SS</u>	FS	<u>CB</u>
09-02-23	at Kansas State	J. Lewis, S	S. Lewis	Holmes	Booker	Fuhrman	Norman	Cook	Leonard	L. Johnson	D. Taylor	Pickens III
09-09-23	Lindenwood	Cairo, DT	S. Lewis	Manuel	Booker	Fuhrman	Walton	Cook	Leonard	L. Johnson	J. Lewis	Pickens III
09-16-23	Southern Illinois	Z. Johnson, S	S. Lewis	Holmes	Booker	Fuhrman	Norman	Cook	Ivory Jr.	L. Johnson	J. Lewis	Pickens III
09-23-23	at Eastern Kentucky	Ivory Jr., S	S. Lewis	Cairo	Booker	Fuhrman	Norman	Cook	Leonard	L. Johnson	J. Lewis	Pickens III
10-07-23	at Central Arkansas	Riddick, S	S. Lewis	Keeper	Walton	Fuhrman	Norman	Cook	Leonard	L. Johnson	J. Lewis	Pickens III
10-14-23	Eastern Illinois	Riddick, S	S. Lewis	Keeper	Booker	Fuhrman	Norman	Cook	Leonard	L. Johnson	J. Lewis	Ivory Jr.
10-21-23	at Tennessee Tech	Ivory Jr., S	S. Lewis	Holmes	Booker	Fuhrman	Norman	Cook	Leonard	L. Johnson	A. Taylor	Z. Johnson
10-28-23	at Nicholls	Riddick, S	S. Lewis	Holmes	Booker	Fuhman	Norman	Cook	Leonard	L. Johnson	J. Lewis	Z. Johnson
11-04-23	Robert Morris	Manuel, DT	S. Lewis	Holmes	Booker	Fuhrman	Norman	Cook	Leonard	L. Johnson	lvory, Jr.	Z. Johnson
11-11-23	at UT Martin											

Game-by-Game Specialists

11-18-23 at Bryant

11-18-23 at Bryant

Date	Opponent	K	P
09-02-23	at Kansas State	Bruns	Heston
09-09-23	Lindenwood	Bruns	Leftrick
09-16-23	Southern Illinois	Bruns	Leftrick
09-23-23	at Eastern Kentucky	Bowman	Leftrick
10-07-23	at Central Arkansas	Bruns	Leftrick
10-14-23	Eastern Illinois	Bruns	Leftrick
10-21-23	at Tennessee Tech	Bruns	Leftrick
10-28-23	at Nicholls	Bruns	Leftrick
11-04-23	Robert Morris	Bruns	Leftrick
11-11-23	at UT Martin		
11-18-23	at Bryant		

2023 Participation Chart

			01	rionnes, Earrinann	0,0
art	icipation Char	t	8	Ivory Jr., Eric	9/5
94	Adams, Harris	9/0	98	Jamerson, Michael	4/0
88	Anderson, Dorian	8/2	7	Johnson, Lawrence	9/9
54	Applewhite, M.	6/6	26	Johnson, Zi'Kef	8/4
0	Booker, Keandre	9/8	19	Joiner, Danny	9/8
46	Bowman, Joe	8/0	95	Keeper, Sam	3/1
93	Brown, Jehchys	2/0	60	AJ Laux	6/1
66	Brumfield, McKel	8/0	59	Leftrick, Logan	8/0
3	Bruns, Logan	9/0	5	Leonard, Ty	9/8
55	Cairo, Nasim	6/2	2	Lewis, Joedrick	9/7
45	Civey, Andrew	2/0	99	Lewis, Steven	9/9
83	Clinkenbeard, Jack	9/4	50	Manuel, Lunden	7/2
12	Cook, Sam	9/9	11	Matthews, Mike	8/0
30	Cunningham, Judd	9/0	14	McDonald, Dalyn	8/6
10	DeLaurent, Paxton	7/7	12	Menne, Greg	1/0
25	Dollar, Slade	9/0	71	Miller, Tyson	8/4
17	Downing, Kyron	7/1	44	Morrissey, Jacob	9/0
65	Failla, Tony	3/0	32	Norman, Bryce	8/8
1	Flournoy, Ryan	7/7	6	Pickens III, Henry	9/5
64	Frye, Chris	3/0	49	Pippin, DC	8/0
4	Fuhrman, Christian	9/9	43	Reed, Nolan	6/0
73	Gibbs, Trey	2/0	18	Riddick, Khalani	9/3
56	Gieg, Zack	9/9	9	Robbins, Keveon	8/0
11	Heitert, Patrick	5/2	33	Sellers, Mitchell	6/1
85	Henderson, Octavius	8/0	69	Sixkiller, Kobe	9/9
6	Hess, Geno	9/9	5	Smith, Darrell	3/0
39	Heston, Adam	1/0	92	Stone, Jaylon	4/0
72	Hill, Jamarcus	7/6	29	Taylor, Antonio	8/1

91 Holmes, LaWilliam 9/5

10	Taylor, Dony'e	9/1
87	Thompson, Braden	5/0
48	Thompson, Latrevion	6/0
15	Todd, Garrett	9/0
75	Truschel, Clive	8/7
77	Turner, Rashad	9/3
3	Vick, Damoriea	7/7
41	Walker, Jenson	9/0
16	Walton, Jeremy	8/1
13	Walton, Mali	9/1
97	Webb, Caleb	1/0
89	West, Jaylan	2/0
42	Williams, Collin	2/0
24	Williams, JaQori	9/0

GAME-BY-GAME STATISTICS

Game-by-Game Rushing/Passing/Receiving

(Games with Statistics Listed Only)

Dorian A	Inderson								
			RECE	IVING					
2023	<u>Opponent</u>	<u>No.</u>	Yds	TD	Lg	<u>No.</u>	Yds	TD	
09-09-23	Lindenwood	0	0	0	0	2	24	0	
09-23-23	at Eastern Kentucky	0	0	0	0	5	57	0	
11-04-23	Robert Morris	0	0	0	0	4	35	1	
	Total	4	12	0	12	11	116	1	

Q'Nairies Anderson

. .

.

			RUSH	ING			RECE	IVING	
2020	<u>Opponent</u>	<u>No.</u>	<u>Yds</u>	TD	Lg	<u>No.</u>	<u>Yds</u>	TD	Lg
04-11-21	at Tennessee State	4	12	0	12	0	0	0	0
	Total	4	12	0	12	0	0	0	0
			RUSH	ING			RECE	IVING	
2021	<u>Opponent</u>	<u>No.</u>	<u>Yds</u>	TD	Lg	<u>No.</u>	<u>Yds</u>	TD	Lg
09-18-21	at Missouri	1	75	1	75	0	0	0	0
09-25-21	Tennessee State	3	21	0	15	1	2	0	2
	Total	4	96	1	75	1	2	0	2

Jack Clinkenbeard

		ŀ	RUSHIN	٧G		RECEIVING			
2022	<u>Opponent</u>	<u>No.</u>	<u>Yds</u>	TD	Lg	<u>No.</u>	<u>Yds</u>	TD	Long
09-17-22	Nicholls	0	0	0	0	1	18	0	18
	Total	0	0	0	0	0	0	0	0
		F	RUSHIN	٧G			RECEIVING		
<u>2023</u>	<u>Opponent</u>	<u>No.</u>	<u>Yds</u>	TD	Lg	<u>No.</u>	<u>Yds</u>	<u>TD</u>	Long
09-02-23	at Kansas State	0	0	0	0	1	5	0	5
09-09-23	Lindenwood	0	0	0	0	3	36	0	19
09-16-23	Southern Illinois	0	0	0	0	5	58	0	30
09-23-23	at Eastern Kentucky	0	0	0	0	4	57	1	23
10-14-23	Eastern Illinois	0	0	0	0	2	20	0	11
10-21-23	at Tennessee Tech	0	0	0	0	3	64	0	56
10-28-23	at Nicholls	0	0	0	0	3	31	0	13
11-04-23	Robert Morris	0	0	0	0	2	18	0	11
	Total	0	0	0	0	23	289	1	56

Paxton DeLaurent

			RUSH	ING			RECE	IVING		
2022	<u>Opponent</u>	<u>No.</u>	<u>Yds</u>	TD	Lg	<u>No.</u>	Yds	TD	Lg	
09-03-22	at Iowa State	12	74	0	20	1	1	0	1	
09-10-22	at Southern Illinois	7	-7	0	3	0	0	0	0	
09-17-22	Nicholls	4	27	1	9	0	0	0	0	
09-24-22	Central Arkansas	15	60	1	16	0	0	0	0	
10-01-22	at Lindenwood	4	22	0	12	0	0	0	0	
10-08-22	Tennessee Tech	6	16	0	24	0	0	0	0	
10-22-22	at Northwestern St.	9	45	0	17	0	0	0	0	
10-29-22	Eastern Kentucky	5	45	1	20	0	0	0	0	
11-05-22	at Tennessee State	4	3	0	12	0	0	0	0	
11-26-22	at Montana	5	3	0	6	0	0	0	0	
	Total	71	288	3	24	1	1	0	1	
					PASSI	NG				
<u>2022</u>	<u>Opponent</u>	<u>Cr</u>	np	<u>Att</u>	<u>Int</u>		<u>Yds</u>	<u>TD</u>	<u>LG</u>	
09-03-22	at Iowa State	1	9	38	1		222	1	41	
09-10-22	at Southern Illinois	3	3	44	0		332	4	42	
09-17-22	Nicholls	2	2	32	1		309	3	42	
09-24-22	Central Arkansas	1	7	31	1		252	2	62	
10-01-22	at Lindenwood	1	9	33	0		312	1	35	
10-08-22	Tennessee Tech	2	2	33	0		266	3	38	
10-22-22	at Northwestern St.	1	3	24	0		201	3	38	
10-29-22	Eastern Kentucky	2	27	46	2		375	1	47	

	_								
11-05-22 11-26-22	at Tennessee State		3 25	14 49	0		138 277	1 0	22 32
11-20-22	at Montana <i>Total</i>		10	49 344	6		277 2,684	0 19	32 62
	TOLAT	2	RUSH		0	2	,	IVING	02
<u>2023</u>	<u>Opponent</u>	<u>No.</u>	Yds	TD	Lg	<u>No.</u>	Yds	TD	Lg
09-02-23	at Kansas State	8	-11	0	14	0	0	0	0
09-09-23	Lindenwood	6	44	0	14	0	0	0	0
09-16-23	Southern Illinois	7	-7	0	8	0	0	0	0
09-23-23	at Eastern Kentucky	14	1	2	11	0	0	0	0
10-07-23 10-14-23	at Central Arkansas	12	13	1	10	0	0	0	0
10-14-23	Eastern Illinois at Tennessee Tech	12 3	45 -10	1 0	21 2	0	0 0	0	0 0
10-21-23	Total	55	-10	4	2	0	0	0	0
	, otal	00	70	-	PASS	-	Ũ	0	Ū
<u>2023</u>	<u>Opponent</u>	C	mp	<u>Att</u>	In	t	Yds	TD	<u>LG</u>
09-02-23	at Kansas State	2	24	36	0		213	0	24
09-09-23	Lindenwood	2	27	35	0		267	3	30
09-16-23	Southern Illinois		26	46	0		251	1	34
09-23-23	at Eastern Kentucky		31	43	0		358	3	34
10-07-23	at Central Arkansas		23	46	1		262	2	31
10-14-23 10-21-23	Eastern Illinois at Tennessee Tech		9 7	31 10	1 0		257 184	1 1	41 89
10-21-23	Total		, 57	247	2		104 1792	11	69 41
	10tal		57	247	2		1752		41
Kyron D	owning								
			RUSH					IVING	
2022	<u>Opponent</u>	<u>No.</u>	<u>Yds</u>	TD	Lg	<u>No.</u>	<u>Yds</u>	TD	Lg
10-22-22	at Northwestern St. <i>Total</i>	0 0	0 0	0 0	0 0	1 1	38 38	0 0	38 38
	TULAT	0	RUSH		0	1		IVING	30
2023	<u>Opponent</u>	No.	Yds	TD	Lg	No.	Yds	TD	Lg
10-28-23	at Nicholls	0	0	0	0	1	8	0	8
	Total	0	0	0	0	1	8	0	8
Ryan Flo	burnoy		RUSH	IING			DECE	IVING	
2022	<u>Opponent</u>	No.	Yds	TD	Lg	No.	Yds	<u>TD</u>	Lg
09-03-22	at Iowa State	0	0	0	0	3	56	0	41
09-10-22	at Southern Illinois	0	0	0	0	10	145	1	42
09-17-22	Nicholls	0	0	0	0	4	52	1	29
09-24-22	Central Arkansas	0	0	0	0	2	68	1	62
10-08-22	Tennessee Tech	0	0	0	0	5	101	2	38
10-22-22	at Northwestern St.	0	0	0	0	5	83	1	32
10-29-22 11-05-22	Eastern Kentucky at Tennessee State	0	0 0	0 0	0	15 2	256 33	1 0	47 22
11-05-22	at Eastern Illinois	0	0	0	0	2	33 11	0	11
11-19-22	Murray State	1	8	1	8	3	18	0	8
11-26-22	at Montana	1	0	0	0	11	161	0	32
	Total	1	8	1	8	61	984	7	62
			RUSH	IING			RECE	IVING	
<u>2023</u>	<u>Opponent</u>	<u>No.</u>	<u>Yds</u>	<u>TD</u>	Lg	<u>No.</u>	<u>Yds</u>	<u>TD</u>	Lg
09-02-23	at Kansas State	0	0	0	0	10	96	0	24
09-09-23	Lindenwood	0	0	0	0	10	99 70	1	30
10-07-23 10-14-23	at Central Arkansas Eastern Illinois	0 2	0 -7	0 0	0 1	6 5	79 98	1 1	31 41
10-14-23	at Tennessee Tech	2	-/	0	0	5 6	98 203	1	41 89
10-28-23	at Nicholls	3	37	1	39	4	62	1	26
11-04-23	Robert Morris	0	0	0	0	4	43	0	16
	Total	5	30	1	39	45	680	5	89

GAME-BY-GAME STATISTICS

Patrick Heitert

	Heitert								
			RUSH	IING			RECE	IVING	
2022	<u>Opponent</u>	<u>No.</u>	<u>Yds</u>	TD	Lg	<u>No.</u>	<u>Yds</u>	<u>TD</u>	Lg
11-12-22	at Eastern Illinois	7	31	1	15	0	0	0	0
11-19-22	Murray State	6	11	0	10	0	0	0	0
	Total	13	42	1	15	0	0	0	0
					PASS	ING			
2022	<u>Opponent</u>	C	np	Att	Int		Yds	TD	LG
<u>2022</u> 11-12-22	at Eastern Illinois		<u>112</u> 11	17	1		140	0	30
11-12-22			0	19	0		81	0	
11-19-22	Murray State								20
	Total	2	21	36	1		221	0	30
			RUSH					IVING	
<u>2023</u>	<u>Opponent</u>	<u>No.</u>	<u>Yds</u>	TD	Lg	<u>No.</u>	<u>Yds</u>	TD	Lg
09-02-23	at Kansas State	1	3	0	3	0	0	0	0
09-09-23	Lindenwood	1	8	0	8	0	0	0	0
10-21-23	at Tennessee Tech	14	21	1	9	0	0	0	0
10-28-23	at Nicholls	14	18	0	14	0	0	0	0
11-04-23	Robert Morris	10	-5	0	6	0	0	0	0
	Total	40	45	1	14	0	0	0	0
					PASS	SING			
2023	<u>Opponent</u>	C	mp	Att	Int		Yds	TD	LG
09-02-23	at Kansas State		<u></u> 1	1	0	<u>.</u>	8	0	8
09-02-23	Lindenwood		2	2	0		7	0	5
10-21-23	at Tennessee Tech		2	2 14	0		, 179	1	60
			-		-			-	
10-28-23	at Nicholls		2	23	0		139	1	26
11-04-23	Robert Morris		4	33	1		144	1	32
	Total	4	41	73	1		477	3	60
	_								
Octaviu	s Henderson								
			RUSH	IING			RECE	IVING	
2023	<u>Opponent</u>	<u>No.</u>	Yds	TD	Lg	<u>No.</u>	Yds	TD	Lg
09-09-23	Lindenwood	0	0	0	0	1	2	0	2
	Total	0	0	0	0	1	2	0	2
Geno He	ss								
Geno He	ess		RUSH	ling			RECE	IVING	
		No	RUSH Yds		La.	No		EIVING	La.
2018	Opponent	<u>No.</u>	<u>Yds</u>	TD	Lg	<u>No.</u> 11	<u>Yds</u>	TD	<u>Lg</u> 17
	<u>Opponent</u> at Tennessee Tech	0	<u>Yds</u> 0	<u>TD</u> 0	0	11	<u>Yds</u> 64	<u>TD</u> 0	17
2018	Opponent		<u>Yds</u> 0 0	<u>TD</u> 0 0	-		<u>Yds</u> 64 64	<u>TD</u> 0 0	
<u>2018</u> 10-06-18	<u>Opponent</u> at Tennessee Tech <i>Total</i>	0 0	<u>Yds</u> 0 0 RUSH	TD 0 0 IING	0	11 11	<u>Yds</u> 64 64 RECE	TD 0 0 EIVING	17 17
<u>2018</u> 10-06-18 <u>2019</u>	Opponent at Tennessee Tech <i>Total</i> Opponent	0 0 <u>No.</u>	<u>Yds</u> 0 0 RUSH <u>Yds</u>	TD 0 0 IING TD	0 0 Lg	11 <i>11</i> <u>No.</u>	<u>Yds</u> 64 64 RECE <u>Yds</u>	TD 0 0 EIVING TD	17 <i>17</i> Lg
<u>2018</u> 10-06-18 <u>2019</u> 08-29-19	<u>Opponent</u> at Tennessee Tech <i>Total</i> <u>Opponent</u> Southern Illinois	0 0 <u>No.</u> 13	<u>Yds</u> 0 <i>RUSH</i> <u>Yds</u> 77	TD 0 0 IING TD 1	0 <i>0</i> <u>Lg</u> 39	11 <i>11</i> <u>No.</u> 0	<u>Yds</u> 64 64 RECE <u>Yds</u> 0	TD 0 elving TD 0	17 <i>17</i> Lg 0
2018 10-06-18 2019 08-29-19 09-07-19	<u>Opponent</u> at Tennessee Tech <i>Total</i> <u>Opponent</u> Southern Illinois at Montana State	0 0 <u>No.</u> 13 13	<u>Yds</u> 0 <i>RUSH</i> <u>Yds</u> 77 90	TD 0 IING TD 1 0	0 0 <u>Lg</u> 39 22	11 <i>11</i> <u>No.</u> 0 0	<u>Yds</u> 64 64 RECE <u>Yds</u> 0 0	TD 0 <i>O</i> EIVING TD 0 0	17 <i>17</i> 0 0
2018 10-06-18 2019 08-29-19 09-07-19 09-14-19	<u>Opponent</u> at Tennessee Tech <i>Total</i> <u>Opponent</u> Southern Illinois	0 0 <u>No.</u> 13	<u>Yds</u> 0 <i>RUSH</i> <u>Yds</u> 77	TD 0 1 1 0 0 0 0	0 <i>0</i> <u>Lg</u> 39	11 <i>11</i> <u>No.</u> 0	<u>Yds</u> 64 64 RECE <u>Yds</u> 0	TD 0 elving TD 0	17 <i>17</i> Lg 0
2018 10-06-18 2019 08-29-19 09-07-19	<u>Opponent</u> at Tennessee Tech <i>Total</i> <u>Opponent</u> Southern Illinois at Montana State	0 0 <u>No.</u> 13 13	<u>Yds</u> 0 <i>RUSH</i> <u>Yds</u> 77 90	TD 0 IING TD 1 0	0 0 <u>Lg</u> 39 22	11 <i>11</i> <u>No.</u> 0 0	<u>Yds</u> 64 64 RECE <u>Yds</u> 0 0	TD 0 <i>O</i> EIVING TD 0 0	17 <i>17</i> 0 0
2018 10-06-18 2019 08-29-19 09-07-19 09-14-19	Opponent at Tennessee Tech <i>Total</i> Opponent Southern Illinois at Montana State at Missouri	0 0 <u>No.</u> 13 13 6	<u>Yds</u> 0 <i>RUSH</i> <u>Yds</u> 77 90 17	TD 0 1 1 0 0 0 0	0 0 <u>Lg</u> 39 22 11	11 <i>11</i> <u>No.</u> 0 0 1	<u>Yds</u> 64 <i>RECE</i> <u>Yds</u> 0 0 -2	TD 0 EIVING TD 0 0 0	17 <i>17</i> 0 0 0
2018 10-06-18 2019 08-29-19 09-07-19 09-14-19 09-21-19	Opponent at Tennessee Tech <i>Total</i> Opponent Southern Illinois at Montana State at Missouri West Virginia State	0 0 <u>No.</u> 13 13 6 10	<u>Yds</u> 0 <i>RUSH</i> <u>Yds</u> 77 90 17 96	TD 0 0 IING TD 1 0 0 2	0 0 <u>Lg</u> 39 22 11 24	11 11 <u>No.</u> 0 0 1 0	Yds 64 64 RECE <u>Yds</u> 0 0 -2 0	<u>TD</u> 0 <i>EVVING</i> <u>TD</u> 0 0 0 0	17 17 0 0 0 0
2018 10-06-18 2019 08-29-19 09-07-19 09-07-19 09-14-19 09-21-19 10-05-19	Opponent at Tennessee Tech <i>Total</i> Opponent Southern Illinois at Montana State at Missouri West Virginia State Tennessee Tech	0 0 <u>No.</u> 13 13 6 10 7	Y <u>ds</u> 0 <i>RUSH</i> Y <u>ds</u> 77 90 17 96 36	TD 0 0 IING TD 1 0 0 2 1	0 0 39 22 11 24 10	11 11 11 0 0 1 0 0	Yds 64 64 RECE Yds 0 0 -2 0 0	TD 0 0 EIVING TD 0 0 0 0 0 0	17 17 0 0 0 0 0 0
2018 10-06-18 2019 08-29-19 09-07-19 09-14-19 09-21-19 10-05-19 10-12-19 10-19-19	Opponent at Tennessee Tech <i>Total</i> Opponent Southern Illinois at Montana State at Missouri West Virginia State Tennessee Tech at Austin Peay	0 0 13 13 6 10 7 7	Yds 0 <i>RUSH</i> <u>Yds</u> 77 90 17 96 36 20	TD 0 0 IING TD 1 0 0 2 1 0	0 0 1 1 2 1 1 2 4 10 11 8	11 11 11 0 0 1 0 0 0 0 0	Yds 64 64 RECE Yds 0 0 -2 0 0 0 0	TD 0 0 2 2 7 1 0 0 0 0 0 0 0 0 0 0 0 0 0 0	17 17 0 0 0 0 0 0 0
2018 10-06-18 2019 08-29-19 09-07-19 09-14-19 09-21-19 10-05-19 10-12-19 10-19-19 10-26-19	Opponent at Tennessee Tech <i>Total</i> Opponent Southern Illinois at Montana State at Missouri West Virginia State Tennessee Tech at Austin Peay at Jacksonville State UT Martin	0 0 13 13 13 6 10 7 7 14 3	Yds 0 0 RUSH 77 90 17 96 36 20 33 5	TD 0 0 IING TD 1 0 0 2 1 0 0 0 0	0 0 1 1 2 1 1 2 4 10 11 8 10	11 11 11 0 0 1 0 0 0 0 0 0	Yds 64 64 RECE Yds 0 0 -2 0 0 0 0 0 0	TD 0 6 7 7 7 7 7 7 7 7 7 7 7 7 7 7 7 7 7 7	17 17 0 0 0 0 0 0 0 0 0 0
2018 10-06-18 2019 08-29-19 09-07-19 09-21-19 10-05-19 10-12-19 10-19-19 10-26-19 11-02-19	Opponent at Tennessee Tech <i>Total</i> Opponent Southern Illinois at Montana State at Missouri West Virginia State Tennessee Tech at Austin Peay at Jacksonville State UT Martin at Tennessee State	0 0 13 13 6 10 7 7 14 3 14	Yds 0 RUSH 77 90 17 96 36 20 33 5 5 156	TD 0 0 100 1 0 0 2 1 0 0 0 2	0 0 39 22 11 24 10 11 8 10 73	11 11 11 0 0 1 0 0 0 0 0 0 0 0	Yds 64 64 RECE Yds 0 0 -2 0 0 0 0 0 0 0 0 0	TD 0 0 100 0	17 17 0 0 0 0 0 0 0 0 0 0 0 0
2018 10-06-18 2019 08-29-19 09-07-19 09-21-19 10-05-19 10-12-19 10-19-19 10-26-19 11-02-19 11-09-19	Opponent at Tennessee Tech <i>Total</i> Opponent Southern Illinois at Montana State at Missouri West Virginia State Tennessee Tech at Austin Peay at Jacksonville State UT Martin at Tennessee State Eastern Kentucky	0 0 13 13 6 10 7 7 14 3 14 10	Yds 0 RUSH 77 90 17 96 36 20 33 5 156 40	TD 0 0 0 0 1 0 0 2 1 0 0 0 2 0	0 0 39 22 11 24 10 11 8 10 73 14	11 11 11 0 0 1 0 0 0 0 0 0 0 0 0	Yds 64 64 RECE Yds 0 0 -2 0 0 0 0 0 0 0 0 0 0 0 0	TD 0 0 TD 0	17 17 0 0 0 0 0 0 0 0 0 0 0 0 0
2018 10-06-18 2019 08-29-19 09-07-19 09-21-19 10-05-19 10-12-19 10-19-19 10-26-19 11-02-19	Opponent at Tennessee Tech <i>Total</i> Opponent Southern Illinois at Montana State at Missouri West Virginia State Tennessee Tech at Austin Peay at Jacksonville State UT Martin at Tennessee State Eastern Kentucky at Eastern Illinois	0 0 13 13 6 10 7 7 14 3 14 10 5	Yds 0 RUSH Yds 77 90 17 96 36 20 33 5 156 40 5	ID 0 ING ID 1 0 2 1 0 2 0	0 0 1 39 22 11 24 10 11 8 10 73 14 5	11 11 11 0 0 1 0 0 0 0 0 0 0 0 0 0 0 0	Yds 64 64 <i>RECE</i> Yds 0 0 -2 0 0 0 0 0 0 0 0 0 0 0 0 0 0 0 0	TD 0 0 0 TD 0 0 0 0 0 0 0 0 0 0 0 0 0 0	17 17 0 0 0 0 0 0 0 0 0 0 0 0 0 0
2018 10-06-18 2019 08-29-19 09-07-19 09-21-19 10-05-19 10-12-19 10-19-19 10-26-19 11-02-19 11-09-19	Opponent at Tennessee Tech <i>Total</i> Opponent Southern Illinois at Montana State at Missouri West Virginia State Tennessee Tech at Austin Peay at Jacksonville State UT Martin at Tennessee State Eastern Kentucky	0 0 13 13 6 10 7 7 14 3 14 10	Yds 0 RUSH Yds 77 90 17 96 36 20 33 5 156 40 5 575	TD 0 1 1 0 2 1 0 2 1 0 0 2 0 0 0 6	0 0 39 22 11 24 10 11 8 10 73 14	11 11 11 0 0 1 0 0 0 0 0 0 0 0 0	Yds 64 64 <i>RECE</i> Yds 0 0 -2 0 0 0 0 0 0 0 0 0 0 0 0 0 0 0 0	TD 0 0 0 TD 0 0 0 0 0 0 0 0 0 0 0 0 0 0	17 17 0 0 0 0 0 0 0 0 0 0 0 0 0
2018 10-06-18 2019 08-29-19 09-07-19 09-14-19 09-21-19 10-26-19 10-12-19 10-26-19 11-02-19 11-09-19 11-16-19	Opponent at Tennessee Tech <i>Total</i> Opponent Southern Illinois at Montana State at Missouri West Virginia State Tennessee Tech at Austin Peay at Jacksonville State UT Martin at Tennessee State Eastern Kentucky at Eastern Illinois <i>Total</i>	0 0 13 13 6 10 7 7 14 3 14 10 5 102	Yds 0 77 90 17 96 36 20 33 5 156 40 5 575 RUSH	TD 0 0 1 1 0 2 1 0 0 2 0 0 0 6 1 1 0 0 0 0 0 0 0 0 0 0 0 0 0 0	0 0 39 22 11 24 10 11 8 10 73 14 5 73	11 11 11 0 0 1 0 0 0 0 0 0 0 0 0 0 1	Yds 64 64 76 0 0 -2 0 0 0 0 0 0 0 0 0 0 0 0 0 0 0 0	ID 0 0 0 0 0 0 0 0 0 0 0 0 0 0 0 0 0 0 0	17 17 0 0 0 0 0 0 0 0 0 0 0 0
2018 10-06-18 2019 08-29-19 09-07-19 09-21-19 10-25-19 10-12-19 10-26-19 11-02-19 11-02-19 11-09-19 11-16-19 2020	Opponent at Tennessee Tech <i>Total</i> Opponent Southern Illinois at Montana State at Missouri West Virginia State Tennessee Tech at Austin Peay at Jacksonville State UT Martin at Tennessee State Eastern Kentucky at Eastern Illinois <i>Total</i> Opponent	0 0 13 13 6 10 7 7 14 3 14 3 14 10 5 102 No.	Yds 0 0 RUSH Yds 77 90 17 90 17 90 17 90 33 5 5 5 5 5 5 5 5 75 RUSH Yds	ID 0 0 IING ID 0 2 1 0 <td>0 0 39 22 11 24 10 11 8 10 73 14 5 73 Lg</td> <td>11 11 11 0 0 1 0 0 0 0 0 0 0 0 0 0 1 No.</td> <td>Yds 64 64 RECE Yds 0 0 -2 0 0 0 0 0 0 0 0 0 0 0 0 0 0 0 8 CE 8 CE</td> <td>ID 0 0 1 0 0 0 0 0 0 0 0 0 0 0 0 0 0 0 0</td> <td>17 17 0 0 0 0 0 0 0 0 0 0 0 0 0 0</td>	0 0 39 22 11 24 10 11 8 10 73 14 5 73 Lg	11 11 11 0 0 1 0 0 0 0 0 0 0 0 0 0 1 No.	Yds 64 64 RECE Yds 0 0 -2 0 0 0 0 0 0 0 0 0 0 0 0 0 0 0 8 CE 8 CE	ID 0 0 1 0 0 0 0 0 0 0 0 0 0 0 0 0 0 0 0	17 17 0 0 0 0 0 0 0 0 0 0 0 0 0 0
2018 10-06-18 2019 08-29-19 09-07-19 09-14-19 09-21-19 10-05-19 10-12-19 10-26-19 11-02-19 11-02-19 11-02-19 11-03-19 11-16-19	Opponent at Tennessee Tech <i>Total</i> Opponent Southern Illinois at Montana State at Missouri West Virginia State Tennessee Tech at Austin Peay at Jacksonville State UT Martin at Tennessee State Eastern Kentucky at Eastern Illinois <i>Total</i> Opponent at Southern Illinois	0 0 13 13 6 10 7 7 14 3 14 10 5 102 No. 16	Yds 0 RUSH 77 90 17 96 36 20 17 96 33 5 5 555 RUSH Yds 128	ID 0 0 0 IING 1 0 0 2 1 0 0 2 0 0 2 0 0 2 0 0 0 2 0 6 IING IING 1	0 0 39 22 11 24 10 11 8 10 73 14 5 73 14 5 73 44	11 11 11 0 0 0 1 0 0 0 0 0 0 0 0 0 0 0	Yds 64 64 RECE Yds 0 -2 0 0 0 0 0 0 0 0 0 0 0 0 0 0 0 0 0	ID 0 0 1 0 0 0 0 0 0 0 0 0 0 0 0 0 0 0 0	17 17 0 0 0 0 0 0 0 0 0 0 0 0 0 0 0 0 0
2018 10-06-18 2019 08-29-19 09-07-19 09-14-19 09-21-19 10-05-19 10-12-19 10-26-19 11-02-19 11-02-19 11-02-19 11-02-19 11-16-19 2020 10-30-20 02-28-21	Opponent at Tennessee Tech <i>Total</i> Opponent Southern Illinois at Montana State at Missouri West Virginia State Tennessee Tech at Austin Peay at Jacksonville State UT Martin at Tennessee State Eastern Kentucky at Eastern Illinois <i>Total</i> Opponent at Southern Illinois at Eastern Illinois	0 0 13 13 13 6 10 7 7 14 3 14 10 5 102 No. 16 11	Yds 0 RUSH 77 90 17 96 36 20 33 5 5 5 5 5 5 5 5 5 5 5 5 5 5 7 5 8 USH 20 40 5 5 5 7 5 8 20 40 20 40 20 40 20 10 20 20 20 20 20 20 20 20 20 20 20 20 20	TD 0 0 IING 1 0 2 1 0 2 1 0 0 0 0 0 0 0 0 0 0 0 0 0 0 0 0 1 1 2	0 0 39 22 11 24 10 11 8 10 73 14 5 73 14 5 73 44 9	11 11 11 0 0 1 0 0 0 0 0 0 0 0 0 0 0 1 1 No.	Yds 64 64 RECE Yds 0 -2 0 0 0 0 0 0 0 0 0 0 0 0 0 0 0 0 0	ID 0 0 1 0 0 0 0 0 0 0 0 0 0 0 0 0 0 0 0	17 17 0 0 0 0 0 0 0 0 0 0 0 0 0 0 0 0 0
2018 10-06-18 2019 08-29-19 09-07-19 09-14-19 09-21-19 10-05-19 10-12-19 10-26-19 11-02-19 11-02-19 11-02-19 11-03-19 11-16-19	Opponent at Tennessee Tech TotalOpponent Southern Illinois at Montana State at Missouri West Virginia State Tennessee Tech at Jacksonville State UT Martin at Tennessee State Eastern Kentucky at Eastern Illinois TotalOpponent at Southern Illinois at Eastern Illinois	0 0 13 13 6 10 7 7 14 3 14 10 5 102 No. 16	Yds 0 RUSH 77 90 17 96 36 20 17 96 33 5 5 555 RUSH Yds 128	ID 0 0 0 IING 1 0 0 2 1 0 0 2 0 0 2 0 0 2 0 0 0 2 0 6 IING IING 1	0 0 39 22 11 24 10 11 8 10 73 14 5 73 14 5 73 44	11 11 11 0 0 0 1 0 0 0 0 0 0 0 0 0 0 0	Yds 64 64 RECE Yds 0 -2 0 0 0 0 0 0 0 0 0 0 0 0 0 0 0 0 0	ID 0 0 1 0 0 0 0 0 0 0 0 0 0 0 0 0 0 0 0	17 17 0 0 0 0 0 0 0 0 0 0 0 0 0 0 0 0 0
2018 10-06-18 2019 08-29-19 09-07-19 09-14-19 09-21-19 10-05-19 10-12-19 10-26-19 11-02-19 11-02-19 11-02-19 11-02-19 11-16-19 2020 10-30-20 02-28-21	Opponent at Tennessee Tech <i>Total</i> Opponent Southern Illinois at Montana State at Missouri West Virginia State Tennessee Tech at Austin Peay at Jacksonville State UT Martin at Tennessee State Eastern Kentucky at Eastern Illinois <i>Total</i> Opponent at Southern Illinois at Eastern Illinois	0 0 13 13 13 6 10 7 7 14 3 14 10 5 102 No. 16 11	Yds 0 RUSH 77 90 17 96 36 20 33 5 5 5 5 5 5 5 5 5 5 5 5 5 5 7 5 8 USH 20 40 5 5 5 7 5 8 20 40 20 40 20 40 20 10 20 20 20 20 20 20 20 20 20 20 20 20 20	TD 0 0 IING 1 0 2 1 0 2 1 0 0 0 0 0 0 0 0 0 0 0 0 0 0 0 0 1 1 2	0 0 39 22 11 24 10 11 8 10 73 14 5 73 14 5 73 44 9	11 11 11 0 0 1 0 0 0 0 0 0 0 0 0 0 0 1 1 No.	Yds 64 64 RECE Yds 0 -2 0 0 0 0 0 0 0 0 0 0 0 0 0 0 0 0 0	ID 0 0 1 0 0 0 0 0 0 0 0 0 0 0 0 0 0 0 0	17 17 0 0 0 0 0 0 0 0 0 0 0 0 0 0 0 0 0
2018 10-06-18 2019 08-29-19 09-07-19 09-14-19 09-21-19 10-05-19 10-12-19 10-26-19 11-02-19 11-02-19 11-02-19 11-08-19 11-16-19 2020 10-30-20 02-28-21 03-07-21	Opponent at Tennessee Tech TotalOpponent Southern Illinois at Montana State at Missouri West Virginia State Tennessee Tech at Jacksonville State UT Martin at Tennessee State Eastern Kentucky at Eastern Illinois TotalOpponent at Southern Illinois at Eastern Illinois	0 0 13 13 13 6 10 7 7 14 3 14 10 5 102 No. 16 11 13	Yds 0 RUSH 77 90 17 96 36 20 33 5 5 5 5 5 5 5 5 5 5 5 7 5 <i>R</i> USH Yds 128 41 70	TD 0 0 IING 1 0 2 1 0 2 0 0 0 0 0 0 0 0 0 0 0 0 0 0 0 0 1 2 0	0 0 39 22 11 24 10 11 8 10 73 14 5 73 Lg 64 9 14	11 11 11 0 0 0 1 0 0 0 0 0 0 0 0 0 0 0	Yds 64 RECE Yds 0 0 -2 0 0 0 0 0 0 0 0 0 0 0 0 0 0 0 0	ID 0 0 1 0 0 0 0 0 0 0 0 0 0 0 0 0 0 0 0	17 17 0 0 0 0 0 0 0 0 0 0 0 0 0 0 0 0 0
2018 10-06-18 2019 08-29-19 09-07-19 09-21-19 10-05-19 10-12-19 10-26-19 11-02-19 11-02-19 11-02-19 11-09-19 11-16-19 2020 10-30-20 02-28-21 03-07-21 03-07-21 03-14-21	Opponent at Tennessee Tech TotalOpponent Southern Illinois at Montana State at Missouri West Virginia State Tennessee Tech at Jacksonville State UT Martin at Tennessee State Eastern Kentucky at Eastern Illinois TotalOpponent at Southern Illinois at Eastern Illinois	0 0 13 13 6 10 7 7 14 3 14 10 5 102 No. 16 11 13 37	Yds 0 RUSH 77 90 17 96 36 20 33 5 555 RUSH Yds 128 41 70 124	TD 0 0 IING 1 0 2 1 0 2 0 0 0 0 0 0 0 0 0 0 0 0 0 0 0 0 0 1 2 0 4	0 0 1 39 22 11 24 10 11 8 10 73 14 5 73 14 5 73 24 9 14 20	11 11 11 11 No. 0 0 0 0 0 0 0 0 0 0 1 No. 1 0 1 1 1 1 1 1 1 1 1 1 1 1 1	Yds 64 RECE Yds 0 -2 0 0 0 0 0 0 0 0 0 0 0 0 0 0 0 0 0	ID 0 0 1 0 0 0 0 0 0 0 0 0 0 0 0 0 0 0 0	17 17 0 0 0 0 0 0 0 0 0 0 0 0 0 0 0 0 0
2018 10-06-18 2019 08-29-19 09-07-19 09-14-19 09-21-19 10-05-19 10-12-19 10-26-19 11-02-19 11-02-19 11-02-19 11-09-19 11-16-19 2020 10-30-20 02-28-21 03-07-21 03-07-21 03-14-21 03-21-21	Opponent at Tennessee Tech TotalOpponent Southern Illinois at Montana State at Missouri West Virginia State Tennessee Tech at Jacksonville State UT Martin at Tennessee State Eastern Kentucky at Eastern Illinois TotalOpponent at Southern Illinois at Eastern Illinois Southern Illinois at Eastern Eastern Illinois at Eastern Eastern Illinois at Eastern	0 0 13 13 6 10 7 7 14 3 14 10 5 102 No. 16 11 13 37 13	Yds 0 RUSH 77 90 17 96 36 20 33 5 5 5 5 5 5 5 5 5 7 5 7 8 USH Yds 128 41 70 124 38	TD 0 0 IING 1 0 2 1 0 2 0 0 2 0	0 0 39 22 11 24 10 11 8 10 73 14 5 73 44 9 14 20 13	11 11 11 11 0 0 0 0 0 0 0 0 0 0 0 0 1 No. 0 0 0 0 0 0 0 0 0 0 0 0 0	Yds 64 RECE Yds 0 0 -2 0 0 0 0 0 0 0 0 0 0 0 0 0 0 0 0	ID 0 0 1 0 0 0 0 0 0 0 0 0 0 0 0 0 0 0 0	17 17 0 0 0 0 0 0 0 0 0 0 0 0 0 0 0 0 0

								-	
04-11-21	at Tennessee State	11	87	3	19	0	0	0	0
	Total	137	666	12	64	2	0	0	3
			RUSH	ING			RECE	IVING	
<u>2021</u>	<u>Opponent</u>	<u>No.</u>	<u>Yds</u>	TD	Lg	<u>No.</u>	Yds	TD	Lg
09-02-21	Southern Illinois	18	104	0	35	1	6	0	6
09-11-21	at Sam Houston	15	42	1	15	0	0	0	0
09-18-21	at Missouri	13	50	1	13	2	31	0	26
09-25-21	Tennessee State	25	205	3	63	1	27	0	27
10-02-21	at Tennessee Tech	16	69	1	33	0	0	0	0
10-09-21	at Austin Peay	28	116	3	14	0	0	0	0
10-16-21	Murray State	22	176	2	60	0	0	0	0
10-23-21	at UT Martin	18	137	1	66	0	0	0	0
10-30-21	Eastern Illinois	28	107	1	17	0	0	0	0
11-13-21	at Murray State	20	111	1	56	1	5	0	5
	Total	203	1117	14	66	5	69	0	27
			RUSH	ING			RECE	IVING	
<u>2022</u>	<u>Opponent</u>	<u>No.</u>	Yds	TD	Lg	<u>No.</u>	<u>Yds</u>	TD	Lg
09-03-22	at Iowa State	6	8	0	5	1	29	0	29
09-10-22	at Southern Illinois	19	65	0	11	0	0	0	0
09-17-22	Nicholls	14	70	1	15	2	15	2	11
09-24-22	Central Arkansas	20	123	0	24	2	24	0	17
10-01-22	at Lindenwood	24	276	4	84	1	14	0	14
10-08-22	Tennessee Tech	13	88	1	20	0	0	0	0
10-22-22	at Northwestern St.	17	207	3	54	0	0	0	0
10-29-22	Eastern Kentucky	19	81	0	16	1	13	0	13
11-05-22	at Tennessee State	18	136	3	44	1	9	0	9
11-12-22	at Eastern Illinois	30	198	3	36	0	0	0	0
11-19-22	Murray State	26	317	4	73	1	10	0	10
11-26-22	at Montana	30	122	2	19	0	0	0	0
	Total	236	1691	21	84	9	114	2	29
			RUSH	ING			RECE	IVING	
2023	<u>Opponent</u>	No.	Yds	TD	Lg	No.	Yds	TD	Lg
09-02-23	at Kansas State	10	-4	0	1	3	23	0	11
09-09-23	Lindenwood	20	115	2	25	0	0	0	0
09-16-23	Southern Illinois	23	99	1	21	7	51	0	34
09-23-23	at Eastern Kentucky	11	43	0	15	2	11	0	8
10-07-23	at Central Arkansas	17	122	1	33	4	27	0	15
10-14-23	Eastern Illinois	17	129	2	44	4	53	0	28
10-21-23	at Tennessee Tech	14	48	1	28	2	16	0	11
10-28-23	at Nicholls	18	128	1	64	3	23	0	15
11-04-23	Robert Morris	20	150	0	37	2	10	0	7
	Total	150	830	8	64	27	214	0	34
Danny 🗸	Joiner								
			RUSH	ING			RECE	IVING	
2022	<u>Opponent</u>	No.	Yds	TD	Long	<u>No.</u>	<u>Yds</u>	TD	Long
09-03-22	at Iowa State	0	0	0	0	0	0	0	0
09-10-22	at Southern Illinois	0	0	0	0	2	0	0	0
09-17-22	Nicholls	0	0	0	0	2	15	0	8
09-24-22	Central Arkansas	0	0	0	0	1	6	0	6
10-01-22	at Lindenwood	0	0	0	0	1	5	0	5
10-08-22	Tennessee Tech	0	0	0	0	1	11	0	11
	Total	0	0	0	0	7	37	0	11
			RUSH	ING			RECE	IVING	

	Total	0	0	0	0	7	37	0	11
		ŀ	RUSHIN	IG			RECE	IVING	;
2023	<u>Opponent</u>	<u>No.</u>	<u>Yds</u>	TD	Long	No.	<u>Yds</u>	TD	Long
09-02-23	at Kansas State	0	0	0	0	1	16	0	16
10-07-23	at Central Arkansas	0	0	0	0	1	7	0	7
10-14-23	Eastern Illinois	0	0	0	0	1	13	0	13
10-21-23	at Tennessee Tech	0	0	0	0	1	8	0	8
	Total	0	0	0	0	4	44	0	16

GAME-BY-GAME STATISTICS

Dalyn McDonald

		ŀ	RUSHIN		RECEIVING				
2022	<u>Opponent</u>	<u>No.</u>	<u>Yds</u>	TD	Lg	<u>No.</u>	<u>Yds</u>	<u>TD</u>	Long
09-17-22	Nicholls	0	0	0	0	2	59	0	39
09-24-22	Central Arkansas	0	0	0	0	1	6	0	6
10-1-22	at Lindenwood	0	0	0	0	1	5	0	5
	Total	0	0	0	0	4	70	0	39
		ŀ	RUSHIN	IG			RECE	IVING	;
<u>2023</u>	<u>Opponent</u>	<u>No.</u>	<u>Yds</u>	TD	Lg	<u>No.</u>	<u>Yds</u>	TD	Long
09-16-23	Southern Illinois	0	0	0	0	1	27	0	27
09-23-23	at Eastern Kentucky	1	8	0	8	5	45	0	19
10-07-23	at Central Arkansas	0	0	0	0	5	45	1	16
10-14-23	Eastern Illinois	1	26	0	26	0	0	0	0
10-21-23	at Tennessee Tech	0	0	0	0	2	11	1	7
11-04-23	Robert Morris	0	0	0	0	2	38	0	32
	Total	2	34	0	26	15	166	2	32

Keveon Robbins

INCOCOTT									
			RECE	IVING					
2022	<u>Opponent</u>	<u>No.</u>	<u>Yds</u>	TD	Lg	<u>No.</u>	<u>Yds</u>	TD	Lg
10-22-22	at Northwestern St.	2	14	0	14	0	0	0	0
11-05-22	at Tennessee State	6	51	1	20	0	0	0	0
11-12-22	at Eastern Illinois	6	42	0	28	0	0	0	0
	Total	14	107	1	20	0	0	0	0
			RUSH	ING			RECE	IVING	
2023	<u>Opponent</u>	<u>No.</u>	<u>Yds</u>	TD	Lg	<u>No.</u>	<u>Yds</u>	TD	Lg
09-02-23	at Kansas State	1	0	0	0	0	0	0	0
09-09-23	Lindenwood	1	5	0	5	0	0	0	0
09-23-23	at Eastern Kentucky	2	12	0	6	0	0	0	0
10-07-23	at Central Arkansas	5	21	0	11	0	0	0	0
10-14-23	Eastern Illinois	7	25	1	11	0	0	0	0
10-21-23	at Tennessee Tech	5	9	0	3	0	0	0	0
10-28-23	at Nicholls	7	27	0	20	0	0	0	0
	Total	28	99	1	20	0	0	0	0

Cole Ruble

		RUSHING				RECEIVING				
2023	<u>Opponent</u>	No.	<u>Yds</u>	TD	Lg	<u>No.</u>	<u>Yds</u>	TD	Lg	
11-04-23	Robert Morris	2	5	0	3	0	0	0	0	
	Total	2	5	0	3	0	0	0	0	

Mitchell Sellers

		RUSHING				RECEIVING			
2023	<u>Opponent</u>	<u>No.</u>	<u>Yds</u>	TD	Lg	<u>No.</u>	<u>Yds</u>	TD	Lg
09-02-23	at Kansas State	0	0	0	0	3	21	0	15
09-09-23	Lindenwood	0	0	0	0	1	5	0	5
09-16-23	Southern Illinois	0	0	0	0	4	43	1	21
09-23-23	at Eastern Kentucky	0	0	0	0	4	53	0	20
10-07-23	at Central Arkansas	0	0	0	0	3	24	0	11
10-14-23	Eastern Illinois	0	0	0	0	3	30	0	16
	Total	0	0	0	0	18	176	1	21

Darrell Smith

		RUSHING							
2022	<u>Opponent</u>	<u>No.</u>	<u>Yds</u>	TD	Lg	<u>No.</u>	<u>Yds</u>	TD	Lg
09-03-22	at Iowa State	1	7	0	7	1	9	0	9
09-17-22	Nicholls	2	3	0	3	1	-5	0	-5
10-22-22	at Northwestern St.	9	49	0	14	0	0	0	0
11-05-22	at Tennessee State	4	74	1	56	0	0	0	0
11-12-22	at Eastern Illinois	2	9	0	6	0	0	0	0
11-19-22	Murray State	7	28	0	11	0	0	0	0
11-26-22	at Montana	3	17	0	11	0	0	0	0
	Total	28	187	1	56	2	4	0	9
09-17-22 10-22-22 11-05-22 11-12-22 11-19-22	Nicholls at Northwestern St. at Tennessee State at Eastern Illinois Murray State at Montana	9 4 2 7 3	49 74 9 28 17	0 0 1 0 0	3 14 56 6 11 11	1 0 0 0 0	-5 0 0 0 0	0 0 0 0 0	

			RUSH					IVING	
<u>2023</u> 09-02-23	<u>Opponent</u> at Kansas State	<u>No.</u> 6	<u>Yds</u> 18	<u>TD</u> 0	<u>Lg</u> 11	<u>No.</u> 0	<u>Yds</u> 0	<u>TD</u> 0	<u>Lg</u> 0
09-02-23	Lindenwood	11	49	0	17	1	5	0	5
09-16-23	Southern Illinois	1	-6	õ	0	1	-2	0	0
	Total	18	61	0	17	2	3	0	5
Corrett	Todd								
Garrett	Ioda		RUSH	ING			RECE	IVING	
2020	<u>Opponent</u>	<u>No.</u>	Yds	TD	Lg	<u>No.</u>	<u>Yds</u>	TD	Lg
02-28-21	at Eastern Illinois	0	0	0	0	4	39	0	19
	Total	0	0	0	0	4	39	0	19
0001	Oracart	NI-	RUSH		1	NI		IVING	1 -
<u>2021</u> 09-02-21	<u>Opponent</u> at Southern Illinois	<u>No.</u> 0	<u>Yds</u> 0	<u>TD</u> 0	<u>Lg</u> 0	<u>No.</u> 1	<u>Yds</u> 6	<u>TD</u> 1	<u>Lg</u> 6
10-02-21	at Tennessee Tech	0	0	0	0	1	9	0	9
	Total	0	0	0	0	2	15	1	9
			RUSH	ING			RECE	IVING	
2022	<u>Opponent</u>	<u>No.</u>	<u>Yds</u>	<u>TD</u>	Lg	<u>No.</u>	<u>Yds</u>	<u>TD</u>	Lg
09-10-22	at Southern Illinois	0	0	0	0	1	17	0	17
09-17-22 10-01-22	Nicholls at Lindenwood	0	0 0	0 0	0 0	1 1	3 35	0	3 35
10-01-22	Tennessee Tech	0	0	0	0	1	35 19	0	35 19
10 00 11	Total	0	0	0	0	4	74	0	35
			RUSH	ING			RECE	IVING	
<u>2023</u>	<u>Opponent</u>	<u>No.</u>	<u>Yds</u>	TD	Lg	<u>No.</u>	<u>Yds</u>	TD	Lg
09-09-23	Lindenwod	0	0	0	0	1	2	0	2
10-21-23 10-28-23	at Tennessee Tech at Nicholls	0	0	0	0	1 1	35 15	0	35
10-28-23	at Nicholis Total	0 0	0 0	0 0	0 0	3	15 52	0 0	15 35
	, otal	Ū	Ũ	Ū	Ũ	0	02	0	00
	No Viels								
Damorie	avick								
		No	RUSH		L a	No		IVING	L.a.
2022	Opponent	<u>No.</u> 0	Yds	TD	Lg 0	<u>No.</u> 5	Yds	TD	<u>Lg</u> 11
		<u>No.</u> 0 0			<u>Lg</u> 0 0	<u>No.</u> 5 2			<u>Lg</u> 11 15
<u>2022</u> 09-03-22	<u>Opponent</u> at Iowa State	0	<u>Yds</u> 0	TD 0	0	5	<u>Yds</u> 45	<u>TD</u> 1	11
2022 09-03-22 09-10-22 09-24-22 10-01-22	Opponent at Iowa State at Southern Illinois Central Arkansas at Lindenwood	0 0 0	<u>Yds</u> 0 0 0	<u>TD</u> 0 0 0	0 0 0 0	5 2 2 5	<u>Yds</u> 45 17 16 79	<u>TD</u> 1 1 0 0	11 15 12 31
2022 09-03-22 09-10-22 09-24-22 10-01-22 10-08-22	Opponent at Iowa State at Southern Illinois Central Arkansas at Lindenwood Tennessee Tech	0 0 0 0	<u>Yds</u> 0 0 0 0	TD 0 0 0 0 0	0 0 0 0 0	5 2 2 5 9	<u>Yds</u> 45 17 16 79 76	TD 1 1 0 0	11 15 12 31 12
2022 09-03-22 09-10-22 09-24-22 10-01-22 10-08-22 10-22-22	Opponent at Iowa State at Southern Illinois Central Arkansas at Lindenwood Tennessee Tech at Northwestern St.	0 0 0 0 0	<u>Yds</u> 0 0 0 0 0	TD 0 0 0 0 0 0	0 0 0 0 0	5 2 5 9 1	Yds 45 17 16 79 76 3	TD 1 1 0 0 0 1	11 15 12 31 12 3
2022 09-03-22 09-10-22 09-24-22 10-01-22 10-08-22	Opponent at Iowa State at Southern Illinois Central Arkansas at Lindenwood Tennessee Tech at Northwestern St. Eastern Kentucky	0 0 0 0 0 0	<u>Yds</u> 0 0 0 0 0 0	TD 0 0 0 0 0 0 0 0	0 0 0 0 0 0	5 2 5 9 1 2	Yds 45 17 16 79 76 3 14	TD 1 1 0 0 0 1 0	11 15 12 31 12 3 10
2022 09-03-22 09-10-22 09-24-22 10-01-22 10-08-22 10-22-22 10-29-22	Opponent at Iowa State at Southern Illinois Central Arkansas at Lindenwood Tennessee Tech at Northwestern St.	0 0 0 0 0	<u>Yds</u> 0 0 0 0 0	TD 0 0 0 0 0 0	0 0 0 0 0	5 2 5 9 1	Yds 45 17 16 79 76 3	TD 1 1 0 0 0 1	11 15 12 31 12 3
2022 09-03-22 09-10-22 09-24-22 10-01-22 10-08-22 10-22-22 10-29-22 11-05-22	Opponent at Iowa State at Southern Illinois Central Arkansas at Lindenwood Tennessee Tech at Northwestern St. Eastern Kentucky at Tennessee State	0 0 0 0 0 0	Yds 0 0 0 0 0 0 0 0 0	TD 0 0 0 0 0 0 0 0 0 0	0 0 0 0 0 0 0 0	5 2 5 9 1 2 5	Yds 45 17 16 79 76 3 14 46	TD 1 1 0 0 0 1 0 1	11 15 12 31 12 3 10 13
2022 09-03-22 09-10-22 09-24-22 10-01-22 10-08-22 10-22-22 10-29-22 11-05-22 11-12-22	Opponent at Iowa State at Southern Illinois Central Arkansas at Lindenwood Tennessee Tech at Northwestern St. Eastern Kentucky at Tennessee State at Eastern Illinois Murray State at Montana	0 0 0 0 0 0 0 0 0	Yds 0 0 0 0 0 0 0 0 0 0 0 0 0	TD 0 0 0 0 0 0 0 0 0 0 0 0 0	0 0 0 0 0 0 0 0 0 0 0	5 2 5 9 1 2 5 3 2 7	Yds 45 17 16 79 76 3 14 46 39 14 67	TD 1 1 0 0 1 0 1 0 0 0 0	11 15 12 31 12 3 10 13 18 11 15
2022 09-03-22 09-10-22 09-24-22 10-01-22 10-08-22 10-22-22 10-29-22 11-05-22 11-12-22 11-19-22	Opponent at Iowa State at Southern Illinois Central Arkansas at Lindenwood Tennessee Tech at Northwestern St. Eastern Kentucky at Tennessee State at Eastern Illinois Murray State	0 0 0 0 0 0 0 0	Yds 0 0 0 0 0 0 0 0 0 0 0 0 0 0	TD 0 0 0 0 0 0 0 0 0 0 0 0 0 0	0 0 0 0 0 0 0 0 0 0	5 2 5 9 1 2 5 3 2	Yds 45 17 16 79 76 3 14 46 39 14 67 416	TD 1 1 0 0 1 0 1 0 1 0 0 0 4	11 15 12 31 12 3 10 13 18 11
2022 09-03-22 09-10-22 09-24-22 10-01-22 10-08-22 10-22-22 10-29-22 11-05-22 11-19-22 11-19-22 11-26-22	Opponent at Iowa State at Southern Illinois Central Arkansas at Lindenwood Tennessee Tech at Northwestern St. Eastern Kentucky at Tennessee State at Eastern Illinois Murray State at Montana Total		Yds 0 0 0 0 0 0 0 0 0 0 0 0 0 0 0 0 0 0 0	TD 0 0 0 0 0 0 0 0 0 0 0 0 0 0 0 0 0 0 0		5 2 5 9 1 2 5 3 2 7 43	Yds 45 17 16 79 76 3 14 46 39 14 67 416 <i>RECE</i>	TD 1 1 0 0 1 0 1 0 0 0 4 4	11 15 12 31 12 3 10 13 18 11 15 31
2022 09-03-22 09-10-22 09-24-22 10-01-22 10-08-22 10-22-22 10-29-22 11-05-22 11-12-22 11-26-22 2023	Opponentat lowa Stateat Southern IllinoisCentral Arkansasat LindenwoodTennessee Techat Northwestern St.Eastern Kentuckyat Tennessee Stateat Eastern IllinoisMurray Stateat MontanaTotalOpponent	0 0 0 0 0 0 0 0 0 0 0 0	Yds 0 0 0 0 0 0 0 0 0 0 0 8 USH Yds	TD 0 0 0 0 0 0 0 0 0 0 0 0 0 0 0 0 0 0 0		5 2 5 9 1 2 5 3 2 7 43 No.	Yds 45 17 16 79 76 3 14 46 39 14 67 416 <i>RECE</i> Yds	TD 1 1 0 0 1 0 1 0 0 1 0 0 4 4 WING TD	11 15 12 31 12 3 10 13 18 11 15 <i>31</i>
2022 09-03-22 09-10-22 09-24-22 10-01-22 10-08-22 10-22-22 10-29-22 11-05-22 11-19-22 11-19-22 11-26-22	Opponent at Iowa State at Southern Illinois Central Arkansas at Lindenwood Tennessee Tech at Northwestern St. Eastern Kentucky at Tennessee State at Eastern Illinois Murray State at Montana Total		Yds 0 0 0 0 0 0 0 0 0 0 0 0 0 0 0 0 0 0 0	TD 0 0 0 0 0 0 0 0 0 0 0 0 0 0 0 0 0 0 0		5 2 5 9 1 2 5 3 2 7 43	Yds 45 17 16 79 76 3 14 46 39 14 67 416 <i>RECE</i>	TD 1 1 0 0 1 0 1 0 0 0 4 4	11 15 12 31 12 3 10 13 18 11 15 31
2022 09-03-22 09-10-22 09-24-22 10-01-22 10-08-22 10-22-22 10-29-22 11-05-22 11-12-22 11-12-22 11-26-22 2023 09-02-23	Opponentat lowa Stateat Southern IllinoisCentral Arkansasat LindenwoodTennessee Techat Northwestern St.Eastern Kentuckyat Tennessee Stateat Eastern IllinoisMurray Stateat MontanaTotalOpponentat Kansas State	0 0 0 0 0 0 0 0 0 0 0 0 0 0	Yds 0 0 0 0 0 0 0 0 0 0 0 0 0 0 0 0 0 0 0	TD 0 0 0 0 0 0 0 0 0 0 0 0 0 0 0 0 0 0 0		5 2 5 9 1 2 5 3 2 7 43 No. 10	Yds 45 17 16 79 76 3 14 46 39 14 67 416 <i>RECE</i> Yds 52	TD 1 0 0 1 0 1 0 0 1 0 0 4 4 <i>TD</i> 0	11 15 12 31 12 3 10 13 18 11 15 <i>31</i> Lg 16
2022 09-03-22 09-10-22 09-24-22 10-01-22 10-22-22 10-29-22 11-05-22 11-19-22 11-19-22 11-26-22 2023 09-02-23 09-02-23 09-09-23 09-16-23 09-23-23	Opponentat Iowa Stateat Southern IllinoisCentral Arkansasat LindenwoodTennessee Techat Northwestern St.Eastern Kentuckyat Tennessee Stateat Eastern IllinoisMurray Stateat MontanaTotalOpponentat Kansas StateLindenwoodSouthern Illinoisat Eastern Kentucky	0 0 0 0 0 0 0 0 0 0 0 0 0 0 0 0 0 0 0	Yds 0 0 0 0 0 0 0 0 0 0 0 0 0 0 0 0 0 0 0	TD 0	0 0 0 0 0 0 0 0 0 0 0 0 0 0 0 0 0 0 0	5 2 5 9 1 2 5 3 2 7 4 3 7 4 3 No. 10 10 8 11	Yds 45 17 16 79 76 3 14 46 39 14 46 8 20 14 67 416 <i>RECE</i> 52 101 74 135	TD 1 1 0 0 1 0 1 0 1 0 4 <i>TD</i> 0 2 0 2	11 15 12 31 12 3 10 13 18 11 15 31 16 28 15 26
2022 09-03-22 09-10-22 09-24-22 10-01-22 10-22-22 10-29-22 11-05-22 11-19-22 11-19-22 11-26-22 2023 09-02-23 09-02-23 09-09-23 09-16-23 09-23-23 10-07-23	Opponentat Iowa Stateat Southern IllinoisCentral Arkansasat LindenwoodTennessee Techat Northwestern St.Eastern Kentuckyat Tennessee Stateat Eastern IllinoisMurray Stateat MontanaTotalOpponentat Kansas StateLindenwoodSouthern Illinoisat Eastern Kentuckyat Central Arkansas	0 0 0 0 0 0 0 0 0 0 0 0 0 0 0 0 0 0 0	Yds 0 0 0 0 0 0 0 0 0 0 0 0 0 0 0 0 0 0 0	ID 0		5 2 5 9 1 2 5 3 2 7 4 3 7 4 3 No. 10 10 8 11 6	Yds 45 17 16 79 76 3 14 46 39 14 476 <i>RECEE</i> Yds 52 101 74 135 80	TD 1 1 0 0 1 0 1 0 1 0 4 <i>IVING</i> TD 0 2 0 2 0	11 15 12 31 12 3 10 13 18 11 5 37 16 28 15 26 17
2022 09-03-22 09-10-22 09-24-22 10-01-22 10-22-22 10-22-22 11-05-22 11-12-22 11-19-22 11-26-22 2023 09-02-23 09-02-23 09-02-23 09-02-23 09-02-23 10-07-23 10-07-23 10-07-23	Opponentat Iowa Stateat Southern IllinoisCentral Arkansasat LindenwoodTennessee Techat Northwestern St.Eastern Kentuckyat Tennessee Stateat Eastern IllinoisMurray Stateat MontanaTotalOpponentat Kansas StateLindenwoodSouthern Illinoisat Eastern Kentuckyat Central ArkansasEastern Illinois	0 0 0 0 0 0 0 0 0 0 0 0 0 0 0 0 0 0 0	Yds 0 0 0 0 0 0 0 0 0 0 0 0 0 0 0 0 0 0 0	TD 0		5 2 5 9 1 2 5 3 2 7 3 2 7 4 3 No. 10 10 8 11 6 3	Yds 45 17 16 79 76 3 14 46 39 416 <i>RECEE</i> Yds 52 101 74 135 80 17	TD 1 1 0 0 1 0 1 0 1 0 0 4 <i>TD</i> 0 2 0 2 0 0 0	11 15 12 31 12 3 10 13 18 11 15 37 16 28 15 26 17 7
2022 09-03-22 09-10-22 09-24-22 10-01-22 10-22-22 10-29-22 11-05-22 11-19-22 11-19-22 11-26-22 2023 09-02-23 09-02-23 09-09-23 09-16-23 09-23-23 10-07-23	Opponentat Iowa Stateat Southern IllinoisCentral Arkansasat LindenwoodTennessee Techat Northwestern St.Eastern Kentuckyat Tennessee Stateat Eastern IllinoisMurray Stateat MontanaTotalOpponentat Kansas StateLindenwoodSouthern Illinoisat Eastern Kentuckyat Central Arkansas	0 0 0 0 0 0 0 0 0 0 0 0 0 0 0 0 0 0 0	Yds 0 0 0 0 0 0 0 0 0 0 0 0 0 0 0 0 0 0 0	ID 0		5 2 5 9 1 2 5 3 2 7 4 3 7 4 3 No. 10 10 8 11 6	Yds 45 17 16 79 76 3 14 46 39 14 476 <i>RECEE</i> Yds 52 101 74 135 80	TD 1 1 0 0 1 0 1 0 1 0 4 <i>IVING</i> TD 0 2 0 2 0	11 15 12 31 12 3 10 13 18 11 5 37 16 28 15 26 17
2022 09-03-22 09-10-22 09-24-22 10-08-22 10-08-22 10-22-22 11-05-22 11-12-22 11-12-22 11-26-22 2023 09-02-23 09-02-23 09-09-23 09-09-23 09-02-23 10-16-23 10-7-23 10-14-23	Opponentat Iowa Stateat Southern IllinoisCentral Arkansasat LindenwoodTennessee Techat Northwestern St.Eastern Kentuckyat Tennessee Stateat Eastern IllinoisMurray Stateat MontanaTotalOpponentat Kansas StateLindenwoodSouthern Illinoisat Eastern Kentuckyat Eastern Kentuckyat Central ArkansasEastern Illinoisat Tennessee TechTotal	0 0 0 0 0 0 0 0 0 0 0 0 0 0 0 0 0 0 0	Yds 0 0 0 0 0 0 0 0 0 0 0 0 0 0 0 0 0 0 0	ID 0 0 0 0 0 0 0 0 0 0 0 0 0 0 0 0 0 0 0	0 0 0 0 0 0 0 0 0 0 0 0 0 0 0 0 0 0 0	5 2 5 9 1 2 5 3 2 7 3 2 7 4 3 No. 10 10 8 11 6 3 4	Yds 45 17 16 79 76 3 14 46 39 14 46 7 416 <i>RECE</i> Yds 52 101 74 135 80 17 26	TD 1 1 0 0 1 0 1 0 1 0 1 0 4 <i>tiving</i> 7 0 2 0 2 0 0 0 2 0 0 0 2 0 0 0 0 0 1 0 0 0 0 0 0 0 0 0 0 0 0 0	11 15 12 31 12 3 10 13 18 11 15 37 16 28 15 26 17 7 9
2022 09-03-22 09-10-22 09-24-22 10-01-22 10-22-22 10-22-22 11-05-22 11-12-22 11-19-22 11-26-22 2023 09-02-23 09-02-23 09-02-23 09-02-23 09-02-23 10-07-23 10-07-23 10-07-23	Opponentat Iowa Stateat Southern IllinoisCentral Arkansasat LindenwoodTennessee Techat Northwestern St.Eastern Kentuckyat Tennessee Stateat Eastern IllinoisMurray Stateat MontanaTotalOpponentat Kansas StateLindenwoodSouthern Illinoisat Eastern Kentuckyat Eastern Kentuckyat Central ArkansasEastern Illinoisat Tennessee TechTotal	0 0 0 0 0 0 0 0 0 0 0 0 0 0 0 0 0 0 0	Yds 0 0 0 0 0 0 0 0 0 0 0 0 0 0 0 0 0 0 0	D 0 0 0 0 0 0 0 0 0 0 0 0 0 0 0 0 0 0 0	0 0 0 0 0 0 0 0 0 0 0 0 0 0 0 0 0 0 0	5 2 5 9 1 2 5 3 2 7 3 2 7 4 3 No. 10 10 8 11 6 3 4	Yds 45 17 16 79 76 3 14 46 80 414 67 416 <i>RECE</i> 52 101 74 135 80 17 26 485	TD 1 1 0 0 1 0 1 0 0 4 <i>TD</i> 0 2 0 2 0 2 0 4 4	11 15 12 31 12 3 10 13 18 11 15 37 16 28 15 26 17 7 9
2022 09-03-22 09-10-22 09-24-22 10-08-22 10-08-22 10-22-22 11-05-22 11-12-22 11-12-22 11-26-22 2023 09-02-23 09-02-23 09-09-23 09-09-23 09-02-23 10-16-23 10-7-23 10-14-23	Opponentat Iowa Stateat Southern IllinoisCentral Arkansasat LindenwoodTennessee Techat Northwestern St.Eastern Kentuckyat Tennessee Stateat Eastern IllinoisMurray Stateat MontanaTotalOpponentat Kansas StateLindenwoodSouthern Illinoisat Eastern Kentuckyat Central ArkansasEastern Kentuckyat Tennessee TechTotal	0 0 0 0 0 0 0 0 0 0 0 0 0 0 0 0 0 0 0	Yds 0 0 0 0 0 0 0 0 0 0 0 0 0 0 0 0 0 0 0	D 0 0 0 0 0 0 0 0 0 0 0 0 0 0 0 0 0 0 0		5 2 5 9 1 2 5 3 2 7 43 No. 10 10 8 11 6 3 4 52	Yds 45 17 16 79 76 3 14 46 79 14 67 416 RECEE Yds 52 101 74 135 80 17 26 485 RECEE	TD 1 1 0 0 1 0 1 0 1 0 1 0 4 <i>tiving</i> 7 0 2 0 2 0 0 0 2 0 0 0 2 0 0 0 0 0 1 0 0 0 0 0 0 0 0 0 0 0 0 0	11 15 12 31 12 3 10 13 18 11 15 31 16 28 15 26 7 9 28
2022 09-03-22 09-10-22 09-24-22 10-01-22 10-22-22 10-22-22 11-22-22 11-12-22 11-26-22 2023 09-02-23 09-02-23 09-02-23 09-02-23 09-02-23 09-02-23 09-02-23 09-02-23 10-14-23 10-21-23	Opponentat Iowa Stateat Southern IllinoisCentral Arkansasat LindenwoodTennessee Techat Northwestern St.Eastern Kentuckyat Tennessee Stateat Eastern IllinoisMurray Stateat MontanaTotalOpponentat Kansas StateLindenwoodSouthern Illinoisat Eastern Kentuckyat Eastern Kentuckyat Central ArkansasEastern Illinoisat Tennessee TechTotal	0 0 0 0 0 0 0 0 0 0 0 0 0 0 0 0 0 0 0	Yds 0 0 0 0 0 0 0 0 0 0 0 0 0 0 0 0 0 0 0	TD 0 0 0 0 0 0 0 0 0 0 0 0 0 0 0 0 0 0 0	0 0 0 0 0 0 0 0 0 0 0 0 0 0 0 0 0 0 0	5 2 5 9 1 2 5 3 2 7 3 2 7 4 3 No. 10 10 8 11 6 3 4	Yds 45 17 16 79 76 3 14 46 80 414 67 416 <i>RECE</i> 52 101 74 135 80 17 26 485	TD 1 1 0 0 1 0 1 0 1 0 0 4 <i>TD</i> 0 2 0 2 0 2 0 0 4 <i>TD</i> 0 2 0 0 4 <i>TD</i> 0 2 0 0 4 <i>TD</i> 0 <i>TD</i> 0 <i>TD</i> 0 <i>TD</i> 0 <i>TD</i> 0 <i>TD</i> 0 <i>TD</i> 0 <i>TD</i> 0 <i>TD</i> 0 <i>TD</i> 0 <i>TD</i> 0 <i>TD</i> 0 <i>TD</i> 0 <i>TD</i> 0 <i>TD</i> 0 <i>TD</i> 0 <i>TD</i> 0 <i>TD</i> 0 <i>TD</i> 0 <i>TD</i> 0 <i>TD</i> 0 <i>TD</i> 0 <i>TD</i> 0 <i>TD</i> 0 <i>TD</i> 0 <i>TD</i> 0 <i>TD</i> 0 <i>TD</i> 0 <i>TD</i> 0 <i>TD</i> 0 <i>TD</i> <i>TD</i> 0 <i>TD</i> 0 <i>TD</i> 0 <i>TD</i> <i>TD</i> 0 <i>TD</i> 0 <i>TD</i> 0 <i>TD</i> 0 <i>TD</i> 0 <i>TD</i> 0 <i>TD</i> 0 <i>TD</i> 0 <i>TD</i> 0 <i>TD</i> 0 <i>TD</i> 0 <i>TD</i> 0 <i>TD</i> 0 <i>TD</i> 0 <i>TD</i> 0 <i>TD</i> 0 <i>TD</i> 0 <i>TD</i> 0 <i>TD</i> <i>TD</i> 0 <i>TD</i> 0 <i>TD</i> 0 <i>TD</i> <i>TD</i> 0 <i>TD</i> <i>TD</i> <i>TD</i> <i>TD</i> <i>TD</i> <i>TD</i> <i>TD</i> <i>TD</i> <i>TD</i> <i>TD</i> <i>TD</i> <i>TD</i> <i>TD</i> <i>TD</i> <i>TD</i> <i>TD</i> <i>TD</i> <i>TD</i> <i>TD</i> <i>TD</i> <i>TD</i> <i>TD</i> <i>TD</i> <i>TD</i> <i>TD</i> <i>TD</i> <i>TD</i> <i>TD</i> <i>TD</i> <i>TD</i> <i>TD</i> <i>TD</i> <i>TD</i> <i>TD</i> <i>TD</i> <i>TD</i> <i>TD</i> <i>TD</i> <i>TD</i> <i>TD</i> <i>TD</i> <i>TD</i> <i>TD</i> <i>TD</i> <i>TD</i> <i>TD</i> <i>TD</i> <i>TD</i> <i>TD</i> <i>TD</i> <i>TD</i> <i>TD</i> <i>TD</i> <i>TD</i> <i>TD</i> <i>TD</i> <i>TD</i> <i>TD</i> <i>TD</i> <i>TD</i> <i>TD</i> <i>TD</i> <i>TD</i> <i>TD</i> <i>TD</i> <i>TD</i> <i>TD</i> <i>TD</i> <i>TD</i> <i>TD</i> <i>TD</i> <i>TD</i> <i>TD</i> <i>TD</i> <i>TD</i> <i>TD</i> <i>TD</i> <i>TD</i> <i>TD</i> <i>TD</i> <i>TD</i> <i>TD</i> <i>TD</i> <i>TD</i> <i>TD</i> <i>TD</i> <i>TD</i> <i>TD</i> <i>TD</i> <i>TD</i> <i>TD</i> <i>TD</i> <i>TD</i> <i>TD</i> <i>TD</i> <i>TD</i> <i>TD</i> <i>TD</i> <i>TD</i> <i>TD</i> <i>TD</i> <i>TD</i> <i>TD</i> <i>TD</i> <i>TD</i> <i>TD</i> <i>TD</i> <i>TD</i> <i>TD</i> <i>TD</i> <i>TD</i> <i>TD</i> <i>TD</i> <i>TD</i> <i>TD</i> <i>TD</i> <i>TD</i> <i>TD</i> <i>TD</i> <i>TD</i> <i>TD</i> <i>TD</i> <i>TD</i> <i>TD</i> <i>TD</i> <i>TD</i> <i>TD</i> <i>TD</i> <i>TD</i> <i>TD</i> <i>TD</i> <i>TD</i> <i>TD</i> <i>TD</i> <i>TD</i> <i>TD</i> <i>TD</i> <i>TD</i> <i>TD</i> <i>TD</i> <i>TD</i> <i>TD</i> <i>TD</i> <i>TD</i> <i>TD</i> <i>TD</i> <i>TD</i> <i>TD</i> <i>TD</i> <i>TD</i> <i>TD</i> <i>TD</i> <i>TD</i> <i>TD</i> <i>TD</i> <i>TD</i> <i>TD</i> <i>TD</i> <i>TD</i> <i>TD</i> <i>TD</i> <i>TD</i> <i>TD</i> <i>TD</i> <i>TD</i> <i>TD</i> <i>TD</i> <i>TD</i> <i>TD</i> <i>TD</i> <i>TD</i> <i>TD</i> <i>TD</i> <i>TD</i> <i>TD</i> <i>TD</i> <i>TD</i> <i>TD</i> <i>TD</i> <i>TD</i> <i>TD</i> <i>TD</i> <i>TD</i> <i>TD</i> <i>TD</i> <i>TD</i> <i>TD</i> <i>TD</i> <i>TD</i> <i>TD</i> <i>TD</i> <i>TD</i> <i>TD</i> <i>TD</i> <i>TD</i> <i>TD</i> <i>TD</i> <i>TD</i> <i>TD</i> <i>TD</i> <i>TD</i> <i>TD</i> <i>TD</i> <i>TD</i> <i>TD</i> <i>TD</i> <i>TD</i> <i>TD</i> <i>TD</i> <i>TD</i> <i>TD</i> <i>TD</i> <i>TD</i> <i>TD</i> <i>TD</i> <i>TD</i> <i>TD</i> <i>TD</i> <i>TD</i> <i>TD</i> <i>TD</i> <i>TD</i> <i>TD</i> <i>TD</i> <i>TD</i> <i>TD</i> <i>TD</i> <i>TD</i> <i>TD</i> <i>TD</i> <i>TD</i> <i>TD</i> <i>TD</i> <i>TD</i> <i>TD</i> <i>T</i>	11 15 12 31 12 3 10 13 18 11 15 37 16 28 15 26 17 7 9
2022 09-03-22 09-10-22 09-24-22 10-01-22 10-22-22 10-22-22 11-05-22 11-12-22 11-26-22 2023 09-02-23 09-02-23 09-02-23 09-02-23 10-14-23 10-21-23 Jaylan V 2023	Opponent at Iowa State at Southern Illinois Central Arkansas at Lindenwood Tennessee Tech at Northwestern St. Eastern Kentucky at Tennessee State at Eastern Illinois Murray State at Montana Total Opponent at Kansas State Lindenwood Southern Illinois at Eastern Kentucky at Central Arkansas Eastern Illinois at Tennessee Tech Total	0 0 0 0 0 0 0 0 0 0 0 0 0 0 0 0 0 0 0	Yds 0	ING 0 0 0 0 0 0 0 0 0 0 0 0 0 0 0 0 0 0 0		5 2 5 9 1 2 5 3 2 7 43 10 10 8 11 6 3 4 52 No.	Yds 45 17 16 79 76 3 14 46 914 67 416 RECE Yds 52 101 74 135 80 17 26 485 RECEE Yds	TD 1 1 1 0 0 1 0 1 0 1 0 0 4 <i>TD</i> 0 2 0 2 0 2 0 2 0 4 <i>TD</i> 0 2 0 4 <i>TD</i> 0 2 0 1 <i>TD</i> 0 <i>TD</i> 0 <i>TD</i> 0 <i>TD</i> <i>TD</i> 0 <i>TD</i> 0 <i>TD</i> 0 <i>TD</i> 0 <i>TD</i> 0 <i>TD</i> 0 <i>TD</i> 0 <i>TD</i> 0 <i>TD</i> 0 <i>TD</i> 0 <i>TD</i> 0 <i>TD</i> 0 <i>TD</i> 0 <i>TD</i> 0 <i>TD</i> 0 <i>TD</i> 0 <i>TD</i> 0 <i>TD</i> 0 <i>TD</i> 0 <i>TD</i> 0 <i>TD</i> 0 <i>TD</i> 0 <i>TD</i> 0 <i>TD</i> 0 <i>TD</i> 0 <i>TD</i> 0 <i>TD</i> 0 <i>TD</i> 0 <i>TD</i> 0 <i>TD</i> 0 <i>TD</i> 0 <i>TD</i> 0 <i>TD</i> 0 <i>TD</i> 0 <i>TD</i> 0 <i>TD</i> 0 <i>TD</i> 0 <i>TD</i> 0 <i>TD</i> 0 <i>TD</i> 0 <i>TD</i> 0 <i>TD</i> 0 <i>TD</i> 0 <i>TD</i> 0 <i>TD</i> 0 <i>TD</i> 0 <i>TD</i> 0 <i>TD</i> 0 <i>TD</i> 0 <i>TD</i> <i>TD</i> 0 <i>TD</i> 0 <i>TD</i> 0 <i>TD</i> 0 <i>TD</i> <i>TD</i> 0 <i>TD</i> 0 <i>TD</i> 0 <i>TD</i> 0 <i>TD</i> 0 <i>TD</i> 0 <i>TD</i> 0 <i>TD</i> <i>TD</i> 0 <i>TD</i> 0 <i>TD</i> 0 <i>TD</i> <i>TD</i> <i>TD</i> <i>TD</i> <i>TD</i> <i>TD</i> <i>TD</i> <i>TD</i> <i>TD</i> <i>TD</i> <i>TD</i> <i>TD</i> <i>TD</i> <i>TD</i> <i>TD</i> <i>TD</i> <i>TD</i> <i>TD</i> <i>TD</i> <i>TD</i> <i>TD</i> <i>TD</i> <i>TD</i> <i>TD</i> <i>TD</i> <i>TD</i> <i>TD</i> <i>TD</i> <i>TD</i> <i>TD</i> <i>TD</i> <i>TD</i> <i>TD</i> <i>TD</i> <i>TD</i> <i>TD</i> <i>TD</i> <i>TD</i> <i>TD</i> <i>TD</i> <i>TD</i> <i>TD</i> <i>TD</i> <i>TD</i> <i>TD</i> <i>TD</i> <i>TD</i> <i>TD</i> <i>TD</i> <i>TD</i> <i>TD</i> <i>TD</i> <i>TD</i> <i>TD</i> <i>TD</i> <i>TD</i>	11 15 12 31 12 3 10 13 18 11 15 31 16 28 15 26 7 7 9 28

GAME-BY-GAME STATISTICS

Game-by-Game Defensive (Games with Statistics Listed Only)

2022OpponentSoloAstTellTellSK-YdsFEFR-YdsIn-Yds09-07-22Nicholls0110.0-00.0-000.0-0009-07-22Nicholls0220.0-00.0-000.0-00010-07-22Central Arkansas0110.0-00.0-000.0-000 <td< th=""><th>Harris A</th><th>dams</th><th></th><th></th><th></th><th></th><th></th><th></th><th></th><th></th></td<>	Harris A	dams								
09-17-22 Nicholls 0 1 1 0.0-0 0.0-0 0.0-0 0.0-0 09-24-22 Central Arkansas 0 1 1 0.5-1 0.0-0 0 0.0-0	2022	Opponent	<u>Solo</u>	<u>Ast</u>	<u>Total</u>	TFL-Yds	<u>SK-Yds</u>	<u>FE</u>	FR-Yds	Int-Yds
09-24-22 Central Arkansas 0 1 1 0.5-1 0.0-0 0 0.0 0 0.0	09-03-22	at Iowa State	1	1	2	0.0-0	0.0-0	0	0-0	0-0
10-01-22 at Lindenwood 0 2 2 0.0-0 0.0-0 0 0.0-0 10-22-22 at Northwestern St. 0 3 3 0.0-0 0.0 0.0 0.0-0 0.0-0 10-22-22 at Northwestern St. 0 3 30.0-0 0.0-0 0.0-0 0.0-0 0.0-0 11-12-22 Muray State 0 3 3 0.5-2 0.0-0 0.0 0.0-0 0.0-0 11-12-22 Muray State 0 3 3 0.5-2 0.0-0 0.0 0.0-0	09-17-22	Nicholls	0	1	1	0.0-0	0.0-0	0	0-0	0-0
10-08-22 rennessee Tech 0 2 2 0.0-0 0.0-0 0 0-0 0-0 10-22-22 Estern Kentucky 0 1 0.0-0 0.0 0 0-0 0-0 11-12-22 at Eastern Kentucky 0 1 0.0-0 0.0 0 0-0 0-0 11-12-22 Muray State 0 3 3 0.5-2 0.0-0 0 0-0 0-0 11-12-22 Muray State 0 1 1 0.0-0 0.0 0 0-0 0-0 10-09-02-3 Indenwood 1 1 0.0-0 0.0 0 0-0 0-0 09-02-32 at Eastern Kentucky 0 1 1 0.0-0 0.0 0 0-0 0-0 10-22-3 at Eastern Kentucky 0 1 1 0.0-0 0 0 0-0 0 0-0 0 0 0 0 0 0 0 0 0	09-24-22	Central Arkansas	0	1	1	0.5-1	0.0-0	0	0-0	0-0
10-22-22 at Northwestern St. 0 3 0.0-0 0.0-0 0 0.0-0 0.0-0 10-29-22 estern Illinois 2 0 2 10-9 10-9 0 0.0-0 0.0-0 11-12-22 at Bastern Illinois 0 1 0.0-0 0.0-0 0.0-0 0.0-0 11-222 at Montana 1 0 1 0.0-0 0.0-0 0.0-0 0.0-0 11-222 at Montana 1 1 0.0-0 0.0-0 0.0-0 0.0-0 0.0-0 0223 Opponent Solo At Total 1 0.0-0	10-01-22	at Lindenwood	0	2	2	0.0-0	0.0-0	0	0-0	0-0
10-29-22 Eastern Kentucky 0 1 1 0.0-0 0.0-0 0.0 0.0-0 11-19-22 Murray State 0 3 3 0.5-2 0.0-0 0.0 0.0-0 11-26-22 at Montana 1 0.0 1.0-00 0.0-0 0.0 0.0-0 2023 Opponent Solo Ast Total TL 0.0-0 0.0-0 0.0-0 2033 Lindenwood 0 1 1 0.0-0 0.0-0 0.0 0.0-0 09-02-32 at Tennessee Tech 0 1 1 0.0-0 0.0-0 0.0 0.0-0 10-24-23 at Tennessee Tech 0 1 1 0.0-0 0.0-0 0.0 0.0-0 10-24-23 at Fennessee Tech 3 6 9 1.0-1 0.0-0 0.0 0.0-0 0.0-0 10-22-23 at Kicholls 2 1 3 0.0-0 0.0 0.0-0 0.0-0 0.0-0 0.0-0 0.0-0 0.0-0 0.0-0 0.0-0 0.0-0 0.0-0 0.0-0	10-08-22	Tennessee Tech	0	2	2	0.0-0	0.0-0	0	0-0	0-0
11-12-22 at Eastern Illinois 2 0 2 10-9 10-9 0 0-00 0-00 11-92-22 at Montan 1 0 1 00-0 0.0-0 0.0 0-0 11-92-22 at Montan 1 0 0 0.0 0.0 0.0 11-92-23 Opponent Sol Ast TEL TELYs SkYds FE FR-Yds Int-Yds 09-09-23 at Eastern Kentucky 0 1 0.0-0 0.0 0 0.0 0.0 0 0.0	10-22-22	at Northwestern St.	. 0	3	3	0.0-0	0.0-0	0	0-0	0-0
11-19-22 Murray State 0 3 3 0.5-2 0.0-0 0.0 0.0 1262-22 at Montana 1 0 1 0.0-0 0.0-0 0.0 0.0 0223 Opponent Sole Ast Tatal 1 0.0-0 0.0 0 0.0<	10-29-22	Eastern Kentucky	0	1	1	0.0-0	0.0-0	0	0-0	0-0
11-26-22 at Montana 1 0 1 0.0-0 0.0-0 0.0-0 2023 Opponent Solo Ast Total TEL-Yas SK-VS FE FR-VS Intrys 09-09-23 Lindenwood 0 1 1 0.0-0 0.0 0.0 0.0 09-12-23 at Fanstern Kentucky 1 1 0.0-0 0.00 0.0 0.0 0.0 10-21-23 at Fanstern Kentucky 1 1 0.0-0 0.0-0 0.0 0.0 0.0 0.0 10-21-23 at Fanstern Kentucky 1 0 1 0.0-0 0.0 0	11-12-22	at Eastern Illinois	2	0	2	1.0-9	1.0-9	0	0-0	0-0
Total4141820-121.0-900.0-00.02023OpponentSolAsTeLTEL/3sSK/dsFEFR-YdsIn-Yds09-16-23Southern Illinois0330.0-00.00.00.00.009-23-23at Eastern Kentuck 0110.0-00.00-00.00.00.00.010-21-23at Tennessee Te-h010.00.00-00.00.00.00.010-22-23at Nicholls1020.0-00.000.00.00.00.010-22-23at Nicholls1020.0-00.000.00.00.00.010-24-23Robert Morris1020.0-00.000.00.00.00.00.010-422Robert Morris13000.00.00.00.00.00.003-07-21Murray State02110.0-00.00.00.00.00.00.00.00.003-14-21Austin Peay0110.0-00.0-00.0 <td< td=""><td>11-19-22</td><td>Murray State</td><td>0</td><td>3</td><td>3</td><td>0.5-2</td><td>0.0-0</td><td>0</td><td>0-0</td><td>0-0</td></td<>	11-19-22	Murray State	0	3	3	0.5-2	0.0-0	0	0-0	0-0
Q2Q3 Qpponent Sol Ast Total TEL-YGS SK-YGS EF ER-YGS Int-YdS 09-16-23 Southern Illinois 0 1 1 0.0-0 0.0-0 0.0 0.0-0 0	11-26-22	at Montana	1	0	1	0.0-0	0.0-0	0	0-0	0-0
09-09-23 Lindenwood 0 1 1 0.0-0 0.0-0 0 0-0 09-16-23 Southern Illinois 0 3 3 0.5-1 0.0-0 0 0-0 0-0 09-23-23 at Eastern Kentucky 0 1 1 0.0-0 0.0-0 0 0-0 0-0 10-21-23 at Tennessee Tech 0 1 1 0.0-0 0.0-0 0 0-0 0-0 10-28-23 at Nicholls 2 0 1 0.0-0 0.0-0 0 0-0 0-0 11-04-23 Robert Morris 1 0 1 0.0-0 0.0-0 0 0-0 0 0202 Opponent Solo Ast Total TEL-Yds SK-Yds FE FR-Yds IntYds 03-0-21 Murray State 0 2 2 0.5-2 0.0-0 0 0-0 03-25-21 Tennessee Tech 1 0 1 0.0-0		Total	4	14	18	2.0-12	1.0-9	0	0-0	0-0
09-16-23 Southern Illinois 0 3 3 0.5-1 0.0-0 0 0-0 09-23-23 at Estern Kentucky 0 1 1 0.0-0 0.0-0 0.0 0.0-0 10-28-23 at Nicholls 2 0 0.0-0 0.0-0 0.0-0 0.0-0 10-28-23 Robert Morris 1 0 1 0.0-0 0.0-0 0.0-0 0.0-0 11-04-23 Robert Morris 1 0 1 0.0-0 0.0-0 0.0 0.0-0 10-28-23 Atstern Illinois 2 1 3 0.0-0 0.0-0 0.0 0.0 03-07-21 Murray State 0 2 2 0.5-2 0.0-0 0.0 0.0 03-42-1 Austin Peay 0 1 1 0.0-0 0.0-0 0.0 0.0 03-28-21 Tennessee Tech 1 0 1 1 0.0-0 0 0.0 0 0 03-0		<u>Opponent</u>					<u>SK-Yds</u>	<u>FF</u>	<u>FR-Yds</u>	<u>Int-Yds</u>
09-23-23 at Eastern Kentucky 0 1 1 0.0-0 0.0 0 0.0 0.0 10-21-23 at Nicholls 2 0 2 0.0-0 0.0-0 0.0 0.0 0.0 0.0 10-28-23 at Nicholls 2 0 2 0.0-0 0.0-0 0.0 0.0 11-04-23 Robert Morris 1 0 1 0.0-0 0.0-0 0.0 0.0 704 3 0 2 1.1 3 0.0-0 0.0 0.0 0.0 03-07-21 Murray State 0 2 2 0.5-2 0.0-0 0 0.0 0.0 03-2121 Hanseeren 1 0 1 0.0-0 0.0-0 0 0.0 0.0 03-2221 Tennesseeren 1 0 1 0.0-0 0 0 0.0 0.0 03-2221 Tennessee Tech 2 1 3 1.0-2 0.0-0	09-09-23		0			0.0-0	0.0-0	0	0-0	0-0
10-21-23 at Tennessee Tech 0 1 1 0.5-0 0.0-0 0 0.0-0 10-28-23 at Nicholls 2 0 2 0.0-0 0.0-0 0 0.0-0 11-04-23 Robert Morris 1 0 1 0.0-0 0.0-0 0 0.0-0 Total 3 6 9 1.0-1 0.0-0 0 0.0-0 Colspan=14 3 0.0-0 0.0-0 0 0.0-0 0.0-0 02-28-21 Murray State 0 2 2 0.5-2 0.0-0 0 0.0-0 03-07-21 Murray State 0 1 1 0.0-0 0.0-0 0 0.0 0.0 03-28-21 Austin Peay 1 1 0.0-0 0.0-0 0 0.0 0.0 03-28-21 Boponent Sole Ast Total TFL-Yds SK-Yds FE FR-Yds Int-Yds 09-02-21 Fonnessee Tech 2 1 3 10-2 0.0-0 0 0 0										
10-28-23 at Nicholls 2 0 2 0.0-0 0.0-0 0 0.0-0 11-04-23 Robert Morris 1 0 1 0.0-0 0.0-0 0 0.0-0 0.0-0 7tal 3 6 9 1.0-1 0.0-0 0 0.0-0 0.0-0 Keance Solo Ast Total Tel-Yds SK-Yds FE FR-Yds Int-Yds 02-20 Opponent Solo Ast Total 1.0-0 0.0-0 0 0.0-0 0			,		-					
11-04-23 Robert Morris Total 1 0 1 0.0-0 0.0-0 0.0 0.0-0 0.0-0 Kenner Solo Ast Total TFL-Yds SK-Yds FE FR-Yds Int-Yds 2020 Opponent Solo Ast Total TFL-Yds SK-Yds FE FR-Yds Int-Yds 02-28-21 at Eastern Illinois 2 1 3 0.0-0 0.0-0 0 0-0 0.0-0 03-47-21 Murray State 0 1 1 0.0-0 0.0 0 0-0 0.0 03-28-21 Tennessee Tech 1 0 1 0.0-0 0.0 0 0-0 0.0 03-25-21 Tennessee State 1 1 2 15-4 0.0-0 0 0.0 0.0 0.0 0.0 09-02-21 Barbense State 1 1 2 15-4 0.0-0 0 0.0 09-02-21 at Tennessee Tech 2										
Total3691.0-10.0-00.00.00.0SoloAstIntervestSK-YdsFEFR-YdsIntervest2020OpponentSoloAstIntervestSK-YdsFEFR-YdsIntervest02-28-21At Eastern Illinois2130.0-00.000.00.0003-07-21Murray State0110.0-00.000.00.000.0 </td <td></td>										
Keandre Booker Solo Ast Total TFL-Yds SK-Yds FE FR-Yds Int-Yds 02-28-21 at Eastern Illinois 2 1 3 0.0-0 0.0-0 0 0-0 0-0 03-07-21 Murray State 0 2 2 0.5-2 0.0-0 0 0-0 0-0 03-14-21 Austin Peay 0 1 1 0.0-0 0.0-0 0 0-0 0-0 03-14-21 Austin Peay 0 1 1.0-1 0.0-0 0 0-0 0-0 03-28-21 Tennessee Tech 1 0 1 0.0-0 0.0 0 0-0 0 09-02-21 Southern Illinois 3 0 3 1.0-2 0.0-0 0 0-0 0 09-02-21 at Cannessee Tech 2 1 3 1.0-2 0.0-0 0 0-0 00-02-21 at Cannessee Tech 2 1 3 2.5 1.0-1	11-04-23									
Q2Q2 Opponent Solo Ast Total TFL-Yds SK-Yds FE FR-Yds Int-Yds 02-28-21 at Eastern Illinois 2 1 3 0.0-0 0.0 0 0-0 0.0 03-07-21 Murray State 0 2 2 0.5-2 0.0-0 0 0-0 0.0 03-14-21 Austin Peay 0 1 1 0.0-0 0.0 0 0.0 0.0 03-28-21 Tennessee Tech 1 0 1 0.0-0 0.0 0.0 0.0 0.0 2021 Opponent Solo Ast Total TFL-Yds SK-Yds FE FR-Yds Int-Yds 09-02-21 Southern Illinois 3 0 3 1.0-2 0.0-0 0 0.0 0.0 09-02-21 at Sam Houston 5 0 1 0.0-0 0 0.0 0.0 0.0 0.0 0.0 0.0 0.0 0.0		Total	3	6	9	1.0-1	0.0-0	0	0-0	0-0
02-28-21 at Eastern Illinois 2 1 3 0.0-0 0.0-0 0 0-0 03-07-21 Murray State 0 2 2 0.5-2 0.0-0 0 0-0 03-14-21 Austin Peay 0 1 1 0.0-0 0.0-0 0 0-0 03-21-21 at Jacksonville State 1 0 1 1.0-1 0.0-0 0 0-0 0-0 03-21-21 at Jacksonville State 1 0 1 0.0-0 0.0-0 0 0-0 0 03-22-21 Tennessee Tech 1 0 1 0.0-0 0 0-0 0-0 09-02-21 Southern Illinois 3 0 3 1.0-2 0.0-0 0 0-0 0 09-02-21 at Camessee Tech 2 1 3 1.0-2 0.0-0 0 0 0 0 0 0 0 0 0 0 0 0 0 <td< td=""><td>Keandre</td><td>Booker</td><td></td><td></td><td></td><td></td><td></td><td></td><td></td><td></td></td<>	Keandre	Booker								
O3-07-21 Murray State 0 2 2 0.5-2 0.0-0 0 0.0-0 O3-14-21 Austin Peay 0 1 10 0.0-0 0.0 0.0 0.0-0 O3-21-21 at Jacksonville Statt 0 1 1.0-1 0.0-0 0 0.0-0 0.0-0 O3-28-21 Tennessee Tech 1 0 1 1.0-1 0.0-0 0 0.0-0 0.0-0 O9-02-21 Southern Illinois 3 0 3 1.0-2 0.0-0 0 0.0-0 0.0-0 09-02-21 Southern Illinois 5 0 5 1.0-1 0.0-0 0 0.0-0 0.0-0 09-02-21 at Sam Houston 5 0 5 1.0-1 0.0-0 0 0.0-0 0.0-0 00-02-21 at Austin Peay 1 0 0.1 0.0-0 0.0 0.0 0.0 0.0 10-1321 at Murray State 2 1 0	<u>2020</u>	<u>Opponent</u>				TFL-Yds	<u>SK-Yds</u>	<u>FF</u>	FR-Yds	
O3-14-21 Austin Peay 0 1 1 0.0-0 0.0-0 0 0-0 03-21-21 at Jacksonville Statt 1 0 1 1.0-1 0.0-0 0 0-0 0-0 03-28-21 Tennessee Tech 1 0 1 0.0-0 0.0 0 0-0 0-0 70tal 4 4 8 7.5-3 0.0-0 0 0-0 0-0 2021 Opponent Sol Ast Tell TEL-Yds SK-Yds FE FR-Yds Int-Yds 09-02-21 Southern Illinois 3 0 3 1.0-2 0.0-0 0 0-0 0 09-25-21 Tennessee State 1 1 2 1.5-4 0.0-0 0 0-0 0<	02-28-21	at Eastern Illinois	2	1	3	0.0-0	0.0-0	0	0-0	0-0
O3-21-21 at Jacksonville State 1 0 1 1.0-1 0.0-0 0 0-0 0.0 03-28-21 Tennessee Tech 1 0 1 0.0-0 0.0 0 0.0 0.0 70tal 4 4 8 1.5-3 0.0-0 0 0.0-0 0.0 2021 Opponent Solo As Total TL-Yds SK-45 FE FR-Yds Int-Yds 09-02-21 Southern Illinois 3 0 3 1.0-2 0.0-0 0 0.0 0.0 0.0 0.0 09-12-21 at Sam Houston 5 0 5 1.0-1 0.0-0 0.0 <td< td=""><td>03-07-21</td><td>Murray State</td><td>0</td><td></td><td></td><td>0.5-2</td><td>0.0-0</td><td>0</td><td>0-0</td><td></td></td<>	03-07-21	Murray State	0			0.5-2	0.0-0	0	0-0	
O3-28-21 Tennessee Tech Total 1 0 1 0.0-0 0.0-0 0 0-0 2021 Opponent Solo Ast Total TFL-Yds SK-Yds FE FR-Yds Int-Yds 09-02-21 Southern Illinois 3 0 3 1.0-2 0.0-0 0 0-0 0-0 09-01-21 at Sam Houston 5 0 5 1.0-1 0.0-0 0 0-0 0-0 09-02-21 at menssee State 1 1 2 1.5-4 0.0-0 0 0-0 0-0 10-0221 at Tennessee State 1 0 1 0.0-0 0.0 0 0-0 0 10-16-21 Muray State 2 6 8 2.5-12 1.0-8 0 0-0 0 <td< td=""><td></td><td>,</td><td></td><td></td><td></td><td></td><td></td><td>0</td><td></td><td></td></td<>		,						0		
Total481.5-30.0-000-0-00-02021OpponentSoloAsTotalTEL-YasSK-YasFEFR-YasInt-Yas09-02-21Southern Illinois3031.0-20.0-000-00-009-11-21at Sam Houston5051.0-10.0-000-00-0009-25-21Tennessee State1121.5-40.0-0000-0010-021at Austin Peay1010.0-00.00000-0010-16-1Murray State2682.5-121.0-800-00-010-30-21Eastern Illinois1341.5-20.0-0000-010-30-21Eastern Illinois1341.5-20.0-0000010-30-21Eastern Illinois1341.5-20.0-00000010-30-21Murray State3251.0-10.0-000 <t< td=""><td></td><td></td><td></td><td></td><td></td><td></td><td></td><td></td><td></td><td></td></t<>										
2021OpponentSoloAstTotalTFL-YdsSK-YdsFEFR-YdsInt-Yds09-02-21Southern Illinois3031.0-20.0-000-00009-11-21at Sam Houston5051.0-10.0-000-01-3109-25-21Tennessee State11215-40.0-0000-0010-02-21at Tennessee Tech2131.0-20.0-00000010-09-21at Austin Peay1010.0-00.0-000000010-16-21Murray State2682.5-121.0-800000010-32-21at UT Martin01341.5-20.0-000<	03-28-21									
09-02-21 Southern Illinois 3 0 3 1.0-2 0.0-0 0 0-0 0-0 09-11-21 at Sam Houston 5 0 5 1.0-1 0.0-0 0 0-0 1-31 09-25-21 Tennessee State 1 1 2 1.5-4 0.0-0 0 0-0 0-0 10-02-21 at Tennessee Tech 2 1 3 1.0-2 0.0-0 0 0-0 0-0 10-09-21 at Austin Peay 1 0 1 0.0-0 0.0-0 0 0-0 0-0 10-16-21 Murray State 2 6 8 2.5-12 1.0-8 0 0-0 0-0 10-32-21 at UT Martin 0 1 3 4 1.5-2 0.0-0 0 0-0 0-0 11-20-21 UT Martin 3 2 5 1.0-1 0.0-0 0 0-0 0-0 11-20-21 UT Martin 3 2 <td></td>										
09-11-21 at Sam Houston 5 0 5 1.0-1 0.0-0 0 0-0 1-31 09-25-21 Tennessee State 1 1 2 15-4 0.0-0 0 0-0 0-0 10-02-21 at Tennessee Tech 2 1 3 1.0-2 0.0-0 0 0-0 0-0 10-09-21 at Austin Peay 1 0 1 0.0-0 0.0-0 0 0-0 0-0 10-16-21 Murray State 2 6 8 2.5-12 1.0-8 0 0-0 0-0 10-32-21 at UT Martin 0 1 1 0.0-0 0.0 0-0 0-0 11-32-1 at Murray State 3 2 5 1.0-1 0.0-0 0										
09-25-21 Tennessee State 1 1 2 15-4 0.0-0 0 0-0 0-0 10-02-21 at Tennessee Tech 2 1 3 1.0-2 0.0-0 0 0-0 0-0 10-09-21 at Austin Peay 1 0 1 0.0-0 0.0-0 0.0 0-0 0-0 10-16-21 Murray State 2 6 8 2.5-12 1.0-8 0 0-0 0-0 10-30-21 Eastern Illinois 1 3 4 1.5-2 0.0-0 0 0-0 0-0 11-321 at Murray State 3 2 5 0.0-0 0.0 0.0 0-0 11-321 UT Martin 3 2 5 0.0-0 0.0										
10-02-21 at Tennessee Tech 2 1 3 1.0-2 0.0-0 0 0-0 0-0 10-09-21 at Austin Peay 1 0 1 0.0-0 0.0-0 0 0-0 0-0 10-16-21 Murray State 2 6 8 2.5-12 1.0-8 0 0-0 0-0 10-23-21 at UT Martin 0 1 1 0.0-0 0.0-0 0 0-0 0-0 10-30-21 Eastern Illinois 1 3 4 1.5-2 0.0-0 0 0-0 0-0 11-32-1 at Murray State 3 2 5 0.0-0 0.0-0 0 0-0 0-0 11-20-21 UT Martin 3 2 5 0.0-0 0.0-0 0 0-0 0-0 10-222 Opponent Solo Ast Total 1-1 0.0 0 0 0-0 0-0 09-02-22 at Southern Illinois 3 <td< td=""><td></td><td></td><td></td><td></td><td></td><td></td><td></td><td></td><td></td><td></td></td<>										
10-09-21 at Austin Peay 1 0 1 0.0-0 0.0-0 0 0-0 0-0 10-16-21 Murray State 2 6 8 2.5-12 1.0-8 0 0-0 0-0 10-23-21 at UT Martin 0 1 1 0.0-0 0.0-0 0 0-0 0-0 10-30-21 Eastern Illinois 1 3 4 1.5-2 0.0-0 0 0-0 0-0 11-32-1 at Murray State 3 2 5 0.0-0 0.0-0 0 0-0 0-0 11-20-21 UT Martin 3 2 5 0.0-0 0.0-0 0 0-0 0-0 12-22 Opponent Sol Ast Total 1-1 0.0 0 0 0-0 0-0 09-02-22 at Southern Illinois 3 0 3 2.0-12 0.0 0.0 0-0 0-0 09-02-22 at Southern Illinois 1 <										
10-16-21 Murray State 2 6 8 2.5-12 1.0-8 0 0.0-0 10-23-21 at UT Martin 0 1 1 0.0-0 0.0-0 0.0 0.0-0 10-30-21 Eastern Illinois 1 3 4 1.5-2 0.0-0 0.0 0.0-0 11-32-11 at Murray State 3 2 5 1.0-1 0.0-0 0.0 0.0-0 11-20-21 UT Martin 3 2 5 0.0-0 0.0-0 0.0-0 0.0-0 120-22 Opponent Sol Ast Total 1.0-8 0.0 0.0 0.0-0 0.0-0 09-03-22 at lowa State 2 0 2 1.0-1 0.0-0 0 0.0-0 0.0-0 09-03-22 at Southern Illinois 3 0 3 2.0-12 0.0 0.0-0 0.0-0 09-02-22 at Southern Illinois 1 1 2 1.0-3 1.0 0.0-0										
Inc.32-21 at UT Martin 0 1 1 0.0-0 0.0-0 0 0 0 0 10-30-21 Eastern Illinois 1 3 4 1.5-2 0.0-0 0 0-0 0										
10-30-21 Eastern Illinois 1 3 4 1.5-2 0.0-0 0 0-0 0 11-13-21 at Murray State 3 2 5 1.0-1 0.0-0 0 0-0 0 </td <td></td> <td>,</td> <td></td> <td></td> <td></td> <td></td> <td></td> <td></td> <td></td> <td></td>		,								
11-13-21 at Murray State 3 2 5 1.0-1 0.0-0 0 0.0-0 11-20-21 UT Martin 3 2 5 0.0-0 0.0-0 0.0 0.0-0 0.0-0 70tal 21 16 37 9.5-24 1.0-8 0 0.0-0 1.0-3 2022 Opponent Solo Ast Total TEL-YGS SK-YGS FF FR-YGS Int-YGS 09-03-22 at lowa State 2 0 2 1.0-1 0.0-0 0 0.0-0 0 09-04-22 at Southern Illinois 3 0 2 1.0-3 0.0-0 0 0.0-0 0 0.0-0 0 0 0 0 0 0 0.0-0 0										
11-20-21UT Marin3250.0-00.0-000-00-0Total2116379.5-241.0-800-01.312022OpponentSoloAstTotalTFL-YdsSK-YdsFEFR-YdsInt-Yds09-03-22at lowa State2021.0-10.0-0000-00-009-03-22at lowa State2021.0-10.0-0000-00-009-03-22at southern Illinois3032.0-122.0-1200-00-009-04-22Central Arkansas1121.0-30.0-000-00-010-01-22at Lindenwood1341.0-31.0-800-00-010-08-22Tennessee Tech12330.0-00.0-000-00-010-08-22at Northwestern St.0110.0-00.0-000-00-00-010-29-22Eastern Kentucky0330.0-00.0-000-00-00-011-12-2at Eastern Illinois1010.0-00.0-000-00-00-011-12-2Murray State12330.5-30.0-000-00-011-13-2Murray State20200.0-00.0-000-0 <td></td>										
Total 21 16 37 $9.5-24$ $1.0-8$ 0 $0-0$ $1-3$ 2022 Opponent So Ast $Tel - 16$ $TE- 26$ $SF- 46$ FF $FR- 36$ $IT- 45$ $09-03-22$ atlowa State 2 0 2 $10-1$ $0.0-0$ 0 $0-0$ $0-0$ $09-10-22$ at Southern Illinois 3 0 2 $2.0-12$ 20.12 0 $0-0$ $0-0$ $09-24-22$ Central Arkansas 1 1 2 $1.0-3$ $0.0-0$ 0 $0-0$ $0-0$ $10-01-22$ at Lindenwood 1 3 4 $1.0-3$ $1.0-3$ 0 $0-0$ $0-0$ $10-05-24$ at Southern Illinois 1 2 3 $1.5-10$ $1.0-8$ 0 $0-0$ $0-0$ $10-05-24$ at Southern Steros 0 1 1 $0.0-0$ $0.0-0$ 0.0 $0-0$ $0-0$ $10-25-24$ at Southern Steros 0 2 3 $0.0-0$ $0.0-0$ $0.0-0$ $0-0$ $0-0$ $10-25-24$ at Southern Steros 0 2 2 $0.0-0$ $0.0-0$ $0-0$ $0-0$ $0-0$ $11-125-24$ at Southern Steros 1 2 3 $0.5-3$ $0.0-0$ 0 $0-0$ $0-0$ $11-125-24$ at Southern Steros 1 2 3 $0.5-3$ $0.0-0$ 0 $0-0$ $0-0$ $11-125-24$ at Southern Steros 1 1 1 1 <td< td=""><td></td><td></td><td></td><td></td><td></td><td></td><td></td><td></td><td></td><td></td></td<>										
2022OpponentSoloAstTotalTFL-YasSK-YasFEFR-YasInt-Yas09-03-22at lowa State2021.0-10.0-000.00.0009-10-22at Southern Illinois3032.0-122.0-1200.00.00.00.009-24-22Central Arkansas1121.0-31.0-30.00.00.00.00.010-01-22at Lindenwood1341.0-31.0-30.00.00.00.00.010-08-22Fennessee Tech1231.5-101.0-80.00.00.00.00.010-22-23at Northwestern St.010.00.0-00.00.00.00.00.00.010-22-24at Satern Kentucky0330.0-00.0-00.0 <t< td=""><td>11-20-21</td><td></td><td></td><td></td><td></td><td></td><td></td><td></td><td></td><td></td></t<>	11-20-21									
$ \begin{array}{cccccccccccccccccccccccccccccccccccc$	2022									
09-10-22 at Southern Illinois 3 0 3 2.0-12 2.0-12 0 0-0 0-0 09-24-22 Central Arkansas 1 1 2 1.0-3 0.0-0 0 0-0 0-0 10-01-22 at Lindenwood 1 3 4 1.0-3 1.0-3 0 0-0 0-0 10-08-22 Tennessee Tech 1 2 3 1.5-10 1.0-8 0 0-0 0-0 10-22-22 at Northwestern St. 0 1 1 0.0-0 0.0-0 0 0-0 0-0 10-29-22 Eastern Kentucky 0 2 2 0.0-0 0.0-0 0 0-0 0-0 11-12-22 at Eastern Illinois 1 0 1 0.0-0 0.0-0 0 0-0 1-2 11-12-22 at Eastern Illinois 1 2 3 0.5-3 0.0-0 0 0-0 1-2 11-12-22 Murray State 1										
O9-24-22 Central Arkansas 1 1 2 1.0-3 0.0-0 0 0-0 0.0-0 10-01-22 at Lindenwood 1 3 4 1.0-3 1.0-3 0 0-0 0.0-0 10-08-22 Tennessee Tech 1 2 3 1.5-10 1.0-8 0 0-0 0.0-0 10-22-22 at Northwestern St. 0 1 1 0.0-0 0.0-0 0.0 0.0-0 10-29-22 Eastern Kentucky 0 3 3 0.0-0 0.0-0 0.0 0.0-0 11-05-22 at Eastern Illinois 1 0 2 0.0-0 0.0-0 0.0 0.0-0 11-12-22 at Eastern Illinois 1 0 1 0.0-0 0.0-0 0.0 0.0-0 11-12-22 Murray State 1 2 3 0.5-3 0.0-0 0.0 0.0 11-19-2 Murray State 1 2 0 2 0.0-0 0.0 </td <td></td>										
10-01-22 at Lindenwood 1 3 4 1.0-3 1.0-3 0 0 0 0 10-08-22 Tennessee Tech 1 2 3 1.5-10 1.0-8 0										
10-08-22 Tennessee Tech 1 2 3 1.5-10 1.0-8 0 0-0 0.0-0 10-22-22 at Northwestern St. 0 1 1 0.0-0 0.0-0 0 1-0 0.0-0 10-22-22 Eastern Kentucky 0 3 3 0.0-0 0.0-0 0 0-0 0-0 11-05-22 Eastern Kentucky 0 2 2 0.0-0 0.0-0 0 0-0 0-0 11-05-22 at Eastern Illinois 1 0 1 0.0-0 0.0-0 0 0-0 0-0 11-12-22 at Eastern Illinois 1 0 1 0.0-0 0.0-0 0 0-0 0-0 11-12-22 Murray State 1 2 3 0.5-3 0.0-0 0 0-0 0 11-19-2 Murray State 1 1 1 1 0 0 0 0 0 0 0 0 0 0										
10-22-22 at Northwestern St. 0 1 1 0.0-0 0.0-0 0 1-0 0-0-0 10-29-22 Eastern Kentucky 0 3 3 0.0-0 0.0-0 0 0-0 0-0 11-05-22 at Tennessee State 0 2 2 0.0-0 0.0-0 0 0-0 0-0 11-12-22 at Eastern Illinois 1 0 1 0.0-0 0.0-0 0 0-0 1-2 11-12-22 at Eastern Illinois 1 2 3 0.5-3 0.0-0 0 0-0 1-2 11-12-22 Murray State 1 2 3 0.5-3 0.0-0 0 0-0 0-0 11-19-22 Murray State 1 2 3 0.5-3 0.0-0 0 0-0 0-0 109-02-23 at Kansas State 2 0 2 0.0-0 0.0-0 0.0 0-0 0-0 09-03-23 Lindenwood 1 3 4 0.0-0 0.0-0 0.0 0-0 0-0 09-05										
10-29-22 Eastern Kentucky 0 3 3 0.0-0 0.0-0 0 0-0 0.0-0 11-05-22 at Tennessee State 0 2 2 0.0-0 0.0-0 0 0-0 0-0 11-12-22 at Eastern Illinois 1 0 1 0.0-0 0.0-0 0 0-0 1-2 11-12-22 at Eastern Illinois 1 2 3 0.5-3 0.0-0 0 0-0 1-2 11-19-22 Murray State 1 2 3 0.5-3 0.0-0 0 0-0 0-0 11-19-22 Murray State 10 14 24 7.0-32 4.0-23 0 1-0 1-2 2023 Opponent Solo Ast Total TFL-Yds SK-Yds FF FR-Yds Int-Yds 09-02-23 at Kansas State 2 0 2 0.0-0 0.0-0 0 0 0 0 0 0 0 0										
11-05-22 at Tennessee State 0 2 2 0.0-0 0.0-0 0 0-0 0-0 11-12-22 at Eastern Illinois 1 0 1 0.0-0 0.0-0 0 0-0 1-2 11-12-22 Murray State 1 2 3 0.5-3 0.0-0 0 0-0 1-2 11-19-22 Murray State 10 1 2 3 0.5-3 0.0-0 0 0-0 0-0 11-19-22 Murray State 10 14 24 7.0-32 4.0-23 0 1-0 1-2 2023 Opponent Solo Ast Total TFL-Yds SK-Yds FF FR-Yds Int-Yds 09-02-23 at Kansas State 2 0 2 0.0-0 0.0-0 0 0-0 0 09-09-23 Lindenwood 1 3 4 0.0-0 0.0-0 0 0 0 0 0 0 0 0		Eastern Kentucky	0	3	3			0		
11-12-22 at Eastern Illinois 1 0 1 0.0-0 0.0-0 0 0-0 1-2 11-19-22 Murray State 1 2 3 0.5-3 0.0-0 0 0-0 0-0 0-0 10-10-10 70tal 10 14 24 7.0-32 4.0-23 0 1-0 1-2 2023 Opponent Solo Ast Total TEL-YG SK-Yds FF FR-Yds Int-Yds 09-02-23 at Kansas State 2 0 2 0.0-0 0.0-0 1 0-0 0-0 09-09-23 Lindenwood 1 3 4 0.0-0 0.0-0 0 0-0 0-0 09-01-23 Southern Illinois 1 5 6 0.5-0 1.0-1 1 1-00 0-0 10-07-23 at Central Arkansas 0 3 3 0.5-3 0.0-0 0 0-0		,	0							
11-19-22 Murray State 1 2 3 0.5-3 0.0-0 0 0-0 0-0 70ta/ 10 14 24 7.0-32 4.0-23 0 1-0 1-2 2023 Opponent Sol Ast Total TEL-Yos SK-Yas FF FR-Yas Int-Yas 09-02-23 at Kansas State 2 0 2 0.0-0 0.0-0 1 0-0 0-0 09-09-23 Lindenwood 1 3 4 0.0-0 0.0-0 0 0-0 0-0 09-05-23 Southern Illinois 1 5 6 0.5-0 1.0-1 1 0-0 09-16-23 Southern Illinois 1 5 6 0.5-0 1.0-1 1 0-0 10-07-23 at Central Arkansas 0 3 3 0.5-3 0.0-0 0 0-0		at Eastern Illinois	1	0	1			0		
Total 10 14 24 7.0-32 4.0-23 0 1-0 1-2 2023 Opponent Sol Ast Total TFL-YG SK-Yds FF FR-Yds Int-Yds 09-02-23 at Kansas State 2 0 2 0.0-0 0.0-0 1 0-0 0-0 09-09-23 Lindenwood 1 3 4 0.0-0 0.0-0 0 0-0 0-0 09-01-23 Southern Illinois 1 5 6 0.5-0 1.0-1 1 1-0 0-0 09-16-23 southern Arkansas 0 3 3 0.5-3 0.0-0 0 0-0		Murray State	1	2	3			0		
2O23 Opponent Sol Ast Total TFL-Yds SK-Yds FF FR-Yds Int-Yds 09-02-23 at Kansas State 2 0 2 0.0-0 0.0 1 0-0 0-0 09-09-23 Lindenwood 1 3 4 0.0-0 0.0-0 0 0-0 0-0 09-016-23 Southern Illinois 1 5 6 0.5-0 1.0-1 1 1-00 0-0 10-07-23 at Central Arkansas 0 3 3 0.5-3 0.0-0 0 0-0			10							
09-02-23 at Kansas State 2 0 2 0.0-0 0.0-0 1 0-0 0-0 09-09-23 Lindenwood 1 3 4 0.0-0 0.0-0 0 0-0	<u>2023</u>	<u>Opponent</u>	<u>Solo</u>	<u>Ast</u>	<u>Total</u>			<u>FF</u>	FR-Yds	Int-Yds
09-16-23 Southern Illinois 1 5 6 0.5-0 1.0-1 1 1-0 0-0 10-07-23 at Central Arkansas 0 3 3 0.5-3 0.0-0 0 0-0 0-0	09-02-23	at Kansas State	2	0	2	0.0-0	0.0-0	1		0-0
10-07-23 at Central Arkansas 0 3 3 0.5-3 0.0-0 0 0-0 0-0	09-09-23	Lindenwood	1	3	4	0.0-0	0.0-0	0	0-0	0-0
	09-16-23	Southern Illinois	1	5	6	0.5-0	1.0-1	1	1-0	0-0
10-14-23 Eastern Illinois 0 1 1 0.0-0 0.0-0 0 0-0 0-0	10-07-23	at Central Arkansas	s 0	3	3	0.5-3	0.0-0	0	0-0	0-0
	10-14-23	Eastern Illinois	0	1	1	0.0-0	0.0-0	0	0-0	0-0

10-28-23									
	at Nicholls	1	1	2	0.5-14	0.0-0	0	0-0	0-0
11-04-23	Robert Morris	1	2	3	1.0-5	0.0-0	0	0-0	0-0
	Total	6	15	21	2.5-22	1.0-1	2	1-0	0-0
Jehchys	Brown								
<u>2023</u>	Opponent	<u>Solo</u>	∆et	Total	TFL-Yds	SK-Yds	FE	FR-Yds	Int-Yds
<u>2020</u> 09-09-23	Lindenwood	0	1	1	0.0-0	0.0-0	0	0-0	0-0
			1	1					
11-04-23	Robert Morris	0			0.0-0	0.0-0	0	0-0	0-0
	Total	0	2	2	0.0-0	0.0-0	0	0-0	0-0
No.	- *								
Nasim C		<u>.</u>			TC 1 V 1				
<u>2022</u>	<u>Opponent</u>	<u>Solo</u>		<u>Total</u>	<u>TFL-Yds</u>	<u>SK-Yds</u>	<u>FF</u>	<u>FR-Yds</u>	<u>Int-Yds</u>
09-10-22	at Southern Illinois	1	0	1	0.0-0	0.0-0	0	0-0	0-0
09-17-22	Nicholls	1	1	2	0.5-1	0.0-0	0	0-0	0-0
09-24-22	Central Arkansas	1	2	3	2.0-4	0.5-1	0	0-0	0-0
10-01-22	at Lindenwood	0	2	2	0.5-0	0.5-0	0	0-0	0-0
10-08-22	Tennessee Tech	0	1	1	0.0-0	0.0-0	0	0-0	0-0
10-22-22	at Northwestern St.	1	0	1	1.0-2	1.0-2	1	0-0	0-0
10-29-22	Eastern Kentucky	1	3	4	0.0-0	0.0-0	0	0-0	0-0
11-05-22	at Tennessee State	0	3	3	1.0-5	0.5-2	0	0-0	0-0
11-12-22	at Eastern Illinois	1	0	1	0.0-0	0.0-0	0	0-0	0-0
11-19-22	Murray State	2	3	5	1.5-8	1.5-8	0	0-0	0-0
11-26-22	at Montana	0	2	2	0.5-2	0.0-0	0	0-0	0-0
11-20-22	Total	8	17	25	0.3-2 7.0-22	4.0-13	1	0-0	0-0
0000									
<u>2023</u>	<u>Opponent</u>	Solo		<u>Total</u>	TFL-Yds	<u>SK-Yds</u>	EE	<u>FR-Yds</u>	Int-Yds
09-02-23	at Kansas State	2	1	3	0.0-0	0.0-0	0	0-0	0-0
09-09-23	Lindenwood	0	1	1	0.0-0	0.0-0	0	0-0	0-0
09-16-23	Southern Illinois	0	3	3	0.0-0	0.0-0	0	0-0	0-0
09-23-23	at Eastern Kentucky	/ 0	2	2	0.0-0	0.0-0	0	0-0	0-0
11-04-23	Robert Morris	1	0	1	0.0-0	0.0-0	0	0-0	0-0
	Total	3	7	10	0.0-0	0.0-0	0	0-0	0-0
Sam Coo	ok								
					TEL 1 (1)		EE	FR-Yds	Int-Yds
<u>2023</u>	<u>Opponent</u>	<u>Solo</u>	<u>Ast</u>	<u>Total</u>	<u>TFL-Yds</u>	<u>SK-Yds</u>	FE	<u>in rus</u>	
<u>2023</u> 09-02-23	<u>Opponent</u> at Kansas State	<u>Solo</u> 1	<u>Ast</u> 1	<u>Total</u> 2	<u>TFL-Yds</u> 1.0-3	<u>5K-Yas</u> 0.0-0	0	0-0	0-0
									0-0 0-0
09-02-23	at Kansas State	1	1	2	1.0-3	0.0-0	0	0-0	
09-02-23 09-09-23	at Kansas State Lindenwood	1 2 3	1 2	2 4	1.0-3 0.0-0	0.0-0 0.0-0	0 0	0-0 0-0	0-0
09-02-23 09-09-23 09-16-23	at Kansas State Lindenwood Southern Illinois	1 2 3 / 3	1 2 3	2 4 6	1.0-3 0.0-0 0.5-0 0.0-0	0.0-0 0.0-0 0.0-0	0 0 0	0-0 0-0 0-0	0-0 0-0
09-02-23 09-09-23 09-16-23 09-23-23 10-07-23	at Kansas State Lindenwood Southern Illinois at Eastern Kentucky at Central Arkansas	1 2 3 7 3 4	1 2 3 0 1	2 4 6 3 5	1.0-3 0.0-0 0.5-0 0.0-0 2.0-6	0.0-0 0.0-0 0.0-0 0.0-0 1.0-4	0 0 0 0	0-0 0-0 0-0 0-0 0-0	0-0 0-0 0-0 0-0
09-02-23 09-09-23 09-16-23 09-23-23 10-07-23 10-14-23	at Kansas State Lindenwood Southern Illinois at Eastern Kentucky at Central Arkansas Eastern Illinois	1 2 3 7 3 4 3	1 2 3 0 1	2 4 3 5 4	1.0-3 0.0-0 0.5-0 0.0-0 2.0-6 1.0-6	0.0-0 0.0-0 0.0-0 1.0-4 1.0-6	0 0 0 0 0	0-0 0-0 0-0 0-0 0-0 0-0	0-0 0-0 0-0 0-0 0-0
09-02-23 09-09-23 09-16-23 09-23-23 10-07-23	at Kansas State Lindenwood Southern Illinois at Eastern Kentucky at Central Arkansas Eastern Illinois at Tennessee Tech	1 2 3 7 3 4 3 2	1 2 3 0 1	2 4 3 5 4 3	1.0-3 0.0-0 0.5-0 0.0-0 2.0-6 1.0-6 0.0-0	0.0-0 0.0-0 0.0-0 1.0-4 1.0-6 0.0-0	0 0 0 0	0-0 0-0 0-0 0-0 0-0 0-0 0-0	0-0 0-0 0-0 0-0 0-0 0-0
09-02-23 09-09-23 09-16-23 09-23-23 10-07-23 10-14-23	at Kansas State Lindenwood Southern Illinois at Eastern Kentucky at Central Arkansas Eastern Illinois	1 2 3 7 3 4 3	1 2 3 0 1 1	2 4 3 5 4	1.0-3 0.0-0 0.5-0 0.0-0 2.0-6 1.0-6	0.0-0 0.0-0 0.0-0 1.0-4 1.0-6	0 0 0 0 0 0	0-0 0-0 0-0 0-0 0-0 0-0	0-0 0-0 0-0 0-0 0-0
09-02-23 09-09-23 09-16-23 09-23-23 10-07-23 10-14-23 10-21-23	at Kansas State Lindenwood Southern Illinois at Eastern Kentucky at Central Arkansas Eastern Illinois at Tennessee Tech <i>Total</i>	1 2 3 7 3 4 3 2	1 2 3 0 1 1	2 4 3 5 4 3	1.0-3 0.0-0 0.5-0 0.0-0 2.0-6 1.0-6 0.0-0	0.0-0 0.0-0 0.0-0 1.0-4 1.0-6 0.0-0	0 0 0 0 0 0	0-0 0-0 0-0 0-0 0-0 0-0 0-0	0-0 0-0 0-0 0-0 0-0 0-0
09-02-23 09-09-23 09-16-23 09-23-23 10-07-23 10-14-23 10-21-23	at Kansas State Lindenwood Southern Illinois at Eastern Kentucky at Central Arkansas Eastern Illinois at Tennessee Tech <i>Total</i>	1 2 3 7 3 4 3 2 18	1 2 3 0 1 1 9	2 4 3 5 4 3 27	1.0-3 0.0-0 0.5-0 0.0-0 2.0-6 1.0-6 0.0-0 4.5-15	0.0-0 0.0-0 0.0-0 1.0-4 1.0-6 0.0-0 2.0-10	0 0 0 0 0 0	0-0 0-0 0-0 0-0 0-0 0-0 0-0	0-0 0-0 0-0 0-0 0-0 0-0 0-0
09-02-23 09-09-23 09-16-23 09-23-23 10-07-23 10-14-23 10-21-23 Slade Do 2022	at Kansas State Lindenwood Southern Illinois at Eastern Kentucky at Central Arkansas Eastern Illinois at Tennessee Tech <i>Total</i>	1 2 3 4 3 2 18 <u>Solo</u>	1 2 3 0 1 1 1 9	2 4 3 5 4 3 27 <u>Total</u>	1.0-3 0.0-0 0.5-0 0.0-0 2.0-6 1.0-6 0.0-0 4.5-15	0.0-0 0.0-0 0.0-0 1.0-4 1.0-6 0.0-0 2.0-10 <u>SK-Yds</u>	0 0 0 0 0 0 0 0 0	0-0 0-0 0-0 0-0 0-0 0-0 0-0 <i>0</i> -0	0-0 0-0 0-0 0-0 0-0 0-0 0-0
09-02-23 09-09-23 09-16-23 09-23-23 10-07-23 10-14-23 10-21-23 Slade Do <u>2022</u> 09-03-22	at Kansas State Lindenwood Southern Illinois at Eastern Kentucky at Central Arkansas Eastern Illinois at Tennessee Tech <i>Total</i>	1 2 3 4 3 2 18 <u>Solo</u> 1	1 2 3 0 1 1 1 9 <u>Ast</u> 0	2 4 6 3 5 4 3 27 <u>Total</u> 1	1.0-3 0.0-0 0.0-0 2.0-6 1.0-6 0.0-0 4.5-15	0.0-0 0.0-0 0.0-0 1.0-4 1.0-6 0.0-0 2.0-10 <u>SK-Yds</u> 0.0-0	0 0 0 0 0 0 0 0 0 0 0	0-0 0-0 0-0 0-0 0-0 0-0 0-0 <u>FR-Yds</u> 0-0	0-0 0-0 0-0 0-0 0-0 0-0 <u>0-0</u> <u>Int-Yds</u> 0-0
09-02-23 09-09-23 09-16-23 09-23-23 10-07-23 10-14-23 10-21-23 Slade Do <u>2022</u> 09-03-22 09-17-22	at Kansas State Lindenwood Southern Illinois at Eastern Kentucky at Central Arkansas Eastern Illinois at Tennessee Tech <i>Total</i> Ollar <u>Opponent</u> at Iowa State Nicholls	1 2 3 4 3 2 18 <u>Solo</u> 1 0	1 2 3 0 1 1 1 9 <u>Ast</u> 0 1	2 4 3 5 4 3 27 <u>Total</u> 1 1	1.0-3 0.0-0 0.5-0 2.0-6 1.0-6 0.0-0 4.5-15 TFL-Yds 0.0-0 0.0-0	0.0-0 0.0-0 0.0-0 1.0-4 1.0-6 0.0-0 2.0-10 <u>SK-Yds</u> 0.0-0 0.0-0	0 0 0 0 0 0 0 0 0 0 0	0-0 0-0 0-0 0-0 0-0 0-0 0-0 <u>FR-Yds</u> 0-0 0-0	0-0 0-0 0-0 0-0 0-0 0-0 0-0 <u>Int-Yds</u> 0-0 0-0
09-02-23 09-09-23 09-16-23 09-23-23 10-07-23 10-21-23 09-21-23 Slade Do <u>2022</u> 09-03-22 09-03-22 09-17-22 10-08-22	at Kansas State Lindenwood Southern Illinois at Eastern Kentucky at Central Arkansas Eastern Illinois at Tennessee Tech <i>Total</i> Ollar <u>Opponent</u> at Iowa State Nicholls Tennessee Tech	1 2 3 4 3 2 18 <u>Solo</u> 1 0 1	1 2 3 0 1 1 1 9 <u>Ast</u> 0 1 0	2 4 3 5 4 3 27 <u>Total</u> 1 1 1	1.0-3 0.0-0 0.5-0 2.0-6 1.0-6 0.0-0 4.5-15 <u>TFL-Yds</u> 0.0-0 0.0-0 0.0-0	0.0-0 0.0-0 1.0-4 1.0-6 0.0-0 2.0-10 <u>SK-Yds</u> 0.0-0 0.0-0 0.0-0	0 0 0 0 0 0 0 0 0 0 0 0 0 0	0-0 0-0 0-0 0-0 0-0 0-0 0-0 <u>FR-Yds</u> 0-0 0-0 0-0	0-0 0-0 0-0 0-0 0-0 0-0 0-0 0-0 0-0 0-0
09-02-23 09-09-23 09-16-23 09-23-23 10-07-23 10-21-23 0-21-23 Slade Do 2022 09-03-22 09-03-22 09-17-22 10-08-22 10-22-22	at Kansas State Lindenwood Southern Illinois at Eastern Kentucky at Central Arkansas Eastern Illinois at Tennessee Tech <i>Total</i> Ollar <u>Opponent</u> at Iowa State Nicholls Tennessee Tech at Northwestern St.	1 2 3 4 3 4 3 2 18 50lo 1 0 1 1	1 2 3 0 1 1 1 9 9 <u>Ast</u> 0 1 0 2	2 4 6 3 5 4 3 27 <u>Total</u> 1 1 1 3	1.0-3 0.0-0 2.0-6 1.0-6 0.0-0 4.5-15 <u>TFL-Yds</u> 0.0-0 0.0-0 0.0-0 1,0-2	0.0-0 0.0-0 1.0-4 1.0-6 0.0-0 2.0-10 <u>SK-Yds</u> 0.0-0 0.0-0 0.0-0 1.0-2	0 0 0 0 0 0 0 0 0 0 0 0 0 0 0 0 0	0-0 0-0 0-0 0-0 0-0 0-0 0-0 0-0 0-0 0-0	0-0 0-0 0-0 0-0 0-0 0-0 0-0 0-0 0-0 0-0
09-02-23 09-09-23 09-16-23 09-23-23 10-07-23 10-21-23 10-21-23 Slade Do <u>2022</u> 09-03-22 09-03-22 09-03-22 10-08-22 10-22-22 11-05-22	at Kansas State Lindenwood Southern Illinois at Eastern Kentucky at Central Arkansas Eastern Illinois at Tennessee Tech <i>Total</i> Ollar <u>Opponent</u> at Iowa State Nicholls Tennessee Tech at Northwestern St. at Tennessee State	1 2 3 4 3 4 3 2 18	1 2 3 0 1 1 1 9 9 <u>Ast</u> 0 1 0 2 3	2 4 3 5 4 3 27 <u>Total</u> 1 1 3 5	1.0-3 0.0-0 2.0-6 1.0-6 0.0-0 4.5-15 TFL-Yds 0.0-0 0.0-0 0.0-0 0.0-0 1.0-2 1.5-7	0.0-0 0.0-0 1.0-4 1.0-6 0.0-0 2.0-10 <u>SK-Yds</u> 0.0-0 0.0-0 0.0-0 1.0-2 0.0-0	0 0 0 0 0 0 0 0 0 0 0 0 0 0 0 0 0	0-0 0-0 0-0 0-0 0-0 0-0 0-0 0-0 0-0 0-0	0-0 0-0 0-0 0-0 0-0 0-0 0-0 0-0 0-0 0-0
09-02-23 09-09-23 09-16-23 09-23-23 10-07-23 10-21-23 10-21-23 Slade Dot <u>2022</u> 09-03-22 09-03-22 09-17-22 10-08-22 10-22-22 11-05-22 11-19-22	at Kansas State Lindenwood Southern Illinois at Eastern Kentucky at Central Arkansas Eastern Illinois at Tennessee Tech <i>Total</i> Ollar Opponent at Iowa State Nicholls Tennessee Tech at Northwestern St. at Tennessee State Murray State	1 2 3 4 3 4 3 2 18 50lo 1 0 1 1 2 1	1 2 3 0 1 1 1 9 9 9 9 0 1 0 2 3 0 0	2 4 5 4 3 27 <u>Total</u> 1 1 1 3 5 1	1.0-3 0.0-0 2.0-6 1.0-6 0.0-0 4.5-15 0.0-0 0.0-0 0.0-0 0.0-0 1.0-2 1.5-7 0.0-0	0.0-0 0.0-0 1.0-4 1.0-6 0.0-0 2.0-10 0.0-0 0.0-0 0.0-0 1.0-2 0.0-0 0.0-0 0.0-0	0 0 0 0 0 0 0 0 0 0 0 0 0 0 0 0 0 0	0-0 0-0 0-0 0-0 0-0 0-0 0-0 0-0 0-0 0-0	0-0 0-0 0-0 0-0 0-0 0-0 0-0 0-0 0-0 0-0
09-02-23 09-09-23 09-16-23 09-23-23 10-07-23 10-21-23 10-21-23 Slade Do <u>2022</u> 09-03-22 09-03-22 09-03-22 10-08-22 10-22-22 11-05-22	at Kansas State Lindenwood Southern Illinois at Eastern Kentucky at Central Arkansas Eastern Illinois at Tennessee Tech <i>Total</i> Ollar Opponent at Iowa State Nicholls Tennessee Tech at Northwestern St. at Tennessee State Murray State at Montana	1 2 3 4 3 4 3 2 18 50lo 1 0 1 1 2 1 0	1 2 3 0 1 1 1 9 9 9 9 9 9 9 9 9	2 4 6 3 5 4 3 27 <u>Total</u> 1 1 3 5 1 1 1	1.0-3 0.0-0 2.0-6 1.0-6 0.0-0 4.5-15 TFL-Yds 0.0-0 0.0-0 0.0-0 1.0-2 1.5-7 0.0-0 0.0-0 0.0-0	0.0-0 0.0-0 1.0-4 1.0-6 0.0-0 2.0-10 2.0-10 0.0-0 0.0-0 1.0-2 0.0-0 0.0-0 0.0-0 0.0-0 0.0-0	0 0 0 0 0 0 0 0 0 0 0 0 0 0 0 0 0 0 0	0-0 0-0 0-0 0-0 0-0 0-0 0-0 0-0 0-0 0-0	0-0 0-0 0-0 0-0 0-0 0-0 0-0 0-0 0-0 0-0
09-02-23 09-09-23 09-16-23 09-23-23 10-07-23 10-21-23 10-21-23 Slade Dot <u>2022</u> 09-03-22 09-03-22 09-17-22 10-08-22 10-22-22 11-05-22 11-19-22	at Kansas State Lindenwood Southern Illinois at Eastern Kentucky at Central Arkansas Eastern Illinois at Tennessee Tech <i>Total</i> Ollar Opponent at Iowa State Nicholls Tennessee Tech at Northwestern St. at Tennessee State Murray State	1 2 3 4 3 2 18 <u>Solo</u> 1 0 1 1 2 1 0 6	1 2 3 0 1 1 1 9 9 1 0 1 0 2 3 0 1 7	2 4 5 4 3 27 <u>Total</u> 1 1 1 3 5 1	1.0-3 0.0-0 2.0-6 1.0-6 0.0-0 4.5-15 0.0-0 0.0-0 0.0-0 0.0-0 1.0-2 1.5-7 0.0-0	0.0-0 0.0-0 1.0-4 1.0-6 0.0-0 2.0-10 0.0-0 0.0-0 0.0-0 1.0-2 0.0-0 0.0-0 0.0-0	0 0 0 0 0 0 0 0 0 0 0 0 0 0 0 0 0 0	0-0 0-0 0-0 0-0 0-0 0-0 0-0 0-0 0-0 0-0	0-0 0-0 0-0 0-0 0-0 0-0 0-0 0-0 0-0 0-0
09-02-23 09-09-23 09-16-23 09-23-23 10-07-23 10-21-23 10-21-23 Slade Dot <u>2022</u> 09-03-22 09-03-22 09-17-22 10-08-22 10-22-22 11-05-22 11-19-22	at Kansas State Lindenwood Southern Illinois at Eastern Kentucky at Central Arkansas Eastern Illinois at Tennessee Tech <i>Total</i> Ollar Opponent at Iowa State Nicholls Tennessee Tech at Northwestern St. at Tennessee State Murray State at Montana	1 2 3 4 3 4 3 2 18 50lo 1 0 1 1 2 1 0	1 2 3 0 1 1 1 9 9 1 0 1 0 2 3 0 1 7	2 4 6 3 5 4 3 27 Total 1 1 3 5 1 1 1 33	1.0-3 0.0-0 2.0-6 1.0-6 0.0-0 4.5-15 TFL-Yds 0.0-0 0.0-0 0.0-0 1.0-2 1.5-7 0.0-0 0.0-0 0.0-0	0.0-0 0.0-0 1.0-4 1.0-6 0.0-0 2.0-10 2.0-10 0.0-0 0.0-0 1.0-2 0.0-0 0.0-0 0.0-0 0.0-0 0.0-0	0 0 0 0 0 0 0 0 0 0 0 0 0 0 0 0 0 0 0	0-0 0-0 0-0 0-0 0-0 0-0 0-0 0-0 0-0 0-0	0-0 0-0 0-0 0-0 0-0 0-0 0-0 0-0 0-0 0-0
09-02-23 09-09-23 09-16-23 09-23-23 10-07-23 10-21-23 Slade Dc <u>2022</u> 09-03-22 09-17-22 10-08-22 10-22-22 11-05-22 11-19-22 11-26-22	at Kansas State Lindenwood Southern Illinois at Eastern Kentucky at Central Arkansas Eastern Illinois at Tennessee Tech <i>Total</i> Ollar Opponent at Iowa State Nicholls Tennessee Tech at Northwestern St. at Tennessee State Murray State at Montana <i>Total</i>	1 2 3 4 3 2 18 <u>Solo</u> 1 0 1 1 2 1 0 6	1 2 3 0 1 1 1 9 9 1 0 1 0 2 3 0 1 7	2 4 6 3 5 4 3 27 Total 1 1 3 5 1 1 1 33	1.0-3 0.0-0 2.0-6 1.0-6 0.0-0 4.5-15 TFL-Yds 0.0-0 0.0-0 0.0-0 1.0-2 1.5-7 0.0-0 1.0-2 1.5-7 0.0-0 0.0-0 2.5-9	0.0-0 0.0-0 1.0-4 1.0-6 0.0-0 2.0-10 2.0-10 0.0-0 0.0-0 1.0-2 0.0-0 0.0-0 1.0-2	0 0 0 0 0 0 0 0 0 0 0 0 0 0 0 0 0 0 0	0-0 0-0 0-0 0-0 0-0 0-0 0-0 0-0 0-0 0-0	0-0 0-0 0-0 0-0 0-0 0-0 0-0 0-0 0-0 0-0
09-02-23 09-09-23 09-16-23 09-23-23 10-07-23 10-21-23 Slade Do <u>2022</u> 09-03-22 09-17-22 10-08-22 10-22-22 11-05-22 11-19-22 11-26-22 <u>2023</u>	at Kansas State Lindenwood Southern Illinois at Eastern Kentucky at Central Arkansas Eastern Illinois at Tennessee Tech <i>Total</i> Ollar Opponent at Iowa State Nicholls Tennessee Tech at Northwestern St. at Tennessee State Murray State at Montana <i>Total</i> Opponent	1 2 3 4 3 2 18 50lo 1 0 1 2 1 0 6 50lo	1 2 3 0 1 1 1 9 9 1 0 1 0 2 3 0 1 7 7 Ast	2 4 6 3 5 4 3 27 Total 1 1 3 5 1 1 3 5 1 1 1 33 Total	1.0-3 0.0-0 2.0-6 1.0-6 0.0-0 4.5-15 TFL-Yds 0.0-0 0.0-0 0.0-0 1.0-2 1.5-7 0.0-0 0.0-0 2.5-9 TFL-Yds	0.0-0 0.0-0 1.0-4 1.0-6 0.0-0 2.0-10 2.0-10 0.0-0 0.0-0 0.0-0 1.0-2 0.0-0 0.0-0 1.0-2 0.0-0 1.0-2 5K-Yds	0 0 0 0 0 0 0 0 0 0 0 0 0 0 0 0 0 0 0	0-0 0-0 0-0 0-0 0-0 0-0 0-0 0-0	0-0 0-0 0-0 0-0 0-0 0-0 0-0 0-0
09-02-23 09-09-23 09-16-23 09-23-23 10-07-23 10-14-23 10-21-23 Slade Do <u>2022</u> 09-03-22 09-03-22 09-03-22 10-08-22 10-08-22 11-05-22 11-05-22 11-19-22 11-26-22 2023 09-02-23	at Kansas State Lindenwood Southern Illinois at Eastern Kentucky at Central Arkansas Eastern Illinois at Tennessee Tech <i>Total</i> Ollar Opponent at lowa State Nicholls Tennessee Tech at Northwestern St. at Tennessee State Murray State at Montana <i>Total</i> Opponent at Kansas State	1 2 3 4 3 2 18 50lo 1 1 2 1 0 6 50lo 1	1 2 3 0 1 1 1 9	2 4 6 3 5 4 3 27 Total 1 1 3 5 1 1 3 7 5 1 1 3 7 5 1 1 3 7 5 1 1 3 7 7	1.0-3 0.0-0 2.0-6 1.0-6 0.0-0 4.5-15 TFL-Yds 0.0-0 0.0-0 1.0-2 1.5-7 0.0-0 0.0-0 1.5-7 0.0-0 0.0-0 2.5-9 TFL-Yds 0.0-0	0.0-0 0.0-0 1.0-4 1.0-6 0.0-0 2.0-10 2.0-10 0.0-0 0.0-0 0.0-0 1.0-2 0.0-0 0.0-0 0.0-0 0.0-0 0.0-0 0.0-0 1.0-2 5K-Yds 0.0-0	0 0 0 0 0 0 0 0 0 0 0 0 0 0 0 0 0 0 0	0-0 0-0 0-0 0-0 0-0 0-0 0-0 0-0	0-0 0-0 0-0 0-0 0-0 0-0 0-0 0-0
09-02-23 09-09-23 09-16-23 09-23-23 10-07-23 10-14-23 10-21-23 Slade Do 2022 09-03-22 09-03-22 10-08-22 10-08-22 10-08-22 11-05-22 11-05-22 11-922 11-26-22 2023 09-02-23 09-02-23 09-09-23	at Kansas State Lindenwood Southern Illinois at Eastern Kentucky at Central Arkansas Eastern Illinois at Tennessee Tech <i>Total</i> Ollar Opponent at Iowa State Nicholls Tennessee Tech at Northwestern St. at Tennessee State Murray State at Montana <i>Total</i> Opponent at Kansas State Lindenwood	1 2 3 4 3 2 18 50lo 1 1 2 1 0 6 <u>Solo</u> 1 2	1 2 3 0 1 1 1 9	2 4 6 3 5 4 3 27 <u>Total</u> 1 1 1 3 5 1 1 3 5 1 1 3 7 0 1 2 1 2	1.0-3 0.0-0 2.0-6 1.0-6 0.0-0 4.5-15 TFL-Yds 0.0-0 0.0-0 1.0-2 1.5-7 0.0-0 0.0-0 1.5-7 0.0-0 0.0-0 2.5-9 TFL-Yds 0.0-0 0.0-0 2.5-9	0.0-0 0.0-0 1.0-4 1.0-6 0.0-0 2.0-10 2.0-10 0.0-0 0.0-0 1.0-2 0.0-0 0.0-0 0.0-0 0.0-0 0.0-0 0.0-0 1.0-2 5K-Yds 0.0-0 0.0-0 0.0-0	0 0 0 0 0 0 0 0 0 0 0 0 0 0 0 0 0 0 0	0-0 0-0 0-0 0-0 0-0 0-0 0-0 0-0	0-0 0-0 0-0 0-0 0-0 0-0 0-0 0-0
09-02-23 09-09-23 09-16-23 09-23-23 10-07-23 10-14-23 10-21-23 Slade Dot 2022 09-03-22 09-03-22 10-22-22 11-05-22 11-05-22 11-26-22 2023 09-02-23 09-02-23 09-02-23 09-016-23	at Kansas State Lindenwood Southern Illinois at Eastern Kentucky at Central Arkansas Eastern Illinois at Tennessee Tech <i>Total</i> Ollar Opponent at Iowa State Nicholls Tennessee Tech at Northwestern St. at Tennessee State Murray State at Montana <i>Total</i> Opponent at Kansas State Lindenwood Southern Illinois	1 2 3 4 3 2 18 50lo 1 0 1 2 1 0 6 50lo 1 2 0	1 2 3 0 1 1 1 9	2 4 6 3 5 4 3 27 <u>Total</u> 1 1 1 3 5 1 1 3 5 1 1 3 7 0 1 1 2 1 2 1	1.0-3 0.0-0 2.0-6 1.0-6 0.0-0 4.5-15 TFL-Yds 0.0-0 0.0-0 1.0-2 1.5-7 0.0-0 0.0-0 2.5-9 TFL-Yds 0.0-0 2.5-9 TFL-Yds 0.0-0 0.0-0 0.0-0 2.5-9	0.0-0 0.0-0 1.0-4 1.0-6 0.0-0 2.0-10 2.0-10 0.0-0 1.0-2 0.0-0 1.0-2 0.0-0 0.0-0 1.0-2 0.0-0 0.0-0 1.0-2 <u>SK-Yds</u> 0.0-0.0-	0 0 0 0 0 0 0 0 0 0 0 0 0 0 0 0 0 0 0	0-0 0-0 0-0 0-0 0-0 0-0 0-0 0-0	0-0 0-0 0-0 0-0 0-0 0-0 0-0 0-0

Eric Ivory Jr.

GAME-BY-GAME STATISTICS

Christian Fuhrman

Christia	n Fuhrman								
2022	<u>Opponent</u>	<u>Solo</u>	<u>Ast</u>	<u>Total</u>	TFL-Yds	<u>SK-Yds</u>	<u>FE</u>	<u>FR-Yds</u>	Int-Yds
09-03-22	at Iowa State	2	0	2	0.0-0	0.0-0	0	0-0	0-0
09-10-22	at Southern Illinois	5	0	5	2.0-2	1.0-1	0	0-0	0-0
09-17-22	Nicholls	4	4	8	1.0-11	1.0-11	0	0-0	0-0
09-24-22	Central Arkansas	1	2	3	0.5-1	0.0-0	0	0-0	0-0
10-01-22	at Lindenwood	1	0	1	0.0-0	0.0-0	0	0-0	0-0
10-08-22	Tennessee Tech	1	4	5	0.5-1	0.0-0	0	0-0	0-0
10-22-22	at Northwestern St.		0	4	1.0-2	1.0-2	0	0-0	0-0
10-29-22	Eastern Kentucky	3	5	8	0.0-0	0.0-0	0	0-0	0-0
11-05-22	at Tennessee State		4	8	0.5-5	0.0-0	0	0-0	0-0
11-12-22	at Eastern Illinois	4	1	5	1.0-1 0.0-0	0.0-0	0	0-0	0-0
11-19-22 11-26-22	Murray State at Montana	2 2	6	8		0.0-0	0	1-1	0-0
11-20-22	at Montana Total	2 33	6 32	8 65	1.0-1 7.5-24	0.0-0 3.0-14	0 0	0-0 1-1	0-0 <i>0-0</i>
2023	<u>Opponent</u>	<u>Solo</u>		<u>Total</u>		<u>SK-Yds</u>	<u>FE</u>	FR-Yds	Int-Yds
<u>2023</u> 09-02-23	at Kansas State	5	2	7	0.0-0	0.0-0	0	0-0	0-0
09-02-23	Lindenwood	2	6	8	0.0-0	0.0-0	0	0-0	0-0
09-16-23	Southern Illinois	4	3	7	1.0-1	0.0-0	0	0-0	0-0
09-23-23	at Eastern Kentucky		1	3	00-0	0.0-0	0	0-0	0-0
10-07-23	at Central Arkansas	,	2	5	0.0-0	0.0-0	0	0-0	0-0
10-14-23	Eastern Illinois	2	4	6	1.5-4	0.5-0	0	0-0	0-0
10-21-23	at Tennessee Tech	3	2	5	0.0-0	0.0-0	0	0-0	0-0
10-28-23	at Nicholls	2	2	4	0.0-0	0.0-0	0	0-0	0-0
11-04-23	Robert Morris	1	6	7	1.0-2	1.0-2	0	0-0	0-0
	Total	24	28	52	3.5-7	1.5-2	0	0-0	0-0
LaWillia	m Holmes								
2020	<u>Opponent</u>	<u>Solo</u>	<u>Ast</u>	<u>Total</u>	<u>TFL-Yds</u>	<u>SK-Yds</u>	EE	<u>FR-Yds</u>	Int-Yds
10-30-20	at Southern Illinois	0	2	2	0.0-0	0.0-0	0	0-0	0-0
02-28-21	at Eastern Illinois	1	0	1	0.0-0	0.0-0	0	0-0	0-0
03-07-21	Murray State	0	3	3	0.0-0	0.0-0	0	0-0	0-0
03-14-21	Austin Peay	0	2	2	0.5-0	0.0-0	0	0-0	0-0
03-21-21	at Jacksonville Stat		3	5	0.0-0	0.0-0	0	0-0	0-0
03-28-21	Tennessee Tech	0	1	1	0.0-0	0.0-0	0	0-0	0-0
0001	Total	3	11	14	0.5-0	0.0-0	0	0-0	0-0
<u>2021</u>	Opponent	Solo	<u>Ast</u> 0	<u>10tai</u>	TFL-Yds	SK-Yds	FE	FR-Yds	Int-Yds
10-30-21 11-13-21	Eastern Illinois	1 2	0	2	0.0-0 0.0-0	0.0-0 0.0-0	0 0	0-0 0-0	0-0 0-0
11-13-21	at Murray State UT Martin	2	2	2	0.0-0	0.0-0	0	0-0	0-0
11-20-21	Total	3	2	5	0.0-0	0.0-0	0	0-0	0-0
2022	<u>Opponent</u>	Solo			TFL-Yds	<u>SK-Yds</u>	FE	FR-Yds	Int-Yds
09-03-22	at Iowa State	0	1	1	0.0-0	0.0-0	0	0-0	0-0
09-17-22	Nicholls	1	5	6	1.5-4	1.5-4	0	0-0	0-0
09-24-22	Central Arkansas	0	1	1	0.5-1	0.0-0	0	0-0	0-0
10-01-22	at Lindenwood	2	1	3	1.0-1	0.0-0	0	1-0	0-0
10-08-22	Tennessee Tech	2	4	6	0.0-0	0.0-0	0	0-0	0-0
10-22-22	at Northwestern St.	0	3	3	0.5-0	0.0-0	0	0-0	0-0
10-29-22	Eastern Kentucky	0	1	1	0.0-0	0.0-0	0	0-0	0-0
11-05-22	at Tennessee State	2	0	2	0.0-0	0.0-0	0	0-0	0-0
11-12-22	at Eastern Illinois	0	2	2	0.0-0	0.0-0	0	0-0	0-0
11-19-22	Murray State	1	4	5	0.0-0	0.0-0	0	0-0	0-0
11-26-22	at Montana	0	1	1	0.0-0	0.0-0	0	0-0	0-0
	Total	8	23	31	3.5-6	1.5-4	0	1-0	0-0
<u>2023</u>	<u>Opponent</u>	<u>Solo</u>	<u>Ast</u>		<u>TFL-Yds</u>	<u>SK-Yds</u>	<u>FF</u>	FR-Yds	Int-Yds
09-02-23	at Kansas State	1	0	1	0.0-0	0.0-0	0	0-0	0-0
09-09-23	Lindenwood	0	3	3	0.0-0	0.0-0	0	0-0	0-0
09-16-23	Southern Illinois	1	2	3	0.0-0	0.0-0	0	0-0	0-0
10-07-23	at Central Arkansas		0	1	0.0-0	0.0-0	0	0-0	0-0
10-14-23	Eastern Illinois	2	2	4	1.5-5	1.5-5	0	0-0	0-0
10-21-23	at Tennessee Tech	0	1	1	0.0-0	0.0-0	0	0-0	0-0
10-28-23 11-04-23	at Nicholls Robert Morris	2 1	1 1	3 2	0.0-0	0.0-0	0	0-0	0-0
11-04-23	Robert Morris <i>Total</i>	1 8	10	2 18	0.0-0 1.5-5	0.0-0 1.5-5	0 0	0-0 <i>0-0</i>	0-0 <i>0-0</i>
		0	10	10	1.0-0	1.0-0	0	0-0	00

ELIC IAOL	ry Jr.								
2022	<u>Opponent</u>	<u>Solo</u>	<u>Ast</u>	<u>Total</u>	<u>TFL-Yds</u>	<u>SK-Yds</u>	EE	<u>FR-Yds</u>	Int-Yds
09-03-22	at Iowa State	0	3	3	0.0-0	0.0-0	0	0-0	0-0
09-17-22	Nicholls	3	4	7	0.0-0	0.0-0	0	0-0	0-0
09-24-22	Central Arkansas	2	5	7	0.5-1	0.0-0	0	0-0	0-0
10-01-22	at Lindenwood	1	2	3	0.0-0	0.0-0	0	0-0	0-0
10-08-22	Tennessee Tech	1	4	5	0.0-0	0.0-0	0	0-0	0-0
10-22-22	at Northwestern St.		2	2	0.0-0	0.0-0	0	0-0	1-11
10-29-22	Eastern Kentucky	2	4	6	0.0-0	0.0-0	0	0-0	0-0
11-05-22	at Tennessee State	1	0	1	0.0-0	0.0-0	0	0-0	0-0
11-12-22	at Eastern Illinois	0	2	2	0.0-0	0.0-0	0	0-0	0-0
11-19-22	Murray State	3	1	4	0.0-0	0.0-0	0	0-0	0-0
11-26-22	at Montana	3	1	4	0.0-0	0.0-0	0	0-0	0-0
	Total	16	28	44	0.5-1	0.0-0	0	0-0	1-11
<u>2023</u>	<u>Opponent</u>	<u>Solo</u>	<u>Ast</u>	<u>Total</u>	<u>TFL-Yds</u>	<u>SK-Yds</u>	<u>FF</u>	<u>FR-Yds</u>	Int-Yds
09-02-23	at Kansas State	3	1	4	0.0-0	0.0-0	0	0-0	0-0
09-09-23	Lindenwood	3	2	5	0.0-0	0.0-0	0	0-0	0-0
09-16-23	Southern Illinois	5	2	7	0.0-0	0.0-0	0	0-0	2-0
09-23-23	at Eastern Kentuck		1	8	0.0-0	0.0-0	0	0-0	0-0
10-07-23	at Central Arkansas		0	1	0.0-0	0.0-0	0	0-0	0-0
10-14-23	Eastern Illinois	3	1	4	0.0-0	0.0-0	0	0-0	0-0
10-21-23	at Tennessee Tech	3	1	4	0.0-0	0.0-0	0	0-0	0-0
10-28-23	at Nicholls	0	2	2	0.5-14	0.0-0	0	0-0	1-7
11-04-23	Robert Morris	2	3	5	0.0-0	0.0-0	0	0-0	0-0
	Total	27	13	40	0.5-14	0.0-0	0	0-0	3-7
Michael	Jamerson								
		Cala	Act	Tatal					Int Vda
<u>2022</u>	Opponent	<u>Solo</u> 0	<u>Ast</u> 1	<u>Total</u> 1	TFL-Yds	SK-Yds	<u>FF</u> 0	<u>FR-Yds</u> 0-0	Int-Yds
09-17-22	Nicholls Tennessee Tech	0	1	1	0.0-0	0.0-0	0	0-0	0-0
10-08-22 10-22-22	at Northwestern St.	-	1	2	0.0-0	0.0-0	-		0-0
					0.0-0	0.0-0	0	0-0	0-0
11-05-22	at Tennessee State	1 2	0 3	1 5	0.0-0	0.0-0	0 0	0-0	0-0
2023	Total				0.0-0	0.0-0	FF	0-0	0-0
<u>2023</u> 09-09-23	<u>Opponent</u> Lindenwood	<u>Solo</u> 0	<u>Ast</u> 1	<u>10tai</u>	<u>TFL-Yds</u> 0.0-0	<u>SK-Yds</u> 0.0-0	0	<u>FR-Yds</u> 0-0	<u>Int-Yds</u> 0-0
10-14-23	Eastern Illinois	0	1	1			0		
10-14-23	Total	0	2	2	0.0-0 <i>0.0-0</i>	0.0-0 <i>0.0-0</i>	0	0-0 <i>0-0</i>	0-0 <i>0-0</i>
	TULAT	0	2	2	0.0-0	0.0-0	0	0-0	0-0
Lawrend	e Johnson								
2019	Opponent	<u>Solo</u>	Ast	<u>Total</u>	TFL-Yds	<u>SK-Yds</u>	FF	FR-Yds	Int-Yds
08-29-19	Southern Illinois	2	0	2	0.0-0	0.0-0	0	0-0	0-0
09-07-19	at Montana State	1	0	1	1.0-1	0.0-0	0	0-0	0-0
09-14-19	at Missouri	3	0	3	0.0-0	0.0-0	0	0-0	0-0
09-21-19	West Virginia State	4	3	7	0.5-1	0.0-0	0	0-0	0-0
10-05-19	Tennessee Tech	9	0	9	0.0-0	0.0-0	0	0-0	0-0
10-12-19	at Austin Peay	1	0	1	0.0-0	0.0-0	0	0-0	0-0
10-19-19	at Jacksonville Stat		1	7	0.0-0	0.0-0	0	0-0	0-0
10-26-19	UT Martin	0	1	1	0.0-0	0.0-0	0	0-0	0-0
11-02-19	at Tennessee State	-	0	2	0.0-0	0.0-0	0	0-0	0-0
		-	-	-		5	-		

0.0-0 0

0.0-0 0

0.0-0 0

0.0-0 0

0.0-0 0

0.0-0 0

0.0-0 0

0.0-0 0

0.0-0 0

0.0-0 1

0.0-0 0

0.0-0 0

0.0-0 1

0.0-0 0

0.0-0

00-0

0.0-0

2.0-3

10-1

0.0-0

1.0-1

 Total
 40
 13
 53
 2.0-3
 0.0-0
 0
 0-0
 0-0
 0-0
 0-0
 0-0
 0-0
 0-0
 0-0
 0-0
 0-0
 0-0
 0-0
 0-0
 0-0
 0-0
 0-0
 0-0
 0-0
 0-0
 0-0
 0-0
 0-0
 0-0
 0-0
 0-0
 0-0
 0-0
 0-0
 0-0
 0-0
 0-0
 0-0
 0-0
 0-0
 0-0
 0-0
 0-0
 0-0
 0-0
 0-0
 0-0
 0-0
 0-0
 0-0
 0-0
 0-0
 0-0
 0-0
 0-0
 0-0
 0-0
 0-0
 0-0
 0-0
 0-0
 0-0
 0-0
 0-0
 0-0
 0-0
 0-0
 0-0
 0-0
 0-0
 0-0
 0-0
 0-0
 0-0
 0-0
 0-0
 0-0
 0-0
 0-0
 0-0
 0-0
 0-0
 0-0
 0-0
 0-0
 0-0
 0-0
 0-0
 0-0
 0-0
 0-0
 0-0
 0-0
 0-0
 0-0
 0-0</t

0-0

0-0

0-0

0-0

0-0

0-0

0-0

0-0

0-0

0-0

0-0

0-0

0-0

0-0

0-0

0-0

0-0

0-0

0-0

1-37

0-0

0-0

0-0

0-0

0-0

0-0

0-0

1-37

2020

11-09-19 Eastern Kentucky 1 5 6 0.5-1

10-30-20 at Southern Illinois 6 1 7 0.0-0

 02-28-21
 at Eastern Illinois
 1
 0
 1
 0.0-0

 03-07-21
 Murray State
 5
 2
 7
 0.0-0

 03-14-21
 Austin Peay
 5
 5
 10
 0.0-0

03-21-21 at Jacksonville State 0 2 2 0.0-0

03-28-21 Tennessee Tech 9 3 12 0.0-0

 03-20-21
 remesser room
 5
 5
 10

 04-03-21
 at UT Martin
 5
 5
 10

 04-11-21
 at Tennessee State
 5
 1
 6

 Total
 36
 19
 55

11-16-19 at Eastern Illinois 2 0 2

 11-23-19
 Murray State
 5
 0
 5

 11-30-19
 Illinois State
 4
 3
 7

 Total
 40
 13
 53

GAME-BY-GAME STATISTICS

<u>2021</u>	<u>Opponent</u>	<u>Solo</u>			<u>TFL-Yds</u>	<u>SK-Yds</u>	<u>FF</u>	<u>FR-Yds</u>	<u>Int-Yds</u>
09-02-21	Southern Illinois	1	4	5	0.5-1	0.0-0	0	0-0	0-0
09-11-21	at Sam Houston	5	1	6	0.0-0	0.0-0	0	1-0	0-0
09-18-21	at Missouri	6	2	8	0.0-0	0.0-0	0	0-0	0-0
09-25-21	Tennessee State	2	2	4	0.0-0	0.0-0	0	0-0	0-0
	Total	14	9	23	0.5-1	0.0-0	0	0-0	0-0
<u>2022</u>	<u>Opponent</u>	Solo		<u>Total</u>	TFL-Yds	<u>SK-Yds</u>	<u>FF</u>	FR-Yds	Int-Yds
09-03-22	at Iowa State	10	2	12	0.0-0	0.0-0	0	0-0	0-0
09-10-22	at Southern Illinois	4	0	4	0.0-0	0.0-0	0	0-0	0-0
09-17-22 09-24-22	Nicholls Central Arkansas	2 7	2 3	4	0.0-0	0.0-0	0	0-0	0-0
10-01-22		1	3 5	10 6	0.0-0	0.0-0 0.0-0	0 0	0-0 0-0	0-0 0-0
10-01-22	at Lindenwood Tennessee Tech		5 7	6 12	0.0-0 3.0-10	0.0-0 1.0-3			0-0 1-14
10-08-22	at Northwestern St.	5 0	, 5	5	0.5-10	0.0-0	0 0	0-0 0-0	0-0
10-22-22	Eastern Kentucky	1	4	5	1.0-5	0.0-0	0	0-0	0-0
11-05-22	at Tennessee State	3	4	6	2.0-27	2.0-27	0	0-0	0-0
11-12-22	at Eastern Illinois	6	0	6	1.0-1	1.0-1	0	0-0	0-0
11-12-22	Murray State	2	4	6	0.0-0	0.0-0	0	0-0	0-0
11-26-22	at Montana	4	6	10	2.5-6	0.0-0	0	1-13	0-0
11-20-22	Total	45	41	86	2.3-0 10.0-50	4.0-31	0	1-13	0-0 1-14
2023	<u>Opponent</u>	Solo	<u>Ast</u>	Total	TFL-Yds	<u>SK-Yds</u>	FE	FR-Yds	Int-Yds
09-02-23	at Kansas State	3	2	5	1.0-1	0.0-0	0	0-0	0-0
09-09-23	Lindenwood	4	1	5	0.5-1	0.0-0	0	0-0	0-0
09-16-23	Southern Illinois	3	2	5	0.0-0	0.0-0	1	0-0	0-0
09-23-23	at Eastern Kentucky		2	8	0.0-0	0.0-0	0	0-0	0-0
10-07-23	at Central Arkansas		1	8	0.0-0	0.0-0	0	0-0	0-0
10-14-23	Eastern Illinois	6	3	9	0.5-1	0.0-0	0	0-0	0-0
10-21-23	at Tennessee Tech	4	3	7	0.0-0	0.0-0	0	0-0	0-0
10-28-23	at Nicholls	5	3	8	1.5-4	0.0-0	0	0-0	0-0
11-04-23	Robert Morris	4	5	9	1.0-6	1.0-6	1	0-0	0-0
	Total	42	22	64	4.5-13	1.0-6	1	0-0	0-0
Zi'Kef J	ohnson								
<u>2023</u>	<u>Opponent</u>	<u>Solo</u>	<u>Ast</u>	<u>Total</u>	TFL-Yds	<u>SK-Yds</u>	<u>FF</u>	FR-Yds	Int-Yds
<u>2023</u> 09-02-23	<u>Opponent</u> at Kansas State	<u>Solo</u> 3	<u>Ast</u> 0	<u>Total</u> 3	<u>TFL-Yds</u> 0.0-0	<u>SK-Yds</u> 0.0-0	EE 0	<u>FR-Yds</u> 0-0	<u>Int-Yds</u> 0-0
09-02-23	at Kansas State	3 1	0	3	0.0-0	0.0-0	0	0-0	0-0
09-02-23 09-09-23	at Kansas State Lindenwood	3 1	0 0	3 1	0.0-0 0.0-0	0.0-0 0.0-0	0 0	0-0 0-0	0-0 0-0
09-02-23 09-09-23 10-07-23	at Kansas State Lindenwood at Central Arkansas at Tennessee Tech Robert Morris	3 1 1 2 2	0 0 1 0	3 1 1 3 2	0.0-0 0.0-0 0.0-0	0.0-0 0.0-0 0.0-0	0 0 0 0	0-0 0-0 0-0	0-0 0-0 0-0
09-02-23 09-09-23 10-07-23 10-21-23	at Kansas State Lindenwood at Central Arkansas at Tennessee Tech	3 1 5 1 2	0 0 0 1	3 1 1 3	0.0-0 0.0-0 0.0-0 0.0-0	0.0-0 0.0-0 0.0-0 0.0-0	0 0 0	0-0 0-0 0-0 0-0	0-0 0-0 0-0 0-0
09-02-23 09-09-23 10-07-23 10-21-23 11-04-23	at Kansas State Lindenwood at Central Arkansas at Tennessee Tech Robert Morris <i>Total</i>	3 1 1 2 2	0 0 1 0	3 1 1 3 2	0.0-0 0.0-0 0.0-0 0.0-0 0.0-0	0.0-0 0.0-0 0.0-0 0.0-0 0.0-0	0 0 0 0	0-0 0-0 0-0 0-0 0-0	0-0 0-0 0-0 0-0 0-0
09-02-23 09-09-23 10-07-23 10-21-23 11-04-23	at Kansas State Lindenwood at Central Arkansas at Tennessee Tech Robert Morris <i>Total</i>	3 1 2 2 9	0 0 1 0 1	3 1 3 2 10	0.0-0 0.0-0 0.0-0 0.0-0 0.0-0 0.0-0	0.0-0 0.0-0 0.0-0 0.0-0 0.0-0 0.0-0	0 0 0 0	0-0 0-0 0-0 0-0 0-0 0-0	0-0 0-0 0-0 0-0 0-0 0-0
09-02-23 09-09-23 10-07-23 10-21-23 11-04-23 Sam Kee 2021	at Kansas State Lindenwood at Central Arkansas at Tennessee Tech Robert Morris <i>Total</i>	3 1 2 2 9 <u>Solo</u>	0 0 1 0 1 8	3 1 3 2 10 <u>Total</u>	0.0-0 0.0-0 0.0-0 0.0-0 0.0-0 <u>TFL-Yds</u>	0.0-0 0.0-0 0.0-0 0.0-0 0.0-0 SK-Yds	0 0 0 0 0	0-0 0-0 0-0 0-0 0-0 0-0	0-0 0-0 0-0 0-0 0-0 0-0
09-02-23 09-09-23 10-07-23 10-21-23 11-04-23 Sam Kee 2021 09-18-21	at Kansas State Lindenwood at Central Arkansas at Tennessee Tech Robert Morris <i>Total</i>	3 1 2 2 9 <u>Solo</u>	0 0 1 0 1 	3 1 3 2 10 <u>Total</u> 1	0.0-0 0.0-0 0.0-0 0.0-0 0.0-0 0.0-0	0.0-0 0.0-0 0.0-0 0.0-0 0.0-0 <u>0.0-0</u> <u>SK-Yds</u> 0.0-0	0 0 0 0 0 EE 0	0-0 0-0 0-0 0-0 0-0 0-0 <u>FR-Yds</u> 0-0	0-0 0-0 0-0 0-0 0-0 0-0
09-02-23 09-09-23 10-07-23 10-21-23 11-04-23 Sam Kee 2021 09-18-21 09-25-21	at Kansas State Lindenwood at Central Arkansas at Tennessee Tech Robert Morris <i>Total</i> Opponent at Missouri Tennessee State	3 1 2 2 9 <u>Solo</u> 1 0	0 0 1 0 1 <u>Ast</u> 0 1	3 1 3 2 10 <u>Total</u> 1 1	0.0-0 0.0-0 0.0-0 0.0-0 0.0-0 0.0-0 <u>TFL-Yds</u> 0.0-0 0.5-4	0.0-0 0.0-0 0.0-0 0.0-0 0.0-0 <u>0.0-0</u> <u>SK-Yds</u> 0.0-0 0.0-0	0 0 0 0 0 0 5 5 6 0 0	0-0 0-0 0-0 0-0 0-0 0-0 <u>FR-Yds</u> 0-0 0-0	0-0 0-0 0-0 0-0 0-0 <u>Int-Yds</u> 0-0 0-0
09-02-23 09-09-23 10-07-23 10-21-23 11-04-23 Sam Kee 2021 09-18-21 09-25-21 10-02-21	at Kansas State Lindenwood at Central Arkansas at Tennessee Tech Robert Morris <i>Total</i> Opponent at Missouri Tennessee State at Tennessee Tech	3 1 2 2 9 <u>Solo</u> 1 0	0 0 1 0 1	3 1 3 2 10 <u>Total</u> 1 1 1	0.0-0 0.0-0 0.0-0 0.0-0 0.0-0 <u>TFL-Yds</u> 0.0-0 0.5-4 0.0-0	0.0-0 0.0-0 0.0-0 0.0-0 0.0-0 <u>0.0-0</u> 0.0-0 0.0-0 0.0-0	0 0 0 0 0 0 5 5 6 0 0 0	0-0 0-0 0-0 0-0 0-0 <u>FR-Yds</u> 0-0 0-0 0-0	0-0 0-0 0-0 0-0 0-0 0-0 <u>Int-Yds</u> 0-0 0-0 0-0
09-02-23 09-09-23 10-07-23 10-21-23 11-04-23 Sam Kee 2021 09-18-21 09-25-21 10-02-21 10-16-21	at Kansas State Lindenwood at Central Arkansas at Tennessee Tech Robert Morris <i>Total</i> Opponent at Missouri Tennessee State at Tennessee Tech Murray State	3 1 2 9 <u>Solo</u> 1 0 0	0 0 1 0 1 <i>Ast</i> 0 1 1 1	3 1 3 2 10 <u>Total</u> 1 1 1 1	0.0-0 0.0-0 0.0-0 0.0-0 0.0-0 0.0-0 0.5-4 0.0-0 0.0-0	0.0-0 0.0-0 0.0-0 0.0-0 0.0-0 <u>SK-Yds</u> 0.0-0 0.0-0 0.0-0 0.0-0	0 0 0 0 0 0 0 0 0 0	0-0 0-0 0-0 0-0 0-0 0-0 <u>FR-Yds</u> 0-0 0-0 0-0 0-0	0-0 0-0 0-0 0-0 0-0 0-0 0-0 0-0 0-0 0-0
09-02-23 09-09-23 10-07-23 10-21-23 11-04-23 Sam Kee 2021 09-18-21 09-25-21 10-02-21 10-16-21 10-23-21	at Kansas State Lindenwood at Central Arkansas at Tennessee Tech Robert Morris <i>Total</i> Opponent at Missouri Tennessee State at Tennessee State at Tennessee Tech Murray State at UT Martin	3 1 2 9 <u>Solo</u> 1 0 0 0	0 0 1 0 1 1 0 1 1 1 2	3 1 3 2 10 <u>Total</u> 1 1 1 2	0.0-0 0.0-0 0.0-0 0.0-0 0.0-0 0.0-0 0.5-4 0.0-0 0.5-1	0.0-0 0.0-0 0.0-0 0.0-0 0.0-0 0.0-0 0.0-0 0.0-0 0.0-0 0.0-0 0.0-0	0 0 0 0 0 0 0 0 0 0 0 0 0	0-0 0-0 0-0 0-0 0-0 0-0 0-0 0-0 0-0 0-0	0-0 0-0 0-0 0-0 0-0 0-0 0-0 0-0 0-0 0-0
09-02-23 09-09-23 10-07-23 10-21-23 11-04-23 Sam Kee 2021 09-18-21 09-25-21 10-02-21 10-16-21 10-23-21 10-30-21	at Kansas State Lindenwood at Central Arkansas at Tennessee Tech Robert Morris <i>Total</i> Opponent at Missouri Tennessee State at Tennessee State at Tennessee Tech Murray State at UT Martin Eastern Illinois	3 1 2 2 9 <u>Solo</u> 1 0 0 0 0 1	0 0 1 0 1 0 1 1 1 2 2	3 1 3 2 10 <u>Total</u> 1 1 1 2 3	0.0-0 0.0-0 0.0-0 0.0-0 0.0-0 0.0-0 0.5-4 0.0-0 0.5-1 1.5-9	0.0-0 0.0-0 0.0-0 0.0-0 0.0-0 0.0-0 0.0-0 0.0-0 0.0-0 0.0-0 0.0-0 1.0-9	0 0 0 0 0 0 0 0 0 0 0 0 0 0 0	0-0 0-0 0-0 0-0 0-0 0-0 0-0 0-0 0-0 0-0	0-0 0-0 0-0 0-0 0-0 0-0 0-0 0-0 0-0 0-0
09-02-23 09-09-23 10-07-23 10-21-23 11-04-23 Sam Kee 2021 09-18-21 09-25-21 10-02-21 10-16-21 10-23-21	at Kansas State Lindenwood at Central Arkansas at Tennessee Tech Robert Morris <i>Total</i> Opponent at Missouri Tennessee State at Tennessee State at UT Martin Eastern Illinois at Murray State	3 1 2 2 9 9 <u>Solo</u> 1 0 0 0 1 1	0 0 1 0 1 0 1 1 1 2 2 1	3 1 3 2 10 <u>Total</u> 1 1 1 2 3 2	0.0-0 0.0-0 0.0-0 0.0-0 0.0-0 0.5-4 0.0-0 0.5-1 1.5-9 0.0-0	0.0-0 0.0-0 0.0-0 0.0-0 0.0-0 0.0-0 0.0-0 0.0-0 0.0-0 0.0-0 1.0-9 0.0-0	0 0 0 0 0 0 0 0 0 0 0 0 0 0 0 0 0	0-0 0-0 0-0 0-0 0-0 0-0 0-0 0-0 0-0 0-0	0-0 0-0 0-0 0-0 0-0 0-0 0-0 0-0 0-0 0-0
09-02-23 09-09-23 10-07-23 10-21-23 11-04-23 Sam Kee 2021 09-18-21 09-25-21 10-25-21 10-25-21 10-16-21 10-23-21 10-30-21 11-13-21	at Kansas State Lindenwood at Central Arkansas at Tennessee Tech Robert Morris <i>Total</i> Opponent at Missouri Tennessee State at Tennessee State at Tennessee Tech Murray State at UT Martin Eastern Illinois at Murray State <i>Total</i>	3 1 2 2 9 9 <u>Solo</u> 1 0 0 0 0 1 1 3	0 0 1 0 1 0 1 1 1 2 2 1 8	3 1 3 2 10 Total 1 1 1 2 3 2 11	0.0-0 0.0-0 0.0-0 0.0-0 0.0-0 0.5-4 0.0-0 0.5-4 0.0-0 0.5-1 1.5-9 0.0-0 2.5-14	0.0-0 0.0-0 0.0-0 0.0-0 0.0-0 0.0-0 0.0-0 0.0-0 0.0-0 0.0-0 0.0-0 1.0-9 0.0-0 1.0-9	0 0 0 0 0 0 0 0 0 0 0 0 0 0 0 0 0 0 0	0-0 0-0 0-0 0-0 0-0 0-0 0-0 0-0 0-0 0-0	0-0 0-0 0-0 0-0 0-0 0-0 0-0 0-0 0-0 0-0
09-02-23 09-09-23 10-07-23 10-21-23 11-04-23 Sam Kee 2021 09-18-21 09-25-21 10-02-21 10-22-21 10-23-21 10-30-21 11-13-21 2022	at Kansas State Lindenwood at Central Arkansas at Tennessee Tech Robert Morris <i>Total</i> Opponent at Missouri Tennessee State at Tennessee State at UT Martin Eastern Illinois at Murray State <i>Total</i> Opponent	3 1 2 2 9 <u>Solo</u> 1 0 0 0 0 1 1 3 <u>Solo</u>	0 0 1 0 1 0 1 1 1 2 2 1 8 Ast	3 1 3 2 10 Total 1 1 1 2 3 2 11 Total	0.0-0 0.0-0 0.0-0 0.0-0 0.0-0 0.5-4 0.0-0 0.5-1 1.5-9 0.0-0 2.5-14 TFL-Yds	0.0-0 0.0-0 0.0-0 0.0-0 0.0-0 0.0-0 0.0-0 0.0-0 0.0-0 0.0-0 1.0-9 0.0-0 1.0-9 5K-Yds	0 0 0 0 0 0 0 0 0 0 0 0 0 0 0 0 0 0 0	0-0 0-0 0-0 0-0 0-0 0-0 0-0 0-0 0-0 0-0	0-0 0-0 0-0 0-0 0-0 0-0 0-0 0-0 0-0 0-0
09-02-23 09-09-23 10-07-23 10-21-23 11-04-23 Sam Kee 2021 09-18-21 09-25-21 10-16-21 10-22-21 10-30-21 11-13-21 2022 09-03-22	at Kansas State Lindenwood at Central Arkansas at Tennessee Tech Robert Morris <i>Total</i> opponent at Missouri Tennessee State at Tennessee Tech Murray State at UT Martin Eastern Illinois at Murray State <i>Total</i> Opponent at Iowa State	3 1 2 2 9 <u>Solo</u> 1 0 0 0 0 1 1 3 <u>Solo</u> 1	0 0 1 0 1 0 1 1 1 2 2 1 8 8 4 st 0	3 1 3 2 10 Total 1 1 1 2 3 2 11 Total 1 1 1 1	0.0-0 0.0-0 0.0-0 0.0-0 0.0-0 0.5-1 1.5-9 0.0-0 2.5-14 1FL-Yds 0.0-0	0.0-0 0.0-0 0.0-0 0.0-0 0.0-0 0.0-0 0.0-0 0.0-0 0.0-0 1.0-9 0.0-0 1.0-9 0.0-0 1.0-9 5K-Yds 0.0-0	0 0 0 0 0 0 0 0 0 0 0 0 0 0 0 0 0 0 0	0-0 0-0 0-0 0-0 0-0 0-0 0-0 0-0 0-0 0-0	0-0 0-0 0-0 0-0 0-0 0-0 0-0 0-0 0-0 0-0
09-02-23 09-09-23 10-07-23 10-21-23 11-04-23 Sam Kee 2021 09-18-21 09-25-21 10-16-21 10-22-21 10-30-21 11-13-21 2022 09-03-22 09-10-22	at Kansas State Lindenwood at Central Arkansas at Tennessee Tech Robert Morris <i>Total</i> opponent at Missouri Tennessee State at Tennessee Tech Murray State at UT Martin Eastern Illinois at Murray State <i>Total</i> <u>opponent</u> at Iowa State at Southern Illinois	3 1 2 2 9 <u>Solo</u> 1 0 0 0 0 1 1 3 <u>Solo</u> 1 2	0 0 1 0 1 1 1 1 2 2 1 8 2 1 8 4 5t 0 0	3 1 3 2 10 Total 1 1 1 2 3 2 11 Total 1 2 11 Total 1 2	0.0-0 0.0-0 0.0-0 0.0-0 0.0-0 0.5-0 0.0-0 0.5-1 1.5-9 0.0-0 2.5-14 1.5-9 0.0-0 2.5-14 1.5-9 0.0-0 2.5-14	0.0-0 0.0-0 0.0-0 0.0-0 0.0-0 0.0-0 0.0-0 0.0-0 0.0-0 1.0-9 0.0-0 1.0-9 0.0-0 1.0-9 0.0-0 1.0-9 0.0-0 1.0-9	0 0 0 0 0 0 0 0 0 0 0 0 0 0 0 0 0 0 0	0-0 0-0 0-0 0-0 0-0 0-0 0-0 0-0	0-0 0-0 0-0 0-0 0-0 0-0 0-0 0-0
09-02-23 09-09-23 10-07-23 10-21-23 11-04-23 Sam Kee 2021 09-18-21 09-25-21 10-02-21 10-02-21 10-30-21 11-13-21 2022 09-03-22 09-03-22 09-10-22 09-17-22	at Kansas State Lindenwood at Central Arkansas at Tennessee Tech Robert Morris <i>Total</i> Opponent at Missouri Tennessee State at Tennessee State at Tennessee Tech Murray State at UT Martin Eastern Illinois at Murray State <i>Total</i> Opponent at Iowa State at Southern Illinois Nicholls	3 1 2 2 9 <u>Solo</u> 1 0 0 0 0 1 1 3 <u>Solo</u> 1 2 1 2	0 0 1 0 1 1 1 1 2 2 1 8 8 4 5t 0 0 2	3 1 3 2 10 Total 1 1 1 2 3 2 11 Total 1 2 3 2 11 Total 1 2 3 3	0.0-0 0.0-0 0.0-0 0.0-0 0.0-0 0.5-4 0.0-0 0.5-4 1.5-9 0.0-0 2.5-14 1.5-9 0.0-0 2.5-14 1.5-9 0.0-0 2.5-14 1.5-9 0.0-0 2.5-14	0.0-0 0.0-0 0.0-0 0.0-0 0.0-0 0.0-0 0.0-0 0.0-0 1.0-9 0.0-0 1.0-9 0.0-0 1.0-9 9 <u>SK-Yds</u> 0.0-0 1.0-9 0.0-0 1.0-9	0 0 0 0 0 0 0 0 0 0 0 0 0 0 0 0 0 0 0	0-0 0-0 0-0 0-0 0-0 0-0 0-0 0-0	0-0 0-0 0-0 0-0 0-0 0-0 0-0 0-0
09-02-23 09-09-23 10-07-23 10-21-23 11-04-23 Sam Kee 2021 09-18-21 09-25-21 10-02-21 10-02-21 10-30-21 11-13-21 2022 09-03-22 09-03-22 09-10-22 09-17-22 09-24-22	at Kansas State Lindenwood at Central Arkansas at Tennessee Tech Robert Morris <i>Total</i> Opponent at Missouri Tennessee State at Tennessee State at Tennessee State at UT Martin Eastern Illinois at Murray State <i>Total</i> <u>Opponent</u> at Iowa State at Southern Illinois Nicholls Central Arkansas	3 1 2 2 9 2 9 2 9	0 0 1 0 1 1 1 1 2 1 8 <u>Ast</u> 0 0 2 1	3 1 3 2 10 Total 1 1 1 2 3 2 11 Total 1 2 3 1	0.0-0 0.0-0 0.0-0 0.0-0 0.0-0 0.5-4 0.0-0 0.5-1 1.5-9 0.0-0 2.5-14 TFL-Yds 0.0-0 2.5-14 TFL-Yds 0.0-0 2.5-6 0.0-0	0.0-0 0.0-0 0.0-0 0.0-0 0.0-0 0.0-0 0.0-0 0.0-0 1.0-9 0.0-0 1.0-9 0.0-0 1.0-9 0.0-0 1.0-9 0.0-0 1.0-9 0.0-0 0.00000000	0 0 0 0 0 0 0 0 0 0 0 0 0 0 0 0 0 0 0	0-0 0-0 0-0 0-0 0-0 0-0 0-0 0-0	0-0 0-0 0-0 0-0 0-0 0-0 0-0 0-0
09-02-23 09-09-23 10-07-23 10-21-23 11-04-23 Sam Kee 2021 09-18-21 09-25-21 10-02-21 10-02-21 10-30-21 11-13-21 2022 09-03-22 09-03-22 09-10-22 09-17-22 09-24-22 10-01-22	at Kansas State Lindenwood at Central Arkansas at Tennessee Tech Robert Morris <i>Total</i> Opponent at Missouri Tennessee State at Tennessee State at Tennessee State at UT Martin Eastern Illinois at Murray State <i>Total</i> Opponent at Iowa State at Southern Illinois Nicholls Central Arkansas at Lindenwood	3 1 2 9 <u>Solo</u> 1 0 0 0 1 3 <u>Solo</u> 1 2 1 0 1 2 1 0 1 3 <u>Solo</u> 1 1 3 <u>Solo</u> 1 1 3 <u>Solo</u> 1 1 3 <u>Solo</u> 1 1 3 <u>Solo</u> 1 1 3 <u>Solo</u> 1 1 3 <u>Solo</u> 1 1 3 <u>Solo</u> 1 1 3 <u>Solo</u> 1 1 3 <u>Solo</u> 1 1 3 <u>Solo</u> 1 1 3 <u>Solo</u> 1 1 3 <u>Solo</u> 1 1 3 <u>Solo</u> 1 1 3 <u>Solo</u> 1 1 3 <u>Solo</u> 1 1 2 1 1 1 2 1 1 1 2 1 1 1 2 1 1 1 1 2 1 1 1 2 1 1 1 1 1 2 1 1 1 1 2 1 1 1 1 1 2 1 1 1 1 2 1 1 1 2 1 1 1 1 2 1 1 1 2 1 1 1 2 1 1 1 2 1 1 1 2 1 1 1 2 1 1 1 2 1 1 1 2 1 1 1 2 1 1 1 2 1 1 1 1 1 2 1 1 1 1 1 1 1 1 1 1 1 1 1	0 0 1 0 1 1 1 1 2 2 1 8 4 5 0 0 2 1 1	3 1 3 2 10 Total 1 1 1 2 3 2 11 Total 1 2 3 1 2 11 2 3 1 2 11 2 11 1 1 1 1 1 1 1 1 1 1 1 1	0.0-0 0.0-0 0.0-0 0.0-0 0.5-4 0.0-0 0.5-4 1.5-9 0.0-0 2.5-14 TFL-Yds 0.0-0 2.5-14 TFL-Yds 0.0-0 2.5-6 0.0-0 1.0-2 0.5-6 0.0-0 0.5-3	0.0-0 0.0-0 0.0-0 0.0-0 0.0-0 0.0-0 0.0-0 0.0-0 1.0-9 0.0-0 1.0-9 0.0-0 1.0-9 0.0-0 1.0-9 5K-Yds 0.0-0	0 0 0 0 0 0 0 0 0 0 0 0 0 0 0 0 0 0 0	0-0 0-0 0-0 0-0 0-0 0-0 0-0 0-0	0-0 0-0 0-0 0-0 0-0 0-0 0-0 0-0 0-0 0-0
09-02-23 09-09-23 10-07-23 10-21-23 11-04-23 Sam Kee 2021 09-18-21 09-25-21 10-02-21 10-16-21 10-23-21 10-23-21 10-30-21 11-13-21 2022 09-03-22 09-03-22 09-03-22 09-10-22 09-17-22 09-24-22 10-01-22 10-08-22	at Kansas State Lindenwood at Central Arkansas at Tennessee Tech Robert Morris <i>Total</i> Opponent at Missouri Tennessee State at Tennessee State at UT Martin Eastern Illinois at Murray State <i>Total</i> <u>Opponent</u> at Iowa State at Southern Illinois Nicholls Central Arkansas at Lindenwood Tennessee Tech	3 1 2 9 <u>Solo</u> 1 0 0 0 1 3 <u>Solo</u> 1 2 1 0 1 2 1 0 1 3 <u>Solo</u> 1 0 0 0 0 1 1 3 <u>Solo</u> 1 0 0 0 0 0 1 0 0 0 0 0 0 0 0 0 0 0 0 0	0 0 1 0 1 1 1 2 1 8 Ast 0 0 2 1 1 2	3 1 3 2 10 Total 1 1 1 2 3 2 11 Total 1 2 3 1 2 3 1 2 3 1 2 3 1 2 1 1 1 1 2 3 2 1 1 1 1 2 1 1 1 1 1 1 1 1 1 1 1 1 1	0.0-0 0.0-0 0.0-0 0.0-0 0.0-0 0.5-4 0.0-0 0.5-4 0.0-0 0.5-1 1.5-9 0.0-0 2.5-14 <u>TFL-Yds</u> 0.0-0 1.0-2 0.5-6 0.0-0 0.5-3 0.0-0	0.0-0 0.0-0 0.0-0 0.0-0 0.0-0 0.0-0 0.0-0 0.0-0 0.0-0 1.0-9 0.0-0 1.0-9 <u>SK-Yds</u> 0.0-0 1.0-9 <u>SK-9</u> 0.0-0 0.5-6 0.0-0 0.5-3 0.0-0	0 0 0 0 0 0 0 0 0 0 0 0 0 0 0 0 0 0 0	0-0 0-0 0-0 0-0 0-0 0-0 0-0 0-0	0-0 0-0 0-0 0-0 0-0 0-0 0-0 0-0
09-02-23 09-09-23 10-07-23 10-21-23 11-04-23 Sam Kee 2021 09-18-21 09-25-21 10-02-21 10-02-21 10-30-21 11-13-21 2022 09-03-22 09-03-22 09-10-22 09-17-22 09-24-22 10-01-22	at Kansas State Lindenwood at Central Arkansas at Tennessee Tech Robert Morris <i>Total</i> Opponent at Missouri Tennessee State at Tennessee State at Tennessee State at UT Martin Eastern Illinois at Murray State <i>Total</i> Opponent at Iowa State at Southern Illinois Nicholls Central Arkansas at Lindenwood	3 1 2 9 <u>Solo</u> 1 0 0 0 0 1 1 3 <u>Solo</u> 1 2 1 0 1 2 1 0 0 0 0 0 0 0 0 0 0 0 0 0	0 0 1 0 1 1 1 1 2 2 1 8 4 5 0 0 2 1 1	3 1 3 2 10 Total 1 1 1 2 3 2 11 Total 1 2 3 1 2 3 1 2	0.0-0 0.0-0 0.0-0 0.0-0 0.5-4 0.0-0 0.5-4 1.5-9 0.0-0 2.5-14 TFL-Yds 0.0-0 2.5-14 TFL-Yds 0.0-0 2.5-6 0.0-0 1.0-2 0.5-6 0.0-0 0.5-3	0.0-0 0.0-0 0.0-0 0.0-0 0.0-0 0.0-0 0.0-0 0.0-0 1.0-9 0.0-0 1.0-9 0.0-0 1.0-9 0.5-6 0.0-0 0.5-6 0.0-0 0.5-3 0.0-0 0.5-3 0.0-0	0 0 0 0 0 0 0 0 0 0 0 0 0 0 0 0 0 0 0	0-0 0-0 0-0 0-0 0-0 0-0 0-0 0-0	0-0 0-0 0-0 0-0 0-0 0-0 0-0 0-0
09-02-23 09-09-23 10-07-23 10-21-23 11-04-23 Sam Kee 2021 09-18-21 09-25-21 10-02-21 10-22-21 10-30-21 11-13-21 2022 09-03-22 09-10-22 09-10-22 09-10-22 09-10-22 10-01-22 10-01-22 10-08-22 11-05-22	at Kansas State Lindenwood at Central Arkansas at Tennessee Tech Robert Morris <i>Total</i> Opponent at Missouri Tennessee State at Tennessee State at Tennessee State at UT Martin Eastern Illinois at Murray State <i>Total</i> Opponent at lowa State at Southern Illinois Nicholls Central Arkansas at Lindenwood Tennessee Tech Eastern Kentucky at Tennessee State	3 1 2 9 <u>Solo</u> 1 0 0 0 0 1 1 3 <u>Solo</u> 1 2 1 0 1 2 1 0 0 0 0 0 0 0 0 0 0 0 0 0	0 0 1 0 1 1 1 2 2 1 8 Ast 0 0 2 1 1 2 4	3 1 3 2 10 Total 1 1 1 2 3 2 11 Total 1 2 3 1 2 3 1 2 4	0.0-0 0.0-0 0.0-0 0.0-0 0.0-0 0.5-4 0.0-0 0.5-4 0.0-0 0.5-1 1.5-9 0.0-0 2.5-14 1.5-9 0.0-0 2.5-14 1.5-9 0.0-0 2.5-13 0.0-0 1.0-2 0.5-3 0.0-0 0.5-3 0.0-0 0.5-3 0.0-0 0.5-3 0.0-0 0.5-3 0.0-0 0.5-3 0.0-0 0.5-3 0.0-0 0.5-3 0.0-0 0.5-3 0.0-0 0.5-3 0.0-0 0.5-3 0.0-0 0.5-3 0.0-0 0.5-3 0.0-0 0.5-4 0.0-0 0.5-4 0.5-4 0.5-4 0.5-4 0.5-4 0.5-4 0.5-4 0.5-4 0.5-4 0.5-4 0.5-4 0.5-4 0.5-4 0.5-4 0.5-5 0.5-4 0.5-5 0.5	0.0-0 0.0-0 0.0-0 0.0-0 0.0-0 0.0-0 0.0-0 0.0-0 0.0-0 1.0-9 0.0-0 1.0-9 0.0-0 1.0-9 0.0-0 0.5-6 0.0-0 0.5-3 0.0-0 0.5-3 0.0-0 0.5-3 0.0-0 0.5-3	0 0 0 0 0 0 0 0 0 0 0 0 0 0 0 0 0 0 0	0-0 0-0 0-0 0-0 0-0 0-0 0-0 0-0	0-0 0-0 0-0 0-0 0-0 0-0 0-0 0-0
09-02-23 09-09-23 10-07-23 10-21-23 11-04-23 Sam Kee 2021 09-18-21 09-25-21 10-02-21 10-16-21 10-23-21 10-30-21 11-13-21 2022 09-03-22 09-10-22 09-10-22 09-10-22 09-17-22 09-24-22 10-01-22 10-08-22 10-29-22	at Kansas State Lindenwood at Central Arkansas at Tennessee Tech Robert Morris <i>Total</i> Opponent at Missouri Tennessee State at Tennessee State at Tennessee State at UT Martin Eastern Illinois at Murray State <i>Total</i> Opponent at lowa State at Southern Illinois Nicholls Central Arkansas at Lindenwood Tennessee Tech Eastern Kentucky	3 1 2 2 9 <u>Solo</u> 1 0 0 0 1 3 <u>Solo</u> 1 2 1 0 1 0 1 2 1 0 1 0 0 1 1 3 <u>Solo</u> 1 0 0 0 1 1 3 <u>Solo</u> 1 0 0 1 1 0 0 1 1 0 0 1 1 0 0 1 1 0 0 1 1 0 0 1 1 0 0 1 1 0 0 1 1 1 1 1 1 1 1 1 1 1 1 1	0 0 1 0 1 0 1 1 1 2 2 1 8 Ast 0 0 2 1 1 2 4 0	3 1 1 3 2 10 Total 1 1 1 1 2 3 2 11 Total 1 2 3 1 2 4 1	0.0-0 0.0-0 0.0-0 0.0-0 0.0-0 0.5-4 0.0-0 0.5-1 1.5-9 0.0-0 2.5-14 1.5-9 0.0-0 2.5-14 1.5-9 0.0-0 2.5-16 0.0-0 1.0-2 0.5-3 0.0-0 0.5-3 0.0-0 0.5-3 0.0-0 0.5-3	0.0-0 0.0-0 0.0-0 0.0-0 0.0-0 0.0-0 0.0-0 0.0-0 1.0-9 0.0-0 1.0-9 0.0-0 1.0-9 0.5-6 0.0-0 0.5-6 0.0-0 0.5-3 0.0-0 0.5-3 0.0-0	0 0 0 0 0 0 0 0 0 0 0 0 0 0 0 0 0 0 0	0-0 0-0 0-0 0-0 0-0 0-0 0-0 0-0	0-0 0-0 0-0 0-0 0-0 0-0 0-0 0-0
09-02-23 09-09-23 10-07-23 10-21-23 11-04-23 Sam Kee 2021 09-18-21 09-25-21 10-02-21 10-22-21 10-23-21 10-30-21 11-13-21 2022 09-03-22 09-03-22 09-03-22 09-10-22 09-17-22 09-24-22 10-01-22 10-08-22 10-08-22 11-05-22 11-12-22	at Kansas State Lindenwood at Central Arkansas at Tennessee Tech Robert Morris <i>Total</i> Opponent at Missouri Tennessee State at Tennessee State at Tennessee State at UT Martin Eastern Illinois at Murray State <i>Total</i> Opponent at lowa State at Southern Illinois Nicholls Central Arkansas at Lindenwood Tennessee Tech Eastern Kentucky at Tennessee State at Eastern Illinois	3 1 2 2 9 <u>Solo</u> 1 0 0 0 1 3 <u>Solo</u> 1 2 1 0 1 0 1 3 <u>Solo</u> 1 3 <u>Solo</u> 1 3 <u>Solo</u> 1 3 <u>Solo</u> 1 3 <u>Solo</u> 1 3 <u>Solo</u> 1 3 <u>Solo</u> 1 3 <u>Solo</u> 1 3 <u>Solo</u> 1 3 <u>Solo</u> 1 3 <u>Solo</u> 1 3 <u>Solo</u> 1 3 <u>Solo</u> 1 3 <u>Solo</u> 1 3 <u>Solo</u> 1 3 <u>Solo</u> 1 3 <u>Solo</u> 1 3 <u>Solo</u> 1 3 <u>Solo</u> 1 3 <u>Solo</u> 1 3 <u>Solo</u> 1 3 <u>Solo</u> 1 3 <u>Solo</u> 1 3 <u>Solo</u> 1 3 <u>Solo</u> 1 3 <u>Solo</u> 1 3 <u>Solo</u> 1 3 <u>Solo</u> 1 3 <u>Solo</u> 1 3 <u>Solo</u> 1 3 <u>Solo</u> 1 3 <u>Solo</u> 1 3 <u>Solo</u> 1 3 <u>Solo</u> 1 3 <u>Solo</u> 1 3 <u>Solo</u> 1 3 <u>Solo</u> 1 3 <u>Solo</u> 1 3 <u>Solo</u> 1 3 <u>Solo</u> 1 3 <u>Solo</u> 1 3 <u>Solo</u> 1 3 <u>Solo</u> 1 3 <u>Solo</u> 1 3 <u>Solo</u> 1 3 <u>Solo</u> 1 3 <u>Solo</u> 1 3 <u>Solo</u> 1 3 <u>Solo</u> 1 3 <u>Solo</u> 1 3 <u>Solo</u> 1 3 <u>Solo</u> 1 3 <u>Solo</u> 1 <u>Solo</u> 1 <u>Solo</u> 1 <u>Solo</u> 1 <u>Solo</u> 1 <u>Solo</u> 1 <u>Solo</u> 1 <u>Solo</u> 1 <u>Solo</u> 1 <u>Solo</u> 1 <u>Solo</u> 1 <u>Solo</u> 1 <u>Solo</u> 1 <u>Solo</u> 1 <u>Solo</u> 1 <u>Solo</u> 1 <u>Solo</u> 1 <u>Solo</u> 1 <u>Solo</u> 1 <u>Solo</u> 1 <u>Solo</u> 1 <u>Solo</u> 1 <u>Solo</u> 1 <u>Solo</u> 1 <u>Solo</u> 1 <u>Solo</u> 1 <u>Solo</u> 1 <u>Solo</u> 1 <u>Solo</u> 1 <u>Solo</u> 1 <u>Solo</u> <u>Solo</u> <u>Solo</u> <u>Solo</u> <u>Solo</u> <u>Solo</u> <u>Solo</u> <u>Solo</u> <u>Solo</u> <u>Solo</u> <u>Solo</u> <u>Solo</u> <u>Solo</u> <u>Solo</u> <u>Solo</u> <u>Solo</u> <u>Solo</u> <u>Solo</u> <u>Solo</u> <u>Solo</u> <u>Solo</u> <u>Solo</u> <u>Solo</u> <u>Solo</u> <u>Solo</u> <u>Solo</u> <u>Solo</u> <u>Solo</u> <u>Solo</u> <u>Solo</u> <u>Solo</u> <u>Solo</u> <u>Solo</u> <u>Solo</u> <u>Solo</u> <u>Solo</u> <u>Solo</u> <u>Solo</u> <u>Solo</u> <u>Solo</u> <u>Solo</u> <u>Solo</u> <u>Solo</u> <u>Solo</u> <u>Solo</u> <u>Solo</u> <u>Solo</u> <u>Solo</u> <u>Solo</u> <u>Solo</u> <u>Solo</u> <u>Solo</u> <u>Solo</u> <u>Solo</u> <u>Solo</u> <u>Solo</u> <u>Solo</u> <u>Solo</u> <u>Solo</u> <u>Solo</u> <u>Solo</u> <u>Solo</u> <u>Solo</u> <u>Solo</u> <u>Solo</u> <u>Solo</u> <u>Solo</u> <u>Solo</u> <u>Solo</u> <u>Solo</u> <u>Solo</u> <u>Solo</u> <u>Solo</u> <u>Solo</u> <u>Solo</u> <u>Solo</u> <u>Solo</u> <u>Solo</u> <u>Solo</u> <u>Solo</u> <u>Solo</u> <u>Solo</u> <u>Solo</u> <u>Solo</u> <u>Solo</u> <u>Solo</u> <u>Solo</u> <u>Solo</u> <u>Solo</u> <u>Solo</u> <u>Solo</u> <u>Solo</u> <u>Solo</u> <u>Solo</u> <u>Solo</u> <u>Solo</u> <u>Solo</u> <u>Solo</u> <u>Solo</u> <u>Solo</u> <u>Solo</u> <u>Solo</u> <u>Solo</u> <u>Solo</u> <u>Solo</u> <u>Solo</u> <u>Solo</u> <u>Solo</u> <u>Solo</u> <u>Solo</u> <u>Solo</u> <u>Solo</u> <u>Solo</u> <u>Solo</u> <u>So</u>	0 0 1 0 1 0 1 1 1 2 1 8 <u>Ast</u> 0 2 1 1 2 4 0 0 2 1 1 2 1 8 <u>Ast</u> 0 1 1 1 2 1 8 <u>Ast</u> 0 1 1 1 1 2 1 1 1 1 1 1 1 1 1 1 1 1 1	3 1 3 2 10 Total 1 1 1 1 2 3 2 11 Total 1 2 3 1 2 4 1 3 2 11 1 2 3 2 10 1 1 1 1 1 2 3 2 10 1 1 1 1 1 1 2 3 2 10 1 1 1 1 1 2 3 2 10 1 1 1 1 1 2 3 2 10 1 1 1 1 1 2 3 2 11 1 1 2 3 2 11 1 1 2 3 2 11 1 1 2 3 2 11 1 1 2 3 2 11 1 1 2 3 1 2 1 1 1 1 2 3 1 2 1 1 1 1 2 3 1 2 1 1 1 1 2 3 1 2 1 1 1 1 2 3 1 2 1 1 1 2 3 1 2 1 1 2 3 1 2 2 1 1 2 3 1 2 2 1 1 2 3 1 2 2 1 1 2 3 1 2 2 1 3 2 2 1 3 2 2 4 1 3 2 2 1 2 2 4 1 3 2 2 2 4 1 2 2 3 1 2 2 4 1 3 3 3 1 2 2 3 1 2 2 4 1 3 3 1 2 2 4 1 3 3 1 2 2 4 1 3 3 1 2 2 4 1 3 3 1 2 2 4 1 3 3 1 3 2 2 4 1 3 3 3 1 2 2 2 4 1 3 3 1 2 2 2 4 1 3 3 3 3 1 2 2 1 3 1 1 1 1 1 1 1 1 1 1 1 1 1	0.0-0 0.0-0 0.0-0 0.0-0 0.0-0 0.5-4 0.0-0 0.5-1 1.5-9 0.0-0 2.5-14 1.5-9 0.0-0 2.5-14 1.5-9 0.0-0 2.5-13 0.0-0 1.0-2 0.5-3 0.0-0 0.5-3 0.0-0 0.5-3 0.0-0 0.5-3 0.0-0 0.5-3 0.0-0 0.5-3 0.0-0 0.5-3 0.0-0 0.5-3 0.0-0 0.5-3 0.0-0 0.5-3 0.0-0 0.5-3 0.0-0 0.5-3 0.0-0 0.5-3 0.0-0 0.5-3 0.0-0 0.5-3 0.0-0 0.5-3 0.0-0 0.5-4 0.5-4 0.5-4 0.5-4 0.5-4 0.5-4 0.5-4 0.5-4 0.5-4 0.5-4 0.5-5 0.5-4 0.5-5 0.5	0.0-0 0.0-0 0.0-0 0.0-0 0.0-0 0.0-0 0.0-0 0.0-0 0.0-0 1.0-9 0.0-0 1.0-9 0.0-0 1.0-9 0.0-0 1.0-9 0.0-0 0.5-6 0.0-0 0.5-3 0.0-0 0.5-3 0.0-0 0.5-3 0.0-0 0.5-3	0 0 0 0 0 0 0 0 0 0 0 0 0 0 0 0 0 0 0	0-0 0-0 0-0 0-0 0-0 0-0 0-0 0-0	0-0 0-0 0-0 0-0 0-0 0-0 0-0 0-0
09-02-23 09-09-23 10-07-23 10-21-23 11-04-23 Sam Kee 2021 09-18-21 09-25-21 10-02-21 10-23-21 10-30-21 10-30-21 10-30-21 11-13-21 2022 09-03-22 09-03-22 09-03-22 09-01-22 10-01-22 10-01-22 10-01-22 10-05-22 11-12-22 11-19-22	at Kansas State Lindenwood at Central Arkansas at Tennessee Tech Robert Morris <i>Total</i> Opponent at Missouri Tennessee State at Tennessee State at Tennessee Tech Murray State at UT Martin Eastern Illinois at Murray State <i>Total</i> Opponent at Iowa State at Southern Illinois Nicholls Central Arkansas at Lindenwood Tennessee Tech Eastern Kentucky at Tennessee State at Eastern Illinois Murray State	3 1 2 2 9 <u>Solo</u> 1 0 0 0 1 3 <u>Solo</u> 1 2 1 0 1 0 1 0 1 3 <u>Solo</u> 1 3 <u>Solo</u> 1 3 <u>Solo</u> 1 3 <u>Solo</u> 1 3 <u>Solo</u> 1 3 <u>Solo</u> 1 3 <u>Solo</u> 1 3 <u>Solo</u> 1 3 <u>Solo</u> 1 3 <u>Solo</u> 1 3 <u>Solo</u> 1 3 <u>Solo</u> 1 3 <u>Solo</u> 1 3 <u>Solo</u> 1 3 <u>Solo</u> 1 3 <u>Solo</u> 1 3 <u>Solo</u> 1 3 <u>Solo</u> 1 3 <u>Solo</u> 1 3 <u>Solo</u> 1 3 <u>Solo</u> 1 3 <u>Solo</u> 1 3 <u>Solo</u> 1 3 <u>Solo</u> 1 3 <u>Solo</u> 1 3 <u>Solo</u> 1 3 <u>Solo</u> 1 3 <u>Solo</u> 1 3 <u>Solo</u> 1 3 <u>Solo</u> 1 3 2 1 3 <u>Solo</u> 2 1 3 2 1 3 2 2 1 3 2 1 3 2 2 1 3 2 1 3 2 1 3 2 1 3 2 1 3 2 1 3 2 1 3 2 1 3 2 2 1 3 2 2 1 1 3 2 2 1 3 2 2 1 3 2 2 1 3 2 2 2 2 2 2 2 2 2 2 2 2 2	0 0 1 0 1 1 1 2 1 8 Ast 0 0 2 1 1 2 4 0 2 1 2 4 0 2 1 2 4 0 2 1 2 2 1 2 2 1 2 2 1 2 2 1 2 2 1 2 2 1 2 2 1 2 2 1 2 2 1 2 2 1 2 2 1 2 2 1 2 2 2 1 2 2 2 1 2 2 2 2 2 2 2 2 2 2 2 2 2	3 1 3 2 10 Total 1 1 1 1 2 3 2 11 2 3 1 2 4 1 3 4	0.0-0 0.0-0 0.0-0 0.0-0 0.5-4 0.0-0 0.5-4 0.0-0 0.5-1 1.5-9 0.0-0 2.5-14 <u>IFL-Yds</u> 0.0-0 1.0-2 0.5-6 0.0-0 0.5-3 0.0-0 0.5-3 0.0-0 0.5-3 0.0-0 0.5-3 0.0-0 0.5-3 0.0-0 0.5-3	0.0-0 0.0-0 0.0-0 0.0-0 0.0-0 0.0-0 0.0-0 0.0-0 0.0-0 1.0-9 0.0-0 1.0-9 0.0-0 1.0-9 0.0-0 1.0-9 0.0-0 0.5-3 0.0-0 0.5-3 0.0-0 0.0-0 0.5-3	0 0 0 0 0 0 0 0 0 0 0 0 0 0 0 0 0 0 0	0-0 0-0 0-0 0-0 0-0 0-0 0-0 0-0	0-0 0-0 0-0 0-0 0-0 0-0 0-0 0-0

2023	Opponent	<u>Solo</u>	<u>Ast</u>	<u>Total</u>	TFL-Yds	<u>SK-Yds</u>	<u>FE</u>	FR-Yds	Int-Yds
09-23-23	at Eastern Kentuck	y 1	0	1	0.0-0	0.0-0	0	0-0	0-0
10-07-23	at Central Arkansas	5 1	1	2	0.5-3	0.0-0	0	0-0	0-0
10-14-23	Eastern Illinois	1	0	1	0.0-0	0.0-0	0	0-0	0-0
10 11 20	Total	3	1	4	0.5-3	0.0-0	0	0-0	0-0
		0			0.0 0	0.0 0	Ū		
Ty Leon	ard								
2020	<u>Opponent</u>	Solo	Act	<u>Total</u>	TFL-Yds	SK-Yds	FF	FR-Yds	Int-Yds
03-28-21	Tennessee Tech	0	<u>1</u>	10101	0.0-0	0.0-0	0	0-0	0-0
04-22-32	at Tennessee State	2	0	2	0.0-0	0.0-0	0	0-0	0-0
0001	, ota,	2	1	3	0.0-0	0.0-0	0	0-0	0-0
<u>2021</u>	<u>Opponent</u>	<u>Solo</u>		<u>Total</u>	TFL-Yds	<u>SK-Yds</u>	<u>FF</u>	FR-Yds	Int-Yds
09-02-21	Southern Illinois	3	2	5	0.0-0	0.0-0	0	0-0	0-0
09-18-21	at Missouri	5	0	5	0.0-0	0.0-0	0	0-0	0-0
09-25-21	Tennessee State	1	0	1	0.0-0	0.0-0	0	0-0	1-4
10-02-21	at Tennessee Tech	1	1	2	0.0-0	0.0-0	0	0-0	0-0
10-09-21	at Austin Peay	9	0	9	0.0-0	0.0-0	0	0-0	1-27
10-16-21	Murray State	2	2	4	0.5-2	0.0-0	0	0-0	0-0
10-23-21	at UT Martin	4	1	5	0.0-0	0.0-0	0	0-0	0-0
10-30-21	Eastern Illinois	2	2	4	0.0-0	0.0-0	0	0-0	0-0
11-13-21	at Murray State	2	1	3	0.0-0	0.0-0	0	0-0	0-0
11-20-21	UT Martin	0	1	1	0.0-0	0.0-0	0	0-0	0-0
	Total	29	10	39	0.5-2	0.0-0	0	0-0	2-31
2022	<u>Opponent</u>	<u>Solo</u>	<u>Ast</u>	<u>Total</u>	TFL-Yds	<u>SK-Yds</u>	FE	FR-Yds	Int-Yds
09-03-22	at Iowa State	1	3	4	0.5-1	0.0-0	0	0-0	0-0
09-10-22	at Southern Illinois	4	1	5	0.5-1	0.0-0	0	0-0	0-0
09-17-22	Nicholls	2	0	2	0.0-0	0.0-0	0	0-0	0-0
09-24-22	Central Arkansas	5	3	8	0.5-1	0.0-0	0	0-0	0-0
10-01-22	at Lindenwood	4	4	8	0.0-0	0.0-0	0	0-0	0-0
10-08-22	Tennessee Tech	3	3	6	0.0-0	0.0-0	0	0-0	0-0
10-22-22	at Northwestern St.		0	1	0.0-0	0.0-0	0	0-0	0-0
10-29-22	Eastern Kentucky	0	2	2	0.0-0	0.0-0	0	0-0	0-0
11-05-22	at Tennessee State	-	2	4	0.0-0	0.0-0	0	0-0	0-0
11-19-22		2	2	2	0.0-0	0.0-0	0	0-0	0-0
	Murray State	6	2	2			0		
11-26-22	at Montana <i>Total</i>	30	20	。 50	0.0-0 1.5-3	0.0-0	0	0-0 <i>0-0</i>	1-0 <i>1-0</i>
0000						0.0-0			
<u>2023</u>	<u>Opponent</u>	<u>Solo</u>	<u>Ast</u>	<u>Total</u>	TFL-Yds	<u>SK-Yds</u>	EE	FR-Yds	Int-Yds
09-02-23	at Kansas State	4	0	4	0.0-0	0.0-0	0	0-0	0-0
09-09-23	Lindenwood	2	2	4	0.0-0	0.0-0	0	0-0	0-0
09-16-23	Southern Illinois	5	4	9	0.0-0	0.0-0	0	1-4	0-0
09-23-23	at Eastern Kentuck	,	0	5	0.0-0	0.0-0	0	0-0	0-0
10-07-23	at Central Arkansas	5 4	0	4	0.0-0	0.0-0	0	0-0	0-0
10-14-23	Eastern Illinois	4	1	5	0.5-0	0.0-0	0	0-0	0-0
10-21-23	at Tennessee Tech	2	1	3	0.0-0	0.0-0	0	0-0	0-0
11-04-23	Robert Morris	4	1	5	0.0-0	0.0-0	0	0-0	0-0
	Total	30	9	39	0.5-0	0.0-0	0	1-4	0-0
Joedric	k Lewis								
2022	<u>Opponent</u>	<u>Solo</u>	<u>Ast</u>	<u>Total</u>	<u>TFL-Yds</u>	<u>SK-Yds</u>	<u>FE</u>	<u>FR-Yds</u>	<u>Int-Yds</u>
09-03-22	at Iowa State	4	0	4	0.0-0	0.0-0	0	0-0	1-27
09-10-22	at Southern illinois	6	0	6	0.0-0	0.0-0	0	0-0	0-0
09-17-22	Nicholls	2	2	4	0.0-0	0.0-0	0	0-0	0-0
10-08-22	Tennessee Tech	4	1	5	0.0-0	0.0-0	0	0-0	0-0
10-22-22	at Northwestern St.	0	3	3	0.0-0	0.0-0	0	0-0	0-0
10-29-22	Eastern Kentucky	1	2	3	0.0-0	0.0-0	0	0-0	0-0
11-05-22	at Tennessee State	3	1	4	0.0-0	0.0-0	0	0-0	0-0
11-19-22	Murray State	0	1	1	0.0-0	0.0-0	0	0-0	0-0
11-26-22	at Montana	1	0	1	0.0-0	0.0-0	0	0-0	0-0
	Total	21	10	31	0.0-0	0.0-0	0	0-0	1-27
2023	<u>Opponent</u>	Solo			TFL-Yds	<u>SK-Yds</u>	FF	FR-Yds	Int-Yds
09-02-23		6	1	7	10-9	0.0-0	0	0-0	()-()
09-02-23 09-09-23	at Kansas State	6 0	1 1	7 1	1.0-9 0.0-0	0.0-0 0.0-0	0	0-0 0-0	0-0 0-0
09-09-23	at Kansas State Lindenwood	0	1	1	0.0-0	0.0-0	0	0-0	0-0
	at Kansas State	0 2							

GAME-BY-GAME STATISTICS

10-07-23	at Central Arkansas	6 4	0	4	0.0-0	0.0-0	0	0-0	1-0
10-14-23	Eastern Illinois	1	0	1	0.0-0	0.0-0	0	0-0	0-0
10-21-23	at Tennessee Tech	1	0	1	0.0-0	0.0-0	0	0-0	1-0
10-28-23	at Nicholls	4	0	4	0.0-0	0.0-0	0	0-0	0-0
11-04-23	Robert Morris	1	2	3	0.0-0	0.0-0	0	0-0	0-0
	Total	21	6	27	1.0-9	0.0-0	0	0-0	2-0
	, ota,	2.	0			0.0 0		00	20
Steven	Lewis								
<u>2020</u>	<u>Opponent</u>	<u>Solo</u>	<u>Ast</u>	<u>Total</u>	TFL-Yds	<u>SK-Yds</u>	<u>FF</u>	FR-Yds	Int-Yds
02-28-21	at Eastern Illinois	3	2	5	0.0-0	0.0-0	0	0-0	0-0
03-07-21	Murray State	0	2	2	0.0-0	0.0-0	0	0-0	0-0
03-14-21	Austin Peay	0	3	3	0.0-0	0.0-0	0	0-0	0-0
03-21-21	at Jacksonville Stat	e 0	1	1	0.0-0	0.0-0	0	0-0	0-0
03-28-21	Tennessee Tech	1	2	3	1.0-1	0.0-0	0	0-0	0-0
04-03-21	at UT Martin	2	0	2	1.0-4	1.0-4	0	0-0	0-0
04-11-21	at Tennessee State	1	1	2	0.5-4	0.5-4	0	0-0	0-0
	Total	7	11	18	2.5-9	1.5-8	0	0-0	0-0
<u>2021</u>	<u>Opponent</u>	<u>Solo</u>	<u>Ast</u>	<u>Total</u>	TFL-Yds	<u>SK-Yds</u>	<u>FF</u>	FR-Yds	Int-Yds
09-02-21	Southern Illinois	0	2	2	0.0-0	0.0-0	0	0-0	0-0
09-11-21	at Sam Houston	1	2	3	0.0-0	0.0-0	0	0-0	0-0
09-25-21	Tennessee State	0	4	4	0.0-0	0.0-0	0	0-0	0-0
10-02-21	at Tennessee Tech	3	1	4	0.0-0	0.0-0	0	0-0	0-0
10-16-21	Murray State	1	3	4	0.0-0	0.0-0	0	0-0	0-0
10-23-21	at UT Martin	2	2	4	1.0-2	0.0-0	0	0-0	0-0
10-30-21	Eastern Illinois	0	1	1	0.0-0	0.0-0	0	0-0	0-0
11-13-21	at Murray State	1	4	5	0.5-0	0.0-0	0	0-0	0-0
11-20-21	UT Martin	0	1	1	0.0-0	0.0-0	0	0-0	0-0
0000	Total	8	20	28	1.5-2	0.0-0	0	0-0	0-0
<u>2022</u>	Opponent ot laws State	<u>Solo</u> 0	<u>Ast</u> 1	<u>10tai</u> 1	TFL-Yds	SK-Yds	<u>FE</u>	FR-Yds	Int-Yds
09-03-22 09-10-22		4	1	5	0.5-2 0.0-0	0.0-0 0.0-0	0 0	0-0 0-0	0-0 0-0
09-10-22	Nicholls	2	5	7	0.0-0 1.0-2	0.5-1	0	0-0	0-0
09-24-22		0	1	, 1	0.0-0	0.0-0	0	0-0	0-0
10-08-22		0	1	1	0.0-0	0.0-0	0	0-0	0-0
10-22-22	at Northwestern St.		2	2	0.0-0	0.0-0	0	0-0	0-0
10-29-22	Eastern Kentucky	0	4	4	0.0-0	0.0-0	0	0-0	0-0
11-05-22	at Tennessee State	0	5	5	0.0-0	0.0-0	0	0-0	0-0
11-12-22	at Eastern Illinois	2	0	2	1.0-3	0.0-0	0	0-0	0-0
11-19-22	Murray State	2	3	5	0.0-0	0.0-0	0	0-0	0-0
11-26-22	at Montana	0	1	1	0.0-0	0.0-0	0	0-0	0-0
	Total	10	24	34	2.5-7	0.5-1	0	0-0	0-0
<u>2023</u>	<u>Opponent</u>	<u>Solo</u>	<u>Ast</u>	<u>Total</u>	TFL-Yds	<u>SK-Yds</u>	<u>FF</u>	FR-Yds	Int-Yds
09-02-23	at Kansas State	2	0	2	0.0-0	0.0-0	0	0-0	0-0
09-09-23	Lindenwood	2	1	3	1.0-7	2.0-9	0	0-0	0-0
09-16-23	Southern Illinois	2	4	6	0.5-0	0.0-0	0	0-0	0-0
09-23-23		y 1	3	4	0.0-0	0.0-0	0	0-0	0-0
10-07-23			1	1	0.0-0	0.0-0	0	0-0	0-0
10-14-23	Eastern Illinois	1	1	2	0.0-0	0.0-0	0	0-0	0-0
10-21-23	at Tennessee Tech	1	0	1	0.0-0	0.0-0	0	0-0	0-0
10-28-23		1	1	2	0.0-0	0.0-0	0	0-0	1-36
11-04-23	Robert Morris	0	7	7	1.5-2	0.0-0	0	0-0	0-0
	Total	10	18	28	3.0-9	2.0-9	0	0-0	1-36
Lundor	Manuel								
2019	<u>Opponent</u>	Solo	Act	Total	TFL-Yds	<u>SK-Yds</u>	EE	FR-Yds	Int-Yds
<u>2019</u> 11-16-19	opponent at Eastern Illinois	2	<u>Ast</u> 0	<u>10tai</u> 2	<u>1 FL-Yas</u> 1.0-1	<u>5K-Yas</u> 1.0-1	0	<u>PR-Yas</u> 0-0	0-0
	Total	2	0	2	1.0-1	1.0-1	0	0-0	0-0
2020	<u>Opponent</u>				<u>TFL-Yds</u>	<u>SK-Yds</u>	EE	<u>FR-Yds</u>	Int-Yds
10-30-20		1	0	1	0.0-0	0.0-0	0	0-0	0-0
03-07-21		0	2	2	0.0-0	0.0-0	0	0-0	0-0
03-14-21	Austin Peay	0	4	4	0.0-0	0.0-0	0	0-0	0-0
03-21-21	at Jacksonville Stat		2	2	0.0-0	0.0-0	0	0-0	0-0
03-28-21	Tennessee Tech	0	1	1	0.0-0	0.0-0	0	0-0	0-0
04-03-21	at UT Martin	2	0	2	1.0-3	1.0-3	0	0-0	0-0

04-11-21	at Tennessee State	1	1	2	0.5-1	0.0-0	0	0-0	0-0
04 11 21	Total	4	10	14	1.5-4	1.0-3	0	0-0	0-0
2021	Opponent	<u>Solo</u>		<u>Total</u>	TFL-Yds	<u>SK-Yds</u>	FF	FR-Yds	Int-Yds
09-18-21	at Missouri	3	1	4	0.0-0	0.0-0	0	0-0	0-0
09-25-21	Tennessee State	1	2	3	1.5-6	0.5-5	0	0-0	0-0
10-02-21	at Tennessee Tech	0	3	3	0.0-0	0.0-0	0	0-0	0-0
10-09-21	at Austin Peay	2	0	2	2.0-10	1.0-8	0	0-0	0-0
10-16-21	Murray State	0	3	3	0.0-0	0.0-0	0	0-0	0-0
11-13-21	at Murray State	1	2	3	0.0-0	0.0-0	0	0-0	0-0
11-20-21	UT Martin	0	2	2	0.5-1	0.0-0	0	0-0	0-0
	Total	7	13	20	4.0-17	1.5-13	0	0-0	0-0
<u>2022</u>	<u>Opponent</u>	<u>Solo</u>	<u>Ast</u>	<u>Total</u>	TFL-Yds	<u>SK-Yds</u>	<u>FF</u>	FR-Yds	<u>Int-Yds</u>
09-17-22	Nicholls	0	3	3	0.0-0	0.0-0	0	0-0	0-0
10-01-22	at Lindenwood	0	1	1	0.0-0	0.0-0	0	0-0	0-0
10-08-22	Tennessee Tech	0	1	1	0.0-0	0.0-0	0	0-0	0-0
11-12-22	at Eastern Illinois	2	0	2	0.0-0	0.0-0	0	0-0	0-0
11-19-22	Murray State	0	3	3	0.0-0	0.0-0	0	0-0	0-0
11-26-22	at Montana	1	0	1	0.0-0	0.0-0	1	0-0	0-0
	Total	3	8	11	0.0-0	0.0-0	1	0-0	0-0
2023	<u>Opponent</u>	<u>Solo</u>	<u>Ast</u>		TFL-Yds	<u>SK-Yds</u>	<u>FF</u>	FR-Yds	Int-Yds
09-02-23	at Kansas State	1	0	1	0.0-0	0.0-0	0	0-0	0-0
10-21-23	at Tennessee Tech	0	1	1	0.5-0	0.0-0	0	0-0	0-0
11-04-23	Robert Morris	0	2	2	0.0-0	0.0-0	0	0-0	0-0
	Total	1	3	4	0.5-0	0.0-0	0	0-0	0-0
Mike Ma	tthews								
<u>2019</u>	<u>Opponent</u>	<u>Solo</u>	<u>Ast</u>	<u>Total</u>	TFL-Yds	<u>SK-Yds</u>	<u>FF</u>	FR-Yds	Int-Yds
09-07-19	at Montana State	2	0	2	0.0-0	0.0-0	0	0-0	0-0
09-14-19	at Missouri	1	0	1	0.0-0	0.0-0	0	0-0	0-0
09-21-19	West Virginia State	1	1	2	0.0-0	0.0-0	0	0-0	0-0
10-05-19	Tennessee Tech	1	0	1	0.0-0	0.0-0	0	0-0	0-0
10-12-19	at Austin Peay	1	0	1	0.0-0	0.0-0	0	0-0	0-0
10-19-19	at Jacksonville Stat		0	1	0.0-0	0.0-0	0	0-0	0-0
10-26-19	UT Martin	2	1	3	0.0-0	0.0-0	0	0-0	0-0
11-09-19	Eastern Kentucky	4	2	6	1.0-3	0.0-0	0	0-0	0-0
11-16-19	at Eastern Illinois	4	2	6	0.0-0	0.0-0	0	0-0	0-0
11-23-19	Murray State	0	1	1	0.0-0	0.0-0	0	0-0	0-0
0000	Total	17	7	24	1.0-3	0.0-0	0	0-0	0-0
<u>2020</u>	<u>Opponent</u>	Solo	<u>Ast</u>		TFL-Yds	SK-Yds	<u>FE</u>	FR-Yds	Int-Yds
10-30-20	at Southern Illinois	6	1	7	0.5-2	0.0-0	0	0-0	0-0
02-28-21 03-07-21	at Eastern Illinois	1 2	2 5	3 7	0.0-0 0.0-0	0.0-0 0.0-0	0 0	0-0 0-0	1-7 0-0
03-07-21	Murray State Austin Peav	2	2	2	0.0-0	0.0-0	0	1-0	0-0
03-14-21	at Jacksonville Stat		4	2	0.0-0 1.0-2	0.0-0	1	0-0	0-0
03-21-21	Tennessee Tech	3	3	6	0.0-0	0.0-0	0	0-0	0-0
04-03-21	at UT Martin	0	5	5	0.5-1	0.0-0	0	0-0	0-0
04-11-21	at Tennessee State		3	6	0.0-0	0.0-0	0	0-0	0-0
0	Total	20	25	45	2.0-5	0.0-0	1	1-0	1-7
2021	Opponent				TFL-Yds	<u>SK-Yds</u>	EE	FR-Yds	Int-Yds
09-02-21	Southern Illinois	2	3	5	0.5-3	0.0-0	0	0-0	1-10
09-11-21	at Sam Houston	1	0	1	0.0-0	0.0-0	0	0-0	0-0
09-18-21	at Missouri	1	2	3	0.0-0	0.0-0	0	0-0	0-0
09-25-21	Tennessee State	1	4	5	1.0-1	0.0-0	0	0-0	0-0
10-02-21	at Tennessee Tech	1	0	1	0.0-0	0.0-0	0	0-0	0-0
10-09-21	at Austin Peay	0	1	1	0.0-0	0.0-0	0	0-0	0-0
10-16-21	, Murray State	1	3	4	0.0-0	0.0-0	0	0-0	0-0
10-23-21	at UT Martin	1	2	3	0.0-0	0.0-0	0	0-0	0-0
10-30-21	Eastern Illinois	2	2	4	0.0-0	0.0-0	0	0-0	0-0
11-20-21	UT Martin	1	1	2	1.0-8	1.0-8	0	0-0	0-0
	Total	11	18	29	2.5-12	1.0-8	0	0-0	1-10
2022	<u>Opponent</u>	<u>Solo</u>	<u>Ast</u>	<u>Total</u>	<u>TFL-Yds</u>	<u>SK-Yds</u>	<u>FE</u>	<u>FR-Yds</u>	<u>Int-Yds</u>
09-03-22	at Iowa State	0	1	1	0.0-0	0.0-0	0	0-0	0-0
11-19-22	Murray State	0	1	1	0.0-0	0.0-0	0	0-0	0-0
	Total	0	2	2	0.0-0	0.0-0	0	0-0	0-0

GAME-BY-GAME STATISTICS

2023	Opponent	<u>Solo</u>	<u>Ast</u>	<u>Total</u>	<u>TFL-Yds</u>	<u>SK-Yds</u>	<u>FE</u>	FR-Yds	<u>Int-Yds</u>
09-09-23	Lindenwood	0	1	1	0.0-0	0.0-0	0	0-0	0-0
09-23-23	at Eastern Kentuck	y 1	1	2	0.0-0	0.0-0	0	0-0	0-0
10-07-23	at Central Arkansas	s 0	1	1	0.0-0	0.0-0	0	0-0	0-0
10-14-23	Eastern Illinois	0	1	1	0.0-0	0.0-0	0	0-0	0-0
10-28-23	at Nicholls	3	0	3	0.0-0	0.0-0	0	0-0	0-0
	Total	4	4	8	0.0-0	0.0-0	0	0-0	0-0
			·	0	0.0 0	0.0 0	Ũ	00	00
Jacob M	orrissey								
2020	Opponent	<u>Solo</u>	Ast	<u>Total</u>	TFL-Yds	<u>SK-Yds</u>	EE	FR-Yds	Int-Yds
10-30-20	at Southern Illinois	1	0	1	0.0-0	0.0-0	0	0-0	0-0
02-28-21	at Eastern Illinois	1	2	3	0.0-0	0.0-0	0	0-0	0-0
02-20-21	Austin Peav	0	1	1	0.0-0	0.0-0	0	0-0	0-0
03-14-21	,	-	4	7					0-0
03-21-21	at Jacksonville Stat			4	0.0-0	0.0-0 0.0-0	0	0-0	
	Tennessee Tech	1	3		0.0-0		0	0-0	0-0
04-03-21	at UT Martin	4	0	4	1.0-1	0.0-0	0	0-0	0-0
04-11-21	at Tennessee State		0	2	0.0-0	0.0-0	0	0-0	0-0
	Total	12	10	22	1.0-1	0.0-0	0	0-0	0-0
<u>2021</u>	<u>Opponent</u>	<u>Solo</u>	<u>Ast</u>	<u>Total</u>	TFL-Yds	<u>SK-Yds</u>	FE	FR-Yds	Int-Yds
09-02-21	Southern Illinois	5	3	8	1.0-5	0.0-0	0	0-0	0-0
09-11-21	at Sam Houston	4	2	6	2.0-22	2.0-22	0	0-0	0-0
09-18-21	at Missouri	2	1	3	0.0-0	0.0-0	0	0-0	0-0
09-25-21	Tennessee State	1	2	3	0.0-0	0.0-0	0	0-0	0-0
10-02-21	at Tennessee Tech	0	1	1	0.0-0	0.0-0	0	0-0	0-0
10-09-21	at Austin Peay	2	0	2	1.0-5	0.0-0	0	1-0	0-0
10-16-21	Murray State	1	2	3	0.0-0	0.0-0	0	0-0	0-0
10-23-21	at UT Martin	3	5	8	1.0-9	1.0-9	0	0-0	0-0
10-30-21	Eastern Illinois	2	4	6	0.5-2	0.0-0	0	0-0	0-0
11-13-21	at Murray State	5	2	7	0.0-0	0.0-0	0	0-0	0-0
11-20-21	UT Martin	2	0	2	0.0-0	0.0-0	0	0-0	0-0
	Total	27	22	49	5.5-43	3.0-31	0	1-0	0-0
2022	<u>Opponent</u>	<u>Solo</u>	<u>Ast</u>	<u>Total</u>	TFL-Yds	<u>SK-Yds</u>	<u>FF</u>	FR-Yds	Int-Yds
09-24-22	Central Arkansas	0	1	1	0.0-0	0.0-0	0	0-0	0-0
10-01-22	at Lindenwood	2	0	2	0.0-0	0.0-0	0	0-0	0-0
10-08-22	Tennessee Tech	1	1	2	0.0-0	0.0-0	0	0-0	0-0
10-22-22	at Northwestern St.	. 1	3	4	0,0-0	0.0-0	0	0-0	0-0
10-29-22	Eastern Kentucky	3	0	3	0.0-0	0.0-0	0	0-0	0-0
11-05-22	at Tennessee State	1	3	4	0.5-2	0.5-2	0	0-0	0-0
11-12-22	at Eastern Illinois	0	1	1	0.0-0	0.0-0	0	0-0	0-0
11-19-22	Murray State	4	4	8	1.0-3	0.0-0	0	0-0	0-0
	, Total	12	13	25	1.5-5	0.5-2	0	0-0	0-0
2023	Opponent	<u>Solo</u>	Ast	Total	TFL-Yds	<u>SK-Yds</u>	FE	FR-Yds	Int-Yds
09-02-23	at Kansas State	3	0	3	0.0-0	0.0-0	0	0-0	0-0
09-09-23	Lindenwood	1	3	4	0.0-0	0.0-0	0	0-0	0-0
09-16-23	Southern Illinois	3	1	4	0.0-0	0.0-0	0	0-0	0-0
10-14-23	Eastern Illinois	0	1	1	0.0-0	0.0-0	0	0-0	0-0
10-21-23	at Tennessee Tech	1	2	3	0.0-0	0.0-0	0	0-0	0-0
11-04-23	Robert Morris	0	3	3	0.5-1	0.0-0	0	0-0	0-0
	Total	8	10	18	0.5-1	0.0-0	0	0-0	0-0
Bryce No	orman								
2021	Opponent	<u>Solo</u>	<u>Ast</u>	<u>Total</u>	TFL-Yds	<u>SK-Yds</u>	<u>FE</u>	FR-Yds	Int-Yds
09-02-21	Southern Illinois	0	2	2	0.5-0	0.0-0	0	0-0	0-0
09-11-21	at Sam Houston	3	5	8	2.0-5	0.0-0	0	0-0	0-0
09-18-21	at Missouri	2	0	2	0.0-0	0.0-0	0	0-0	0-0
09-25-21	Tennessee State	4	2	6	1.0-1	0.0-0	1	0-0	0-0
10-02-21	at Tennessee Tech	6	1	7	2.0-9	1.0-8	1	0-0	0-0
10-09-21	at Austin Peay	6	0	6	1.0-4	0.0-0	1	0-0	0-0
10-16-21	Murray State	2	8	10	0.5-0	0.0-0	0	0-0	0-0
10-23-21	at UT Martin	4	10	14	0.0-0	0.0-0	0	0-0	0-0
10-30-21	Eastern Illinois	2	1	3	0.5-6	0.5-6	0	0-0	0-0
11-13-21	at Murray State	2	2	4	0.0-0	0.0-0	0	0-0	0-0
11-20-21	UT Martin	2	2	4	0.0-0	0.0-0	0	0-0	0-0
11 20-21	Total	32	3 34	4 66	0.0-0 7.5-25	0.0-0 1.5-14	3	0-0	0-0
		02	04	00	7.0-20	1.0 - 14	0	0-0	0-0

2022	<u>Opponent</u>	<u>Solo</u>	<u>Ast</u>	<u>Total</u>	<u>TFL-Yds</u>	<u>SK-Yds</u>	<u>FE</u>	FR-Yds	Int-Yds
09-03-22	at Iowa State	3	1	4	0.0-0	0.0-0	0	0-0	0-0
09-10-22	at Southern Illinois	3	0	3	0.0-0	0.0-0	0	0-0	0-0
09-17-22	Nicholls	5	12	17	0.0-0	0.0-0	0	0-0	0-0
09-24-22	Central Arkansas	3	5	8	0.5-2	0.5-2	0	1-3	0-0
10-01-22	at Lindenwood	5	3	8	1.0-6	1.0-6	0	0-0	1-11
10-08-22	Tennessee Tech	4	8	12	0.0-0	0.0-0	0	0-0	0-0
10-22-22	at Northwestern St.		2	5	0.0-0	0.0-0	0	0-0	0-0
10-29-22	Eastern Kentucky	8	8	16	0.0-0	0.0-0	0	0-0	0-0
11-05-22	at Tennessee State		8	12	0.5-4	0.0-0	0	0-0	0-0
11-12-22	at Eastern Illinois	8	3	11	1.0-9	1.0-9	0	0-0	0-0
11-19-22	Murray State	5	7	12	1.0-11	0.0-0	1	0-0	0-0
11-26-22	at Montana	6	5	11	1.5-4	0.0-0	0	0-0	0-0
	Total	57	62	119	5.5-36	2.5-17	1	1-3	1-11
<u>2023</u>	<u>Opponent</u>	<u>Solo</u>		<u>Total</u>	TFL-Yds	<u>SK-Yds</u>	<u>FF</u>	FR-Yds	Int-Yds
09-02-23	at Kansas State	1	1	2	0.0-0	0.0-0	0	0-0	0-0
09-16-23	Southern Illinois	4	8	12	0.5-0	0.5-0	0	0-0	0-0
09-23-23	at Eastern Kentuck	,	2	10	1.0-7	0.0-0	0	0-0	0-0
10-07-23	at Central Arkansas		2	5	0.0-0	0.0-0	0	0-0	0-0
10-14-23 10-21-23	Eastern Illinois at Tennessee Tech	4 7	7 2	11 9	0.0-0 1.5-2	0.0-0 0.0-0	0 0	0-0 0-0	0-0 0-0
10-21-23						0.0-0 1.0-7	0		
10-28-23	at Nicholls Robert Morris	6 7	6 5	12 12	1.5-8 3.5-18	3.0-17	1	0-0 1-46	0-0 0-0
11-04-23	Total	7 40	33	73	3.5-16 8.0-35	3.0-17 4.5-24	1	1-46 1-46	0-0
	Total	40	55	/5	0.0-00	4.0-24	'	1-40	0-0
Henry P	ickens III								
2022	<u>Opponent</u>	<u>Solo</u>	Ast	<u>Total</u>	TFL-Yds	<u>SK-Yds</u>	FF	FR-Yds	Int-Yds
09-10-22	at Southern Illinois	1	0	1	0.0-0	0.0-0	0	0-0	0-0
09-17-22	Nicholls	1	1	2	0.0-0	0.0-0	0	0-0	0-0
09-24-22	Central Arkansas	1	2	3	1.0-4	1.0-4	1	0-0	0-0
10-01-22	at Lindenwood	1	0	1	0.0-0	0.0-0	0	0-0	0-0
10-22-22	at Northwestern St.	. 1	0	1	0.0-0	0.0-0	0	0-0	0-0
	Total	5	3	8	1.0-4	1.0-4	1	0-0	0-0
2023	<u>Opponent</u>	<u>Solo</u>	<u>Ast</u>	<u>Total</u>	<u>TFL-Yds</u>	<u>SK-Yds</u>	EE	FR-Yds	Int-Yds
09-02-23	at Kansas State	1	0	1	0.0-0	0.0-0	0	0-0	0-0
09-09-23	Lindenwood	0	3	3	0.5-2	0.0-0	0	0-0	1-72
09-16-23	Southern Illinois	1	1	2	0.0-0	0.0-0	0	0-0	0-0
09-23-23	at Eastern Kentuck	y 4	0	4	0.0-0	0.0-0	0	0-0	0-0
10-07-23	at Central Arkansas	s 1	1	2	0.0-0	0.0-0	0	0-0	0-0
10-28-23	at Nicholls	5	0	5	0.0-0	0.0-0	0	0-0	0-0
11-04-23	Robert Morris	1	2	3	0.0-0	0.0-0	0	0-0	0-0
	Total	13	7	20	0.5-2	0.0-0	0	0-0	1-72
Khalani	Diddials								
<u>2023</u>		<u>Solo</u>	Act	<u>Total</u>	TFL-Yds	SK Vda	FE	FR-Yds	Int Vda
<u>2023</u> 09-02-23	<u>Opponent</u> at Kansas State	<u>3010</u> 1	0	101ai	0.0-0	<u>SK-Yds</u> 0.0-0	0	0-0	<u>Int-Yds</u> 0-0
	Lindenwood	1	0	1	0.0-0	0.0-0	0	0-0	0-0
09-16-23	Southern Illinois	1	1	2	0.0-0	0.0-0	0	0-0	0-0
09-23-23	at Eastern Kentuck		0	2	0.0-0	0.0-0	0	0-0	0-0
10-07-23	at Central Arkansas		0	5	0.0-0	0.0-0	0	0-0	0-0
10-14-23	Eastern Illinois	1	2	3	0.0-0	0.0-0	0	0-0	0-0
10-21-23	at Tennessee Tech	2	2	4	1.5-3	0.0-0	0	0-0	0-0
10-28-23	at Nicholls	4	0	4	0.0-0	0.0-0	0	0-0	0-0
11-04-23	Robert Morris	1	5	6	0.0-0	0.0-0	0	0-0	1-30
	Total	18	10	28	1.5-3	0.0-0	0	0-0	1-30
		-	-	-					
Antonio	Taylor								
<u>2021</u>	<u>Opponent</u>	<u>Solo</u>	<u>Ast</u>		<u>TFL-Yds</u>	<u>SK-Yds</u>	<u>FF</u>	FR-Yds	<u>Int-Yds</u>
09-02-21	Southern Illinois	2	0	2	0.0-0	0.0-0	0	0-0	0-0
09-11-21	at Sam Houston	1	1	2	0.0-0	0.0-0	0	0-0	0-0
09-18-21	at Missouri	1	0	1	0.0-0	0.0-0	0	0-0	0-0
10-09-21	at Austin Peay	2	1	3	0.0-0	0.0-0	0	0-0	0-0
10-16-21	Murray State	1	0	1	0.0-0	0.0-0	0	0-0	0-0

GAME-BY-GAME STATISTICS

10-23-21	at UT Martin	0	1	1	0.0-0	0.0-0	0	0-0	0-0
	Total	7	3	10	0.0-0	0.0-0	0	0-0	0-0
<u>2022</u>	<u>Opponent</u>	<u>Solo</u>	<u>Ast</u>	<u>Total</u>	TFL-Yds	<u>SK-Yds</u>	FF	FR-Yds	Int-Yds
10-22-22	at Northwestern St	. 2	2	4	0.0-0	0.0-0	0	0-0	0-0
	Total	2	2	4	0.0-0	0.0-0	0	0-0	0-0
<u>2023</u>	<u>Opponent</u>	<u>Solo</u>	<u>Ast</u>	<u>Total</u>	TFL-Yds	<u>SK-Yds</u>	<u>FF</u>	FR-Yds	Int-Yds
09-02-23	at Kansas State	0	0	0	0.0-0	0.0-0	0	0-0	1-20
09-09-23	Lindenwood	0	0	0	0.0-0	0.0-0	0	0-0	1-22
09-23-23	at Eastern Kentuck	,	1	1	0.0-0	0.0-0	0	0-0	0-0
10-21-23	at Tennessee Tech	2	0	2	0.0-0	0.0-0	0	0-0	0-0
	Total	2	1	3	0.0-0	0.0-0	0	0-0	2-42
Denvie T									
Dony'e T		Cala	Act	Total		SK-Yds	FF		Int Vda
<u>2021</u> 09-02-21	<u>Opponent</u> Southern Illinois	<u>Solo</u> 1	<u>ASL</u> 0	<u>10tai</u> 1	<u>TFL-Yds</u> 0.0-0	0.0-0	<u>FF</u> 0	<u>FR-Yds</u> 0-0	<u>Int-Yds</u> 0-0
09-02-21	at Sam Houston	3	1	4	0.0-0	0.0-0	0	0-0	0-0
09-18-21	at Missouri	1	0	1	0.0-0	0.0-0	0	0-0	0-0
09-25-21	Tennessee State	1	5	6	0.0-0	0.0-0	0	0-0	0-0
10-02-21	at Tennessee Tech	1	3	4	0.0-0	0.0-0	0	0-0	0-0
10-09-21	at Austin Peay	1	1	2	0.0-0	0.0-0	0	1-0	1-39
10-16-21	Murray State	4	5	9	0.0-0	0.0-0	0	0-0	0-0
10-23-21	at UT Martin	4	2	6	0.0-0	0.0-0	0	0-0	0-0
10-30-21	Eastern Illinois	3	2	5	0.0-0	0.0-0	0	0-0	0-0
11-13-21	at Murray State	1	2	3	0.0-0	0.0-0	0	0-0	0-0
11-20-21	UT Martin	2	3	5	0.0-0	0.0-0	0	0-0	0-0
	Total	22	24	46	0.0-0	0.0-0	0	1-0	1-39
<u>2022</u>	<u>Opponent</u>	<u>Solo</u>	<u>Ast</u>	<u>Total</u>	TFL-Yds	<u>SK-Yds</u>	<u>FF</u>	FR-Yds	Int-Yds
09-03-22	at Iowa State	4	1	5	0.0-0	0.0-0	0	0-0	0-0
09-10-22	at Southern Illinois	0	1	1	0.5-0	0.0-0	0	0-0	0-0
09-17-22	Nicholls	1	0	1	0.0-0	0.0-0	0	0-0	0-0
10-22-22	at Northwestern St	. 4	0	4	0,0-0	0.0-0	0	0-0	0-0
11-26-22	at Montana	1	0	1	0.0-0	0.0-0	0	0-0	0-0
	Total	10	2	12	0.5-0	0.0-0	0	0-0	0-0
<u>2023</u>	<u>Opponent</u>	<u>Solo</u>	<u>Ast</u>		<u>TFL-Yds</u>	<u>SK-Yds</u>	EE	<u>FR-Yds</u>	<u>Int-Yds</u>
09-02-23	at Kansas State	4	0	4	0.0-0	0.0-0	0	0-0	0-0
09-09-23	Lindenwood	0	1	1	0.0-0	0.0-0	0	0-0	0-0
09-16-23	Southern Illinois	1	0	1	0.0-0	0.0-0	0	0-0	0-0
09-23-23	at Eastern Kentuck	,	0	1	0.0-0	0.0-0	0	0-0	0-0
10-21-23	at Tennessee Tech Total	1 7	0 1	1 8	0.0-0 0.0-0	0.0-0 <i>0.0-0</i>	0 0	0-0 <i>0-0</i>	0-0 <i>0-0</i>
	TOLAT	/	1	0	0.0-0	0.0-0	0	0-0	0-0
Latrevio	n Thompson								
2022	Opponent	<u>Solo</u>	Ast	Total	TFL-Yds	<u>SK-Yds</u>	EE	FR-Yds	Int-Yds
09-24-22	Central Arkansas	0	1	1	0.0-0	0.0-0	0	0-0	0-0
10-01-22	at Lindenwood	3	2	5	0.5-1	0.5-1	0	0-0	0-0
10-08-22	Tennessee Tech	0	1	1	0.0-0	0.0-0	0	0-0	0-0
11-05-22	at Tennessee State	0	1	1	0.0-0	0.0-0	0	0-0	0-0
	Total	3	5	8	0.5-1	0.5-1	0	0-0	0-0
2023	<u>Opponent</u>	<u>Solo</u>	<u>Ast</u>	<u>Total</u>	<u>TFL-Yds</u>	<u>SK-Yds</u>	EE	<u>FR-Yds</u>	<u>Int-Yds</u>
10-28-23	at Nicholls	0	1	1	0.0-0	0.0-0	0	0-0	0-0
	Total	0	1	1	0.0-0	0.0-0	0	0-0	0-0
Jenson \		<u>.</u>				014141		55.44	
2021	<u>Opponent</u>				TFL-Yds	<u>SK-Yds</u>	<u>FF</u>	FR-Yds	Int-Yds
09-11-21	at Sam Houston <i>Total</i>	1 1	0 0	1 1	0.0-0	0.0-0	0 0	0-0	0-0
2022					0.0-0	0.0-0		0-0	0-0
<u>2022</u> 09-10-22	Opponent at Southern Illinois		<u>Ast</u> 0	<u>10tai</u> 1	TFL-Yds	SK-Yds	EE 0	FR-Yds	Int-Yds
09-10-22 10-01-22	at Southern Illinois at Lindenwood	1 1	0	1	0.0-0 0.0-0	0.0-0 0.0-0	0 0	0-0 0-0	0-0 0-0
10-01-22	Total	2	0	2	0.0-0	0.0-0	0	0-0	0-0
2023	<u>Opponent</u>	∠ <u>Solo</u>			TFL-Yds	<u>SK-Yds</u>	EE	FR-Yds	Int-Yds
<u>2023</u> 10-28-23	at Nicholls	0	2	<u>10tai</u> 2	0.0-0	0.0-0	0	0-0	<u>0-0</u>
0 20	Total	0	2	2	0.0-0	0.0-0	0	0-0	0-0
			-	-					

Jeremy	Walton								
2023	Opponent	<u>Solo</u>	Ast	Total	TFL-Yds	<u>SK-Yds</u>	EE	FR-Yds	Int-Yds
09-09-23	Lindenwood	0	2	2	0.0-0	0.0-0	0	0-0	0-0
09-23-23	at Eastern Kentuck	у О	2	2	0.0-0	0.0-0	0	0-0	0-0
10-07-23	at Central Arkansas	s 0	1	1	0.0-0	0.0-0	0	0-0	0-0
10-14-23	Eastern Illinois	1	0	1	1.0-2	1.0-2	0	0-0	0-0
10-21-23	at Tennessee Tech	0	1	1	0.0-0	0.0-0	0	0-0	0-0
	Total	1	6	7	1.0-2	1.0-2	0	0-0	0-0
Mali Wal	ton								
2021	Opponent	<u>Solo</u>	<u>Ast</u>	Total	TFL-Yds	<u>SK-Yds</u>	EE	FR-Yds	Int-Yds
09-18-21	at Missouri	1	0	1	0.0-0	0.0-0	0	0-0	0-0
09-25-21	Tennessee State	0	2	2	0.0-0	0.0-0	0	0-0	0-0
10-16-21	Murray State	0	1	1	0.0-0	0.0-0	0	0-0	0-0
10-23-21	at UT Martin	0	1	1	0.5-1	0.0-0	0	0-0	0-0
	Total	1	4	5	0.5-1	0.0-0	0	0-0	0-0
2022	<u>Opponent</u>	<u>Solo</u>	<u>Ast</u>	<u>Total</u>	<u>TFL-Yds</u>	<u>SK-Yds</u>	EE	FR-Yds	<u>Int-Yds</u>
09-03-22	at Iowa State	5	3	8	0.0-0	0.0-0	0	0-0	0-0
09-10-22	at Southern Illinois	1	0	1	0.0-0	0.0-0	0	0-0	0-0
09-17-22	Nicholls	0	2	2	0.0-0	0.0-0	0	0-0	0-0
10-01-22	at Lindenwood	2	2	4	1.0-2	0.0-0	0	0-0	0-0
10-08-22	Tennessee Tech	1	4	5	0.0-0	0.0-0	0	0-0	0-0
11-12-22	at Eastern Illinois	0	0	0	0.0-0	0.0-0	0	0-0	1-0
11-19-22	Murray State Total	0 9	1 12	1 21	0.0-0	0.0-0	0	0-0	0-0 1-0
2022					1.0-2	0.0-0	0	0-0	
<u>2023</u> 09-02-23	<u>Opponent</u> at Kansas State	Solo 1	<u>Ast</u> 1	<u>Total</u> 2	<u>TFL-Yds</u> 0.0-0	<u>SK-Yds</u> 0.0-0	EE 0	<u>FR-Yds</u> 0-0	<u>Int-Yds</u> 0-0
09-02-23	Lindenwood	2	4	6	0.0-0	0.0-0	0	0-0	1-0
09-16-23	Southern Illinois	2	0	2	0.0-0	0.0-0	0	0-0	0-0
09-23-23	at Eastern Kentuck	-	1	6	0.0-0	0.0-0	0	0-0	0-0
10-07-23	at Central Arkansas	,	0	4	0.0-0	0.0-0	0	0-0	0-0
10-21-23	at Tennessee Tech	0	2	2	0.0-0	0.0-0	0	0-0	0-0
10-28-23	at Nicholls	0	1	1	0.0-0	0.0-0	0	0-0	0-0
11-04-23	Robert Morris	3	0	3	0.0-0	0.0-0	0	0-0	0-0
	Total	17	9	26	0.0-0	0.0-0	0	0-0	1-0
Caleb W	ebb								
2022	Opponent	<u>Solo</u>	Ast	<u>Total</u>	TFL-Yds	<u>SK-Yds</u>	EE	FR-Yds	Int-Yds
11-05-22	at Tennessee State	0	1	1	0.0-0	0.0-0	0	0-0	0-0
	Total	0	1	1	0.0-0	0.0-0	0	0-0	0-0
2023	<u>Opponent</u>	<u>Solo</u>	<u>Ast</u>	<u>Total</u>	TFL-Yds	<u>SK-Yds</u>	EE	FR-Yds	Int-Yds
09-09-23	Lindenwood	0	2	2	0.0-0	0.0-0	0	0-0	0-0
	Total	0	2	2	0.0-0	0.0-0	0	0-0	0-0
Collin W	illiams								
<u>2023</u>	<u>Opponent</u>	<u>Solo</u>	<u>Ast</u>	<u>Total</u>	TFL-Yds	<u>SK-Yds</u>	<u>FF</u>	FR-Yds	Int-Yds
11-04-23	Robert Morris	1	0	1	0.0-0	0.0-0	0	0-0	0-0
	Total	1	0	1	0.0-0	0.0-0	0	0-0	0-0
JaQori V	Villiams								
<u>2022</u>	<u>Opponent</u>	<u>Solo</u>	<u>Ast</u>	<u>Total</u>	TFL-Yds	<u>SK-Yds</u>	<u>FF</u>	FR-Yds	<u>Int-Yds</u>
09-03-22	at Iowa State	0	2	2	0.0-0	0.0-0	0	0-0	0-0
09-10-22	at Southern Illinois	1	0	1	0.0-0	0.0-0	0	0-0	0-0
09-24-22	Central Arkansas	0	1	1	0.0-0	0.0-0	0	0-0	0-0
10-01-22	at Lindenwood	0	1	1	0.0-0	0.0-0	0	0-0	0-0
10-08-22	Tennessee Tech	0	1	1	0.0-0	0.0-0	0	0-0	0-0
11-05-22	at Tennessee State		2	3	0.0-0	0.0-0	0	0-0	0-0
11-12-22	at Eastern Illinois	0	1	1	0.0-0	0.0-0	0	0-0	0-0
11-19-22	Murray State	0	1	1	0.0-0	0.0-0	0	0-0	0-0
2022	Total	2	9 Act	11 Tatal	0.0-0	0.0-0	0	0-0	0-0
<u>2023</u>	Opponent	Solo	<u>Ast</u> 1		TFL-Yds	SK-Yds	<u>FF</u>	FR-Yds	Int-Yds
10-21-23 11-04-23	at Tennessee Tech Robert Morris	0 0	1	1 1	0.0-0 0.0-0	0.0-0 0.0-0	0 0	0-0 0-0	0-0 0-0
11-04-23	Total	0	2	2	0.0-0	0.0-0	0	0-0	0-0
		0	~	~	0.0 0	0.0 0	0	00	00

GAME-BY-GAME STATISTICS

Game-by-Game Kicking/Punting/Returns (Games with Statistics Listed Only)

Q'Nairie	s Anderson								
2020	<u>Opponent</u>	KR	<u>Yds</u>	TD	Long	PR	Yds	TD	Long
04-03-21	at UT Martin	1	19	0	19	0	0	0	0
	Total	1	19	0	19	0	0	0	0
<u>2021</u>	<u>Opponent</u>	<u>KR</u>	<u>Yds</u>	TD	Long	<u>PR</u>	<u>Yds</u>	TD	Long
09-11-21	at Sam Houston	2	47	0	24	0	0	0	0
09-25-21	Tennessee State	1	26	0	26	0	0	0	0
10-02-21	at Tennessee Tech	1	25	0	25	0	0	0	0
	Total	4	98	0	26	0	0	0	0
Joe Bow	/man								
2023	<u>Opponent</u>	<u>K0</u>	<u>Yds</u>	<u>TB</u>	<u>FG-</u>	<u>A</u>	Long	<u>PAT</u>	<u>Pts</u>
09-09-23	Lindenwood	4	207	1	0-0		0	0-0	0
09-16-23	Southern Illinois	1	51	0	0-0		0	0-0	0
09-23-23	at Eastern Kentucky	2	104	0	0-0		0	0-0	0
10-07-23	at Central Arkansas	1	38	0	0-0		0	0-0	0
10-14-23	Eastern Illinois	3	132	0	0-0		0	0-0	0
10-21-23	at Tennessee Tech	1	49	0	0-0		0	0-0	0
10-28-23	at Nicholls	1	62	0	0-0		0	0-0	0
11-04-23	Robert Morris	2	129	0	0-0 0-0		0	0-0 0-0	0
	Total	15	772	1	0-0)	0	0-0	0
Logan B									_
2022	<u>Opponent</u>	KO	<u>Yds</u>	TB		_	Long	PAT	Pts
11-12-22	at Eastern Illinois	6	354	0	0-0		0	0-0	0
11-19-22 11-26-22	Murray State	9	425	0	0-0		0	0-0	0
11-26-22	at Montana <i>Total</i>	5	277	1 1	0-0 <i>0-</i> 0		0 0	0-0 <i>0-0</i>	0 0
2023	Opponent	20 KO	1056 Yds	, TB	FG-		Long	<u>PAT</u>	Pts
<u>2023</u> 09-02-23	at Kansas State	1	65	0	0-0	_	0	0-0	0
09-09-23	Lindenwood	4	235	0	0-0		0	0-0	0
09-16-23	Southern Illinois	5	303	0	0-0		0	0-0	0
09-23-23	at Eastern Kentucky	4	225	1	0-0		0	0-0	0
10-07-23	at Central Arkansas	6	350	1	0-0		0	0-0	0
10-14-23	Eastern Illinois	3	173	2	0-0)	0	0-0	0
10-21-23	at Tennessee Tech	4	242	3	0-0)	0	0-0	0
10-28-23	at Nicholls	6	375	1	0-0)	0	0-0	0
11-04-23	Robert Morris	2	106	0	0-0)	0	0-0	0
	Total	35	2074	8	0-0)	0	0-0	0
Kyron D	owning								
2023	<u>Opponent</u>	<u>KR</u>	<u>Yds</u>	TD	Long	<u>PR</u>	<u>Yds</u>	TD	Long
09-02-23	at Kansas State	2	37	0	19	0	0	0	0
	Total	2	37	0	19	0	0	0	0
Ryan Flo	ournoy								
2022	<u>Opponent</u>	<u>KR</u>	<u>Yds</u>	TD	Long	<u>PR</u>	<u>Yds</u>	TD	Long
11-19-22	Murray State	1	52	0	52	0	0	0	0
11-26-22	at Montana	2	35	0	18	0	0	0	0
	Total	3	87	1	52	15	110	0	27
Adam H	eston								
2023	<u>Opponent</u>	No	<u>Yds</u>	Lon	g <u>Blka</u>	<u>t</u>	TB	<u>50+</u>	<u>120</u>
09-02-23	at Kansas State	8	328	54	0		0	1	4
	Total	8	328	54			0	1	4
Danny J	oiner								
<u>2023</u>	<u>Opponent</u>	KR	Yds	TD	Long	<u>PR</u>	Yds	TD	Long
10-07-23	at Central Arkansas	1	14	0	14	0	0	0	0
	Total	1	14	0	14	0	0	0	0

Logan Lo	eftrick								
2023	<u>Opponent</u>	No	<u>Yds</u>	Long	<u>a Blkd</u>		<u>TB</u>	<u>50+</u>	<u>120</u>
09-09-23	Lindenwood	4	139	45	0		1	0	2
09-16-23	Southern Illinois	8	315	48	0		0	0	5
09-23-23	at Eastern Kentucky	5	203	52	0		1	1	2
10-07-23	at Central Arkansas	4	169	52	0		0	1	0
10-14-23	Eastern Illinois	5	202	58	0		1	1	2
10-21-23	at Tennessee Tech	5	168	42	0		1	0	1
10-28-23	at Nicholls	5	223	48	0		0	0	2
11-04-23	Robert Morris	5	196	49	0		1	0	1
	Total	41	1615	58	0		5	3	15
Joedrick	Lewis								
2023	<u>Opponent</u>	<u>KR</u>	<u>Yds</u>	TD	Long	<u>PR</u>	<u>Yds</u>	TD	Long
09-09-23	Lindenwood	0	0	0	0	2	17	0	15
09-16-23	Southern Illinois	0	19	0	19	2	7	0	7
	Total	0	19	0	19	4	24	0	15
Dalyn Me									
2022	<u>Opponent</u>	<u>KR</u>	<u>Yds</u>	TD	Long	PR	<u>Yds</u>	TD	Long
09-03-22	at Iowa State	2	32	0	18	1	-7	0	0
09-10-22	at Southern Illinois	4	87	0	26	1	1	0	1
09-17-22	Nicholls	1	20	0	20	3	24	0	11
09-24-22	Central Arkansas	5	182	1	97	1	4	0	4
10-01-22 10-08-22	at Lindenwood Tennessee Tech	0 2	0	0	0	2	10	0	10
10-08-22	at Northwestern St.	2	62 0	0 0	41 0	0 1	0 9	0 0	0 9
10-22-22	Eastern Kentucky	2	39	0	21	1	22	0	22
11-05-22	at Tennessee State	0	0	0	0	1	4	0	4
11-12-22	at Eastern Illinois	õ	0	0	0	1	27	0	27
11-19-22	Murray State	2	45	0	27	2	19	0	19
11-26-22	at Montana	2	55	0	40	1	-3	0	2
	Total	21	522	1	97	15	110	0	27
2023	<u>Opponent</u>	<u>KR</u>	<u>Yds</u>	TD	Long	<u>PR</u>	<u>Yds</u>	TD	Long
09-09-23	Lindenwood	1	10	0	10	0	0	0	0
09-16-23	Southern Illinois	4	105	0	38	0	0	0	0
09-23-23	at Eastern Kentucky	1	22	0	22	2	46	0	37
10-07-23	at Central Arkansas	2	20	0	12	0	0	0	0
10-14-23	Eastern Illinois	4	79	0	24	1	22	0	22
10-21-23	at Tennessee Tech	1	17	0	17	4	9	0	6
10-28-23	at Nicholls	2	47	0	31	3	75	1	65
11-04-23	Robert Morris Total	3 18	81 381	0 0	30 38	2 12	0 152	0 1	0 65
	Totar	10	301	0	30	12	152	I	65
DC Pippi		KO	V-I-	тр	50.4		1	DAT	Dta
<u>2021</u>	Opponent Southern Illinois	<u>KO</u>	<u>Yds</u>	TB	<u>FG-A</u>	7	Long	PAT	Pts 2
09-02-21	Southern Illinois Total	0 0	0 0	0 0	0-0 <i>0-0</i>		0 0	2-2 2-2	2 2
2022	<u>Opponent</u>	<u>ко</u>	Yds	TB	<u>FG-A</u>		Long	<u>PAT</u>	Pts
09-03-22	at Iowa State	0	0	0	1-2	7	23	1-1	4
09-10-22	at Southern Illinois	5	279	Ő	2-3		50	4-4	10
09-17-22	Nicholls	1	65	1	0-1		38	6-6	6
09-24-22	Central Arkansas	6	366	3	0-1		35	5-5	5
10-01-22	at Lindenwood	8	398	0	2-3		29	5-5	11
10-08-22	Tennessee Tech	6	346	1	2-2		35	4-4	10
10-22-22	at Northwestern St.	5	325	5	3-3		54	3-3	12
10-29-22	Eastern Kentucky	4	145	1	3-3		28	2-2	11
11-05-22	at Tennessee State	7	435	2	0-0		0	6-6	6
11-12-22	at Eastern Illinois	0	0	0	1-3		41	4-4	7
11-19-22	Murray State	0	0	0	1-1		26	7-7	10
11-26-22	at Montana	0	0	0	1-2		35	3-3	6
	Total	42	2,359	13	16-24	4	54	50-50	98

GAME-BY-GAME STATISTICS

<u>2023</u>	<u>Opponent</u>	<u>K0</u>	<u>Yds</u>	TB	FG-	A	Long	PAT	<u>Pts</u>
09-09-23	Lindenwood	0	0	0	1-1		37	6-6	9
09-16-23	Southern Illinois	0	0	0	3-3	3	48	2-2	11
09-23-23	at Eastern Kentucky	0	0	0	1-1		40	5-5	8
10-07-23	at Central Arkansas	0	0	0	2-3	3	46	3-4	9
10-14-23	Eastern Illinois	0	0	0	0-0)	0	5-5	5
10-21-23	at Tennessee Tech	0	0	0	0-1	1	0	4-4	4
10-28-23	at Nicholls	0	0	0	2-3	3	43	3-3	9
11-04-23	Robert Morris	0	0	0	2-2	2	43	2-2	8
	Total	0	0	0	11-1	4	48	30-31	63
Khalani	Riddick								
2023	<u>Opponent</u>	KR	Yds	TD	Long	PR	<u>Yds</u>	TD	Long
09-23-23	at Eastern Kentucky	0	0	0	0	1	26	0	26
	Total	0	0	0	0	1	26	0	26
Keveon	Robbins								
2022	Opponent	KR	Yds	TD	Long	PR	Yds	TD	Long
09-03-22	at Iowa State	1	0	0	0	0	0	0	0
10-01-22	at Lindenwood	2	29	0	17	0	0	0	0
10-08-22	Tennessee Tech	1	19	0	19	0	0	0	0
	Total	4	48	0	19	0	0	0	0
<u>2023</u>	<u>Opponent</u>	<u>KR</u>	<u>Yds</u>	TD	Long	<u>PR</u>	<u>Yds</u>	TD	Long
09-23-23	at Eastern Kentucky	1	23	0	23	0	0	0	0
10-07-23	at Central Arkansas	1	0	0	0	0	0	0	0
	Total	2	23	0	23	0	0	0	0
Darrell S	Smith								
2022	<u>Opponent</u>	KR	Yds	TD	Long	PR	Yds	TD	Long
10-08-22	Tennessee Tech	2	67	0	48	0	0	0	0
10-29-22	Eastern Kentucky	1	27	0	27	0	0	0	0
	Total	3	94	0	48	0	0	0	0
Garrett	Todd								
2021	<u>Opponent</u>	KR	<u>Yds</u>	TD	Long	<u>PR</u>	<u>Yds</u>	TD	Long
09-18-21	at Missouri	0	0	0	0	1	8	0	8
09-25-21	Tennessee State	1	36	0	36	4	35	0	13
10-02-21	at Tennessee Tech	2	42	0	25	0	0	0	0
10-09-21	at Austin Peay	1	22	0	22	1	16	0	16
11-13-21	at Murray State	0	0	0	0	1	8	0	8
	Total	4	100	0	36	7	67	0	16
2022	<u>Opponent</u>	<u>KR</u>	<u>Yds</u>	TD	Long	<u>PR</u>	<u>Yds</u>	<u>TD</u>	Long
11-05-22	at Tennessee State	0	0	0	0	1	9	0	9
11-12-22	at Eastern Illinois	0	0	0	0	2	5	0	6
	Total	0	0	0	0	3	14	0	9

OVC CHAMPIONS | 2010 • 2019 • 2022 **NCAA PLAYOFFS** | 2010 • 2018 • 2019 • 2022

LAST TIME IT HAPPENED

Southeast	Missouri	Had	•	•	•
-----------	----------	-----	---	---	---

ooutilouot iniccouri ridu	
	at Central Arkansas, 10/7/23 (31)
400 yards rushing	at Northwestern State, 10/22/22 (418)
300 yards rushing	vs. Murray State, 11/19/22 (364)
200 yards rushing	at Nicholls, 10/28/23 (210)
	at Tennessee Tech, 10/6/18 (483)
300 yards passing	at Tennessee Tech, 10/21/23 (363)
	at Northwestern State, 10/22/22 (619)
500 yards of total offense	vs. Eastern Kentucky, 10/29/22 (520)
90 total plays	at Murray State, 9/24/16 (91)
	at Eastern Kentucky, 9/22/18 (4)
	vs. Mars Hill College, 9/8/12 (5)
Five or more Turnovers	vs. Eastern Kentucky, 11/9/19 (5)
	vs. Eastern Kentucky, 10/23/10 (4)
10 penalties	at Montana, 11/26/22 (11)
100 yards in penalties	at Montana, 11/26/22 (110)
70 or more points	at Tennessee Tech, 106/18 (70)
99-yard scoring drivevs. Mur	ray State, 10/2/15 (12 plays, 99 yards, 2nd Qtr)
90-yard scoring drivevs. Southe	ern Illinois, 9/16/23 (8 plays, 98 yards, 2nd Qtr)
7 Takeaways	vs. Southern Illinois, 9/12/15
6 or more Sacks	6, vs. Murray State, 11/18/17
5 Sacks	5, vs. Robert Morris, 11/4/23

Southeast Missouri Held Its Opponent To ...

Less than 10 first downs	at Eastern Illinois, 11/12/22 (6)
10 first downs	vs. Jacksonville State, 11/17/07 (10)
Zero yards rushing	at Tennessee State, 11/19/94
Negative yards rushing	vs. Murray State, 11/18/17 (-9)
Under 30 yards rushing	at Nicholls, 10/28/23 (27)
100 yards rushing or less	
Zero passing yards	at Eastern Illinois, 10/13/01
No pass completions	at Eastern Illinois, 10/13/01
No pass attempts	at Eastern Illinois, 10/13/01
Under 30 yards passing	at Eastern Illinois, 11/12/22 (21)
150 yards or less of total offense	at Eastern Illinois, 11/12/22 (100)
200 yards or less of total offense	vs. Tennessee Tech, 10/14/17 (195)
No touchdowns	at Tennessee Tech, 10/21/23

Southeast Missouri ...

Had two passers throw for 100 yardsat Tennessee Tech, 10/21/23
(Paxton DeLaurent 184 yds & Patrick Heitert 179 yds)
Had two passers complete 10 passesvs. Jacksonville State, 9/24/05
(Kevin Ballatore 22 yds & Mike Haley 14 yds)
Had two rushers run for 100 yardsat Southern Illinois, 10/30/20
(Geno Hess 128 yds & Andrew Bunch 115 yds)
Had two receivers over 100 receiving yardsat Southern Illinois, 9/10/22
(Ryan Flournoy, 145 yds; Johnny King, 125 yds)
Had a quarterback rush for 100 yards at Southern Illinois, 10/30/20 (Andrew Bunch, 115 yds)
Had a quarterback rush for 200 yardsvs. Jacksonville State, 11/12/11 (Matt Scheible 209 yds)
Had three receivers catch five passesat Central Arkansas, 10/7/23
(Damoriea Vick, Ryan Flournoy, Dalyn McDonald)
Had a 100-yard rusher and a 100-yard receivervs. Lindenwood, 9/9/23
(Geno Hess, 115 yds, Damoriea Vick, 101 yds)
Had a 300-yard passer, 100-yard receiver and 100-yard rusher at Lindenwood, 10/1/22
(Paxton DeLaurent, 312 yds; Johnny King, 126 yds; Geno Hess, 276 yds)
Had a 300-yard rushervs. Murray State, 11/19/22 (Geno Hess, 317)
Returned a punt for a touchdown at Nicholls, 10/28/23 (Dalyn McDonald, 65 yds)
Returned a kickoff for a touchdown vs. Central Arkansas, 9/24/22 (Dalyn McDonald, 97 yds)
Returned an interception for a touchdownvs,. Lindenwood, 9/9/23
(Henry Pickens III, 72 yds)
Returned two interceptions for touchdownsvs. Tennessee Tech, 9/22/12
(Darrick Borum 41 yds & Branden Spann 100 yds)
Returned a fumble for a touchdownvs. Robert Morris, 11/4/23 (Bryce Norman, 46 yds)
Returned a blocked field goal for a TDvs. Jacksonville State, 10/20/18 (Knighten, 85 yds)
Blocked a puntvs. Nicholls, 9/17/22 (Christian Fuhrman)
Blocked a punt for a touchdownat Tennessee State, 4/11/21
(Zack Smith blocked and recovered)
Blocked an opponent's field goal attemptvs. Robert Morris, 11/4/23 (LaWilliam Holmes)
Had a punt blockedat Eastern Illinois, 11/12/22

	at Missouri, 9/5/15
(Bro	thers blocked the punt, Aarion Penton recovered)
Had a kickoff returned for a touchdown	at Murray State (Malik Honeycutt, 79 yds), 11/10/18
Had a punt returned for a touchdown	. at Murray State (Walter Powell, 100 yds), 11/17/12
Had an interception returned for a touch	downvs. Murray State, 3/7/21
	(Marcis Floyd, 22 yds)
Had a fumble returned for a touchdown	at Southern Illinois, 9/10/16
	(James Ceasar, 47 yds)
	at Tennessee State, 4/11/21
	at Central Arkansas, 10/7/23
Blocked an opponent's PAT kick	
A successful 2-point conversion	at Nicholls, 10/28/23
	(Patrick Heitert rush)
	at Iowa State, 9/3/22
Recovered an onside kick	at Eastern Kentucky, 9/23/23
	at Tennessee State, 11/5/22
	at Kansas State, 9/2/23 (45-0)
	vs. Austin Peay, 3/14/21 (L, 42-49, 2 OT)
Scored a safety	vs. Southern Illinois, 9/16/23
Gave up a safety	vs. Southern Illinois, 9/21/13
	at Nicholls, 10/28/23
,	at #17 Southern Illinois, 9/10/22
•	Stats Perform Media Polls9/18/23
Ended the year ranked in the Top-25 of FC	CS Coaches or Stats Perform Polls

A Southeast Missouri Player ...

A Southeast Missourr Player	
Rushed 30 times	Geno Hess (30) at Montana, 11/26/22
	Geno Hess (26) vs. Murray State, 11/19/22
Rushed for 300 Yards	Geno Hess (317) vs. Murray State, 11/19/22
	Geno Hess (276) at Lindenwood, 10/1/22
Rushed for 200 yards	Geno Hess (207) at Northwestern State, 10/22/22
Rushed for 150 yards	Geno Hess (150) vs. Robert Morris, 11/4/23
Rushed for 100 yards	
Passed for 400 yards Andrew G	oodenough (407) vs. Jacksonville State, 11/22/03
Passed for 300 yardsPaxto	on DeLaurent (358) at Eastern Kentucky, 9/23/23
	Mike Haley (61) at Kent State, 9/10/05
	kton DeLaurent (46) at Central Arkansas, 10/7/23
Attempted 30 passes	Patrick Heitert (33) vs. Robert Morris, 11/4/23
Completed 30 passes Pax	ton DeLaurent (31) at Eastern Kentucky, 9/23/23
Completed 20 passesPax	xton DeLaurent (25) at Central Arkansas, 10/7/23
Passed for four or more touchdowns F	Paxton DeLaurent (4) at Southern Illinois, 9/10/22
Threw three or more interceptions	Dante Vandeven (3) vs. UT Martin, 11/21/15
	Laurent (375 passing; 45 rushing) vs. Eastern Ky., 10/29/22
Had 300 yards of total offense Paxto	n DeLaurent (359) vs. Eastern Kentucky, 9/23/23
Had 100 yards rushing and 100 yards pas	singKyle Snyder (116 rushing; 245 passing)
	at Eastern Kentucky, 10/25/14
	Marquis Terry (438) at Southern Illinois, 9/15/18
	Henry Harris (314) at Austin Peay, 10/16/10
	Geno Hess (290) at Lindenwood, 10/1/22
	Geno Hess (207) at Northwestern State, 10/22/22
a	Ryan Flournoy (10) at Kansas State, 9/2/23
	Damoriea Vick vs. Tennessee Tech, 10/8/22
	Ryan Flournoy (203) at Tennessee Tech, 10/21/23
0,	Damoriea Vick (135) at Eastern Kentucky, 9/23/23
	DC Pippin (11) vs. Southern Illinois, 9/23/23
0	Geno Hess vs. Murray State, 11/19/22
8	Geno Hess at Eastern Illinois, 11/12/22
	Geno Hess vs. Eastern Illinois, 10/14/23
5	Kristian Wilkerson vs. Tennessee State, 11/3/18
	Eddie Calvin vs. Southwest Baptist, 8/28/08
	Eric Ivory Jr. vs. Southern Illinois, 9/16/23
	Zach Haynes (76) vs. Eastern Illinois, 10/30/21
	DC Pippin (46) at Central Arkansas, 10/7/23
, ,	DC Pippin (50) at Southern Illinois, 9/10/22
	DC Pippin vs. Southern Illinois, 9/16/23
Kicked tour field goals in a game	Kenny Doak vs. Tennessee State, 9/25/21

Nov. 5, 1988

Brian Lattimore

151

at Northwest Missouri

PERFORMANCE LISTS

100-Yard Rushing Games (Since 1969)

	ig Games (Since 190	5)		1404. 5, 1500		101	at Northwest Missouri
				Sept. 9, 1989	Brian Lattimore	115	vs. Missouri Southern
<u>Date</u>	<u>Player</u>	<u>Yards</u>	<u>Opponent</u>	Sept. 23, 1989	Brian Lattimore	241	at Northwest Missouri
Nov. 8, 1969	Al Holmes	254	vs. Truman State	Oct. 28, 1989	Brian Lattimore	110	vs. Missouri Western
Oct. 3, 1970	Richard Attig	111	vs. Evansville	Nov. 4, 1989	Brian Lattimore	133	at Central Missouri
Oct. 10, 1970	Eddie Moss	144	vs. Missouri State	Sept. 1, 1990	Steve Jones	101	vs. Southwest Baptist
Oct. 24, 1970	Richard Attig	145	at Bradley	Sept. 8, 1990	Steve Jones	103	at Missouri Southern
Oct. 31, 1970	Al Holmes	101	vs. Lincoln	Oct. 6, 1990	Percy Johnson	131	vs. Missouri S&T
Nov. 7, 1970	Richard Attig	109	at Northwest Missouri	Sept. 3, 1992	Kelvin Anderson	222	vs. Murray State
Nov. 14, 1970	Richard Attig	143	at Missouri S&T	Sept. 12, 1992	Kelvin Anderson	127	at Southern Illinois
	•	143	at Missouri State	Sept. 12, 1992 Sept. 26, 1992		161	
Oct. 9, 1971	Art Miller			1 ,	Kelvin Anderson		vs. Austin Peay
Nov. 13, 1971	Eddie Moss	157	vs. Missouri S&T	Oct. 3, 1992	Kelvin Anderson	124	at Eastern Kentucky
Sept. 16, 1972	Richard Attig	175	at Missouri Southern	Oct. 10, 1992	Kelvin Anderson	125	at Tennessee Tech
Oct. 7, 1972	Richard Attig	157	vs. Missouri State	Oct. 31, 1992	Kelvin Anderson	207	vs. UT Martin
Oct. 28, 1972	John Gabrisch	124	vs. Lincoln	Nov. 14, 1992	Kelvin Anderson	180	vs. Illinois State
Oct. 28, 1972	Richard Attig	137	vs. Lincoln	Oct. 2, 1993	Kelvin Anderson	101	vs. Morehead State
Sept. 29, 1973	John Gabrisch	102	at Evansville	Oct. 30, 1993	Kelvin Anderson	196	at Austin Peay
Oct. 6, 1973	Richard Attig	100	at Missouri State	Nov. 6, 1993	Shane Kennedy	109	vs. Eastern Kentucky
Nov. 10, 1973	Richard Attig	120	vs. Missouri S&T	Nov. 13, 1993	Kelvin Anderson	187	vs. Kentucky State
Oct. 19, 1974	Anthony Wallace	127	vs. Missouri State	Nov. 20, 1993	Kelvin Anderson	126	vs. Tennessee State
Oct. 26, 1974	Bobby Everage	177	at Missouri Western	Sept. 24, 1994	Kelvin Anderson	112	vs. UT Martin
Nov. 2, 1974	Anthony Wallace	128	at Northwest Missouri	Oct. 1, 1994	Kelvin Anderson	131	at Morehead State
Oct. 25, 1975	, Jack Gokin	188	vs. Missouri Western	Oct. 15, 1994	Kelvin Anderson	132	at Southern Illinois
Oct. 2, 1976	Jack Gokin	107	vs. Arkansas Tech	Sept. 23, 1995	Dione Tyler	149	at Austin Peay
Oct. 9, 1976	Jack Gokin	119	vs. Central Missouri	Oct. 7, 1995	Dione Tyler	100	vs. Tennessee Tech
Sept. 24, 1977	Jack Gokin	130	at Evansville	Oct. 28, 1995	Dione Tyler	144	at UT Martin
Oct. 8, 1977	Jack Gokin	145	at Central Missouri	Nov. 4, 1995	Stanley Parker	130	vs. Morehead State
Oct. 15, 1977	Jack Gokin	143	vs. Northwest Missouri	,	•	169	vs. Tennessee State
				Nov. 18, 1995	Dione Tyler		
Oct. 15, 1977	Bill White	144	vs. Northwest Missouri	Oct. 12, 1996	Britt Mirgaux	102	at Tennessee Tech
Sept. 30, 1978	Doug Beard	125	vs. Arkansas Tech	Nov. 2, 1996	Britt Mirgaux	103	vs. UT Martin
Nov. 11, 1978	Bill White	106	at Northwest Missouri	Aug. 30, 1997	Riki Smith	112	vs. Lambuth
Nov. 11, 1978	Mike Wieser	186	at Northwest Missouri	Nov. 1, 1997	Aaron Layne	127	at Austin Peay
Oct. 27, 1979	Ernest Edwards	190	at Lincoln	Nov. 22, 1997	Corey Williams	136	vs. Tennessee State
Nov. 10, 1979	Ernest Edwards	142	vs. Northwest Missouri	Oct. 31, 1998	Corey Williams	185	vs. Middle Tennessee
Sept. 20, 1980	Keith Hubbard	112	vs. Evansville	Sept. 18, 1999	Mike Gross	104	at Murray State
Sept. 20, 1980	Marlon Lee	116	vs. Evansville	Nov. 6, 1999	Broderick Benson	125	vs. Eastern Illinois
Oct. 4, 1980	Ernest Edwards	138	vs. Missouri State	Nov. 13, 1999	Rashad West	135	vs. Tennessee State
Oct. 25, 1980	Ernest Edwards	146	vs. Lincoln	Sept. 1, 2001	Curtis Cooper	129	at Eastern Michigan
Oct. 9, 1982	Jim Prestwood	100	at Truman State	Sept. 15, 2001	Curtis Cooper	194	vs. Missouri State
Oct. 23, 1982	Ed Wachter	126	vs. Lincoln	Sept. 29, 2001	Curtis Cooper	146	at Tennessee State
Oct. 30, 1982	Jim Prestwood	105	at Northwest Missouri	Oct. 6, 2001	Curtis Cooper	216	vs. UT Martin
Oct. 8, 1983	Audwin Hudson	108	vs. Truman State	Nov. 11, 2001	Curtis Cooper	129	vs. Quincy
Oct. 22, 1983	Marvin Johnson	131	at Lincoln	Aug. 29, 2002	Corey Kinsey	180	vs. Arkansas-Monticello
Sept. 8, 1984	Brian Brumley	111	vs. Central Arkansas	Sept. 7, 2002	Corey Kinsey	132	at Southern Illinois
Sept. 14, 1985	Anthony Jackson	104	at Central Arkansas	Sept. 14, 2002	Keiki Misipeka	126	at Eastern Michigan
Oct. 12, 1985	, Anthony Jackson	135	vs. Abilene Christian	Sept. 21, 2002	Corey Kinsey	108	at Missouri State
Nov. 9, 1985	Anthony Jackson	117	at Lincoln	Sept. 28, 2002	Keiki Misipeka	144	at Middle Tennessee
Nov. 9, 1985	Brian Lattimore	163	at Lincoln	Oct. 26, 2002	Keiki Misipeka	100	at Murray State
Sept. 20, 1986	Anthony Jackson	191	at UT Martin	Oct. 26, 2002	Corey Kinsey	103	at Murray State
Oct. 18, 1986	Anthony Jackson	147	at Missouri S&T	Nov. 9, 2002	Corey Kinsey	102	at Eastern Kentucky
Nov. 15, 1986	Anthony Jackson	182	vs. Lincoln	Nov. 16, 2002	Corey Kinsey	102	vs. Samford
	Trent Lane				David Taufoou		vs. UT Martin
Sept. 5, 1987		155	vs. Troy	Sept. 20, 2003		107	
Sept. 26, 1987	Brian Lattimore	132	at Delta State	Nov. 8, 2003	Jamel Oliver	186	vs. Tennessee State
Oct. 3, 1987	Percy Johnson	101	vs. Northwest Missouri	Oct. 30, 2004	David Taufoou	127	vs. UT Martin
Nov. 7, 1987	Trent Lane	110	vs. Missouri S&T	Oct. 22, 2005	Timmy Holloman	155	at Eastern Kentucky
Sept. 3, 1988	Trent Lane	131	at Troy	Nov. 21, 2005	Timmy Holloman	181	vs. Murray State
Oct. 22, 1988	Brian Lattimore	101	vs. Missouri S&T	Sept. 9, 2006	John Radney	116	vs. Missouri S&T
Oct. 29, 1988	Brian Lattimore	104	at Grand Valley State	Sept. 9, 2006	Timmy Holloman	149	vs. Missouri S&T

OVC CHAMPIONS | 2010 • 2019 • 2022 **NCAA PLAYOFFS** | 2010 • 2018 • 2019 • 2022

PERFORMANCE LISTS

•

Oct. 28, 2006	Timmy Holloman	212	at Murray State	Sept. 3, 2016	Will Young	114	at Memphis
Aug. 30, 2007	Victor Anderson	118	at Multay State	Sept. 10, 2016	Will Young	100	at Southern Illinois
Sept. 8, 2007	Timmy Holloman	203	vs. Southwest Baptist	Oct. 22, 2016	Will Young	100	at Tennessee Tech
Sept. 15, 2007	Timmy Holloman	141	vs. Indiana State	Oct. 29, 2016	Will Young	154	vs. Austin Peay
Sept. 22, 2007	Timmy Holloman	170	at Samford	Sept. 9, 2017	Marguis Terry	111	at Dayton
Sept. 29, 2007	Timmy Holloman	133	vs. Eastern Illinois	Sept. 30, 2017	Marquis Terry	184	vs. Eastern Kentucky
Oct. 25, 2007	Mike Jones	131	vs. Murray State	Oct. 14, 2017	Cameron Sanders	102	vs. Tennessee Tech
Nov. 17, 2007	Elton Peterson	120	vs. Jacksonville State	Nov. 4, 2017	Marquis Terry	154	vs. UT Martin
Sept. 27, 2008	Henry Harris	110	at Indiana State	Nov. 11, 2017	Marquis Terry	116	at Tennessee State
Nov. 1, 2008	Timmy Holloman	107	vs. Eastern Kentucky	Sept. 8, 2018	Marquis Terry	202	vs. Dayton
Sept. 26, 2009	Mike Jones	101	at UT Martin	Sept. 15, 2018	Marquis Terry	311	at Southern Illinois
Nov. 14, 2009	Mike Jones	113	vs. Murray State	Oct. 20, 2018	Marquis Terry	101	vs. Jacksonville State
Sept. 11, 2010	Henry Harris	113	at Murray State	Oct. 27, 2018	Marquis Terry	123	at UT Martin
Sept. 11, 2010	Matt Scheible	134	at Murray State	Nov. 3, 2018	Marquis Terry	107	vs. Tennessee State
Sept. 18, 2010	Henry Harris	142	at Southern Illinois	Nov. 10, 2018	Marquis Terry	120	at Murray State
Sept. 25, 2010	Henry Harris	196	vs. Tennessee Tech	Oct. 5, 2019	Zion Custis	117	vs. Tennessee Tech
Oct. 2, 2010	Henry Harris	179	at Eastern Illinois	Nov. 2, 2019	Geno Hess	156	at Tennessee State
Oct. 9, 2010	Matt Scheible	128	vs. Tennessee State	Oct. 30, 2020	Geno Hess	128	at Southern Illinois
Oct. 9, 2010	Henry Harris	188	vs. Tennessee State	Oct. 30, 2020	Andrew Bunch	115	at Southern Illinois
Oct. 16, 2010	Matt Scheible	116	at Austin Peay	Mar. 14, 2021	Geno Hess	115	vs. Austin Peay
Oct. 16, 2010	Henry Harris	152	at Austin Peay	Sept. 2, 2021	Geno Hess	104	vs. Southern Illinois
Oct. 23, 2010	Henry Harris	109	vs. Eastern Kentucky	Sept. 25, 2021	Geno Hess	205	vs. Tennessee State
Nov. 6, 2010	Henry Harris	293	vs. Southwest Baptist	Oct. 9, 2021	Geno Hess	116	at Austin Peay
Nov. 13, 2010	Henry Harris	134	at Jacksonville State	Oct. 16, 2021	Geno Hess	176	vs. Murray State
Dec. 4, 2010	Henry Harris	108	at Eastern Washington	Oct. 23, 2021	Geno Hess	137	at UT Martin
Sept. 24, 2011	Levi Terrell	154	at Tennessee Tech	Oct. 30, 2021	Geno Hess	107	vs. Eastern Illinois
Oct. 1, 2011	Levi Terrell	106	vs. Eastern Illinois	Nov. 13, 2021	Geno Hess	111	at Murray State
Oct. 1, 2011	Matt Scheible	161	vs. Eastern Illinois	Nov. 20, 2021	Shamenski Rucker	110	vs. UT Martin
Nov. 5, 2011	Matt Scheible	112	vs. Central Methodist	Sept. 24, 2022	Geno Hess	123	vs. Central Arkansas
Nov. 12, 2011	Matt Scheible	209	vs. Jacksonville State	Oct. 1, 2022	Geno Hess	276	at Lindenwood
Sept. 8, 2012	Levi Terrell	128	vs. Mars Hill College	Oct. 22, 2022	Geno Hess	207	at Northwestern State
Sept. 22, 2012	Levi Terrell	171	vs. Tennessee Tech	Nov. 5, 2022	Geno Hess	136	at Tennessee State
Sept. 29, 2012	Levi Terrell	146	at Jacksonville State	Nov. 12, 2022	Geno Hess	198	at Eastern Illinois
Oct. 13, 2012	Scott Lathrop	145	vs. Tennessee State	Nov. 19, 2022	Geno Hess	317	vs. Murray State
Oct. 13, 2012	Levi Terrell	110	vs. Tennessee State	Nov. 26, 2022	Geno Hess	122	at Montana
Oct. 20, 2012	Levi Terrell	144	vs. UT Martin	Sept. 9, 2023	Geno Hess	115	vs. Lindenwood
Oct. 27, 2012	Levi Terrell	137	at Austin Peay	Oct. 7, 2023	Geno Hess	122	at Central Arkansas
Oct. 27, 2012	Scott Lathrop	179	at Austin Peay	Oct. 14, 2023	Geno Hess	129	vs. Eastern Illinois
Nov. 10, 2012	Scott Lathrop	102	at Eastern Illinois	Oct. 28, 2023	Geno Hess	128	at Nicholls
Nov. 17, 2012	Scott Lathrop	119	at Murray State	Nov. 4, 2023	Geno Hess	150	vs. Robert Morris
Nov. 17, 2012	Levi Terrell	215	at Murray State				
Oct. 5, 2013	Lewis Washington	101	at Tennessee State	100-Yard Receiv	ving Games (Since 19	969)	
Oct. 19, 2013	DeMichael Jackson	126	at Eastern Illinois				
Nov. 2, 2013	DeMichael Jackson	112	vs. Urbana	<u>Date</u>	<u>Player</u>	<u>Yards</u>	<u>Opponent</u>
Nov. 9, 2013	DeMichael Jackson	104	vs. Tennessee Tech	Oct. 4, 1969	Art Miller	211	at Evansville
Nov. 16, 2013	DeMichael Jackson	140	at Austin Peay	Oct. 24, 1970	Art Miller	134	at Bradley
Oct. 4, 2014	Lennies McFerren	115	vs. Tennessee State	Nov. 11, 1972	David Newberry	106	at Missouri S&T
Oct. 11, 2014	DeMichael Jackson	104	at Murray State	Nov. 18, 1972	David Newberry	116	vs. Central Missouri
Oct. 25, 2014	Kyle Snyder	116	at Eastern Kentucky	Sept. 15, 1973	Ed Slaughter	125	vs. Missouri Southern
Nov. 8, 2014	DeMichael Jackson	172	at Tennessee Tech	Sept. 29, 1973	Ed Slaughter	173	at Evansville
Nov. 15, 2014	DeMichael Jackson	122	vs. Austin Peay	Oct. 13, 1973	Ed Slaughter	138	vs. Truman State
Sept. 12, 2015	DeMichael Jackson	186	vs. Southern Illinois	Nov. 9, 1974	Carl Gross	144	vs. Central Missouri
Sept. 19, 2015	Tremane McCullough	114	at Indiana State	Oct. 25, 1975	Terry Slattery	104	vs. Missouri Western
Sept. 26, 2015	Tremane McCullough		vs. Shorter	Nov. 19, 1977	Michael Tindall	118	at Lincoln
Oct. 3, 2015	Tremane McCullough	220	vs. Murray State	Oct. 4, 1980	Doug Beard	152	vs. Missouri State
Oct. 31, 2015	Tremane McCullough	138	vs. Tennessee Tech	Nov. 8, 1980	Doug Beard	136	at Missouri S&T
Nov. 7, 2015	Tremane McCullough	150	at Austin Peay	Sept. 24, 1983	Marvin Johnson	111	at Delta State
Nov. 21, 2015	Tremane McCullough	n 101	vs. UT Martin	Oct. 8, 1983	David Stewart	109	vs. Truman State

FOLLOW THE REDHAWKS AT **SEMOREDHAWKS.COM**

PERFORMANCE LISTS

Sept. 8, 1984 Sept. 15, 1984 Oct. 27, 1984 Nov. 10, 1984 Oct. 26, 1985 Nov. 16, 1985 Nov. 16, 1985 Sept. 19, 1987 Oct. 24, 1987 Sept. 10, 1988 Oct. 8, 1988 Oct. 22, 1988 Nov. 12, 1988 Sept. 16, 1989 Sept. 30, 1989 Oct. 21, 1989 Nov. 4, 1989 Nov. 11, 1989 Sept. 29, 1990 Oct. 13, 1990 Oct. 27, 1990 Nov. 3, 1990 Aug. 31, 1991 Sept. 28, 1991 Oct. 12, 1991 Oct. 19, 1991 Oct. 24, 1992 Nov. 7. 1992 Nov. 14, 1992 Nov. 21, 1992 Oct. 7, 1995 Nov. 15. 1997 Oct. 30, 1999 Nov. 13, 1999 Sept. 9, 2000 Nov. 18, 2000 Sept. 1, 2001 Sept. 8, 2001 Sept. 8, 2001 Sept. 15, 2001 Sept. 22, 2001 Sept. 29, 2001 Oct. 20, 2001 Nov. 10, 2001 Nov. 10, 2001 Aug. 29, 2002 Sept. 7, 2002 Sept. 14, 2002 Sept. 14, 2002 Sept. 21, 2002 Oct. 5, 2002 Oct. 5, 2002 Oct. 12, 2002 Oct. 12, 2002 Oct. 19, 2002 Nov. 9, 2002 Nov. 16, 2002 Nov. 16, 2002

David Jackson 112 Gregg Parker 105 David Jackson 117 David Jackson 165 David Jackson 181 **Ralph Jefferson** 103 **Rick Aeilts** 107 Lorenzo Gathers 112 Lorenzo Gathers 131 Lorenzo Gathers 130 **Rick Aeilts** 102 Lorenzo Gathers 162 **Rick Aeilts** 119 Farron Harley 103 Farron Harley 139 **Darrell Philon** 157 **Darrell Philon** 108 Farron Harley 178 Ches Salyer 119 Darrell Philon 142 Ches Salyer 116 Ches Salyer 139 Darrell Philon 160 Darrell Philon 109 Aaron Layton 101 Darrell Philon 119 Aaron Layton 158 Aaron Layton 144 Aaron Layton 153 117 Glenn Krupa **Renaldo Lampkins** 116 Mitch Fryer 125 118 John Borne John Borne 106 Leslie Weaver 153 Leslie Weaver 126 Willie Ponder 120 Willie Ponder 121 190 Adrian Sanders Willie Ponder 170 Willie Ponder 175 Willie Ponder 108 Willie Ponder 110 Adrian Sanders 103 Willie Ponder 106 Willie Ponder 103 Willie Ponder 101 Chris NesSmith 114 Willie Ponder 121 Willie Ponder 137 Tarik Simpson 103 Willie Ponder 121 Willie Ponder 104 Tarik Simpson 118 Willie Ponder 153 Willie Ponder 185 Tarik Simpson 115 Willie Ponder 195

vs. Central Arkansas at Murray State at Northwest Missouri vs. Lincoln vs. Northwest Missouri vs. Truman State vs. Truman State vs. UT Martin at Southwest Baptist vs. Murray State at Truman State vs. Missouri S&T vs. Southwest Baptist vs. Mississippi College vs. Pittsburg State at Truman State at Central Missouri vs. Lincoln at Pittsburg State at Washburn at Missouri Western vs. Central Missouri vs. Southern Illinois at Austin Peay vs. Tennessee Tech vs. Tennessee State vs. Middle Tennessee at Morehead State vs. Illinois State at Tennessee State vs. Tennessee Tech vs. Southern Illinois at UT Martin vs. Tennessee State at Southern Illinois at Tennessee State at Eastern Michigan at Southern Illinois at Southern Illinois vs. Missouri State at Illinois State at Tennessee State vs. Murrav State vs. Quincy vs. Quincy vs. Arkansas-Monticello at Southern Illinois at Eastern Michigan at Eastern Michigan at Missouri State vs. Tennessee State vs. Tennessee State at UT Martin at UT Martin vs. Eastern Illinois at Eastern Kentuckv vs. Samford vs. Samford

Sept. 20, 2003 Sept. 27, 2003 Oct. 4, 2003 Oct. 18, 2003 Nov. 22, 2003 Sept. 11, 2004 Sept. 18, 2004 Oct. 2, 2004 Sept. 29, 2005 Nov. 5, 2005 Nov. 19, 2005 Nov. 3, 2007 Aug. 28, 2008 Oct. 4, 2008 Nov. 1, 2008 Nov. 14, 2009 Sept. 11, 2010 Sept. 24, 2011 Oct. 15, 2011 Sept. 22, 2012 Sept. 21, 2013 Oct. 12, 2013 Nov. 2, 2013 Sept. 6, 2014 Sept. 27, 2014 Oct. 25. 2014 Nov. 15, 2014 Nov. 15, 2014 Nov. 22, 2014 Sept. 19, 2015 Oct. 3, 2015 Oct. 10. 2015 Nov. 14, 2015 Nov. 21, 2015 Sept. 10, 2016 Oct. 8, 2016 Oct. 22, 2016 Nov. 12. 2016 Sept. 9, 2017 Sept. 23, 2017 Oct. 14. 2017 Sept. 8, 2018 Oct. 6. 2018 Oct. 6, 2018 Oct. 13, 2018 Oct. 27, 2018 Nov. 3, 2018 Aug. 29, 2019 Oct. 5, 2019 Oct. 12, 2019 Oct. 19, 2019 Oct. 26, 2019 Nov. 2, 2019 Nov. 9, 2019 Feb. 28, 2021 Mar. 28, 2021 Sept. 10, 2022

Jamel Oliver Anthony Gilliam Ray Goodson **Brandon Amick Brandon Amick Brian Matthews** Ray Goodson T.J. Milcic Samora Goodson T.J. Milcic T.J. Milcic Miles Edwards Miles Edwards Walter Peoples Walter Peoples Chantae Ahamefule Miles Edwards D.J. Foster Spencer Davis D.J. Foster Paul McRoberts D.J. Foster Peter Lloyd Paul McRoberts Peter Lloyd Peter Lloyd Paul McRoberts Spencer Davis Paul McRoberts Paul McRoberts Paul McRoberts Paul McRoberts Tremane McCullough 104 Paul McRoberts Adrian Davis Tremane McCullough 103 Kristian Wilkerson Kristian Wilkerson **Trevon Billington** Kristian Wilkerson Kristian Wilkerson Zack Smith Jerrick Orr Colby Cornett Jerrick Orr Kristian Wilkerson Kristian Wilkerson Kristian Wilkerson Kristian Wilkerson Kristian Wilkerson Kristian Wilkerson Aaron Alston Kristian Wilkerson Kristian Wilkerson Johnny King Zack Smith Ryan Flournoy Johnny King

110

104

108

111

156

115

104

145

127

117

114

131

204

110

154

150

100

115

116

101

133

109

109

173

179

104

117

102

135

100

169

132

127

103

116

131

135

134

109

122

121

115

163

263

129

146

124

122

129

101

111

254

115

173

145

125

vs. Missouri State at Samford vs. Eastern Illinois at Eastern Kentucky vs. Jacksonville State at Bowling Green at Central Michigan at Eastern Illinois at Samford at UT Martin at Tennessee Tech vs. Austin Peav vs. Southwest Baptist at Jacksonville State vs. Eastern Kentucky vs. Murray State at Murray State at Tennessee Tech at Eastern Kentucky vs. Tennessee Tech vs. Southern Illinois vs. Murray State vs. Urbana at Kansas at UT Martin at Eastern Kentuckv vs. Austin Peay vs. Austin Peay vs. Jacksonville State at Indiana State vs. Murrav State at Eastern Illinois at Jacksonville State vs. UT Martin at Southern Illinois at Fastern Kentucky at Tennessee Tech at UT Martin at Davton at Eastern Illinois vs. Tennessee Tech vs. Davton at Tennessee Tech at Tennessee Tech vs Austin Peay at UT Martin vs. Tennessee State vs. Southern Illinois vs. Tennessee Tech at Austin Peay at Jacksonville State vs. UT Martin at Tennessee State Eastern Kentuckv at Eastern Illinois vs. Tennessee Tech at Southern Illinois at Southern Illinois

Sept. 10, 2022

PERFORMANCE LISTS

at Lindenwood	Nov. 22, 2003	Andrew Goodenough	407	vs. Jacksonville State
vs. Tennessee Tech	Sept. 11, 2004	Andrew Goodenough	269	at Bowling Green
vs. Eastern Kentucky	Sept. 18, 2004	Andrew Goodenough	304	at Central Michigan
at Montana	Sept. 25, 2004	Andrew Goodenough	327	vs. Samford
vs. Lindenwood	Oct. 2, 2004	Andrew Goodenough	321	at Eastern Illinois
at Eastern Kentucky	Oct. 16, 2004	Andrew Goodenough	339	vs. Eastern Kentucky
at Tennessee Tech	Oct. 23, 2004	Andrew Goodenough	263	at Murray State
	Nov. 6, 2004	Andrew Goodenough	292	at Tennessee State
	Nov. 13, 2004	Andrew Goodenough	250	vs. Tennessee Tech
	Sept. 10, 2005	Mike Haley	275	at Kent State
<u>Opponent</u>	Nov. 19, 2005	Mike Haley	285	at Tennessee Tech
vs. Truman State	Oct. 27, 2007	Houston Lillard	252	at UT Martin
at Central Missouri	Nov. 3, 2007	Houston Lillard	265	vs. Austin Peay
vs. Murray State	Aug. 28, 2008	Houston Lillard	387	vs. Southwest Baptist
vs. Missouri State	Sept. 20, 2008	Houston Lillard	331	vs. Missouri State
vs. Northern Iowa	Sept. 6, 2014	Kyle Snyder	269	at Kansas
at Delta State	Sept. 27, 2014	Kyle Snyder	269	at UT Martin
vs. Northwest Missouri	Nov. 15, 2014	Kyle Snyder	334	vs. Austin Peay
vs. Truman State	Sept. 24, 2016	Jesse Hosket	257	at Murray State
at Mississippi College	Oct. 8, 2016	Jesse Hosket	291	at Eastern Kentucky
vs. Delta State	Sept. 9, 2017	Jesse Hosket	251	at Dayton
at Delta State	Oct. 21, 2017	Jesse Hosket	348	at Austin Peay
at Southwest Baptist	Sept. 8, 2018	Daniel Santacaterina		vs. Dayton
at Truman State	Oct. 6, 2018	Daniel Santacaterina	395	at Tennessee Tech
vs. Southwest Baptist	Oct. 13, 2018	Daniel Santacaterina	344	vs. Austin Peay
vs. Pittsburg State	Oct. 27, 2018	Daniel Santacaterina		at UT Martin
at Truman State	Nov. 3, 2018	Daniel Santacaterina		vs. Tennessee State
vs. Missouri Western	Sept. 21, 2019	Daniel Santacaterina		vs. West Virginia State
vs. Lincoln	Nov. 2, 2019	Daniel Santacaterina		at Tennessee State
vs. Southwest Baptist	Nov. 9, 2019	Daniel Santacaterina		vs. Eastern Kentucky
vs. Northwest Missouri	Feb. 28, 2021	Andrew Bunch	302	at Eastern Illinois
at Pittsburg State	Mar. 28, 2021	Andrew Bunch	259	vs. Tennessee Tech
at Washburn	Sept. 10, 2022	Paxton DeLaurent	332	at Southern Illinois
at Missouri Western	Sept. 17, 2022	Paxton DeLaurent	309	vs. Nicholls
vs. Central Missouri	Sept. 24, 2022	Paxton DeLaurent	252	vs. Central Arkansas
vs. Southern Illinois	Oct. 1, 2022	Paxton DeLaurent	312	at Lindenwood
at Austin Peay	Oct. 8, 2022	Paxton DeLaurent	266	vs. Tennessee Tech
vs. Tennessee Tech	Oct. 29, 2022	Paxton DeLaurent	375	vs. Eastern Kentucky
vs. Tennessee State	Nov. 26, 2022	Paxton DeLaurent	277	at Montana
at Southern Illinois	Sept. 9, 2023	Paxton DeLaurent	267	vs. Lindenwood
vs. Austin Peay	Sept. 16, 2023	Paxton DeLaurent	251	vs. Southern Illinois
vs. Middle Tennessee	Sept. 23, 2023	Paxton DeLaurent	358	at Eastern Kentucky
vs. Illinois State	Oct. 7, 2023	Paxton DeLaurent	262	at Central Arkansas
vs. Tennessee Tech	Oct. 14, 2023	Paxton DeLaurent	257	vs. Eastern Illinois
at UT Martin				
at Southern Illinois	Top 20 Single-Ga	ame Rushing Yards		
vs. Missouri State	_			_
vs. Murray State	<u>Date</u>		<u>Yards</u>	Opponent
at Eastern Michigan	Nov. 19, 2022	Geno Hess	317	vs. Murray State
at Missouri State	Sept. 15, 2018	Marquis Terry	311	at Southern Illinois
vs. Tennessee State	Nov. 6, 2010	Henry Harris	293	vs. Southwest Baptist
at UT Martin	Oct. 1, 2022	Geno Hess	276	at Lindenwood
vs. Eastern Illinois	Nov. 8, 1969	Al Holmes	254	vs. Truman State
at Eastern Kentucky	Sept. 23, 1989	Brian Lattimore	241	at Northwest Missouri
vs. Samford	Sept. 3, 1992	Kelvin Anderson	222	vs. Murray State
at Samford	Oct 2 2015	Tromano McCullough	220	ve Murray State

Tremane McCullough 220

216

212

Curtis Cooper

Timmy Holloman

Oct. 8, 2022 Oct. 29, 2022	Ryan Flournoy Ryan Flournoy	256
Nov. 26, 2022	Ryan Flournoy	161
Sept. 9, 2023	Damoriea Vick	101
Sept. 23, 2023	Damoriea Vick	135
Oct. 21, 2023	Ryan Flournoy	203
001. 21, 2023	Ryall Floutiloy	203
250-Yard Passir	ng Games (Since 1973	3)
<u>Date</u>	<u>Player</u>	<u>Yards</u>
Oct. 13, 1973	Lance Brune	301
Nov. 17, 1973	Lance Brune	271
Sept. 1, 1979	Joe Young	253
Oct. 4, 1980	Joe Young	323
Oct. 16, 1982	Jim Prestwood	282
Sept. 24, 1983	Jim Prestwood	287
Oct. 26, 1985	Jeff Brown	333
Nov. 16, 1985	Jeff Brown	372
Aug. 30, 1986	Jeff Brown	307
Sept. 27, 1986	Jeff Brown	296
Sept. 26, 1987	Jeff Brown	273
Oct. 24, 1987	Jeff Brown	304
Oct. 8, 1988	Jim Eustice	266
Nov. 12, 1988	Jim Eustice	277
Sept. 30, 1989	Jim Eustice	273
Oct. 21, 1989	Jim Eustice	339
Oct. 28, 1989	Jim Eustice	275
Nov. 11, 1989	Jim Eustice	268
Sept. 1, 1990	Jason Liley	266
Sept. 22, 1990	Jason Liley	316
Sept. 29, 1990	Jason Liley	349 307
Oct. 13, 1990 Oct. 27, 1990	Jason Liley Jason Liley	359
Nov. 3, 1990	Jason Liley	261
Aug. 31, 1990	Jason Liley	256
Sept. 28, 1991	Jason Liley	275
Oct. 12, 1991	Eric Cohoon	283
Oct. 19, 1991	Eric Cohoon	250
Sept. 12, 1992	Jason Liley	270
Sept. 26, 1992	Jason Liley	256
Oct. 24, 1992	Jason Liley	288
Nov. 14, 1992	Jason Liley	317
Oct. 7, 1995	Shane Kennedy	314
Oct. 30, 1999	Rashad West	260
Sept. 8, 2001	Jeromy McDowell	391
Sept. 15, 2001	Jeromy McDowell	322
Oct. 20, 2001	Jeromy McDowell	303
Sept. 14, 2002	Jack Tomco	298
Sept. 21, 2002	Jack Tomco	297
Oct. 5, 2002	Jack Tomco	300
Oct. 12, 2002	Jack Tomco	429
Oct. 19, 2002	Jack Tomco	260
Nov. 9, 2002	Jack Tomco	283
Nov. 16, 2002	Jack Tomco	358
Sept. 27, 2003	Jack Tomco	291
Oct. 18, 2003	Jack Tomco	352
Nov. 15, 2003	Jack Tomco	353

Oct. 1, 2022

Oct. 8, 2022

Johnny King

Ryan Flournoy

126

101

Oppo vs. Truman at Central Mis vs. Murray vs. Missouri vs. Northern at Delta vs. Northwest Mis vs. Truman at Mississippi Co vs. Delta at Delta at Southwest Ba at Truman vs. Southwest Ba vs. Pittsburg at Truman vs. Missouri We vs. Li vs. Southwest Ba vs. Northwest Mis at Pittsburg at Wash at Missouri We vs. Central Mis vs. Southern II at Austin vs. Tennessee vs. Tennessee at Southern II vs. Austin vs. Middle Tenne vs. Illinois vs. Tennessee at UT M at Southern II vs. Missouri vs. Murray at Eastern Mich at Missouri vs. Tennessee at UT M vs. Eastern II at Eastern Kent vs. San at Samford at Eastern Kentucky at Tennessee Tech

FOLLOW THE REDHAWKS AT SEMOREDHAWKS.COM

Oct. 3, 2015

Oct. 6, 2001

Oct. 28, 2006

vs. Murray State

vs. UT Martin

at Murray State

PERFORMANCE LISTS

Nov. 12, 2011	Matt Scheible	209
Oct. 22, 2022	Geno Hess	207
Oct. 31, 2002	Kelvin Anderson	207
Sept. 25, 2021	Geno Hess	205
Sept. 8, 2007	Timmy Holloman	203
Sept. 8, 2018	Marquis Terry	202
Nov. 12, 2022	Geno Hess	198
Sept. 25, 2010	Henry Harris	196
Oct. 30, 1993	Kelvin Anderson	196
Sept. 15, 2001	Curtis Cooper	194

Top 20 Single-Game Receiving Yards

<u>Date</u> Oct. 27, 2018	<u>Player</u> Kristian Wilkerson	<u>Yards</u> 263
Oct. 29, 2022	Ryan Flournoy	256
Nov. 9, 2019	Kristian Wilkerson	254
Oct. 4, 1969	Art Miller	211
Aug. 28, 2008	Miles Edwards	204
Oct. 21, 2023	Ryan Flournoy	203
Nov. 16, 2002	Willie Ponder	195
Sept. 8, 2001	Adrian Sanders	190
Nov. 9, 2002	Willie Ponder	185
Oct. 26, 1985	David Jackson	181
Sept. 27, 2014	Peter Lloyd	179
Nov. 11, 1989	Farron Harley	178
Sept. 22, 2001	Willie Ponder	175
Mar. 28, 2021	Zack Smith	173
Sept. 6, 2014	Paul McRoberts	173
Sept. 29, 1973	Ed Slaughter	173
Sept. 15, 2001	Willie Ponder	170
Oct. 3, 2015	Paul McRoberts	169
Nov. 10, 1984	David Jackson	165
Oct. 13, 2018	Jerrick Orr	163

Top 20 Single-Game Passing Yards

<u>Date</u> Oct. 12, 2002	<u>Player</u> Jack Tomco Andrew Goodenough	<u>Yards</u> 429
Nov. 22, 2003 Oct. 6, 2018	Daniel Santacaterina	
Sept. 8, 2001	Jeromy McDowell	391
Aug. 28, 2008	Houston Lillard	387
Oct. 27, 2018	Daniel Santacaterina	386
Oct. 29, 2022	Paxton DeLaurent	375
Nov. 16, 1985	Jeff Brown	372
Oct. 27, 1990	Jason Liley	359
Sept. 23, 2023	Paxton DeLaurent	358
Nov. 16, 2002	Jack Tomco	358
Nov. 15, 2003	Jack Tomco	353
Oct. 18, 2003	Jack Tomco	352
Sept. 29, 1990	Jason Liley	349
Oct. 21, 2017	Jesse Hosket	348
Oct. 13, 2018	Daniel Santacaterina	344
Oct. 16, 2004	Andrew Goodenough	339
Oct. 21, 1989	Jim Eustice	339
Nov. 15, 2014	Kyle Snyder	334
Oct. 26, 1985	Jeff Brown	333

vs. Jacksonville State at Northwestern State vs. UT Martin vs. Tennessee State vs. Southwest Baptist vs. Dayton at Eastern Illinois vs. Tennessee Tech at Austin Peay vs. Missouri State

Opponent at UT Martin vs. Eastern Kentucky vs. Eastern Kentucky at Evansville vs. Southwest Baptist at Tennessee Tech vs. Samford at Southern Illinois at Eastern Kentucky vs. Northwest Missouri at UT Martin vs. Lincoln at Illinois State vs. Tennessee Tech at Kansas at Evansville vs. Missouri State vs. Murray State vs. Lincoln vs. Austin Peay

Opponent at UT Martin vs. Jacksonville State at Tennessee Tech at Southern Illinois vs. Southwest Baptist at UT Martin vs. Eastern Kentucky vs. Truman State at Missouri Western at Eastern Kentucky vs. Samford at Tennessee Tech at Eastern Kentucky at Pittsburg State at Austin Peay vs. Austin Peay vs. Eastern Kentucky at Truman State vs. Austin Peav vs. Northwest Missouri

Longest Rushing Plays

Date	Player	Yards
Oct. 5, 2013	Lewis Washington	99 (TD)
Sept. 3, 1992	Kelvin Anderson	96 (TD)
Sept. 8, 2018	Marquis Terry	95 (TD)
Oct. 1, 2022	Geno Hess	84 (TD)
Nov. 8, 2003	Jamel Oliver	82 (TD)
Oct. 31, 2015	Tremane McCullough	81 (TD)
Sept. 19, 2015	Tay Bender	80 (TD)
Oct. 25, 2003	Chaun Tate	80 (TD)
Sept. 28, 2002	Keiki Misipeka	78 (TD)
Sept. 30, 2017	Cameron Sanders	77 (TD)
Oct. 28, 2006	Timmy Holloman	76 (TD)
Sept. 18, 2021	Q'Nairies Andersor	n 75 (TD)
Nov. 6, 1999	Broderick Benson	75 (TD)
Sept. 15, 2018	Marquis Terry	74 (TD)
Nov. 19, 2022	Geno Hess	73 (TD)
Nov. 2, 2019	Geno Hess	73 (TD)
Oct. 1, 2011	Matt Scheible	71 (TD)
Longest Receptions		

<u>Date</u>	<u>Player</u>	<u>Yards</u>
Oct. 8, 1983	David Stewart	94 (TD)
Nov. 10, 2001	Adrian Sanders	93
Oct. 21, 2023	Ryan Flournoy	89 (TD)
Oct. 15, 2011	Spencer Davis	82
Oct. 19, 2019	Kristian Wilkerson	80 (TD)
Aug. 28, 2008	Miles Edwards	80 (TD)
Nov. 5, 2005	T.J. Milcic	80 (TD)
Sept. 22, 2001	Willie Ponder	80 (TD)
Oct. 12, 2013	D.J. Foster	78 (TD)
Nov. 22, 2003	Brandon Amick	76
Sept. 21, 2013	Paul McRoberts	75 (TD)
Nov. 14, 2009	Chantae Ahamefule	75 (TD)
Apr. 3, 2021	Rashaan Palmer	74 (TD)
Sept. 8, 2018	Zack Smith	73 (TD)
Oct. 30, 2004	Antonio Scaife	73
Oct. 24, 1998	Corey Williams	73 (TD)

Longest Kickoff Returns

<u>Date</u>	<u>Player</u>	<u>Yards</u>
Nov. 14, 2015	Cameron Sanders	99 (TD)
Sept. 24, 2022	Dalyn McDonald	97 (TD)
Nov. 17, 2018	Zion Custis	97 (TD)
Oct. 12, 1985	David Jackson	97 (TD)
Nov. 3, 1979	Keith Hubbard	96 (TD)
Sept. 23, 2017	Cameron Sanders	93 (TD)
Oct. 29, 2016	Cameron Sanders	93 (TD)
Oct. 19, 2013	Spencer Davis	93 (TD)
Nov. 6, 2004	Romae Rucker	85 (TD)
Oct. 30, 2021	Shabari Davis	86 (TD)
Sept. 27, 2008	Jacob McKinley	85
Sept. 3, 2009	Jacob McKinley	80
Sept. 23, 2000	Curtis Cooper	79
Oct. 16, 2010	Henry Harris	71

Opponent at Tennessee State vs. Murray State vs. Dayton at Lindenwood vs. Tennessee State vs. Tennessee Tech at Indiana State vs. Murray State at Middle Tennessee vs. Eastern Kentucky at Murray State at Missouri vs. Eastern Illinois at Southern Illinois vs. Murray State at Tennessee State vs. Eastern Illinois

Opponent vs. Truman State vs. Quincy at Tennessee Tech at Eastern Kentucky at Jacksonville State vs. Southwest Baptist at UT Martin at Illinois State vs. Murray State vs. Jacksonville State vs. Southern Illinois vs. Murray State at UT Martin vs. Dayton vs. UT Martin at Missouri State

PERFORMANCE LISTS

78 76

75

74

73

73

72

71

71

71

71

vs. Tennessee Tech

vs. Eastern Illinois

at Murray State

at Missouri State

vs. Missouri S&T

at Eastern Illinois

vs. UT Martin

vs. Jacksonville State

vs. Jacksonville State

at Arkansas

vs. Samford

Longest Punt Returns

Date	Player	Yards
Date	Player	Tarus
1962	Lyman Brown	86 (TD)
Sept. 22, 2001	Curtis Cooper	70 (TD)
Oct. 31, 2015	Paul McRoberts	69 (TD)
Sept. 9, 2000	Curtis Cooper	66 (TD)
Oct. 28, 2023	Dalyn McDonald	65 (TD)
Aug. 28, 2014	Spencer Davis	61
Nov. 1, 2003	Antonio Scaife	58
Sept. 7, 2019	Zack Smith	52
Nov. 16, 2019	Shabari Davis	46 (TD)
Sept. 6, 2003	Antonio Scaife	45
Oct. 5, 2002	Chris NesSmith	44 (TD)

Longest Interception Returns

<u>Date</u>	<u>Player</u>	<u>Yards</u>
Sept. 22, 2012	Branden Spann	100 (TD)
Sept. 8, 2007	Eddie Calvin	100 (TD)
Nov. 10, 2018	Justin Swift	76 (TD)
Sept. 9, 2023	Henry Pickens III	72 (TD)
Oct. 10, 2009	Bryan Blanfort	69 (TD)
Oct. 16, 2010	Tylor Brock	67
Sept. 17, 2005	Kellin White	64 (TD)
Sept. 8, 2012	Tylor Brock	64
Oct. 25, 2014	DeMichael Jackso	on, 63
	Travis Sanders, Da	avid Coley
Sept. 9, 2006	Todshon Jones	63
Aug. 28, 2008	Eddie Calvin	62
Nov. 23, 2019	Zach Hall	61 (TD)
Oct. 30, 2004	Kellin White	61 (TD)

Longest Fumble Returns

<u>Date</u>	<u>Player</u>	<u>Yards</u>
Oct. 27, 2012	Branden Spann	98 (TD)
Sept. 16, 2000	Rodney Woodall	80 (TD)
Aug. 31, 1995	Greg Klund	80 (TD)
Oct. 5, 2013	Cantrell Andrews	68 (TD)
Nov. 10, 2018	Justin Swift	60 (TD)
Dec. 4, 2010	Taylor West	59
Nov. 4, 2023	Bryce Norman	46 (TD)
Nov. 10, 2007	Victor Anderson	45 (TD)
Sept. 27, 2003	Brandon Bohnert	45
Nov. 10, 2007	Nick Stauffer	44
Sept. 7, 2013	Cantrell Andrews	43
Sept. 12, 1998	Jeremy Atwell	39 (TD)
Dec. 1, 2018	Demarcus Rogers	33 (TD)
Aug. 29, 2002	Nate Johnston	33
Sept. 17, 2011	Ben Kargbo	24
Nov. 12, 2005	Justin Komondorea	s 23

Longest Punts

<u>Date</u>	<u>Player</u>	<u>Yards</u>	<u>Opponent</u>
Oct. 4, 2003	David Simonhoff	83	vs. Eastern Illinois
Oct. 30, 2004	David Simonhoff	82	vs. UT Martin
Sept. 29, 2005	David Simonhoff	80	at Samford

<u>Opponent</u>
s. Northwest Missouri
at Illinois State
vs. Tennessee Tech
at Southern Illinois
at Nicholls
vs. Missouri Baptist
at UT Martin
at Montana State
at Eastern Illinois
vs. Southern Illinois
vs. Tennessee State

v

<u>Opponent</u>
vs. Tennessee Tech
vs. Southwest Baptist
at Murray State
vs. Lindenwood
vs. Austin Peay
at Austin Peay
at Missouri State
vs. Mars Hill College
at Eastern Kentucky
vs. Missouri S&T
vs. Southwest Baptist
vs. Murray State

vs. UT Martin

Opponent at Austin Peay vs. Illinois State vs. Southern Illinois at Tennessee State at Murray State at Eastern Washington vs. Robert Morris at Missouri State at Samford at Missouri State at Ole Miss vs. Indiana State at Weber State vs. Arkansas-Monticello at Purdues vs. Tennessee State

Oct. 14, 2017	Jake Reynolds
Oct. 30, 2021	Zach Haynes
Oct. 14, 2006	David Simonhoff
Oct. 23, 2004	David Simonhoff
Nov. 10, 2007	Doug Spada
Sept. 25, 2004	David Simonhoff
Nov. 12, 2011	Joe Vucic
Oct. 20, 2018	Jake Reynolds
Sept. 9, 2006	David Simonhoff
Oct. 30, 2004	David Simonhoff
Oct. 2, 2004	David Simonhoff

Longest Field Goals

<u>Date</u>	<u>Player</u>	<u>Yards</u>	<u>Opponent</u>
1975	Mike Wood	61	vs. Lincoln
Sept. 7, 2019	Kendrick Tiller	55	at Montana State
Oct. 4, 2014	Ryan McCrum	55	vs. Tennessee State
Oct. 22, 2022	DC Pippin	54	at Northwestern State
Sept. 20, 2014	Ryan McCrum	54	vs. Southeastern La.
Sept. 2, 2010	Drew Geldbach	53	at Ball State
Sept. 26, 2009	Doug Spada	53	at UT Martin
Oct. 11, 2014	Ryan McCrum	52	at Murray State
Oct. 22, 2016	Ryan McCrum	51	at Tennessee Tech
Oct. 18, 2014	Ryan McCrum	51	vs. Eastern Illinois
Nov. 6, 2004	Derek Kutz	51	at Tennessee State
Sept. 10, 2022	DC Pippin	50	at Southern Illinois
Oct. 8, 2016	Ryan McCrum	50	at Eastern Kentucky
Oct. 31, 2015	Ryan McCrum	50	vs. Tennessee Tech
Oct. 29, 2011	Drew Geldbach	50	at UT Martin
Oct. 20, 2007	Doug Spada	50	vs. Murray State
Sept. 8, 2007	Doug Spada	49	vs. Southwest Baptist
Oct. 27, 2012	Drew Geldbach	49	at Austin Peay
Tackles			

<u>Date</u>	<u>Player</u>	<u>Tackles</u>	<u>Opponent</u>
Oct. 16, 1982	Wayne James	27	vs. Northern Iowa
Oct. 24, 1987	Ken Miller	23	at Southwest Baptist
Sept. 1, 2018	Zach Hall	22	at Arkansas State
Sept. 12, 1992	Joe Divis	22	at Southern Illinois
Oct. 25, 2008	Nick Stauffer	21	vs. Tennessee State
Nov. 8, 2008	Nick Stauffer	20	at Murray State
Sept. 29, 2007	Adam Casper	20	vs. Eastern Illinois
Oct. 7, 2006	Adam Casper	20	at Eastern Illinois
Oct. 28, 2000	Ricky Farmer	20	vs. UT Martin
Sept. 16, 2000	Isaac Powell	20	vs. Illinois State
Sept. 9, 2000	Joe Williams	20	at Southern Illinois

Passing Attempts

<u>Date</u>	<u>Player</u>	<u>Attempts</u>	<u>Opponent</u>
Sept. 10, 2005	Mike Haley	61	at Kent State
Oct. 16, 2004	Andrew Goodenough	57	vs. Eastern Kentucky
Nov. 6, 2004	Andrew Goodenough	54	at Tennessee State
Sept. 18, 2004	Andrew Goodenough	50	at Central Michigan
Nov. 26, 2022	Paxton DeLaurent	49	at Montana
Oct. 2, 2004	Andrew Goodenough	49	at Eastern Illinois

FOLLOW THE REDHAWKS AT SEMOREDHAWKS.COM

PERFORMANCE LISTS

Nov. 13, 2004	Andrew Goodenough	48	vs. Tennessee Tech
Nov. 19, 2005	Mike Haley	47	at Tennessee Tech
Nov. 11, 2000	Rashad West	47	at Missouri State
Oct. 7, 2023	Paxton DeLaurent	46	at Central Arkansas
Sept. 16, 2023	Paxton DeLaurent	46	vs. Southern Illinois
Oct. 29, 2022	Paxton DeLaurent	46	vs. Eastern Kentucky

Rushing Attempts

<u>Date</u>	<u>Player</u>	<u>Attempts</u>	<u>Opponent</u>
Oct. 30, 1993	Kelvin Anderson	40	at Austin Peay
Mar. 14, 2021	Geno Hess	37	vs. Austin Peay
Nov. 6, 2010	Henry Harris	35	vs. Southwest Baptist
Oct. 16, 2010	Henry Harris	35	at Austin Peay
Nov. 17, 2007	Elton Peterson	33	vs. Jacksonville State
Sept. 15, 2007	Timmy Holloman	33	vs. Indiana State
Sept. 25, 2010	Henry Harris	32	vs. Tennessee Tech
Sept. 30, 2017	Marquis Terry	31	vs. Eastern Kentucky
Oct. 29, 2005	Timmy Holloman	31	vs. Murray State
Oct. 22, 2005	Timmy Holloman	31	at Eastern Kentucky
Oct. 6, 2001	Curtis Cooper	31	vs. UT Martin
Nov. 6, 2010 Oct. 16, 2010 Nov. 17, 2007 Sept. 15, 2007 Sept. 25, 2010 Sept. 30, 2017 Oct. 29, 2005 Oct. 22, 2005	Henry Harris Elton Peterson Timmy Holloman Henry Harris Marquis Terry Timmy Holloman Timmy Holloman	35 33 33 32 31 31 31	vs. Southwest Bapti at Austin Pea vs. Jacksonville Stat vs. Indiana Stat vs. Tennessee Teo vs. Eastern Kentuck vs. Murray Stat at Eastern Kentuck

Longest Return on Blocked Field Goal

<u>Date</u>	<u>Player</u>	<u>Yards</u>	<u>Opponent</u>
Oct. 20, 2018	Bydarrius Knighten	85 (TD)	vs. Jacksonville State

RECORD BOOK UPDATE

R

4,942

3,392

3,066

2,773

2,595

2,424

2,401

2,305

2,266

1,996

839 637

636 545 532

6.63 5.97

5.89

5.57

5.56

5.52

5.40

5.36

5.33

5.20

5.20

9.

10.

Rus	hing Yards (Career)
1.	Geno Hess, 2018-pr.
2.	Kelvin Anderson, 1992-94
3.	Walter Smallwood, 1965-68
4.	Henry Harris, 2008-10
5.	Matt Scheible, 2008-11
6.	Timmy Holloman, 2005-08
7.	Brian Lattimore, 1985-89
8.	Marquis Terry, 2017-18
9.	Richard Attig, 1970-73
10.	DeMichael Jackson, 2012-14
Rus	hing Attempts (Career)
1.	Geno Hess, 2018-pr.
2.	Walter Smallwood, 1965-68
3.	Kelvin Anderson, 1992-94
4.	Matt Scheible, 2008-11
5.	Henry Harris, 2008-10
6.	Timmy Holloman, 2005-08
7.	Richard Attig, 1970-73
8.	Brian Lattimore, 1985-89
9.	Marquis Terry, 2017-18
10.	DeMichael Jackson, 2012-14
Rus	hing Touchdowns (Career)
1.	Geno Hess, 2018-pr.
2.	Walter Smallwood, 1965-68
3.	Henry Harris, 2008-10
4.	Brian Lattimore, 1985-89
5.	Timmy Holloman, 2005-08
6.	Kelvin Anderson, 1992-94
7.	Matt Scheible, 2008-11
8.	Marquis Terry, 2017-18
9.	Bobby Everage, 1974-75
	Richard Attig, 1970-73
Rus	hing Yards Per Carry (Career)
Mini	mum 150 Attempts
1.	Dione Tyler, 1994-95
2.	
3.	Geno Hess, 2018-pr.

- 4. Al Holmes, 1969-70
- 5. Curtis Cooper, 2000-01
- 6. Tremane McCullough, 2015-16
- 7. DeMichael Jackson, 2012-14 8. Jack Gokin, 1974-77
- 9. Kelvin Anderson, 1992-94
- 10. Marquis Terry, 2017-18
- Henry Harris, 2008-10

Rus	hing Yards Per Game (Career)	
Min	imum 20 Games	
1.	Marquis Terry, 2017-18	96.0
2.	Geno Hess, 2018-pr.	89.8
3.	Henry Harris, 2008-10	84.0
4.	Timmy Holloman, 2005-08	69.3
5.	DeMichael Jackson, 2012-14	64.4
6.	Tremane McCullough, 2015-16	63.1
7.	Scott Lathrop, 2011-13	61.6
8.	Corey Kinsey, 2001-03	61.0
9.	Matt Scheible, 2008-11	59.0
10.	Curtis Cooper, 2000-01	57.4
Mos	at 100-Yard Games (Career)	
1.	Geno Hess, 2018-pr.	22
2.	Kelvin Anderson, 1992-94	14
3.	Henry Harris, 2008-10	11
	Marquis Terry, 2017-18	10
5.	DeMichael Jackson, 2012-14	9
	Levi Terrell, 2011-12	9
	Timmy Holloman, 2005-08	9
	Brian Lattimore, 1985-89	9
	Richard Attig, 1970-73	9
10.	Matt Scheible, 2008-11	7
	st 200-Yard Games (Career)	
1.	Geno Hess, 2018-pr.	4
2.	Marquis Terry, 2017-18	2
	Timmy Holloman, 2005-08	2
	Kelvin Anderson, 1992-94	2
5.	Tremane McCullough, 2015-16	1
	Levi Terrell, 2011-12	1
	Matt Scheible, 2008-11	1
	Henry Harris, 2008-10	1
	Curtis Cooper, 2000-01	1
	Brian Lattimore, 1985-89	1
	Al Holmes, 1969-70	1
	s Completion Percentage (Career)	
1.	imum 150 Attempts	62.4
1. 2.	Paxton DeLaurent, 2022-pr. Jack Tomco, 2002-03	62.4 62.2
2. 3.	Dante Vandeven, 2015-16	61.4
3. 4.		60.7
4. 5.	Andrew Goodenough, 2003-04	60.2
6.	Jason Liley, 1989-92	58.2
7.	Daniel Santacaterina, 2018-19	58.1
8.	Kyle Snyder, 2013-14	57.6

Pass	Efficiency	Percentage	(Career)
Minin	num 150 At	ttempts	

Mini	mum 150 Attempts	
1.	Paxton DeLaurent, 2022-pr.	141.3
	Jack Tomco, 2002-03	141.3
3.	Kyle Snyder, 2013-14	134.9
4.	Daniel Santacaterina, 2018-19	132.9
5.	Eric Cohoon, 1990-91	127.6
6.	Houston Lillard, 2006-08	126.4
7.	Dante Vandeven, 2015-16	121.6
8.	Jim Eustice, 1988-89	121.3
9.	Scott Lathrop, 2011-13	119.4
10.	Jeromy McDowell, 2001-03	119.2
	rage Yards Per Pass (Career)	
	mum 150 Attempts	
1.	Jack Tomco, 2002-03	8.0
0	Greg Brune, 1964-67	7.8
3.	Greg Schroeder, 1966-69	7.6
4.	Paxton DeLaurent, 2022-pr.	7.5
0	Kyle Snyder, 2013-14	7.5
6.	Houston Lillard, 2006-08	7.3
7.	Daniel Santacaterina, 2018-19	7.2
8. 9.	Jim Eustice, 1988-89	7.1 7.0
9. 10.	Jeff Brown, 1983-87 Deebed West, 1999, 01	7.0 6.9
10.	Rashad West, 1999-01 Joe Young, 1979-81	6.9 6.9
	Eric Cohoon, 1990-91	6.9
	Enc concon, 1990-91	0.9
	ts Scored (Career)	
1.	Geno Hess, 2018-pr.	378
2.	Derek Kutz, 2001-04	262
3.	Mike Wood, 1974-77	258
4.	Ryan McCrum, 2013-16	241
5.	Walter Smallwood, 1965-68	216
6.	Ed Hotz, 1978-81	213
7.	Kristian Wilkerson, 2015-19	200
8.	Drew Geldbach, 2010-12	190
9.	Paul McRoberts, 2012-15	180
	Henry Harris, 2008-10	180
Tou	chdowns (Career)	
1.	Geno Hess, 2018-pr.	63
2.	Walter Smallwood, 1965-68	36
3.	Kristian Wilkerson, 2015-19	33
4.	Paul McRoberts, 2012-15	30
	Henry Harris, 2008-10	30
6.	Timmy Holloman, 2005-08	29
7.	Brian Lattimore, 1985-89	28
8.	Willie Ponder, 2001-02	20
8. 9.	Kelvin Anderson, 1992-94	27
9. 10.	Marguis Terry, 2017-18	23
10.	Marquis reiry, 2017-10	22

Matt Scheible, 2008-11

Bobby Brune, 1998-01

Houston Lillard, 2006-08

57.3

57.2

22

RECORD BOOK UPDATE

All-F	Purpose Yardage (Career)	
Rusł	ning, Receiving, Return Yardage	
1.	Geno Hess, 2018-pr.	5,337
2.	Spencer Davis, 2010-14	4,919
3.	Kelvin Anderson, 1992-94	4,173
4.	Walter Smallwood, 1965-68	3,577
5.	Jamel Oliver, 2002-05	3,572
6.	Kristian Wilkerson, 2015-19	3,540
7.	David Jackson, 1983-86	3,494
8.	Darrell Philon, 1988-91	3,443
9.	Curtis Cooper, 2000-01	3,365
10.	Henry Harris, 2008-10	3,287
	(les for Loss (Career)	
	: Statistics for TFL have been kept	
	istently since 1993.	
1.	Angel Rubio, 1993-97	44.0
2. 3.	Zach Hall, 2016-19	40.0 40.0
3. 4.	James Jennette, 1999-02 Justin Swift, 2016-19	40.0 37.0
4. 5.	Kendall Donnerson, 2014-17	37.0 34.5
5. 6.	Ricky Farmer, 2000-03	34.5 33.0
0. 7.	Chad Meredith, 2013-17	29.5
7. 8.	Ryan Roth, 2000-03	29.5 29.0
9.	Roper Garrett, 2012-16	23.0
10.	Omardrick Douglas, 2016-21	26.5
10.	Troy Baglio, 1995-98	26.0
	Corey Mathis, 2000-01	26.0
	O.J. Turner, 2001-04	24.0
14	Edgar Jones, 2003-06	24.0
15.	Jeremy Atwell, 1998-99	22.0
16.	Keandre Booker, 2019-pr.	21.0
	Brian Burton, 1992-96	21.0
18.	Travis Sanders, 2012-16	19.5
	Doug Berg, 1990-94	19.0
20.	Justin Komondoreas, 2004-05	18.5
21.	Adam Jones, 2001-04	18.0
	Mike Miller, 2001-05	18.0
Deer	ing Yards (Career)	
Pass 1.	Jason Liley, 1989-92	6 170
ı. 2.	Jason Liley, 1989-92 Jeff Brown, 1983-87	6,179 5 952
		5,853
3.	Daniel Santacaterina, 2018-19	5,291
4.	Jack Tomco, 2002-03	4,946
5.	Matt Scheible, 2008-11	4,841

2000-03	33.0	0.	
, 2013-17	29.5	10	Greg B
0-03	29.0	10.	Jesse
2012-16	27.5		
glas, 2016-21	26.5		l Offens
95-98	26.0	Rusl	hing and
2000-01	26.0	1.	Matt S
01-04	24.0	2.	Jeff Br
003-06	24.0	3.	Daniel
1998-99	22.0	4.	Jason
er, 2019-pr.	21.0	5.	Jack T
992-96	21.0		Lance
, 2012-16	19.5	7.	Paxto
0-94	19.0	8.	Bobby
oreas, 2004-05	18.5	9.	Greg B
001-04	18.0	10.	Jesse
01-05	18.0		
er)			
9-92	6,179		
3-87	5,853		
0.07	0,000		

4,808

4,476

4,210

4,155

4,124

	•	
1.	Jason Liley, 1989-92	530
2.	Jeff Brown, 1983-87	445
3.	Daniel Santacaterina, 2018-19	424
4.	Matt Scheible, 2008-11	417
5.	Jack Tomco, 2002-03	386
6.	Paxton DeLaurent, 2022-pr.	369
7.	Jesse Hosket, 2016-17	351
	Bobby Brune, 1998-01	351
9.	Lance Brune, 1970-73	350
10.	Andrew Goodenough, 2003-04	349
Mos	t Touchdown Passes (Career)	
1.	Daniel Santacaterina, 2018-19	46
2.	Jeff Brown, 1983-87	45
3.	Jack Tomco, 2002-03	37
4.	Matt Scheible, 2008-11	36
5.	Paxton DeLaurent, 2022-pr.	30
	Lance Brune, 1970-73	30
	Jason Liley, 1989-92	30
8.	Kyle Snyder, 2013-14	29
	Greg Brune, 1964-67	29
10.	Jesse Hosket, 2016-17	26
Tota	l Offense Yardage (Career)	
Rusl	hing and Passing Yardage	
1.	Matt Scheible, 2008-11	7,436

1.	Matt Scheible, 2008-11	7,436
2.	Jeff Brown, 1983-87	5,935
З.	Daniel Santacaterina, 2018-19	5,633
4.	Jason Liley, 1989-92	5,764
5.	Jack Tomco, 2002-03	4,861
	Lance Brune, 1970-73	4,861
7.	Paxton DeLaurent, 2022-pr.	4,839
8.	Bobby Brune, 1998-01	4,278
9.	Greg Brune, 1964-67	4,250
10.	Jesse Hosket, 2016-17	4,126

7.

6. Lance Brune, 1970-73


8. Greg Brune, 1964-67

9. Jesse Hosket, 2016-17

10. Bobby Brune, 1998-01

Paxton DeLaurent, 2022-pr.

GAME SUMMARIES



FANE #16 Kansas State 45, #11 Southeast Missouri O

September 2, 2023 | Bill Snyder Family Stadium | Manhattan, Kan.

MANHATTAN, Kan. - #16 Kansas State used a 28-point second quarter to power by #11 Southeast Missouri, 45-0, in the seasonopener for both teams.

K-State's defense held SEMO, the Ohio Valley Conference's top rushing team a year ago, to only six yards on the ground.

SEMO went three-and-out on its first drive of the 2023 season and K-State quickly got on the board.

Will Howard completed a 33-yard touchdown pass down the middle of the field to Jadon Jackson putting the Wildcats ahead, 7-0, with 9:33 remaining in the first quarter.

The Redhawks got their first takeaway of the season when Antonio Taylor intercepted Howard for the first pick of his career. Taylor ran 20 yards to the K-State 46-yard line, but nothing came of the turnover as SEMO punted three plays later.

A 40-yard completion from Howard to Ben Sinnott helped put the Wildcats in position for their next score. After Treshaun Ward ran 15 yards to the SEMO 1-yard line, Howard capped the drive with a 1-yard touchdown run to push K-State's lead to 14-0 with just under 12 minutes to play in the second quarter.

The Wildcats scored three more times in the second quarter when Howard tossed a 37-yard touchdown pass to RJ Garcia II and Ward crossed the goal line on a 3-yard run. A 43-yard run by DJ Giddens set up the final points of the first half which came on a gadget pass from Ward to quarterback Howard. Howard's touchdown gave K-State a 35-0 lead at the intermission.

The Wildcats tacked on 10 more points in the second half to polish off their shutout.

#16 Kansas State 45, #11 Southeast Missouri 0

September 2, 2023 • Manhattan, Kan. • Bill Snyder Family Stadium • Attendance: 52,066

#11 S	e by Quar outheast M ansas Sta	1 0 7	2 0 28	3 0 3	4 0 7	от - -	Score 0 45	Record: 0-1 Record: 1-0		
Scori	ng Summ	ary								
1st	9:33	KSU	Jac	Jackson 33 yd pass from Howard (Tennant kick)						
2nd	11:57	KSU	Ho	ward 1	yd ru	n (Ter	nant	kick)		
	8:13	KSU	Garcia II 37 yd pass from Howard (Tennant kick)							
	5:35	KSU	Ward 3 yd run (Tennant kick)							
	0:38	KSU	Howard 8 yd pass from Ward (Tennant kick)							
3rd	12:17	KSU	Ter	Tennant 51 yd field goal						
4th	14:30	KSU	Johnson 7 yd rush (Simmering kick)							

Team Statistics (SEMO/KSTATE)

First Downs: 13/28; Rushing Yards: 6/228; Passing Yards: 221/360; Total Offense: 227/588; Fumbles (Number-Lost): 0-0/1-0; Penalties (Number-Yards): 5-65/4-36; Punts-Yards: 8-328/2-82; Kickoffs-Yards: 1-65/8-520; Punt Returns (Number-Yards-TD): 0-0-0/0-0-0; Kickoff Returns (Number-Yards-TD): 2-37-0/1-33-0; Interceptions (Number-Yards-TD): 1-20-0/0-0-0; Fumble Returns (Number-Yards-TD): 0-0-0/0-0-0; Possession Time: 30:35/29:25; Third-Down Conversions: 0-2/1-2; Sacks By: 0-0/4-37; PAT Kicks: 0-0/6-6; Field Goals: 0-0/1-1.

Rushing Leaders (Att.-Yds.-TD):

SEMO - Darrell Smith (6-18-0); KSTATE - DJ Giddens (15-128-0)

Passing Leaders (C-A-I-TD-Yds.):

SEMO - Paxton DeLaurent (24-36-0-0-213); KSTATE - Will Howard (18-26-1-2-297)

Receiving Leaders (No.-Yds.-TD): SEMO - Ryan Flournoy (10-96-0); KSTATE - RJ Garcia II (5-119-1)

Leading Tacklers:

SEMO - Joedrick Lewis, Christian Fuhrman 7; KSTATE - Austin Moore 6

GAME SUMMARIES



FANE 2 #14 Southeast Missouri 45, Lindenwood 7

September 9, 2023 | Houck Field | Cape Girardeau, Mo.

CAPE GIRARDEAU, Mo. - Paxton DeLaurent threw for 267 yards and three touchdowns, Geno Hess ran for 115 yards and two scores and Damoriea Vick had 101 receiving yards and a pair of touchdowns to lead #14 Southeast Missouri (1-1, 1-0) to a 45-7 rout of Lindenwood (1-1, 0-1).

SEMO dominated from start to finish making light work of LU in its blowout home-opening win. The Redhawks claimed the MRV Banks Game Ball Brawl trophy for the second-straight season.

The Redhawks scored on each of their first five drives of the contest, putting up their first points of the season when DeLaurent threw a 2-yard pass to Ryan Flournoy. That play capped a nice 13-play, 85-yard march that consumed over five minutes.

SEMO's defense forced LU to punt on four-straight possessions and the Redhawks racked up more points.

DC Pippin made a 37-yard field goal and Geno Hess scored his first touchdown of the year on a 2-yard plunge to extend SEMO's lead to 17-0 at the end of the first quarter.

The Redhawks tacked on 21 points in the second quarter to take a big lead at the intermission.

DeLaurent threw his second touchdown pass, this time to Vick from 28 yards out with 12:32 remaining. Hess then scored on a 2-yard fourth down run and Henry Pickens III picked off Cole Dugger and ran 72 yards for a touchdown to make it a 38-0 ballgame.

Pickens' 72-yard interception return for a touchdown is the fourth longest in program history. mark to end the scoring.

Defensively, SEMO won the turnover battle with a +3 margin.

#14 Southeast Missouri 45, Lindenwood 7

September 9, 2023 • Cape Girardeau, Mo. • Houck Field • Attendance: 7,044

Score by Quarters	1	2	3	4	от	Score	
Lindenwood	0	0	0	7	-	7	Record: 1-1, 0-1 Big South-OVC
#14 Southeast Missouri	17	21	0	7	-	45	Record: 1-1, 1-0 Big South-OVC

Scoring Summary									
1st	9:52	SEMO	Flournoy 2 yd pass from DeLaurent (Pippin kick)						
	4:14	SEMO	Pippin 37 yd field goal						
	0:10	SEMO	Hess 2 yd rush (Pippin kick)						
2nd	12:32	SEMO	Vick 28 yd pass from DeLaurent (Pippin kick)						
	8:00	SEMO	Hess 2 yd rush (Pippin kick)						
	0:30	SEMO	Pickens III 72 yd interception return (Pippin kick)						
4th	13:38	LU	Dugger 18 yd run (Seibert kick)						
	8:32	SEMO	Vick 7 yd pass from DeLaurent (Pippin kick)						

Team Statistics (LU/SEMO)

First Downs: 17/25; Rushing Yards: 128/214; Passing Yards: 122/274; Total Offense: 250/488; Fumbles (Number-Lost): 0-0/1-0; Penalties (Number-Yards): 2-30/6-75; Punts-Yards: 6-202/4-139; Kickoffs-Yards: 2-125/8-442; Punt Returns (Number-Yards-TD): 0-0-0/2-17-0; Kickoff Returns (Number-Yards-TD): 5-101-0/1-10-0; Interceptions (Number-Yards-TD): 0-0-0/3-94-1; Fumble Returns (Number-Yards-TD): 0-0-0/0-0-0; Possession Time: 25:11/34:49; Third-Down Conversions: 4-15/6-13; Fourth-Down Conversions: 1-3/2-2; Sacks By: 0-0/1-7; PAT Kicks: 1-1/6-6; Field Goals: 0-0/1-1.

Rushing Leaders (Att.-Yds.-TD):

LU - Robert Giaimo (15-67-0); SEMO - Geno Hess (20-115-2)

Passing Leaders (C-A-I-TD-Yds.):

LU - Cole Dugger (17-39-3-0-122); SEMO - Paxton DeLaurent (27-35-0-3-267)

Receiving Leaders (No.-Yds.-TD):

LU - Jeff Caldwell (4-29-0), Chase Lanckriet (4-29-0); SEMO - Damoriea Vick (10-101-2)

Leading Tacklers:

LU - Wesley Hines 8; SEMO - Christian Fuhrman 8

GAME SUMMARIES



FANES #15 Southern Illinois 26, #13 Southeast Missouri 25

_____, ___, ___, ____, ____,

September 16, 2023 | Houck Field | Cape Girardeau, Mo.

CAPE GIRARDEAU, Mo. - Nic

Baker threw a 9-yard touchdown pass to Izaiah Hartrup on a fourth down with 11 seconds left as #15 Southern Illinois (pulled off a 26-25 come-from-behind win over #13 Southeast Missouri.

SIU converted on 4-of-6 fourth downs during the game and none was bigger than Baker's pass to Hartrup which came on a fourthand-1. The Salukis trailed the entire game until the final 11 ticks on the clock.

The Salukis managed to win a game where they turned the ball over four times and Baker regrouped to throw his gamewinner after being sacked by Bryce Norman on the previous play.

SIU forced the biggest turnover of the game when Desman Hearns stripped the ball away from Geno Hess and recovered the ball on a third-and-5 with 1:46 on the clock giving the Salukis their final shot. DC Pippin kicked field goals of

38 and 39 yards to grab SEMO a 6-0 lead early on.

After Kyron Downing downed Logan Leftrick's 38-yard punt at SIU's 1-yard line, the Redhawk defense tacked on two more points when Steven Lewis and Christian Fuhrman tackled Ro Elliott in the end zone giving the Redhawks an 8-0 advantage. The safety was SEMO's first in two years.

Paxton DeLaurent completed a 15-yard pass to Damoriea Vick and then tossed a 21-yard touchdown pass to Mitchell Sellers. Sellers' first career TD pushed the Redhawks lead to 15-0 at the intermission.

SIU scored all of its points in the second half.

#15 Southern Illinois 26, #13 Southeast Missouri 25

September 16, 2023 • Cape Girardeau, Mo. • Houck Field • Attendance: 8,613

Score by Quarters #15 Southern Illinois #13 Southeast Missouri			1 0 3	2 0 12	3 13 7	4 13 3	от -	Score 26 25	Record: 3-0 Record: 1-2	
Scori	ng Sumn	nary								
1st	3:00	SEMO	Pip	Pippin 48 yd field goal						
2nd	13:13	SEMO	Pip	pin 39) yd fie	ld goa	al			
	10:57	SEMO	SA	FETY						
	4:36	SEMO	Sel	lers 21	l yd pa	ss fro	m Del	_aurent (F	Pippin kick)	
3rd	11:12	SIU	Elli	ott 5 y	/d rusł	ı (Burl	ks kicl	k blocked)	
	8:32	SIU	Davis 68 yd pass from Baker (Burks kick)							
	6:36	SEMO	He	Hess 9 yd run (Pippin kick)						
4th	12:37	SEMO	Pip	Pippin 40 yd field goal						
	7:40	SIU	Ha	Hartrup 15 yd pass from Baker (Burks kick)						
	0:11	SIU	Hartrup 9 yd pass from Baker (Baker pass failed)							

Team Statistics (SIU/SEMO)

First Downs: 23/23; Rushing Yards: 85/86; Passing Yards: 458/251; Total Offense: 543/337; Fumbles (Number-Lost): 2-2/1-1; Penalties (Number-Yards): 7-73/1-5; Punts-Yards: 3-129/8-315; Kickoffs-Yards: 6-335/6-354; Punt Returns (Number-Yards-TD): 3-9-0/2-7-0; Kickoff Returns (Number-Yards-TD): 5-84-0/6-127-0; Interceptions (Number-Yards-TD): 0-0-0/2-0; Fumble Returns (Number-Yards-TD): 0-0-0/1--4-0; Possession Time: 31:41/28:19; Third-Down Conversions: 2-11/6-18; Fourth-Down Conversions: 4-6/0-0; Sacks By: 3-28/1-0; PAT Kicks: 2-3/2-2; Field Goals: 0-0/3-3.

Rushing Leaders (Att.-Yds.-TD):

SIU - Ro Elliott (16-67-1); SEMO - Geno Hess (23-99-1)

Passing Leaders (C-A-I-TD-Yds.):


Receiving Leaders (No.-Yds.-TD):

SIU - Nic Baker (37-51-2-3-458); SEMO - Paxton DeLaurent (26-46-0-1-251)

SIU - Vinson Davis (8-126-1); SEMO - Damoriea Vick (8-74-0)

Leading Tacklers: SIU - PJ Jules 15; SEMO - Bryce Norman 12

GAME SUMMARIES



AME 4 Eastern Kentucky 41, #16 Southeast Missouri 38

September 23, 2023 | Roy Kidd Stadium | Richmond, Ky.

RICHMOND, Ky. - Patrick Nations kicked a 46-yard field goal as time expired to give Eastern Kentucky a 41-38 comeback win over Southeast Missouri.

In a wild turn of events, EKU scored 10 points in the final 2:34 of the game to get its first win of the season.

Logan Leftrick's punt was downed at the EKU 7-yard line. EKU picked up four first downs and was at SEMO's 24-yard line with 1:01 left.

Another first down put the Colonels at the Redhawks nine. Following an incomplete pass, Parker McKinney ran to SEMO's 3-yard line and EKU called its final timeout.

When play resumed, a holding penalty by SEMO gave EKU an automatic first down at the 2-yard line. Then, McKinney threw a 2-yard touchdown pass to Jackson Hensley. Nations' extra

point tied the game at 38-38 with 30 seconds to go as the Colonels went 93 yards in 2:04.

On second-and-7, Jeremiah Bailev knocked the ball out of Paxton DeLaurent's hands and Darius Sterling recovered for EKU at the Redhawks 29-yard line.

McKinney gained two yards on the next play before SEMO called timeout with one second on the clock. Nations split the uprights for his only field goal of the contest.

SEMO scored on all three of its first quarter drives to take an early 17-0 lead and led 24-17 at the half.

Defensively, Bryce Norman posted his second-straight double-digit tackle game with 10 stops. Norman went over 200 tackles in his career. EKU scored 17 fourth-quarter

points and outgained SEMO, 532-422, in total yards.

Eastern Kentucky 41, #16 Southeast Missouri 38

September 23, 2023 • Richmond, Ky. • Roy Kidd Stadium • Attendance: 13,477

Score by Quarters	1	2	3	4	от	Score	
#16 Southeast Missouri	17	7	7	7	-	38	Record: 1-3
Eastern Kentucky	7	10	7	17	-	41	Record: 1-3

Scoring	Summary
---------	---------

1st	10:49	SEMO	Pippin 40 yd field goal
	3:55	SEMO	DeLaurent 1 yd rush (Pippin kick)
	2:32	SEMO	Vick 13 yd pass from DeLaurent (Pippin kick)
	0:00	EKU	Smith 17 yd pass from McKinney (Nations kick)
2nd	3:49	EKU	Horn 6 yd pass from McKinney (Nations kick)
	1:17	SEMO	Clinkenbeard 9 yd pass from DeLaurent (Pippin kick)
	0:00	EKU	Nations 35 yd field goal
3rd	13:06	EKU	Sloan 1 yd rush (Nations kick)
	11:12	SEMO	Vick 15 yd pass from DeLaurent (Pippin kick)
4th	8:36	SEMO	DeLaurent 1 yd rush (Pippin kick)
	5:59	EKU	Sloan 2 yd rush (Nations kick)
	0:30	EKU	Hensley 2 yd pass from McKinney (Nations kick)
	0:00	EKU	Nations 46 yd field goal

Team Statistics (SEMO/EKU)

First Downs: 26/31; Rushing Yards: 64/272; Passing Yards: 358/260; Total Offense: 422/532; Fumbles (Number-Lost): 2-1/0-0; Penalties (Number-Yards): 7-66/4-22; Punts-Yards: 5-203/4-158; Kickoffs-Yards: 6-329/6-370: Punt Returns (Number-Yards-TD): 3-72-0/0-0-0: Kickoff Returns (Number-Yards-TD): 2-45-0/4-73-0; Interceptions (Number-Yards-TD): 0-0-0/0-0-0; Fumble Returns (Number-Yards-TD): 0-0-0/0-0-0; Possession Time: 31:51/28:09; Third-Down Conversions: 8-14/5-12; Fourth-Down Conversions: 0-0/2-2; Sacks By: 0-0/5-22; PAT Kicks: 5-5/5-5; Field Goals: 1-1/2-3

Rushing Leaders (Att.-Yds.-TD):

SEMO - Geno Hess (11-43-0); EKU - Braedon Sloan (14-122-2)

Passing Leaders (C-A-I-TD-Yds.):

SEMO - Paxton DeLaurent (31-43-0-3-358); Parker McKinney (30-49-0-3-260)

Receiving Leaders (No.-Yds.-TD):

SEMO - Damoriea Vick (11-135-2); EKU - Braedon Sloan (7-51-0)

Leading Tacklers:

SEMO - Bryce Norman 10; EKU - Nic Cheeley 10

GAME SUMMARIES



EANE5

#23 Central Arkansas 38, Southeast Missouri 33

October 7, 2023 | Estes Stadium | Conway, Ark.

CONWAY, Ark. - #23 Central Arkansas scored 32 fourthquarter points to wipe out a 24-point deficit in a 38-33 win over Southeast Missouri at Estes Stadium.

SEMO led, 30-6, with 53 seconds left to play in the third quarter before UCA put together its ferocious comeback.

The Bears scored their 32 points in just 6:07 of possession time and had 260 yards in the fourth quarter alone. Will McElvain threw four touchdown passes, including a 73-yard strike to Christian Richmond and 45yard toss to Myles Butler that quickly narrowed SEMO's lead to 33-31 with 1:34 to go.

On SEMO's ensuing drive, the Redhawks committed twostraight holding penalties. The first put SEMO in a third-and-21 situation and the second was declined resulting in a punt. UCA then took over on downs at its own 30-yard line and went 70 yards in less than a minute to complete its come-from-behind victory. Kylin James' 9-yard touchdown run gave the Bears their only lead of the game with 19 seconds on the clock.

Geno Hess broke free for his 57th career rushing touchdown when his 19-yard burst capped SEMO's longest drive of the game. Hess' TD polished off an 8-play, 88-yard drive giving SEMO its biggest lead at 30-6.

Hess ran for 122 yards and one touchdown and caught four passes for 27 yards. Paxton DeLaurent completed 25-of-46 passes for 262 yards and two touchdowns and ran for one. And, Damoriea Vick and Flournoy combined for 12 catches for 159 yards.

Defensively, Lawrence Johnson had eight tackles.

#23 Central Arkansas 38, Southeast Missouri 33

October 7, 2023 • Conway, Ark. • Estes Stadium • Attendance: 9,457

Score	e by Quar	ters	1	2	3	4	от	Score				
South	east Miss	souri	7	10	13	3	-	33	Record: 1-4			
#23 C	entral Ar	kansas	0	6	0	32	-	38	Record: 4-2			
Scori	ng Sumn	nary										
1st	7:09	SEMO	Flo	Flournoy 15 yd pass from DeLaurent (Pippin kick)								
2nd	12:58	UCA	Gas	ster 20) yd fie	eld go	al					
	10:11	SEMO	McDonald 5 yd pass from DeLaurent (Pippin kick)									
	4:31	UCA	Gaster 35 yd field goal									
	1:37	SEMO	Pip	Pippin 27 yd field goal								
3rd	8:22	SEMO	Del	Laurer	nt 1 yd	rush (Pippi	n kick)				
	0:53	SEMO	He	ss 19 y	d rusł	h (Pipp	oin kic	k blocked)			
4th	14:15	UCA	But	ler 10	yd pa	ss fror	n McE	lvain (Mc	Elvain pass failed)			
	9:00	UCA	Barnes 9 yd pass from McElvain (McElvain pass failed)									
	4:20	SEMO	Pippin 46 yd field goal									
	4:01	UCA	Richmond 73 yd pass from McElvain (Gaster kick)									
	1:34	UCA	But	Butler 45 yd pass from McElvain (Barnes pass failed)								
	0:19	UCA	Jar	James 9 yd rush (Gaster kick)								

Team Statistics (SEMO/UCA)

First Downs: 31/24; Rushing Yards: 153/100; Passing Yards: 262/397; Total Offense: 415/497; Fumbles (Number-Lost): 0-0/0-0; Penalties (Number-Yards): 8-84/11-121; Punts-Yards: 4-169/3-145; Kickoffs-Yards: 7-388/8-420; Punt Returns (Number-Yards-TD): 0-0-0/0-0-0; Kickoff Returns (Number-Yards-TD): 4-34-0/5-115-0; Interceptions (Number-Yards-TD): 1-0-0/1-0-0; Fumble Returns (Number-Yards-TD): 0-0-0/0-0-0; Possession Time: 33:31/26:29; Third-Down Conversions: 10-17/6-14; Fourth-Down Conversions: 0-0/2-3; Sacks By: 1-4/3-21; PAT Kicks: 3-4/2-2; Field Goals: 2-3/2-2.

Rushing Leaders (Att.-Yds.-TD):

SEMO - Geno Hess (17-122-1); UCA - ShunDerrick Powell (13-36-0)

Passing Leaders (C-A-I-TD-Yds.): SEMO - Paxton DeLaurent (25-46-1-2-262); UCA - Will McElvain (31-44-1-4-397)

Receiving Leaders (No.-Yds.-TD):

SEMO - Damoriea Vick (6-80-0); UCA - Myles Butler (7-117-2)

Leading Tacklers:

SEMO - Lawrence Johnson 8; UCA - Tamaurian Wilson 9

GAME SUMMARIES



FANE 5 Southeast Missouri 35, Eastern Illinois 28

October 14, 2023 | Houck Field | Cape Girardeau, Mo.

CAPE GIRARDEAU, Mo. - Geno Hess ran for 129 yards and two touchdowns, had 53 receiving yards and broke his program's career all-purpose yardage record as Southeast Missouri hung on for a dramatic 35-28 win over Eastern Illinois.

SEMO, which ended a threegame losing skid (three losses by a combined nine points), outlasted EIU in front of a Homecoming crowd of 7,263.

Tied, 21-21, the Redhawks scored 14 fourth-quarter points and made it a two-touchdown game when Keveon Robbins plunged into the end zone for his second career touchdown extending SEMO's lead to 35-21 with 8:06 left to play.

Robbins' touchdown came after a EIU pass interference penalty which gave SEMO and automatic first down at the 2-yard line. It took only 1:14 for EIU to make it a one-score contest. The Panthers ran three plays, covered 71 yards and scored on a 21-yard pass from Pierce Holley to Justin Thomas narrowing SEMO's lead to 35-28 with 6:52 to go.

After SEMO punted, the Panthers began their final drive with 1:22 on the clock.

On fourth-and-2, EIU kept its drive alive on a 2-yard completion from Holley to MJ Flowers. Then, Holley completed a 20-yard pass to Eli Mirza getting EIU to the SEMO 26. Two incompletions later, the Panthers faced a thirdand-10 with five seconds to go. On the last play, Joedrick Lewis knocked down Holley's pass at the goal line to secure the victory.

Hess carried the ball 17 times and averaged 7.6 yards per carry en route to the twentieth 100-yard game of his career.

Southeast Missouri 35, Eastern Illinois 28

October 14, 2023 • Cape Girardeau, Mo. • Houck Field • Attendance: 7,263

Score by Quarters	1	2	3	4	от	Score	
Eastern Illinois	7	7	7	7	-	28	Record: 4-2, 0-2 Big South-OVO
Southeast Missouri	7	7	7	14	-	35	Record: 2-4, 2-0 Big South-OVO
Scoring Summary							

1st	10:07	SEMO	DeLaurent 21 yd rush (Pippin kick)
	7:09	EIU	Bowick 7 yd pass from Holley (Galloway kick)
2nd	1:26	EIU	Daniels 1 yd rush (Galloway kick)
	0:40	SEMO	Flournoy 41 yd pass from DeLaurent (Pippin kick)
3rd	9:59	EIU	Flowers 7 yd rush (Galloway kick)
	4:34	SEMO	Hess 3 yd rush (Pippin kick)
4th	13:02	SEMO	Hess 44 yd rush (Pippin kick)
	8:06	SEMO	Robbins 1 yd rush (Pippin kick)
	6.52	FIU	Thomas 21 vd pass from Holley (Galloway kick)

Team Statistics (EIU/SEMO)

First Downs: 17/24; Rushing Yards: 92/190; Passing Yards: 346/257; Total Offense: 438/447; Fumbles (Number-Lost): 0-0/1-1; Penalties (Number-Yards): 8-76/8-83; Punts-Yards: 6-208/5-202; Kickoffs-Yards: 5-288/6-305; Punt Returns (Number-Yards-TD): 0-0-0/1-22-0; Kickoff Returns (Number-Yards-TD): 2-21-0/4-79-0; Interceptions (Number-Yards-TD): 1-17-0/0-0-0; Fumble Returns (Number-Yards-TD): 1-0-0/0-0-0; Possession Time: 29:34/30:26; Third-Down Conversions: 5-17/7-13; Fourth-Down Conversions: 3-5/0-1; Sacks By: 2-8/4-13; PAT Kicks: 4-4/5-5; Field Goals: 0-0/0-0

Rushing Leaders (Att.-Yds.-TD):

EIU - MJ Flowers (10-40-1); SEMO - Geno Hess (17-129-2)

Passing Leaders (C-A-I-TD-Yds.):

EIU - Pierce Holley (22-40-0-2-346); SEMO - Paxton DeLaurent (19-31-1-1-257)


Receiving Leaders (No.-Yds.-TD):

EIU - Justin Thomas (5-103-1); SEMO - Ryan Flournoy (5-98-1)

Leading Tacklers:

EIU - Blake Ruffin 10; SEMO - Bryce Norman 11

GAME SUMMARIES



FANE7 Southeast Missouri 28, Tennessee Tech 3

October 21, 2023 | Tucker Stadium | Cookeville, Tenn.

COOKEVILLE, Tenn. - Ryan Flournoy caught six passes for 203 yards and a touchdown to lead Southeast Missouri to its first road win of the season, a 28-3 victory over Tennessee Tech.

Flournoy went over 200 receiving yards for the second time in his career.

The first play of SEMO's second drive of the game saw Paxton DeLaurent hook up with Flournoy for an 89-yard touchdown. The play, which was the third-longest touchdown reception in program history, put the Redhawks ahead, 7-0, with 7:22 remaining in the first quarter.

Quarterback Patrick Heitert took over for DeLaurent who left the game with a right shoulder injury early in the second quarter.

Heitert engineered a nice 13play, 74-yard march that ended with his first career touchdown pass, a 7-yard toss to Dalyn McDonald. The score extended SEMO's lead to 14-0 with 7:07 to play.

Hayden Olsen's 31-yard field goal gave TTU its only points of the of the contest and the Redhawks headed into the intermission with a 14-3 advantage.

Heitert scored on a 1-yard run to widen SEMO's lead to 21-3 with 6:36 left in the third quarter.

A 9-yard run by Heitert and personal foul penalty by the Golden Eagles gave SEMO a first down at the 3-yard line before Geno Hess scored. Hess' 60th career rushing touchdown pushed the Redhawks lead to 28-3 with 9:33 to go in the fourth quarter.

SEMO's defense shut out TTU for three quarters and won the turnover battle by a +1 margin. Joedrick Lewis had an interception for the only takeaway of the game.

Southeast Missouri 28, Tennessee Tech 3

October 21, 2023 • Cookeville, Tenn. • Tucker Stadium • Attendance: 6,577

Score by Quarters			1	2	3	4	ОТ	Score		
Southeast Missouri			7	7	7	7	-	28	Record: 3-4, 3-0 Big South-OVC	
Tennessee Tech			0	3	0	0	-	3	Record: 2-5, 0-2 Big South-OVC	
Scori	ng Sumn	nary								
1st	7:22	SEMO	Flournoy 89 yd pass from DeLaurent (Pippin kick)							
2nd	7:07	SEMO	McDonald 7 yd pass from Heitert (Pippin kick)							
	1:24	TTU	Olsen 31 yd field goal							
3rd	6:36	SEMO	Heitert 1 vd rush (Pippin kick)							

4th 9:33 SEMO Hess 3 yd rush (Pippin kick)

Team Statistics (SEMO/TTU)

First Downs: 15/16; Rushing Yards: 68/98; Passing Yards: 363/146; Total Offense: 431/244; Fumbles (Number-Lost): 1-0/0-0; Penalties (Number-Yards): 7-69/7-65; Punts-Yards: 5-168/6-262; Kickoffs-Yards: 5-291/2-130; Punt Returns (Number-Yards-TD): 4-9-0/0-0-0; Kickoff Returns (Number-Yards-TD): 1-17-0/2-11-0; Interceptions (Number-Yards-TD): 1-0-0/0-0-0; Fumble Returns (Number-Yards-TD): 0-0-0/0-0-0; Possession Time: 30:47/2913; Third-Down Conversions: 8-16/4-14; Fourth-Down Conversions: 1-1/1-2; Sacks By: 0-0/3-20; PAT Kicks: 4-4/0-0; Field Goals: 0-1/1-2.

Rushing Leaders (Att.-Yds.-TD):

SEMO - Geno Hess (14-48-1); TTU - Marcus knight (11-44-0)

Passing Leaders (C-A-I-TD-Yds.):

SEMO - Paxton DeLaurent (7-10-0-1-184); TTU - Jordyn Potts (13-31-1-0-135)

Receiving Leaders (No.-Yds.-TD):

SEMO - Ryan Flournoy (6-203-1); TTU - Jalal Dean (4-51-0)

Leading Tacklers:

SEMO - Bryce Norman 9; TTU - Jyron Gilmore 9

GAME SUMMARIES



FANE 3 Southeast Missouri 35, Nicholls 31

October 28, 2023 | Guidry Stadium | Thibodaux, La.

THIBODAUX, La. - Geno Hess ran for 128 yards and a touchdown and Southeast Missouri got a turnover with less than a minute left in the game to seal a 35-31 win over Nicholls.

In a back-and-forth game that featured two ties and six lead changes, it was only fitting there would be a wild finish.

Nicholls tried to catch SEMO off guard with a trick play on a third-and-10 at the Redhawks 14-yard line. Running back Collin Guggenheim threw a pass back to quarterback Pat McQuaide, but defensive lineman Steven Lewis intercepted the ball and ran 36 yards to the Colonels' 44-yard line.

SEMO ran the final 45 seconds off the clock following the turnover to pick up its third-straight victory. The Redhawks forced two turnovers in the contest, both which were interceptions.

The Redhawks scored 15 of their 22 third-quarter points in a six-minute span to start the second half and quickly get back ahead of the Colonels.

After the Colonels answered to tie the game, Hess raced 65 yards for his longest touchdown run of the season putting the Redhawks back on top, 35-28, with 2:31 remaining.

Nicholls used a 24-yard field goal by Gavin Lasseigne to get within four points (35-31) with 7:47 to go in the fourth quarter, the Colonels stopped SEMO on fourth-and-6 and took over on downs at their own 32-yard line.

Hess averaged over seven yards per carry (7.1) on 18 attempts en route to his fourth 100-yard game of the season. SEMO finished with a 210 rushing yards.

Southeast Missouri 35, Nicholls 31

October 28, 2023 • Thibodaux, La. • Guidry Stadium • Attendance: 5,033

Scor	e by Quar	ters	1	2	3	4	от	Score				
South	neast Miss	3	10	22	0	-	35	Record: 4-4				
Nicho	olls	7	14	7	3	-	31	Record: 3-4				
Scori	ing Sumn	nary										
1st	6:08	SEMO	Pippin 24 yd field goal									
	1:17	NICH	Brown 17 yd pass from McQuaide (Lasseigne kick)									
2nd	12:20	SEMO	Flo	urnoy 3 yd rush (Pippin kick)								
	3:09	NICH	Spears 17 yd rush (Lasseigne kick)									
	1:29	NICH	Spears 88 yd pass from McQuaide (Lasseigne kick)									
	0:11	SEMO	Pip	Pippin 43 yd field goal								
3rd	10:24	SEMO	Flo	Flournoy 26 yd pass from Heitert (Heitert rush)								
	9:08	SEMO	Mc	McDonald 65 yd punt return (Pippin kick)								

3:12 NICH Guggenheim 5 yd rush (Lasseigne kick) 2:31 SEMO Hess 64 yd rush (Pippin kick)

2:31 SEMO Hess 64 yd rush (Pippin kick) 4th 7:47 NICH Lasseigne 23 yd field goal

Team Statistics (SEMO/NICH)

First Downs: 19/23; Rushing Yards: 210/61; Passing Yards: 139/345; Total Offense: 349/406; Fumbles (Number-Lost): 0-0/2-0; Penalties (Number-Yards): 8-89/8-60; Punts-Yards: 5-223/6-237; Kickoffs-Yards: 7-437/6-326; Punt Returns (Number-Yards-TD): 3-75-1/3-8-0; Kickoff Returns (Number-Yards-TD): 5-79-0/3-36-0; Interceptions (Number-Yards-TD): 2-43-0/0-0-0; Fumble Returns (Number-Yards-TD): 0-0-0/0-0-0; Possession Time: 30:34/29:26; Third-Down Conversions: 3-14/7-19; Fourth-Down Conversions: 0-2/0-1; Sacks By: 1-7/5-31; PAT Kicks: 3-3/4-4; Field Goals: 2-3/1-1

Rushing Leaders (Att.-Yds.-TD):

SEMO - Geno Hess (18-128-1); NICH - Collin Guggenheim (16-68-1)

Passing Leaders (C-A-I-TD-Yds.):

SEMO - Patrick Heitert (12-23-0-1-139); NICH - Pat McQuaide (26-53-1-2-345)


Receiving Leaders (No.-Yds.-TD):

SEMO - Ryan Flournoy (4-62-1); NICH - Jaylon Spears (5-116-1)

Leading Tacklers:

SEMO - Bryce Norman 12; NICH - Tyler Morton 8

GAME SUMMARIES



FANES Robert Morris 21, Southeast Missouri 20

November 4, 2023 | Houck Field | Cape Girardeau, Mo.

CAPE GIRARDEAU, Mo. - Geno Hess ran for 150 yards and Bryce Norman recorded 12 tackles and a career-high three sacks as Southeast Missouri suffered a heartbreaking 21-20 loss to Robert Morris.

The Redhawks scored their first defensive touchdown of the season on a huge play when Norman put a hard hit on Chiccitt. Chiccitt fumbled and Norman scooped up the ball and raced down the sideline 46 yards to the end zone giving SEMO its first lead at 17-14.

That score would be the same at the intermission.

RMU moved the ball inside SEMO's 1-yard line and faced a fourth-and-Goal when Steven Lewis and Slade Dollar tackled Cyrus Bonsu for no gain. That huge fourth-down stop gave the ball back to SEMO with 6:42 remaining. SEMO managed to get to the RMU 39-yard line when it faced a fourth-and-6. Patrick Heitert was then tackled two yards short of the line to gain and the Colonials took over with 1:18 left to play.

After the Redhawk defense forced RMU off the field in three plays, the Redhawks had one last chance with the ball at their 21-yard line. On fourth-and-10, Heitert completed a 21-yard pass to Anderson for a first down at the Colonials 42-yard line.

On the next play, Heitert was sacked and an intentional grounding penalty backed SEMO up to its 49-yard line. The Redhawks lost a down as a result of the intentional grounding. Twostraight incompletions followed and the Colonials left with the win.

Both teams went scoreless in the fourth quarter.

Robert Morris 21, Southeast Missouri 20

November 4, 2023 • Cape Girardeau, Mo. • Houck Field • Attendance: 4,657

Score	by Quai	1	2	3	4	от	Score					
Rober	Robert Morris			0	7	0	-	21	Record: 3-6, 1-3 Big South-OVC			
South	Southeast Missouri			14	3	0	-	20	Record: 4-5, 3-1 Big South-OVC			
Scori	ng Sumn	nary										
1st	6:53	RMU	Chi	Chiccitt 2 yd rush (Jenkins kick)								
	2:54	SEMO	Pip	Pippin 33 yd field goal								
0:34 RMU Robinson 51 yd pass from Chiccitt (Jenkins kick)							enkins kick)					
2nd	11:28	SEMO	D. Anderson 4 yd pass from Heitert (Pippin kick)									
	7:57	SEMO	Norman 46 yd fumble return (Pippin kick)									
3rd	6:36	SEMO	Pippin 43 vd field goal									
	2:19 RMU Jackson 4 vd pass from Chiccitt (Jenkins kick)						kins kick)					

Team Statistics (RMU/SEMO)

First Downs: 23/15; Rushing Yards: 122/150; Passing Yards: 250/144; Total Offense: 372/294; Fumbles (Number-Lost): 2-1/1-1; Penalties (Number-Yards): 4-20/8-80; Punts-Yards: 4-135/5-196; Kickoffs-Yards: 4-198/4-235; Punt Returns (Number-Yards-TD): 0-0-0/2-0-0; Kickoff Returns (Number-Yards-TD): 4-61-0/3-81-0; Interceptions (Number-Yards-TD): 1-15-0/1-30-0; Fumble Returns (Number-Yards-TD): 0-0-0/1-46-1; Possession Time: 30:00/30:00; Third-Down Conversions: 6-15/6-16; Fourth-Down Conversions: 3-4/1-3; Sacks By: 3-23/5-25; PAT Kicks: 3-3/2-2; Field Goals: 0-1/1-2.

Rushing Leaders (Att.-Yds.-TD):

RMU - DJ Moyer (19-65-0); SEMO - Geno Hess (20-150-0)

Passing Leaders (C-A-I-TD-Yds.):

RMU - Anthony Chiccitt (20-33-1-2-232); Patrick Heitert (14-33-1-1-144)

Receiving Leaders (No.-Yds.-TD):

RMU - Noah Robinson (11-167-1); SEMO - Ryan Flournoy (4-43-0).

Leading Tacklers:

RMU - Joe Casale 10; SEMO - Bryce Norman,