



Mercedes-Benz

SPRINTER

**READY FOR** ANYTHING

### Ready for anything.

### TAB

6 8 10

12 14 16

E OF CONTENTS				and the second second	
Mercedes-Benz Vans History	18	Infotainment	32	ExpertUpfitter	
Introduction	20	Sprinter Overview	33	ExpertSOLUTIONS	
Our Factory	22	Sprinter Cargo	34	Service & Maintenance	
Safety	24	Sprinter Crew	36	Sprinter Specifications	
Performance	26	Sprinter Passenger			
Cost Efficiency	28	Sprinter Cab Chassis/Cutaway			
Connectivity	30	Sprinter 4x4			

:



**TO LEAD** 

# Groundbreaking. Game-changing.

Over 120 years of leadership brought us to this. The Sprinter is an innovative van with a unique inspiration. It's not about us - it's about you. It's the van you would build. Modular. Customizable. Scalable. With hundreds of variations and solutions so you can create a vehicle that's ready to meet your needs today and tomorrow. It has the brawn to get the job done and the brains to help keep you safe, connected, and cost-efficient along the way. The Sprinter is ready for anything.

### **OVER 120 YEARS OF VAN INNOVATION**



**MERCEDES-BENZ VANS COME TO THE U.S.** 

The Mercedes-Benz Sprinter enters the

### 2015

The mid-size Mercedes-Benz Metris enters the U.S. market.

### 2018

The Sprinter brings an entirely new concept to the large van segment.





**FOR YOU** 

# This is your van.

The Sprinter is the next chapter in your success story. We took the leader in safety to the next level with active and passive technology like Active Brake Assist<sup>1</sup>, and options such as Traffic Sign Assist<sup>30</sup>, ATTENTION ASSIST<sup>®2</sup> and the segment-exclusive Blind Spot Assist<sup>3</sup> with Rear Cross-Traffic Alert<sup>4</sup>. We refined the Sprinter's operating efficiency even more to help keep your total cost of ownership low, and gave you more flexibility by adding a turbocharged gasoline engine with a Best-in-Class 9G-TRONIC 9-speed transmission as standard equipment<sup>\*</sup>

The Sprinter's design evolution features a reshaped grille, fenders, lights, and rear window. The cabin area redefines comfort with ergonomic seats and a redesigned instrument cluster. The Sprinter takes connectivity into the future with an optional MBUX (Mercedes-Benz User Experience) Multimedia System<sup>16</sup> and advancements that include optional wireless internet access,<sup>21</sup> Live Traffic Information,<sup>16</sup> and the standard Mercedes-Benz Emergency Call System.<sup>15</sup> To monitor your operation, *Mercedes me connect*<sup>14</sup> can help keep you in touch with your business like never before. The Sprinter is where innovative mobility solutions meet classic Sprinter advantages – for your benefit.





### **ADVANCED CONNECTIVITY**







7



WITH PURPOSE

# From South Carolina – The Sprinter

From performance and durability to capacity and cargo space, there are so many reasons why the Sprinter is a smart investment. But here's one more: our state-of-the-art, \$500 million facility in North Charleston, SC, is now home to up to 1,300 skilled workers committed to helping assemble one of the most advanced vehicles on the road today.





### WITH SAFETY

### With safety, we're ahead from every angle.

When we built the Sprinter, we didn't just aim to set a new benchmark for vans – we set out to make one of the safest vans on the road, period. To accomplish this lofty goal, we brought all of our legendary knowledge, research, and development to the task. Because in the end, when it comes to protecting you and your passengers from danger, no standard is too high.

### **SAFETY FEATURES**



ACTIVE BRAKE ASSIST<sup>1</sup> This advanced system senses the likelihood of a collision with a vehicle ahead and sends both a visual and audible warning, and autonomous braking can be initiated.



**ACTIVE DISTANCE ASSIST DISTRONIC®5** This intelligent cruise control system senses traffic conditions and actively controls your speed to keep you at a safe distance.



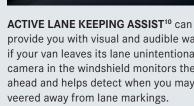
360° CAMERA<sup>6</sup> When the Reverse gear is selected, this visual parking aid uses four digital cameras to generate various views of the vehicle's surroundings and show them in real time on the multimedia display.

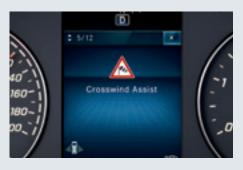


ATTENTION ASSIST®<sup>2</sup> helps prevent drowsy driving by monitoring your driving patterns and providing an early warning in case fatigue is detected.



BLIND SPOT ASSIST<sup>3</sup> has Rear Cross-Traffic Alert<sup>4</sup>, which employs automatic braking to avoid a collision with traffic crossing the vehicle's path (e.g., vehicles or pedestrians) when reversing.





CROSSWIND ASSIST<sup>7</sup> helps stabilize your van and boosts safety in strong, gusting crosswinds. This standard feature helps ensure that your vehicle remains in its lane at highway speeds.



With **RESCUE ASSIST**,<sup>™</sup> first responders to an accident can scan a QR code in a Mercedes-Benz Van to quickly see where batteries, airbags, and other structural elements are located in order to safely perform the rescue.




HILL-START ASSIST briefly stops the vehicle from rolling backward or forward, giving you an extra level of safety and confidence when making a hill start. Hill-Start Assist maintains brake pressure for approximately two seconds, so you can remove your foot from the brake pedal without rolling.




DRIVER AND PASSENGER AIRBAGS<sup>9</sup> The driver and passenger front, thorax, and window airbags<sup>9</sup> help protect you and your passengers in the event of a collision. Sprinter airbags shown are from Model Year 2014.




provide you with visual and audible warnings if your van leaves its lane unintentionally. A camera in the windshield monitors the road ahead and helps detect when you may have



**TRAFFIC SIGN ASSIST<sup>30</sup>** uses a camera to give drivers additional help with identifying speed restriction signs, No Passing zones, and No Entry signs.



LOAD-ADAPTIVE ELECTRONIC STABILITY **PROGRAM (ESP®)**<sup>8</sup> This dynamic handling system actively intervenes to help keep the van firmly under control and safe by automatically braking individual wheels, and reducing engine power to help stabilize the vehicle if wheelspin, understeer, or oversteer is detected.



HIGHBEAM ASSIST<sup>SM</sup> adjusts the highand low-beam headlamps automatically, allowing for continuous adaptation to the prevailing traffic situation. The system helps ensure better and earlier recognition of the course of the road.



FOR PERFORMANCE

# Ready to power your business.

Performance is about having the horsepower, torque, and hauling capabilities to handle whatever you have to do. The Sprinter gives you that confidence, and the flexibility to choose between two drivetrains. You can have turbocharged muscle and the convenience of gasoline in one package with a 4-cylinder turbocharged gasoline engine mated to an industry-leading 9G-TRONIC 9-speed transmission as standard equipment: And for diesel fans, there's 4-cylinder diesel and 6-cylinder diesel engines with a 7G-TRONIC 7-speed transmission.<sup>11</sup>

A 3.0L V6 turbo diesel engine<sup>11</sup> with 7-speed transmission is also available. If you don't want bad weather or road conditions to stop you from getting to work, go for the optional 4x4 drivetrain with on-demand 4-wheel drive.

*"...the tried-and-true 3.0-liter" V6 turbo diesel...strong pulling* power, good fuel economy, and proven longevity."

- KELLEY BLUE BOOK'S KBB.COM<sup>†</sup>









	r <b>que (</b> que in t	urv	e:		
500					
550	—				
500	—				
450	—				
400	—				
350	—		-32!	5 lb	-ft
300	-				
250					
200	_				
150					
100					
	1,000	1,50	00	2,0	00 I

### THE EFFICIENCY OF DIESEL. THE CONVENIENCE **OF GAS. IT'S YOUR CHOICE.**

### 3.0L 6-CYLINDER TURBO DIESEL (V6)11

**CONFIGURATION: DOHC INDUCTION SYSTEM:** Common-Rail-Direct-Injection (CDI) BORE/STROKE: 83.0 mm/92.0 mm HORSEPOWER @ RPM: 188 hp @ 3,800 rpm TORQUE: Ib-ft @ RPM: 325 lb-ft @ 1,400-2,400 rpm TRANSMISSION: Automatic Transmission, 7G-TRONIC Plus

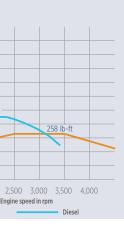



### 2.0L 4-CYLINDER DIESEL (I4)11

**CONFIGURATION: DOHC INDUCTION SYSTEM:** Common-Rail-Direct-Injection (CDI) BORE/STROKE: 83.0 mm/99.0 mm HORSEPOWER @ RPM: 161 hp @ 3,800 rpm TORQUE: Ib-ft @ RPM: 266 lb-ft @ 1,400-2,400 rpm TRANSMISSION: Automatic Transmission, 7G-TRONIC Plus

### 2.0L 4-CYLINDER TURBO GASOLINE\*

**CONFIGURATION: DOHC INDUCTION SYSTEM:** Bosch injection (200 bar) BORE/STROKE: 83.0 mm/92.0 mm HORSEPOWER @ RPM: 188 hp @ 5,000 rpm TORQUE: Ib-ft @ RPM: 258 lb-ft @ 2,500-3,500 rpm TRANSMISSION: Automatic Transmission, 9G-TRONIC





### TORQUE: IT'S WHAT'S INSIDE THAT COUNTS.

Horsepower numbers are fine, but torque is what your van needs to get up to speed. What's also important is the rpm at which the peak torque numbers come in. Notice how the Sprinter's peak torque comes in at 1,400 rpm-just above an idle. This means that you'll be at peak torque quickly-and moving from a standing stop efficiently.



WITH EFFICIENCY

# Higher satisfaction. Lower cost of ownership.

When you're looking at a commercial van, there are two cost factors to consider: the cost to buy it and the cost to own it. The Sprinter is designed to deliver cost effectiveness that lasts for years. Combine this with the van's legendary durability, and the Sprinter will keep your day-to-day costs down and your productivity up - ultimately helping your whole company run more smoothly.

In addition to lowering your total cost of ownership, the Sprinter helps keep drivers efficient and productive with amenities such as:

- Ergonomic seats with lowered sides and lumbar supports
- Comfortable pedal position
- Elimination of display reflections in windscreen
- Optimized noise reduction
- Increased steering wheel adjustability
- Multiple rear-step variations





compact package.



**7G-TRONIC PLUS 7-SPEED AUTOMATIC TRANSMISSION** The low first gear and overdrive high gear in the Sprinter's 7-speed automatic transmission help you accelerate from a stop and conserve fuel on the highway.



UP TO A 20.000-MILE SERVICE INTERVAL<sup>12</sup> The Sprinter's Best-in-Class service intervals of up to 20,000 miles<sup>12</sup> for diesel and up to 15,000 miles<sup>12</sup> for gas keep you on the road, raising productivity and lowering the total cost of ownership.

### **GASOLINE ENGINE**

The Sprinter offers a turbocharged 4-cylinder gasoline engine with Direct Injection and 258 lb-ft of torque as standard equipment\*

### **EFFICIENT DIESEL ENGINES**



### 6-CYLINDER DIESEL ENGINE (V6)<sup>11</sup> With turbocharged power, 325 lb-ft of torque, and diesel fuel economy, the Sprinter's impressive 6-cylinder engine delivers power and durability in one



### **4-CYLINDER DIESEL ENGINE (I4)11**

One of the most popular engine models in Sprinter history, the 4-cylinder diesel balances low fuel consumption, low emissions, and low noise and vibration levels with high torque and high elasticity at low speeds



**9G-TRONIC 9-SPEED AUTOMATIC TRANSMISSION** 

This transmission is a first for the segment and features rapid response, a smooth transition between gears, and efficient highway driving.



The Sprinter won the 2021 ALG Residual Value Award.<sup>13</sup>



### WITH CONNECTIVITY

### **CONNECTIVITY SOLUTIONS** FOR YOUR VEHICLE<sup>14</sup>



**COMMUNICATION MODULE<sup>23</sup>** This is the central point of contact that ensures the broadest range of connectivity, quickly transmitting data with the permanently installed 4G LTE SIM card.



### FOR BUSINESS USE

- **Reduce your workload** by taking advantage of online software updates<sup>20</sup>
- Enhance your efficiency and transparency to better benefit your company with the most up-to-date and important information about your van right in the palm of your hands<sup>14,23</sup>
- Improve predictability for service needs with automated monitoring features
- Stay up to date with remote services and real-time information,<sup>14,19,23</sup> and make use of MBUX services such as Live Traffic Information<sup>16</sup> and Car-to-X Communication<sup>17</sup>

### FOR PERSONAL USE

- all times<sup>14,19</sup>

# Mercedes me connect

### for personal and business use.

Available on Sprinters for both personal and business use, Mercedes me connect<sup>14</sup> ensures that you remain connected to your van at all times and from anywhere.<sup>23</sup> Add an additional layer of safety, comfort, and efficiency with Mercedes me connect.<sup>14</sup>



MERCEDES ME CONNECT PORTAL<sup>14</sup> Manage your account's users and your vehicle's *Mercedes me connect* services in the *Mercedes* me connect Portal



MERCEDES ME CONNECT APP<sup>22</sup> <u>—the direct line to the driver.</u> The driver can easily access valuable vehiclerelated information

### Mercedes me connect

### **BENEFITS AT A GLANCE:**

Mercedes me connect<sup>14</sup> is the digital extension of your van. Whether you're getting customer support or simply checking your fuel, Mercedes me connect<sup>14</sup> is here to make life easier.

- doors<sup>19</sup> at the touch of a button.

For more information, visit www.mbvans.com/en/connectivity

- preferred dealer

· Add an additional layer of safety by always staying connected with our Customer Assistance Center in case of an emergency<sup>15</sup> or a breakdown<sup>29</sup>

• Keep an eye on your van's location status when parked by using the Mercedes me *connect* App<sup>22</sup> anywhere and everywhere<sup>14</sup>

• Easily lock/unlock the doors remotely to stay reassured that your doors are locked at

• Use your MBUX WiFi Hotspot and comfortably connect multiple digital devices<sup>2</sup>



• *Mercedes me connect*<sup>14</sup> provides a quick snapshot of your mileage, fuel level, tire pressure<sup>18</sup>, and more. Plus you can see your vehicle's location, and lock or unlock the

 Enjoy maintenance and support with a personal touch. From maintaining your vehicle to receiving help in the event of an accident<sup>29</sup> Mercedes me connect<sup>14</sup> provides an additional layer of comfort and safety.<sup>23</sup>

• The Mercedes me connect App<sup>22</sup> provides an overview of your vehicle by housing your remote access services.<sup>19</sup> Download the app today, and take full advantage of your Mercedes me connect<sup>14</sup> services. Available on the App Store and on Google Play.

• For registration of a *Mercedes me connect*<sup>14</sup> business account, please reach out to your

• For registration of a *Mercedes me connect*<sup>14</sup> private account, please use the *Mercedes me* connect App<sup>22</sup>, or reach out to your dealer or the Customer Assistance Center

• For any questions about *Mercedes me connect*<sup>14</sup>, please contact the Customer Assistance Center, available 24/7 at 1-800-367-6372 or me-connect.usa@cac.mercedes-benz.com



### WITH INFOTAINMENT

## More than a van – a mobile workspace.

Spend just a moment with its state-of-the-art infotainment system, and you'll know that the Sprinter was built for you. All the options and controls are placed in "functional islands" and logically incorporated into the overall design of the Sprinter's cabin, making every action smooth, intuitive, and economical. The results are fewer driver distractions, and increased efficiency and productivity.

### **THE SPRINTER INFOTAINMENT SYSTEM FEATURES:**





SMARTPHONE INTEGRATION FOR APPLE CARPLAY<sup>®</sup> AND ANDROID<sup>™</sup> AUTO<sup>24</sup> as well as Bluetooth<sup>®</sup> capability are available in the Sprinter.



MERCEDES-BENZ EMERGENCY CALL SYSTEM<sup>15</sup> sends out an automatic emergency call for faster arrival of rescue services.



THE INNOVATIVE MBUX (MERCEDES-BENZ USER EXPERIENCE) MULTIMEDIA SYSTEM delivers content from navigation to entertainment, and includes optional LINGUATRONIC "Hey Mercedes" voice control and what3words, the geocoded map system.<sup>16</sup>

**CHARGING OPTIONS** are strategically located on the dashboard and include USB-C ports, 12V chargers, and optional wireless charging.



LIVE TRAFFIC INFORMATION<sup>16</sup> provides traffic data in real time for more efficient traveling to and from work.



WIRELESS INTERNET ACCESS<sup>21</sup> provides a highly stable connection that allows for the use of mobile devices in the vehicle.



7" AND 10.25" TOUCHSCREENS Display screens that are activated via touch, voice control, or touch buttons on the steering wheel are available on the Sprinter.



FOR SUCCESS

10

11

## Thousands of configurations. Unlimited potential.

### When we say the Sprinter is ready for anything, we mean that literally.

Choose from thousands of features, configurations, and upfit solutions that give you the ability to build a van that's ready to work for you now, and prepared to carry your business into the future. It's the difference between a van that you merely drive and a van that is driven to help you succeed.



### **SPRINTER CARGO**

Sprinter Cargo Vans are available in 1500, 2500, 3500, 3500XD, and 4500 series.



## Maximum effort.

Whatever your work demands are, the Sprinter Cargo Van gives you the flexibility to create a configuration to meet your exact needs. The 1500 is a lighter-duty model that delivers big-time productivity. For serious hauling capability, the 4500 model will handle your heaviest jobs. There's also a 2500, a 3500, and a 3500XD model. Whichever you choose, the service intervals of up to 20,000 miles<sup>12</sup> for diesel and up to 15,000 miles<sup>12</sup> for gasoline will keep your productivity high and your cost of ownership low.



Available on the Single tire models, this wheel arch covering's square shape and flat top provide extra storage opportunities, as well as protection for the wheel arch.

Max: 97.9"



The rear doors feature hinges with self-locking mechanisms.



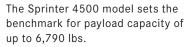
LED strip lighting improves cargoloading vision.



Pallet bracing and tie-downs help when hauling cargo with unusual sizes and shapes<sup>25</sup>







532.6 cu. ft.

22

### **SPECIFICATIONS**

### **TWO ROOF HEIGHTS**

STANDARD ROOF Max: 95.5"



Max: 109.1

**HIGH ROOF** Max: 95.5"



### **THREE LENGTHS**



233.5" (144" WB) 274.3" (170" WB) 290" (170" EXT. WB)

### **SPRINTER CARGO QUICK FACTS**

MAXIMUM PAYLOAD: 6,790 lbs.

MAXIMUM CARGO VOLUME: 532.6 cu. ft.

MAXIMUM TOWING CAPACITY:<sup>26</sup> 7,500 lbs.

MAXIMUM CARGO FLOOR LENGTH: 189.4"

MAXIMUM CARGO FLOOR WIDTH: 70.4"

### ENGINES:

2.0L 4-cylinder turbo gasoline,\* 3.0L 6-cylinder turbo diesel (V6),1 2.0L 4-cylinder diesel (I4)11



### TRANSMISSIONS:

9G-TRONIC 9-speed Automatic Transmission, 7G-TRONIC Plus 7-speed Automatic Transmission



MAXIMUM INTERIOR **STANDING HEIGHT:** 79.1"

\*Gasoline engine not available on all models.

All measurements in inches. All width measurements include mirrors. See page 40 for a complete listing of models and specifications.

### **SPRINTER CREW**

Sprinter Crew Vans are available in 2500, 3500, 3500XD, and 4500 series.



# Carrying you forward.

Once again, we've created a van to fulfill a specific need. The Sprinter Crew Van seats up to five, and still has room for materials or cargo. To fulfill the need for power and desire for the convenience of gasoline, a 4-cylinder turbocharged gasoline engine with a Best-in-Class 9G-TRONIC 9-speed transmission is standard equipment.\* A V6 turbo diesel engine<sup>11</sup> with a 7-speed transmission is also available.



Max: 97.9"

The removable 3-seat bench is covered in durable upholstery and gives your crew a roomy, safe, and comfortable ride.



In addition to seating for up to five people, the Sprinter Crew Van features ample cargo space.



\*Gasoline engine not available on all models.

All measurements in inches. All width measurements include mirrors. See page 42 for a complete listing of models and specifications.

### **SPECIFICATIONS**

### **TWO ROOF HEIGHTS**

STANDARD ROOF Max: 95.5"



Max: 109.1"

**HIGH ROOF** Max: 95.5"



**TWO LENGTHS** 



274.3" (170" WB)

### **SPRINTER CREW QUICK FACTS**

	ENGINES: 2.0L 4-cylinder turbo gasoline,* 3.0L 6-cylinder turbo diesel (V6); <sup>11</sup> 2.0L 4-cylinder diesel (I4) <sup>11</sup>
₹	MAXIMUM INTERIOR STANDING HEIGHT: 77"
\$	TRANSMISSIONS: 9G-TRONIC 9-speed Automatic Transmission, 7G-TRONIC Plus 7-speed Automatic Transmission
Ĺ	SEATING CAPACITY: Up to five

### **SPRINTER PASSENGER**

Sprinter Passenger Vans are available in 1500 & 2500 series.



## Seats 15. Stands alone.

Looking to carry more passengers? The Sprinter accomplishes that in a big way with seating for up to 15 people.\* USB-C ports can keep them connected, and the spacious rear storage area provides ample room for luggage. All the while, you'll know that they're protected by a level of safety only Mercedes-Benz can deliver.



The Sprinter Passenger Van offers seating for up to 15 adults.\*



An impressive interior standing height of up to 6'3" provides greater passenger comfort with plenty of room to move.



Roof air conditioning comes in two output levels, including a high-performance air conditioner.



The ergonomic rear seats have individual headrests and an available reclining option.

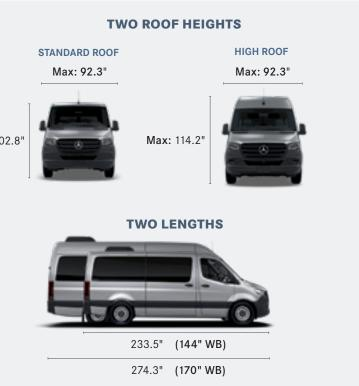


The maximum 69.8" floor width and generous legroom mean there's plenty of room to sit and stretch out.









### **TWO INTERIOR CONFIGURATIONS**

12-PASSENGER (144" WB)

15-PASSENGER (170" WB)\*



### **SPRINTER PASSENGER QUICK FACTS**

MAXIMUM PAYLOAD: 3,583 lbs.

MAXIMUM CARGO VOLUME: 111.2 cu. ft.

MAXIMUM TOWING CAPACITY:26 5,000 lbs.

TRANSMISSIONS:

9G-TRONIC 9-speed Automatic Transmission, 7G-TRONIC Plus 7-speed Automatic Transmission

\*Seating for 15 only available on diesel model. <sup>†</sup>Gasoline engine not available on all models.



### ENGINES:

2.0L 4-cylinder turbo gasoline, 3.0L 6-cylinder turbo diesel (V6),<sup>11</sup> 2.0L 4-cylinder diesel (I4)11



MAXIMUM INTERIOR STANDING HEIGHT: 75.5"



STANDARD FRONT + REAR A/C



**SEATING CAPACITY:** Up to 15\*

All measurements in inches. All width measurements include mirrors. See page 45 for a complete listing of models and specifications.

### **SPRINTER CAB** CHASSIS/CUTAWAY

Sprinter Cab Chassis/Cutaway Vans are available in 3500XD & 4500 series.

10.0

# Ready for your future.

A successful future starts with a strong foundation. That's exactly what the Sprinter Cab Chassis/ Cutaway gives you. From a box truck to a technologically advanced RV, its flat, unobstructed frame rails let you design virtually anything you'd like. Motivation for your plans comes from the powerful and efficient V6 turbo diesel engine<sup>11</sup> with a 7G-TRONIC Plus 7-speed automatic transmission.



Choose between the standard 3500XD model (GVWR of 11,030 lbs.) or the optional 4500 model (GVWR of 12,125 lbs.) and build the Sprinter Cab Chassis/ Cutaway that works best for you.



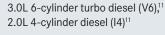
The Sprinter's flat, unobstructed frame rails are the perfect place to bring your vision of the ideal business vehicle to life.

### **SPRINTER CAB CHASSIS/CUTAWAY QUICK FACTS**



MAXIMUM PAYLOAD: 7,484 lbs.







TRANSMISSION:

7G-TRONIC Plus 7-speed Automatic Transmission

All measurements in inches. All width measurements include mirrors. See page 46 for a complete listing of models and specifications.

### **SPECIFICATIONS**



**TWO LENGTHS** 



245.9" (144" WB)

### 273.5" (170" WB)



MAXIMUM TOWING CAPACITY:26 7,500 lbs.



SEATING CAPACITY: Up to three

### **SPRINTER 4x4**

Sprinter 4x4 Vans are available in 2500 & 3500XD series.

Make your own roads.

Whether you're on the job or off the main road, you can run up against situations you can't control, like bad weather or rough terrain. You can try and avoid them, or meet them head-on with the on-demand 4-wheel drive option. The Sprinter 4x4 features a higher wading depth, a low-range gear, and a standard V6 turbo diesel engine<sup>11</sup> that can power you through even the toughest conditions.

> The Sprinter 4x4 option is available in select Passenger, Crew, or Cargo Van configurations.

### PASSENGER



### CARGO

Max: 100.1

### **TWO ROOF HEIGHTS** STANDARD ROOF **HIGH ROOF**

Max: 95.5"



All measurements in inches. All width measurements include mirrors. A complete listing of models and specifications begins on page 40.

Max: 95.5"





**THREE LENGTHS** 

**TWO LENGTHS** 

233.5" (144" WB)

274.3" (170" WB)

**ONE LENGTH** 

233.5" (144" WB)





### Get your concept up and running.

You have a concept in mind – let a Mercedes-Benz Vans ExpertUpfitter build it for you. Our job is to help you find a van that is ready to fit your ultimate conversion needs. With the Best-in-Class cargo volume of the Sprinter, and the impressive 7,484 lbs. of payload of the Sprinter 4500 Cab Chassis/Cutaway, each Mercedes-Benz Van is a blank canvas on which you can create a design to meet your specific needs. Whether you are in need of a simple work van interior, a mobile veterinarian clinic, or the ultimate RV, Mercedes-Benz Vans is making you mobile and taking your business to new places.

Qualified Upfitters adhere to the Upfitting Guidelines to become part of the Mercedes-Benz Vans ExpertUpfitter network. These Upfitters are committed to the highest engineering standards and levels of customer satisfaction. Working with an ExpertUpfitter gives you the flexibility to be creative and the assurance that Mercedes-Benz Vans is here to support your needs.

Find your ExpertUpfitter today at www.upfitterportal.com/en-us/upfitters/locator

### Your one stop for productivity.

You're the expert in your trade, and your van is the tool with which to get the job done. ExpertSOLUTIONS<sup>27</sup> allows you to quickly configure your van and order directly via your Mercedes-Benz Vans dealer to get you exactly the van you want right when you need it, so you can concentrate on finishing the job.

Build your van now or get inspired by visiting www.mbvans.com/en/upfitting

ExpertSOLUTIONS<sup>27</sup> providers Auto Truck, Knapheide, and Driverge bring you a portfolio of turnkey solutions for your specific line of business-HVAC, Plumbing, Electrical, Telecommunication, Contracting, Delivery, Refrigeration, Food Services, and People Moving-all at a preferred price. These preconfigured solutions from industry-leading manufacturers are customized to fit your Mercedes-Benz Van. The ordering process is streamlined, and installation is simple: all ExpertSOLUTIONS<sup>27</sup> can be fitted directly as Ship-Thru, right next to our factory in South Carolina, which saves you time and ensures seamless integration, quick delivery, and consistent quality.



SHIP-THRU







# We have your back.

VanCARE is a promise to our customers to deliver genuine parts, superior service, and unparalleled commitment to getting you back on the road as quickly as possible. We know that for you, it isn't a van – it's a tool you need to make a living.

For more information, visit www.mbvans.com/sprinter/mercedes-van-parts-and-services

### **ROADSIDE ASSISTANCE<sup>28</sup>**

All Mercedes-Benz Vans come standard with our 24-hour Roadside Assistance Program<sup>28</sup> and expert advice 24/7 through the Mercedes-Benz Customer Assistance Center, providing you with peace of mind and help when you need it most.

### ServiceCARE — Service solutions built for you

Whether it's a maintenance service, unexpected warranty work, or now a wear and tear repair, our ServiceCARE products are customized solutions for you. You can now focus on your business with your vehicles always in top shape, minimizing your downtime and maximizing your financial cost control.



### The all-inclusive service package

If you require comprehensive additional protection for your van, loc our Complete product. This package covers all workshop work, incl tear repairs. The vehicle is ready for action when you need it, and y safely under control.

Extended Limited Warranty (ELW) Service Repair More warranty. More certainty.

The Extended Limited Warranty product offers you greater coverage for electrical, and electronic components. It protects you against unforesee costs, and without any deductibles, you get the benefit of predictable a conditions.



### Maintenance (PPM) Keeping your van in top shape

Service R

Regular and accurate checking of the most important vehicle parts ensures that your van continues to deliver outstanding performance Maintenance prevents unnecessary repair costs and keeps downti

Manufacturer Warranty Overview	3 yea
New Vehicle Warranty	
Powertrain Warranty	
Diesel Engine Limited Warranty	
Federal Emissions Warranty Diesel	

Service Repair Wear & Tear	Term	Gas Sprinter Term
on for your van, look no further than	3 years / 60k / 3 services	3 years / 60k / 4 services
orkshop work, including wear and you need it, and you keep costs	4 years / 80k / 4 services	4 years / 80k / 5 services
	5 years / 100k / 5 services	5 years / 100k / 6 services

r 🗌 Wear & Tear	Term
or mechanical,	5 years / 100,000 miles
een repair and attractive	6 years / 120,000 miles
	7 years / 140,000 miles

Repair 🗌 Wear & Tear	Term
ts and functions	3 years / 2 services
ice and reliability. time minimal.	5 years / 4 services
	7 years / 6 services

ears / 36k	5 years / 100k	
•		
	•	
	•	
	•	

### SPRINTER **OVERVIEW**

### Applies to all Sprinter models

OWERTRAINS						SPRINTER MO	DEL OVERVIEW			
	2.0L 4-Cylinder Turbo Gasoline*	3.0L V6 Turbo Diesel <sup>11</sup>	2.0L I4 Diesel <sup>11</sup>							
onfiguration	DOHC	DOHC	DOHC	Body Length	Ro	oof Heights	1500 Model	2500 Model	3	3500 Model
el injection	Direct	Direct	Direct							
uction system	Bosch Injection	Common-Rail-Direct-Injection	Common-Rail-Direct-Injection				G	© <b>D</b> 4×4		D
nders	4	6	4		STA	ANDARD ROOF				
inder heads	Aluminum	Aluminum	Aluminum	STANI	NDARD		-0-0-	0		-0-0
ck material	Aluminum	Aluminum	Aluminum	(14-	44")		G	G D 4×4		D
re/stroke	83.0mm/92.0mm	83.0mm/92.0mm	83.0mm/99.0mm							
ompression ratio	9.8:1	18.0:1	16.2:1				0 0	000	l	
ansmission	9G-TRONIC 9-Speed Automatic Transmission	7G-TRONIC Plus 7-Speed Automatic Transmission	7G-TRONIC Plus 7-Speed Automatic Transmission							
rsepower @ rpm	188 hp @ 5,000 rpm	188 hp @ 3,800 rpm	161 hp @ 3,800 rpm	CARGO VAN	DNG ,			G D 4×4		0
que lb-ft @ rpm	258 lb-ft @ 2,500-3,500 rpm	325 lb-ft @ 1,400-2,400 rpm	266 lb-ft @ 1,400-2,400 rpm	(17)		HIGH ROOF				
commended fuel	Regular 87 Octane	B5 Diesel	B5 Diesel					-00	2	0 0
I tank capacity	22 gal	24.5 gal	24.5 gal					D 4×4		D
	STANDARD	FEATURES		EXTRA	A LONG " EXT)	HIGH ROOF				
	MECH	ANICAL		(170	EXT)			0 0	2	0 0
soline engine only	Diesel engine only	Gasoline and Diesel engines						G D 4×4		D
Engine: 2.0L 4-Cylinder Turbo Gasoline	Engines: 3.0L V6 Turbo Diesel, 2.0L I4 Diesel	• AGM Battery 12V AH 850A	<ul> <li>Pre-installation for Switch Panel (not available on 4x4)</li> </ul>		STA	ANDARD ROOF				
9G-TRONIC 9-Speed Automatic Transmission	7G-TRONIC Plus 7-Speed Automatic Transmission	Body Builder Connector	Pre-installation PSM		NDARD 44")			G D 4×4		
Generator 14V/250A	Alternator 14V/220A	Cruise Control	• Pre-wiring for Trailer Hitch	CREW VAN	F	HIGH ROOF				
SULEV Emissions	3rd Generation SCR Emission Control System	• Exhaust Straight to Rear	Remote Key (315mhz) with Central Locking							
Service Interval: Up to 15,000 miles <sup>12</sup>	• ULEV/SULEV Emissions <sup>†</sup>	• Jump-Start Terminal	• Starter Battery Disconnect	L01 (17)	DNG	HIGH ROOF		604×4		
	<ul> <li>Service Interval: Up to 20,000 miles<sup>12</sup></li> <li>Fuel Filter with Water Separator</li> </ul>	Pre-installation for <i>Mercedes me</i> remote services			70)	Roof Heights         STANDARD ROOF         HIGH ROOF         HIGH ROOF         STANDARD ROOF         HIGH ROOF         HIGH ROOF         STANDARD ROOF         HIGH ROOF         HIGH ROOF         HIGH ROOF         HIGH ROOF         HIGH ROOF         HIGH ROOF         STANDARD ROOF         HIGH ROOF         STANDARD ROOF         HIGH ROOF         STANDARD ROOF		0 0	2	
SEATING	EXTERIOR	INT	ERIOR		074		G	G D 4×4		
Adjustable Driver Seat	• Dual-Circuit 4-Wheel Disc Brakes	Adjustable Steering Wheel (Angle)	Outside Temperature Gauge			ANDARD ROOF			à	
djustable Front Passenger Seat	Front and Rear Mudflaps	Air Conditioning, Front	Shelf Above Windshield		NDARD 44")				-	2
rmrest for Driver Seat	Heated and Electrically Adjustable     Exterior Mirrors	• Cupholder, Front	• Speedometer, mph	12-PASS PASSENGER	SENGER	HIGH ROOF		04*4		
Armrest for Front Passenger Seat	<ul> <li>Rear Doors Opening to Side-Wall (optional on 144" &amp; 170" models)</li> </ul>	• Heater, Auxiliary Electric Hot Air	Standard Radio	VAN				0 0	2	2
Fabric, Maturin Black	• Red Diesel Filler Cap (Diesel only)	• Jack, Hydraulic	Storage Compartment     Underneath Cockpit		DNG					
	• Windshield with Filter Band	• KEYLESS-START	• USB-C Socket, 5V	(17) 15-PASS	70") F SSENGER	HIGH ROOF			à	2
		Multifunction Steering Wheel							-	E
TIRES & WHEELS		SAFETY & SECURITY								
All-Season Tires	<ul> <li>4-Wheel Anti-Lock Braking System (ABS)</li> </ul>	• Crosswind Assist <sup>7</sup>	<ul> <li>Load-Adaptive Electronic Stability Program (ESP<sup>®</sup>)<sup>8</sup></li> </ul>	(14-	NDARD STA 44")	ANDARD ROOF				
Unspecified Tire Brand	Active Brake Assist <sup>1</sup>	• Headlight Assistant	<ul> <li>Seat Belt Reminder, Driver/ Passenger</li> </ul>	CAB CHASSIS/ CUTAWAY						

Thorax-Pelvis Side Airbags,<sup>9</sup> Driver/ Passenger

Window Side Airbags,<sup>9</sup> Driver/ Passenger

с ,	2.0L l4 Diesel	· AGWI Battery 12V AH 650A	(not available on 4x4)					
9G-TRONIC 9-Speed Automatic Transmission	7G-TRONIC Plus 7-Speed Automatic Transmission	Body Builder Connector	Pre-installation PSM					
Generator 14V/250A	• Alternator 14V/220A	Cruise Control	Pre-wiring for Trailer Hitch					
SULEV Emissions	3rd Generation SCR Emission Control System	Exhaust Straight to Rear	<ul> <li>Remote Key (315mhz) with Central Locking</li> </ul>					
• Service Interval: Up to 15,000 miles <sup>12</sup>	• ULEV/SULEV Emissions <sup>†</sup>	• Jump-Start Terminal	Starter Battery Disconnect					
	• Service Interval: Up to 20,000 miles <sup>12</sup>	• Pre-installation for Mercedes me						
	• Fuel Filter with Water Separator	remote services						
		INTERIOR						
SEATING	EXTERIOR	INTEF	RIOR					
SEATING  • Adjustable Driver Seat	EXTERIOR • Dual-Circuit 4-Wheel Disc Brakes	• Adjustable Steering Wheel (Angle)	• Outside Temperature Gauge					
Adjustable Driver Seat	• Dual-Circuit 4-Wheel Disc Brakes	Adjustable Steering Wheel (Angle)	Outside Temperature Gauge					
<ul><li>Adjustable Driver Seat</li><li>Adjustable Front Passenger Seat</li></ul>	<ul> <li>Dual-Circuit 4-Wheel Disc Brakes</li> <li>Front and Rear Mudflaps</li> <li>Heated and Electrically Adjustable</li> </ul>	<ul> <li>Adjustable Steering Wheel (Angle)</li> <li>Air Conditioning, Front</li> </ul>	<ul><li>Outside Temperature Gauge</li><li>Shelf Above Windshield</li></ul>					
<ul> <li>Adjustable Driver Seat</li> <li>Adjustable Front Passenger Seat</li> <li>Armrest for Driver Seat</li> </ul>	<ul> <li>Dual-Circuit 4-Wheel Disc Brakes</li> <li>Front and Rear Mudflaps</li> <li>Heated and Electrically Adjustable Exterior Mirrors</li> <li>Rear Doors Opening to Side-Wall</li> </ul>	<ul> <li>Adjustable Steering Wheel (Angle)</li> <li>Air Conditioning, Front</li> <li>Cupholder, Front</li> </ul>	<ul> <li>Outside Temperature Gauge</li> <li>Shelf Above Windshield</li> <li>Speedometer, mph</li> </ul>					
<ul> <li>Adjustable Driver Seat</li> <li>Adjustable Front Passenger Seat</li> <li>Armrest for Driver Seat</li> <li>Armrest for Front Passenger Seat</li> </ul>	<ul> <li>Dual-Circuit 4-Wheel Disc Brakes</li> <li>Front and Rear Mudflaps</li> <li>Heated and Electrically Adjustable Exterior Mirrors</li> <li>Rear Doors Opening to Side-Wall (optional on 144" &amp; 170" models)</li> </ul>	<ul> <li>Adjustable Steering Wheel (Angle)</li> <li>Air Conditioning, Front</li> <li>Cupholder, Front</li> <li>Heater, Auxiliary Electric Hot Air</li> </ul>	<ul> <li>Outside Temperature Gauge</li> <li>Shelf Above Windshield</li> <li>Speedometer, mph</li> <li>Standard Radio</li> <li>Storage Compartment</li> </ul>					

Hill-Start Assist

HOLD Function

• Airbag<sup>9</sup>, Driver/Passenger Front

Breakdown Management

			SPRINTER MOI	DEL OVERVIEW			
Body L	.ength	HIGH ROOFImage: Second sec					
	STANDARD	Roof Heights       1500 Model       2500 Model       3500 Model       3500XD Model       4500 Model         RD       SIANDARD ROOF       Image: SianDard Roof Picture       Image: SianDard Picture					
	(144")	HIGH ROOF	6	6 0 4×4	0	0 4×4	
CARGO VAN	LONG (170")	HIGH ROOF		6 D 4×4	0	0 4×4	0
	EXTRA LONG (170" EXT)	HIGH ROOF		0 4×4	0	04×4	0
	STANDARD	STANDARD ROOF		© <b>0</b> 4×4	0	0 4×4	
CREW VAN	(144")	HIGH ROOF		© <b>0</b> 4×4	•	0 4×4	
CREW VAN	LONG (170")	HIGH ROOF		© <b>0</b> 4×4		0 4×4	
	STANDARD	STANDARD ROOF		6 D 4×4	Image: set of the set of th		
	12-PASSENGER	HIGH ROOF		04×4			
	$ \left  \begin{array}{cccccccccccccccccccccccccccccccccccc$						
	STANDARD (144")	STANDARD ROOF				0 $4 = 4$ $0$ $0$	
CARGO VAN CREW VAN PASSENGER CAB CHASSIS/ CUTAWAY Gas engine availabl	LONG (170")	STANDARD ROOF					
Gas engine availab	ole Diese	el engine available	4x4 available only with di	esel engine.			

Description         Str. 1         Str.11 <thstr.11< th=""> <thstr.1< th="">         Str.1</thstr.1<></thstr.11<>		Γ	Г	Г	Г	Г		L				Γ		I.	I.	T	T	
> A. I. A. I. A. Contra J. S. J. X. J. X. X. X. X. X. A. S. C. Poliader and readers of the standard of	ADDITIONAL STANDARD FEATURES (CARGO)		0		0XD	0			0		DXD	0						0XD
Ans. As for ends Queries       X </td <td>MECHANICAL</td> <td>150</td> <td>250</td> <td>350</td> <td>350</td> <td>45(</td> <td></td> <td>150</td> <td>250</td> <td>350</td> <td>350</td> <td>45(</td> <td></td> <td>150</td> <td>250</td> <td></td> <td>22</td> <td>350</td>	MECHANICAL	150	250	350	350	45(		150	250	350	350	45(		150	250		22	350
Automa Automa (i)         X	<ul> <li>Aux. fuel sending unit with fuel tap**</li> </ul>		X				Cable duct – side-wall				X	X	Stabilization Level II					Х
- Order Service range prefix - Year and Provide Conference on the prefix of the conference of the con	Axle ratio 3.923**		X				Front axle reinforced						Tire pressure monitoring lamp	X	X	(		
NTERO  A demonstration of the second	Axle ratio 4.182 (standard on 2500 gas models only)				X	X	Omission bulkhead				X	X						
Instruction         Image Number of the structure         Image Numerof the structure         Image Number of the s	Cable duct - rear portal	X	X	X	X	X	Stabilization Level I	X	X	(			]					
UNIDAD         THE & MUEL         UNIDAD           1:2: Description         X	NTERIOR  Interior lights, cargo compartment	ТХ	TX		X	X	Wood floor deletion	Тх	Tx			X	]					
• 3 dipter light         X		17	17	1.	10	17		17	1.	. 1	10	17	4					
1: Hybord       X		Ιx	Ιx	Ιx	Ιx	Ιx		1	Г	Тх	X	Ιx		Τ	1		хT	Х
Part and 1, 10 <sup>4</sup> opening <ul> <li>X X X X X X X X X X X Service starting</li> <li>X X X X X X X X X X X X X X Service starting</li> <li>X X X X X X X X X X X X X X X X X X X</li></ul>	High roof					-	6.5 J x 16 steel wheels	Ιx	Τx	_		1		Τx	Τx		Ť	
in an multiple	Rear doors, 180° opening						Dual rear wheel tires	$\vdash$	t	Τx	X	X	SAFETY & SECURITY					
Stating door, passenger side         X	Rear mudflaps	X				X	Spare wheel	X	Тx		X	X	<ul> <li>360° camera<sup>6</sup> (rearview mirror display)</li> </ul>	Ιx	Ιx		хT	Χ
1 Yr Joweddin, rear donlar, raw congartness, X X X X X X A - Additional ground wild study.       X X X X X X X X - Additional ground wild study.       X X X X X X - Additional ground wild study.       X X X X X X - Additional ground wild study.       X X X X X - Additional ground wild study.       X X X X X - Additional ground wild study.       X X X X X - Additional ground wild study.       X X X X X - Additional ground wild study.       X X X X - X - Additional ground wild study.       X X X X - X - Additional ground wild study.       X X X X - X - Additional ground wild study.       X X X X - X - Additional ground wild study.       X X - X - X - X - Additional ground wild study.       X X - X - X - X - Additional ground wild study.       X X - X - X - X - Additional ground wild study.       X X - X - X - X - Additional ground wild study.       X X - X - X - X - Additional ground wild study.       X X - X - X - X - Additional ground wild study.       X X - X - X - X - Additional ground wild study.       X X - X - X - X - Additional ground wild study.       X X - X - X - X - Additional funct.       X X - X - X - Additional funct.       X X - X - X - Additional funct.       X X - X - X - Additional funct.       X X - X - X - Additional funct.       X X - X - X - Additional funct.       X X - X - X - Additional funct.       X X - X - X - Additional funct.       X X - X - X - Additional funct.       X X - X - X - Additional funct.       X X - X - X - Additional funct.       X X - X - X - X - Additional funct.       X X - X - X - X - Additional funct.       X X - X - Additional funct.       X X - X - X - Additional funct.       X - X - X - Additional funct.       X	Sliding door, passenger side	X				X	Spare wheel bracket below frame	X	X	( X	X	X	Longitudinal member reinforcement	X	X		X	Х
1 Yr Joweddin, rear donlar, raw congartness, X X X X X X A - Additional ground wild study.       X X X X X X X X - Additional ground wild study.       X X X X X X - Additional ground wild study.       X X X X X X - Additional ground wild study.       X X X X X - Additional ground wild study.       X X X X X - Additional ground wild study.       X X X X X - Additional ground wild study.       X X X X X - Additional ground wild study.       X X X X - X - Additional ground wild study.       X X X X - X - Additional ground wild study.       X X X X - X - Additional ground wild study.       X X X X - X - Additional ground wild study.       X X - X - X - X - Additional ground wild study.       X X - X - X - X - Additional ground wild study.       X X - X - X - X - Additional ground wild study.       X X - X - X - X - Additional ground wild study.       X X - X - X - X - Additional ground wild study.       X X - X - X - X - Additional ground wild study.       X X - X - X - X - Additional ground wild study.       X X - X - X - X - Additional ground wild study.       X X - X - X - X - Additional funct.       X X - X - X - Additional funct.       X X - X - X - Additional funct.       X X - X - X - Additional funct.       X X - X - X - Additional funct.       X X - X - X - Additional funct.       X X - X - X - Additional funct.       X X - X - X - Additional funct.       X X - X - X - Additional funct.       X X - X - X - Additional funct.       X X - X - X - Additional funct.       X X - X - X - X - Additional funct.       X X - X - X - X - Additional funct.       X X - X - Additional funct.       X X - X - X - Additional funct.       X - X - X - Additional funct.       X		L	L	L	ļ.	L			L						L	L		Q
1 Yr Joweddin, rear donlar, raw congartness, X X X X X X A - Additional ground wild study.       X X X X X X X X - Additional ground wild study.       X X X X X X - Additional ground wild study.       X X X X X X - Additional ground wild study.       X X X X X - Additional ground wild study.       X X X X X - Additional ground wild study.       X X X X X - Additional ground wild study.       X X X X X - Additional ground wild study.       X X X X - X - Additional ground wild study.       X X X X - X - Additional ground wild study.       X X X X - X - Additional ground wild study.       X X X X - X - Additional ground wild study.       X X - X - X - X - Additional ground wild study.       X X - X - X - X - Additional ground wild study.       X X - X - X - X - Additional ground wild study.       X X - X - X - X - Additional ground wild study.       X X - X - X - X - Additional ground wild study.       X X - X - X - X - Additional ground wild study.       X X - X - X - X - Additional ground wild study.       X X - X - X - X - Additional ground wild study.       X X - X - X - X - Additional funct.       X X - X - X - Additional funct.       X X - X - X - Additional funct.       X X - X - X - Additional funct.       X X - X - X - Additional funct.       X X - X - X - Additional funct.       X X - X - X - Additional funct.       X X - X - X - Additional funct.       X X - X - X - Additional funct.       X X - X - X - Additional funct.       X X - X - X - Additional funct.       X X - X - X - X - Additional funct.       X X - X - X - X - Additional funct.       X X - X - Additional funct.       X X - X - X - Additional funct.       X - X - X - Additional funct.       X	. ,	500	500	500	500	500		500	200	500	500	500		500	500		0.06	500
1155 social       X <td< td=""><td></td><td></td><td></td><td></td><td></td><td></td><td>Additional Euses (40/80/150/100 America)</td><td></td><td></td><td></td><td></td><td>_</td><td>Front ayle reinforced (standard on 4500 model)</td><td></td><td></td><td></td><td>_</td><td></td></td<>							Additional Euses (40/80/150/100 America)					_	Front ayle reinforced (standard on 4500 model)				_	
0.9 Degree fination point - new down         X	· · · · ·						· · · · · · · · · · · · · · · · · · ·						· · · · · · · · · · · · · · · · · · ·	$\uparrow^{\uparrow}$				
Additional barber for retroll consumery, and a strand of the st														X				Â
		1	1	1	1	1	· · · · · · · · · · · · · · · · · · ·		ť	1		1			1	1	-i	
advance       A       X </td <td></td> <td>X</td> <td>X</td> <td></td> <td>X</td> <td>X</td> <td></td> <td></td> <td></td> <td></td> <td>X</td> <td>X</td> <td>-</td> <td></td> <td></td> <td></td> <td></td> <td></td>		X	X		X	X					X	X	-					
university         Value		X	X	X	X	X								X	X		X	X
angine comparising       A			+	╞	┢	-	-										X	Х
Apple non-point control         X		X	X	X	X	X											x	Y
A dational Fuenes (40/80/80/100 Ampere) X   X   X   X   X   X   X   X   X   X	- ·						· · · · · · · · · · · · · · · · · · ·										^	X
Article Annumatic Leafford Back       X								$\uparrow$			X	X					x	Х
Artice Man-made Learther Black     X																		
F. Edur, C. aluma Black  X X X X X X X Door sill – protective edge X X X X X X + MBUX 6-hour runtime X X X X X X + Door sill – protective edge X X X X X X + MBUX 6-hour runtime X X X X X X + Door sill – protective edge X X X X X + Opticnal 3-buttom keys A coacial Prevaouting Preva		IX	Tx	Tx	Ιx	IX	Heated driver seat		Tx			IX	Heated front passenger seat	Tx			хT	X
Part org, fixed window, phasenger all       X		Î	<u>†</u> χ	ΤÂ	ΤÂ	ΙÂ		17	17			17		17			~ [	_
2 nd row, find window, passenger side       X																		
2 nd row, fixed window, passenger side X X X X + Electrically, headed windsheld X X X X + Gordinal Solution, keys X X X X + Koussile Addition of Section X + X X X + K + Control of Section X + X + X + X + X + X + X + X + X + X		LV.	TV			1 v						LV						V
Acutation Package       X									ΗŞ							÷Ľ	×  -	X
Assist handle, B-piller       X <td></td> <td></td> <td></td> <td></td> <td></td> <td></td> <td></td> <td></td> <td>ł÷</td> <td><u>++</u></td> <td></td> <td></td> <td></td> <td></td> <td></td> <td>÷Ľ</td> <td><u>}</u></td> <td>×</td>									ł÷	<u>++</u>						÷Ľ	<u>}</u>	×
Assist Andle, left rear door       X <td< td=""><td></td><td></td><td></td><td></td><td></td><td></td><td>· · · · · ·</td><td></td><td></td><td></td><td></td><td></td><td>•</td><td></td><td></td><td></td><td></td><td>^ V</td></td<>							· · · · · ·						•					^ V
Assist Indie, right rear door.       X       <								┢							-	_		X
C ab rewall liner       X								-										X
Cargo bashing rails, head height     X							,	Ιx					,,,,,,,,,,,,,,,,,,,,,,,,,,,,,,,,,,,,,,,					X
: Gargo partition X X X X X X + Heat insulation, rear compartment X X X X X + Gorf An, electric X X X X X + Gargo straps, Lenge <sup>25</sup> X X X X + Hinged lid for storage compartment X X X X X + Second An, electric X + X X X X + Gargo straps, Dring <sup>25</sup> X X X X + Hinged lid for storage compartment X X X X X + Second A X X X X + Second X X X X X + Hinged lid for storage compartment X X X X X + Second X X X X X + Hinged lid for storage compartment X X X X X + Second X X X X X + Second X X X X + Hinged lid for storage compartment Cluster with color display X X X X X + Second X X X X + Second X X X X X + Second X X X X X + Second X + Second X + Second X + X + X + Lashing rails, floor-level (Jus four anchors) X X X X + Second X + Second X + X X X + Second X + X X + Second X + X + X + Second X + Second X + X + X + Second X + Se											_							X
Cargo partition with one window     X																		
Cargo straps, D-inigs <sup>10</sup> X       X							· · · ·						,					Х
Cargo straps, lashing rails <sup>12</sup> Charging Package, dashboard     X X X X X X X X X X X X X X X X X	<ul> <li>Cargo straps, D-rings<sup>25</sup></li> </ul>																	Х
changing Package, dashboard       X	<ul> <li>Cargo straps, lashing rails<sup>25</sup></li> </ul>						<ul> <li>Instrument cluster with color display</li> </ul>	-										
Gigarette lighter & ash cup, front     X	Charging Package, dashboard	X	X	X	Тх	X	Keys, two additional masters	X					Side-wall paneling waist height PVC		X		X	Х
DEF filled filler cap - lockable       X	Cigarette lighter & ash cup, front	Х	X	X	X	X	<ul> <li>Lashing rails, floor-level (plus four anchors)</li> </ul>	X					Storage compartment above cabin					Х
Doornounted assist handle, driver & passenger       X <td< td=""><td>Coat hooks in driver cabin</td><td>X</td><td>X</td><td>X</td><td>X</td><td>X</td><td><ul> <li>Lashing rails, waist-level</li> </ul></td><td></td><td></td><td></td><td>X</td><td>X</td><td>THERMOTRONIC automatic climate control</td><td>X</td><td>X</td><td></td><td>X</td><td>Х</td></td<>	Coat hooks in driver cabin	X	X	X	X	X	<ul> <li>Lashing rails, waist-level</li> </ul>				X	X	THERMOTRONIC automatic climate control	X	X		X	Х
Inter & passenger       Image: Mail Mail Mail Mail System Will Y Udulischem Kill Y       Image: Mail Kill Y       Image: Mail Kill Y       Image: Mail Kill Y       Image: K	DEF fluid filler cap – lockable	X	X	X	X	X	Light/motion sensor in rear compartment	X	X		X	X	Tray for smartphones incl. wireless charging	X	X		ХŢ	Х
Black tinting (90%) for rear windows       X	Door-mounted assist handle, driver & passenger						MBUX Multimedia System with 7" touchscreen <sup>16</sup>	X	X				Wood floor with six D-rings <sup>25</sup>					Х
Data Uniting (Vol) on teal windows)       A	XTERIOR												TIRES & WHEELS					
Bumpers front/rear primed       X<	Black tinting (90%) for rear windows	X	X	X	X	X	Heated rear window(s) with washers/wipers	X	X	( x	X	X					x	Х
Delection of Sprinter badge, left rear door       X	Bumpers front/rear primed	X	X	X	X	X	High roof (standard on 3500)	X	X		X	X	Light-alloy wheels 6.5 J x 16	X	X		+	
Delection of Sprinter badge, left rear door       X	Bumper step, rear, Grey	X	X	X	X	X	Mounting rails for roof rack	X	X		İΧ	X	Loadable wheel arch	X	X			
Delection of Sprinter badge, left rear door       X		X	X	X				X	X	$(\top X)$	X	X	M+S winter tires	X	X	Д.	ХГ	X
Elec. closing assist right sliding door (soft close)       X			÷			X								X	÷	+	×	
Elec. closing assist right sliding door (soft close)       X		ÎX	1Ŷ	1x	1Ŷ	Î		Î	1x	tî	Î	Îx		1Ŷ	1Ŷ	ť	χŀ	
• Electric sliding door right       X <t< td=""><td></td><td>X</td><td>X</td><td>X</td><td>X</td><td>X</td><td></td><td>X</td><td>X</td><td></td><td>X</td><td>X</td><td></td><td>X</td><td>1 X</td><td></td><td>Χİ</td><td>χ</td></t<>		X	X	X	X	X		X	X		X	X		X	1 X		Χİ	χ
Fixed window center left       X </td <td>Electric sliding door right</td> <td></td> <td>X</td> <td>X</td> <td>X</td> <td>X</td> <td><ul> <li>Sliding door, two-stage opening</li> </ul></td> <td>X</td> <td>X</td> <td></td> <td>X</td> <td>X</td> <td>Steel wheels: 8.5 J x16 Rr; 6.5 J x16 Fr (Super Single)</td> <td></td> <td>Т</td> <td></td> <td>XI</td> <td>Х</td>	Electric sliding door right		X	X	X	X	<ul> <li>Sliding door, two-stage opening</li> </ul>	X	X		X	X	Steel wheels: 8.5 J x16 Rr; 6.5 J x16 Fr (Super Single)		Т		XI	Х
Fixed window center left       X </td <td></td> <td>X</td> <td>Ϋ́</td> <td>X</td> <td>X</td> <td>X</td> <td></td> <td>X</td> <td>X</td> <td>Ϋ́</td> <td>X</td> <td></td> <td></td> <td>X</td> <td>Ϋ́</td> <td>1</td> <td>X</td> <td>X</td>		X	Ϋ́	X	X	X		X	X	Ϋ́	X			X	Ϋ́	1	X	X
Fixed window center right       X <thx< th="">       X<!--</td--><td></td><td>X</td><td>+¥</td><td></td><td>Y</td><td>X</td><td></td><td></td><td><math>\vdash</math></td><td></td><td></td><td>1</td><td></td><td>X</td><td>÷</td><td>H</td><td>2+</td><td>X</td></thx<>		X	+¥		Y	X			$\vdash$			1		X	÷	H	2+	X
Half-sided step rear (for trailer hitch)       X <td></td> <td>X</td> <td>X</td> <td>X</td> <td>X</td> <td>X</td> <td></td> <td></td> <td></td> <td></td> <td></td> <td></td> <td>Wheel chocks</td> <td>X</td> <td>X</td> <td></td> <td>Хİ</td> <td>X</td>		X	X	X	X	X							Wheel chocks	X	X		Хİ	X
360° camera <sup>6</sup> X       X	Fixed window center right	X	X	X	X	X	Windows in rear doors	X	X	(   X	X	X		X	X		X	Х
Active Distance Assist DISTRONIC**5       X						1.11			1.	( ] ) :					1	(1)	V 1	
Active Lane Keeping Assist <sup>10</sup> X       <	Half-sided step rear (for trailer hitch)	1.1	TE	1					IX	ιX	IX	IX	Exterior Lighting Package	IX	IX		X	Х
Blind Spot Assist <sup>3</sup> X       X	Half-sided step rear (for trailer hitch) SAFETY & SECURITY 360° camera <sup>4</sup>			X	X	X											V I	V
• Emergency flashlight          X	Half-sided step rear (for trailer hitch)     SAFETY & SECURITY     360° camera <sup>6</sup> Active Distance Assist DISTRONIC <sup>®5</sup>	X	X	X	X	X	Cargo Protection Package	Х	X		X	Х	Heavy-Duty-Cargo Protection Package	X	X			X
• First-aid kit       X	Half-sided step rear (for trailer hitch)     SAFETY & SECURITY     360° camera <sup>4</sup> Active Distance Assist DISTRONIC <sup>®5</sup> Active Lane Keeping Assist <sup>10</sup>	X X	X X	X	X	XX	Cargo Protection Package     Chrome Grille Package	X	X		X	X X	Heavy-Duty-Cargo Protection Package     Premium Package	X	X		X	Х
• Fog lamp with cornering light function       X     X     X     X     • DISTRONIC® Addition Premium Package     X     X     X     V     • Swivel Seat Package     X <td>Half-sided step rear (for trailer hitch)      SAFETY &amp; SECURITY      360° camera<sup>6</sup>      Active Distance Assist DISTRONIC<sup>85</sup>      Active Lane Keeping Assist<sup>10</sup>      Blind Spot Assist<sup>3</sup></td> <td>X X X</td> <td>Х Х Х</td> <td>X X X</td> <td>Х Х Х</td> <td>X X X</td> <td>Cargo Protection Package     Chrome Grille Package     Comfort Package</td> <td>X X X</td> <td>X X X</td> <td></td> <td>X</td> <td>X X X</td> <td>Heavy-Duty-Cargo Protection Package     Premium Package     Premium Plus Package</td> <td>X X X</td> <td>X X X</td> <td></td> <td>X X</td> <td>X X</td>	Half-sided step rear (for trailer hitch)      SAFETY & SECURITY      360° camera <sup>6</sup> Active Distance Assist DISTRONIC <sup>85</sup> Active Lane Keeping Assist <sup>10</sup> Blind Spot Assist <sup>3</sup>	X X X	Х Х Х	X X X	Х Х Х	X X X	Cargo Protection Package     Chrome Grille Package     Comfort Package	X X X	X X X		X	X X X	Heavy-Duty-Cargo Protection Package     Premium Package     Premium Plus Package	X X X	X X X		X X	X X
Parking Package X X X X X V Driver Convenience Package X X X X X V Twin Front Passenger Seat X X X X X X X X X X X X X X X X X X X	Half-sided step rear (for trailer hitch) AFETY & SECURITY 360° camera <sup>6</sup> Active Distance Assist DISTRONIC <sup>®5</sup> Active Lane Keeping Assist <sup>10</sup> Blind Spot Assist <sup>3</sup> Emergency flashlight	X X X X	X X X X	X X X X	X X X X	X X X X	Cargo Protection Package     Chrome Grille Package     Comfort Package     Comfort Package (seat addition)	X X X X	X X X X	( X ( X ( X ( X	XXXXXX	X X X X	Heavy-Duty-Cargo Protection Package     Premium Package     Premium Plus Package     RV Suspension Bundle <sup>++</sup>	X X X X	X X X X		X X X	X X X
	Half-sided step rear (for trailer hitch) AFETY & SECURITY 360° camera° Active Distance Assist DISTRONIC®® Active Lane Keeping Assist <sup>10</sup> Blind Spot Assist <sup>3</sup> Emergency flashlight First-aid kit	X X X X X X	X X X X X	X X X X X	X X X X X	X X X X X	Cargo Protection Package     Chrome Grille Package     Comfort Package     Comfort Package     Comfort Package (seat addition)     Comfort Plus Package	X X X X X X	X X X X			X X X X X	Heavy-Duty-Cargo Protection Package     Premium Package     Premium Plus Package     RV Suspension Bundle <sup>++</sup> RV Technical Bundle <sup>++</sup>	X X X X X X	X X X X X		X X X X	X X X X

### **SPRINTER CREW**

													and the owner.	÷.	2
ADDITIONAL STANDARD FEATURES													1.1		1
(CREW)			,	3500XD				。	3500XD					3500XD	
MECHANICAL		00 9 2 2	3	350	4500		2500	3500	250	4500			2500 3500	3500)	
Aux. fuel sending unit with fuel tap				X	X	Front axle reinforced				X		Stabilization Level II		XX	
Axle ratio 3.923**		X				Omission bulkhead	X	Х	X	X	•	Tire pressure monitoring lamp	X		
Axle ratio 4.182 (standard on 2500 gas models only)		X   )	$\langle  $	Х	Х	Stabilization Level I	X								
SEATING															
Aisle-side armrest	)	( )	$\langle  $	Х	Х	Three-seater bench in passenger compartment,     first new (normality includes ISOFIX)	X	X	X	X	ŀ	Wall-side armrest	XX	X	$\langle  $
INTERIOR						first row (narrow); includes ISOFIX	1		1	1	1				
Assist handle, B-pillar			П	Х	Х	Interior lights, cargo compartment	X	X	X	X	1.	Wheelhouse covering			
Black tinting (90%) for rear windows		x D		X	X	Rear window defroster	X	Х	X	X	ŀ	Windows in rear doors	X X X	XX	λ.
Cupholders, front		X )			Х	Roof trim	X	Х	Х	X	ſ				
Floor covering, plastic     Half height load compartment trim		x   ) x   )		X X	X X	Storage compartment with net in rear doors     Warm/cool air duct to rear compartment	X	X	X	XX	-				
		<u>^   /</u>		^		• warm/coor an duct to real compartment	1^			1^	1				
EXTERIOR			<u>,                                     </u>			TIRES & WHEELS			1	1.1		AFETY & SECURITY			
2nd row, fixed window, driver side     2nd row, fixed window, passenger side		X   ) X   )		X X	X X	<ul> <li>5.5 J x 16 steel wheels</li> <li>6.5 J x 16 steel wheels</li> </ul>	X	X	X	X		Longitudinal member reinforcement 360° camera <sup>6</sup> (rearview mirror display)	X X X X		
3rd brake light		λť		Â	X	Dual rear wheel tires	$\uparrow$	x	Τx	X					
High roof		X )	$\langle  $	Х	Х	Spare wheel	X	Х	X	X	1				
Laminated glass rear		X		X	X	Spare wheel bracket below frame	X			X					
Rear doors, 180° opening     Rear mudflaps		X   ) X   )		X X	X X	Tires LT 215/85 R16     Tires LT 245/75 R16	X	×	ľ	X					
Sliding door, passenger side		λĎ		X	X		17		-	-	-				
OPTIONAL FEATURES (OPENI)				۵							I				
OPTIONAL FEATURES (CREW)	;	3	3	3500XD	00		l c	8	3500XD	8			8 8	3500XD	3
MECHANICAL		0.062	5	350	4500		2500	3500	350	4500			2500 3500	3500X	64
<ul> <li>90 Degree fixation point – rear doors</li> </ul>		X D		Х	Х	Additional ground weld studs	X	X	X			Parametric Special Module (PSM)	XX	XX	<
Additional bar for driveshaft & exhaust extension	2	x   )	(	Х	Х	AGM battery 12V 95Ah 850A	X	X	X			Rear spring vibration absorbers	X		4
<ul> <li>Additional battery for retrofit consumers, co-driver seat base</li> </ul>		x   )	$\langle  $	Х	Х	<ul> <li>Axle ratio 3.923**</li> <li>Axle ratio 4.182 (standard on 2500 gas models)</li> </ul>	X	X	X	X	+:	<ul> <li>Speed limitation, 65 mph (standard on 4500 model)</li> <li>Stabilization Level II</li> </ul>	X X X	X	-
Additional battery for retrofit consumers,	1,	x )	7	Х	х	Cutoff relay for additional battery	X	X	X	X	ŀ	Stabilization Level III for 6-cyl diesel models		X >	K
engine compartment						Deactivation lamp monitoring failure	Х	X	X	X		Suspension for comfort & load protection	X		
Additional DIN-slots		X   ) X   )		X X	X X	Electric parking brake     Engine all local diaplay at cald start**	X		$\downarrow$	X		Top speed limitation, 75 mph	XX		
Additional Fuses (40/80/80/100 Ampere)     Additional Fuses (40/80/150/100 Ampere)		λť		Â	X	<ul> <li>Engine oil level display at cold start**</li> <li>Front axle reinforced (standard on 4500 model)**</li> </ul>	Î	ΙÂ X	Ιâ	+^					
SEATING			<u>.</u>	,,			17	17	17						
Artico Man-made Leather Black		x D	(	Х	X	Heated driver seat	ΙX	X	Ιx	ТX	٦				
Fabric, Caluma Black		x   )		Х	Х	Heated front passenger seat	X	Х	X	X X	1				
INTERIOR															
12V power outlet, rear compartment	)	X   )		Х	Х	Heat insulation, rear compartment	X	Х	X	X	_	Rear cabin heater & vents	XX	XX	$\langle \rangle$
115V socket		X   )		X	X	Hinged lid for storage compartment	X	X	X			Rear heater prep	XX	XX	
Acoustic Package     Assist handle, left rear door		X ) X )		X X	X X	Illuminated front exits     Instrument cluster with color display	X	X		X X		Roof fan, electric	X X X X	X X X	
Assist handle, right rear door		x b			X	Keys, two additional masters	X	X		X		Side-wall paneling waist height PVC	XX	x 5	
Cargo straps, D-rings <sup>25</sup>		X D			Х	Leather steering wheel	X	Х				THERMOTRONIC automatic climate control	XX	X)	
Charging Package, dashboard		x   )		Х	Х	Loadable wheel arch	X					Tray for smartphones incl. wireless charging	XX	XX	
Cigarette lighter & ash cup, front				X X	X X	MBUX 6-hour run time     MBUX Multimedia System with 7" touchscreen <sup>16</sup>	X	X	X	X X	ŀ	Wood floor with six D-rings <sup>25</sup>	XX		
Door-mounted assist handle, driver & passenger     Fuel-fired heater booster (17,000 BTU)**		X   ) X   )			X	Navigation	+ <del>^</del>	<u>∱</u>	Ĥ	Â					
Fuel-fired pre-heater/booster (17,000 BTU)**		x D				Optional 3-button keys	X	X	X	X	1				
Half-sided step, rear (for trailer hitch)	)	X )		Х	Х	Overhead storage slot, front center	X	Х	X	X					
Heat insulation, front compartment		x   )	$\langle  $	Х	Х	Painted metallic front & rear bumper	X	X	X	X					
EXTERIOR											1	TIRES & WHEELS			
Bumper step, rear, Grey		X   )		Х	Х	Heated rear window(s) with washers/wipers			X			285/65 R 16 C SUPER-SINGLE-TIRES (Super Single)	X	X	
Bumper step, rear, spring-loaded**1		X		V	V	Mounting rails for roof rack	X			X		Light-alloy wheels 6.5 J x 16	X		
Bumpers front/rear primed     DEF fluid filler cap – lockable		X ) X )		X X	X X	<ul> <li>Opening limiter, electrically operated sliding door</li> <li>Painted metallic front &amp; rear bumper</li> </ul>	X X			X		M+S winter tires Rims painted Arctic White	X X X	XX	
Deletion of "model" badge, right rear door		λÍ		X	X	Primed side moldings	X	X				Rims painted Jet Black		X	
<ul> <li>Deletion of Sprinter badge, left rear door</li> </ul>		X D	$\langle  $	Х	Х	Rear doors, opening to side-wall	X	Х	X	X	•	Spare tire carrier deletion		X	X
Elec. closing assist right sliding door (soft close)     Electric sliding door right		X   ) X   )		X X	X X	Sliding door two-stage opening     Step, wide, at rear end	X			X		Spare wheel deletion Steel wheels: 8.5 J x16 Rr; 6.5 J x16 Fr (Super Single)			X
- Liectric shung door right		λ,	H	Â	X	Trailer crossmember 7,500-lb. capacity	┼			Î		Tire Brand Continental	XX	Î	x
Electric sliding step	- D					Trailer hitch, 5,000 lbs.	X				ŀ	Tire Brand Michelin*	XX	X	X
Electric sliding step     Electrically folding exterior mirrors		X D	$\langle  $				17				110	Tire Brand Kumho		X	
			(	Х	Х		17								Х
Electrically folding exterior mirrors     Electrically heated windshield		X D	(	Х	Х		17					Wheel chocks	X X X X	X	
Electrically folding exterior mirrors     Electrically heated windshield  SAFETY & SECURITY						OPTIONAL PACKAGES		V	1.4	1.14	Ŀ	Wheel chocks	x x	x	Х
Electrically folding exterior mirrors     Electrically heated windshield  SAFETY & SECURITY      360° camera <sup>6</sup>			( (	X	Х	OPTIONAL PACKAGES  • Chrome Grille Package	X		X		•	Wheel chocks Premium Package		x   x >	X X
Electrically folding exterior mirrors     Electrically heated windshield  SAFETY & SECURITY		<pre>x &gt; x &gt; x &gt; x &gt; x &gt; x &gt; x &gt; x &gt; x &gt; x &gt;</pre>		X X	X X	OPTIONAL PACKAGES  Chrome Grille Package  Comfort Package	XXX	Х	X	Х	• • •	Wheel chocks		x   x >	X X
Electrically folding exterior mirrors     Electrically heated windshield  SAFETY & SECURITY      360° camera <sup>6</sup> Active Distance Assist DISTRONIC <sup>®5</sup>		X X		X X X X	X X X X	OPTIONAL PACKAGES  • Chrome Grille Package	X X X X	X X X	X X X	X X X	•	Wheel chocks Premium Package Premium Plus Package		x   x >	X X
Electrically folding exterior mirrors     Electrically heated windshield  SAFETY & SECURITY     360° camera <sup>6</sup> Active Distance Assist DISTRONIC <sup>85</sup> Active Lane Keeping Assist <sup>10</sup> Backup alarm     Blind Spot Assist <sup>3</sup>				X X X X X X	X X X X X	OPTIONAL PACKAGES • Chrome Grille Package • Comfort Package • Comfort Package (seat addition) • Comfort Plus Package • Crew Van Comfort Package	X X X X X X	X X X X	X X X X	X X X X		Wheel chocks Premium Package Premium Plus Package		x   x >	X X
Electrically folding exterior mirrors     Electrically heated windshield  SAFETY & SECURITY     360° camera <sup>6</sup> Active Distance Assist DISTRONIC <sup>85</sup> Active Lane Keeping Assist <sup>10</sup> Backup alarm     Blind Spot Assist <sup>3</sup> Emergency flashlight				X X X X X X X X	X X X X X X	OPTIONAL PACKAGES  Chrome Grille Package Comfort Package Comfort Package Comfort Plus Package Crew Van Comfort Package DISTRONIC® Addition Premium Package	X X X X X X X X	X X X X X	X X X X X	X X X X X		Wheel chocks Premium Package Premium Plus Package		x   x >	X X
Electrically folding exterior mirrors     Electrically heated windshield  SAFETY & SECURITY     360° camera <sup>6</sup> Active Distance Assist DISTRONIC <sup>®6</sup> Active Lane Keeping Assist <sup>10</sup> Backup alarm     Blind Spot Assist <sup>3</sup> Emergency flashlight     First-aid kit				X X X X X X X X X	X X X X X X X X	OPTIONAL PACKAGES  Chrome Grille Package Comfort Package Comfort Package (seat addition) Comfort Plus Package Crew Van Comfort Package DISTRONIC® Addition Premium Package Driver Convenience Package	X X X X X X X X X X	X X X X X X	X X X X X X	X X X X X X X		Wheel chocks Premium Package Premium Plus Package		x   x >	X X
Electrically folding exterior mirrors     Electrically heated windshield  SAFETY & SECURITY     360° camera <sup>6</sup> Active Distance Assist DISTRONIC <sup>85</sup> Active Lane Keeping Assist <sup>10</sup> Backup alarm     Blind Spot Assist <sup>3</sup> Emergency flashlight		<pre>X ) X ) X ) X ) X ) X ) X ) X ) X ) X )</pre>		X X X X X X X X X X X X X X X X X X X	X X X X X X X X X X X X	OPTIONAL PACKAGES  Chrome Grille Package Comfort Package Comfort Package Comfort Plus Package Crew Van Comfort Package DISTRONIC® Addition Premium Package	X X X X X X X X X X X	X X X X X X X X X	X X X X X X	X X X X X X X X		Wheel chocks Premium Package Premium Plus Package		x   x >	X X
Electrically folding exterior mirrors     Electrically heated windshield  SAFETY & SECURITY     360° camera <sup>6</sup> Active Distance Assist DISTRONIC <sup>®6</sup> Active Lane Keeping Assist <sup>10</sup> Backup alarm     Blind Spot Assist <sup>3</sup> Emergency flashlight     First-aid kit     Fog lamp with cornering light function     Misfueling prevention for diesel     Parking Package		X ) X ) X ) X ) X ) X ) X ) X ) X ) X )		X X X X X X X X X X X X X	X X X X X X X X X X X X	OPTIONAL PACKAGES  Chrome Grille Package Comfort Package Comfort Package (seat addition) Comfort Plus Package Crew Van Comfort Package DISTRONIC® Addition Premium Package Diriver Convenience Package Exterior Lighting Package	X X X X X X X X X X X	X X X X X X X X X	X X X X X X X X	X X X X X X X X		Wheel chocks Premium Package Premium Plus Package		x   x >	X X
Electrically folding exterior mirrors     Electrically heated windshield  SAFETY & SECURITY     360° camera <sup>6</sup> Active Distance Assist DISTRONIC <sup>®5</sup> Active Lane Keeping Assist <sup>10</sup> Backup alarm     Blind Spot Assist <sup>3</sup> Emergency flashlight     First-aid kit     Fog lamp with cornering light function     Misfueling prevention for diesel		<pre>X ) X ) X ) X ) X ) X ) X ) X ) X ) X )</pre>		X X X X X X X X X X X X X X X X X X X	X X X X X X X X X X X X X X	OPTIONAL PACKAGES  Chrome Grille Package Comfort Package Comfort Package (seat addition) Comfort Plus Package Crew Van Comfort Package DISTRONIC® Addition Premium Package Diriver Convenience Package Exterior Lighting Package	X X X X X X X X X X X	X X X X X X X X X	X X X X X X X X	X X X X X X X X		Wheel chocks Premium Package Premium Plus Package		x   x >	X X

38 \* Delayed availability on 3500, 3500XD, and 4500 models. \*\* Not available with gasoline engine.

 Parking Package with 360° camera<sup>6</sup> Security alarm with interior motion sensor

 X
 X
 X
 X

 X
 X
 X
 X

 X
 X
 X
 X

For a complete listing of features included in each package, build your van at MBVans.com



### **SPRINTER CARGO**



### **SPRINTER CARGO**

### TECHNICAL OPECIFICATIONS, 2500XI

		500				2500								3500			
Tires		ngle				Single							ar Wheel			Super Singl	
Wheelbase Engine	Gas 14	44" Gas	Gas/Diesel	14 Diesel	4" Gas/Diesel	Diesel	170 Gas/Diesel	Diesel	170 Diesel	' EXT Diesel	Diesel	14" Diesel	170" Diesel	170" EXT Diesel	144" Diesel	170" Diesel	17
Drivetrain Roof height	4x2 Standard	4x2	4x2 Standard	4x4 Standard	4x2 High Roof	4x4 High Roof	4x2 High Roof	4x4 High Roof	4x2	4x4 High Roof	4x2 Standard	4x2 High Roof	4x2 High Roof	4x2 High Roof	4x2 High Roof	4x2 High Roof	-
Passenger capacity	Roof 2-3	2-3	Roof 2-3	Roof 2-3	2-3	2-3	2-3	2-3	2-3	2-3	Roof 2-3	2-3	2-3	2-3	2-3	2-3	
Rows of seats	One	One	One	One	One	One	One	One	One	One	One	One	One	One	One	One	
EXTERIOR Length	233.5"	233.5"	233.5"	233.5"	233.5"	233.5"	274.3"	274.3"	290.0"	290.0"	233.5"	233.5"	274.3"	290.0"	233.5"	274.3"	2
Height	96.3"	107.5"	96.3"	100.1"	107.5"	111.3"	107.3"	110.9"	107.0"	110.5"	96.4"	109.1"	108.7"	108.4"	109.4"	109.1"	
Width - excluding mirrors	79.5"	79.5"	79.5"	79.5"	79.5"	79.5"	79.5"	79.5"	79.5"	79.5"	79.5"	79.5"	79.5"	79.5"	79.5"	79.5"	
Width – including mirrors	92.3"	92.3"	92.3"	92.3"	92.3"	92.3"	92.3"	92.3"	92.3"	92.3"	95.5"	92.3"	92.3"	92.3"	92.3"	92.3"	
Tire track front	67.2"	67.2"	67.2"	67.8"	67.2"	67.8"	67.2"	67.8"	67.2"	67.8"	66.5"	66.5"	66.5"	66.5"	67.2"	67.2"	
Tire track rear	68.2"	68.2"	68.2"	68.2"	68.2"	68.2"	68.2"	68.2"	68.2"	68.2"	60.7"	60.7"	60.7"	60.7"	65.2"	65.2"	
Front overhang BA	40.2"	40.2"	40.2"	40.2"	40.2"	40.2"	40.2"	40.2"	40.2"	40.2"	40.2"	40.2"	40.2"	40.2"	40.2"	40.2"	
Rear overhang (rear axle to end of frame)	49.1"	49.1"	49.1"	49.1"	49.1"	49.1"	63.8"	63.8"	79.6"	79.6"	49.1"	49.1"	63.8"	79.6"	49.1"	63.8"	
Load height, unloaded (ground to cargo floor)	27.5"	27.4"	27.7"	31.5"	27.6"	31.4"	27.5" G	31.1"	27.2"	30.6"	TBD	28.5"	28.1"	27.7"	29.5"	29.2"	
Load height, loaded (ground to cargo floor)	23.3"	23.3"	23.4" G	26.8"	23.4" G	26.8"	23.4"	26.8"	23.5"	26.8"	TBD	23.2"	23.2"	23.3"	25.1"	25.2"	
Side-door opening height	59.8"	71.6"	59.8"	59.8"	71.6"	71.6"	71.6"	71.6"	71.6"	71.6"	59.8"	71.6"	71.6"	71.6"	71.6"	71.6"	
Side-door opening width – sliding	51.0"	49.6"	51.0"	51.0"	49.6"	49.6"	51.0"	51.0"	51.1"	51.0"	49.3"	51.0"	51.0"	51.0"	51.0"	51.0"	T
Rear cargo door opening height	61.0"	72.7"	61.0"	61.0"	72.7"	72.7"	72.7"	72.7"	72.7"	72.7"	61.0"	72.7"	72.7"	72.7"	72.7"	72.7"	t
Rear cargo door opening width	61.2"	61.2"	61.2"	61.2"	61.2"	61.2"	61.2"	61.2"	61.2"	61.2"	60.7"	61.2"	61.2"	61.2"	61.2"	61.2"	
Turning radius (curb-to-curb)	40.7'	40.7'	40.7'	43.3'	40.7'	43.3'	47.2'	50.2'	47.2'	50.2'	45.3'	45.3'	52.5'	52.5'	45.3'	52.5'	t
Ground to first step-side	20.9"	20.8"	20.9"	24.8"	20.8"	24.7"	20.4"	24.2"	20.4"	24.1"	21.6"	21.6"	20.9"	20.8"	21.4"	20.7"	t
INTERIOR			1		1		1		I	I			<u> </u>	I	I		_
Headroom (1st row)	47.3"	56.4"	47.3"	47.3"	56.4"	56.4"	56.4"	56.4"	56.4"	56.4"	47.3"	56.4"	56.4"	56.4"	56.4"	56.4"	
Shoulder room (1st row)	67.4"	67.4"	67.4"	67.4"	67.4"	67.4"	67.4"	67.4"	67.4"	67.4"	67.4"	67.4"	67.4"	67.4"	67.4"	67.4"	
Hip room (1st row)	63.7"	63.7"	63.7"	63.7"	63.7"	63.7"	63.7"	63.7"	63.7"	63.7"	63.7"	63.7"	63.7"	63.7"	63.7"	63.7"	
Legroom (1st row)	38.9"	38.9"	38.9"	38.9"	38.9"	38.9"	38.9"	38.9"	38.9"	38.9"	38.9"	38.9"	38.9"	38.9"	38.9"	38.9"	
Cargo length, front (at floor)	132.9"	132.9"	132.9"	132.9"	132.9"	132.9"	173.6"	173.6"	189.4"	189.4"	103.5"	132.9"	173.6"	189.4"	132.9"	173.6"	
Cargo length, front (at belt)	128.8"	128.8"	128.8"	128.8"	128.8"	128.8"	169.6"	169.6"	185.3"	185.3"	93.1"	128.8"	169.6"	185.3"	128.8"	169.6"	
Cargo width between wheelhouses	53.1"	53.1"	53.1"	53.1"	53.1"	53.1"	53.1"	53.1"	53.1"	53.1"	38.5"	38.5"	38.5"	38.5"	48.4"	48.4"	
Cargo height, maximum (with trim)	TBD	TBD	TBD	TBD	TBD	TBD	TBD	TBD	TBD	TBD	TBD	TBD	TBD	TBD	TBD	TBD	
Cargo height, maximum	67.7"	79.1"	67.7"	67.7"	79.1"	79.1"	79.1"	79.1"	79.1"	79.1"	64.1"	79.1"	79.1"	79.1"	79.1"	79.1"	
(without trim) Maximum floor width	70.4"	70.4"	70.4"	70.4"	70.4"	73.9"	70.4"	70.4"	70.4"	70.4"	70.4"	70.4"	70.4"	70.4"	70.4"	70.4"	
Interior standing height	67.7"	79.1"	67.7"	67.7"	79.1"	79.1"	79.1"	79.1"	79.1"	79.1"	65.3"	79.1"	79.1"	79.1"	79.1"	79.1"	
CARGO CAPACITY											50.0						
Cargo volume (behind last row of seats)	319.0 cu. ft.	374.3 cu. ft.	319.0 cu. ft.	319.0 cu. ft.	374.3 cu. ft.	374.3 cu. ft.	488.1 cu. ft.	488.1 cu.ft.	532.6 cu. ft.	532.6 cu. ft.	222.5 cu. ft	. 328.5 cu. ft.	430.1 cu. ft.	469.4 cu. ft.	358.4 cu. ft.	. 469.2 cu. ft	. 51
Maximum roof load	660 lbs.	330 lbs.	660 lbs.	660 lbs.	330 lbs.	330 lbs.	300 lbs.	300 lbs.	300 lbs.	300 lbs.	660 lbs.	300 lbs.	300 lbs.	300 lbs.	300 lbs.	300 lbs.	3
Maximum available GCWR	13,550 lbs.	13,550 Ibs.	13,930 lbs.	13,930 lbs.	13,930 lbs.	13,930 lbs.	13,930 lbs.	13,930 lbs.	13,930 Ibs.	13,930 Ibs.	15,250 lbs	. 15,250 lbs.	15,250 lbs.	15,250 lbs.	15,250 lbs.	. 15,250 lbs	. 15
MAXIMUM CAPABILITIES	5				407/7		4.0557										
Maximum payload	3,953 lbs.	. 3,876 lbs.	4,453 lbs. G 4,189 lbs. (4-cyl) 4,134 lbs. (6-cyl)	3,781 lbs.	4,376 lbs. G 4,112 lbs. (4-cyl) 4,057 lbs. (6-cyl)	3,704 lbs.	4,057 lbs. G 3,792 lbs. (4-cyl) 3,737 lbs. (6-cyl)	3,373 lbs.	3,682 lbs. (4-cyl) 3,627 lbs. (6-cyl)	3,274 lbs.	4,677 lbs. (4-cyl) 4,622 lbs. (6-cyl)	4,600 lbs. (4-cyl) 4,545 lbs. (6-cyl)	4,247 lbs. (4-cyl) 4,192 lbs. (6-cyl)	4,126 lbs. (4-cyl) 4,071 lbs. (6-cyl)	4,7 10 lbs. (4-cyl) 4,655 lbs. (6-cyl)	4,346 lbs. (4-cyl) 4,291 lbs. (6-cyl)	
Maximum towing <sup>26</sup>	5,000 lbs.	. 5,000 lbs.	5,000 lbs.	5,000 lbs.	5,000 lbs.	5,000 lbs.	5,000 lbs.	5,000 lbs.	5,000 lbs.	5,000 lbs.	7,500 lbs.	7,500 lbs.	7,500 lbs.	7,500 lbs.	7,500 lbs.	7,500 lbs.	7,
GVWR	8,550 lbs.	. 8,550 lbs.	9,050 lbs.	9,050 lbs.	9,050 lbs.	9,050 lbs.	9,050 lbs.	9,050 lbs.	9,050 lbs.	9,050 lbs.	9,900 lbs.	9,900 lbs.	9,900 lbs.	9,900 lbs.	9,900 lbs.	9,900 lbs.	9,
TWR (maximum loaded	500 lbs.	500 lbs.	500 lbs.	500 lbs.	500 lbs.	500 lbs.	500 lbs.	500 lbs.	500 lbs.	500 lbs.		750 lbs.	750 lbs.	750 lbs.	750 lbs.	750 lbs.	7

TECHNICAL SPECIFIC	ATIONS: 35	00XD CARG	0 & 4500										_	_	
Tires		_	_	Dual Rea	r Wheel	3500XD	_	_		Super Single				ar Wheel	
Wheelbase			44"			0"		EXT	144"	170"	170" EXT		4"	170"	170" EXT
Engine Drivetrain	Diesel 4x2	Diesel 4x4	Diesel 4x2	Diesel 4x4	Diesel 4x2	Diesel 4x4	Diesel 4x2	Diesel 4x4	Diesel 4x2	Diesel 4x2	Diesel 4x2	Diesel 4x2	Diesel 4x2	Diesel 4x2	Diesel 4x2
Roof height	Standard Roof	Standard Roof	High Roof	High Roof	High Roof	High Roof	High Roof	High Roof	High Roof	High Roof	High Roof	Standard Roof	High Roof	High Roof	High Roof
Passenger capacity Rows of seats	2-3 One	2-3 One	2-3 One	2-3 One	2-3 One	2-3 One	2-3 One	2-3 One	2-3 One	2-3 One	2-3 One	2-3 One	2-3 One	2-3 One	2-3 One
EXTERIOR		One	One	Olle	Olie	One	One	Olle	One	One	One		One	One	One
Length	233.5"	233.5"	233.5"	233.5"	274.3"	274.3"	290.0"	290.0"	233.5"	274.3"	290.0"	233.5"	233.5"	274.3"	290.0"
Height	97.9"	100.1"	109.1"	111.2"	108.7"	110.9"	108.4"	110.6"	109.1"	109.1"	108.7"	97.8"	108.9"	108.5"	108.2"
Width – excluding mirrors	79.5"	79.5"	79.5"	79.5"	79.5"	79.5"	79.5"	79.5"	79.5"	79.5"	79.5"	79.5"	79.5"	79.5"	79.5"
Width – including mirrors	95.5"	95.5"	95.5"	95.5"	95.5"	95.5"	95.5"	95.5"	95.5"	95.5"	95.5"	95.5"	95.5"	95.5"	95.5"
Tire track front	66.5"	66.8"	66.5"	66.8"	66.5"	66.8"	66.5"	66.8"	66.5"	67.2"	67.2"	66.0"	66.0"	66.0"	66.0"
Tire track rear	60.7"	60.7"	60.7"	60.7"	60.7"	60.7"	60.7"	60.7"	60.7"	65.2"	65.2"	60.7"	60.7"	60.7"	60.7"
Front overhang BA	40.2"	40.2"	40.2"	40.2"	40.2"	40.2"	40.2"	40.2"	40.2"	40.2"	40.2"	40.2"	40.2"	40.2"	40.2"
Rear overhang (rear axle to end of frame)	49.1"	49.1"	49.1"	49.1"	63.8"	63.8"	79.6"	79.6"	49.1"	63.8"	79.6"	49.1"	49.1"	63.8"	79.6"
Load height, unloaded (ground to cargo floor)	29.3"	30.7"	29.2"	TBD	28.9"	30.3"	28.5"	29.8"	TBD	29.2"	28.9"	29.1"	TBD	28.7"	28.3"
Load height, loaded (ground to cargo floor)	24.5"	24.9"	24.5"	TBD	24.6"	24.8"	24.7"	24.7"	TBD	24.6"	24.8"	24.5"	TBD	24.6"	24.7"
Side-door opening height	59.8"	59.8"	71.6"	71.6"	71.6"	71.6"	71.6"	71.6"	TBD	71.6"	71.6"	59.8"	71.6"	71.6"	71.6"
Side-door opening width – sliding	51.0"	51.0"	49.6"	51.0"	51.0"	51.0"	51.0"	51.0"	51.0"	51.0"	51.0"	51.0"	51.0"	51.0"	51.0"
Rear cargo door opening height	61.0"	61.0"	72.7"	72.7"	72.7"	72.7"	72.7"	72.7"	72.7"	72.7"	72.7"	61.0"	72.7"	72.7"	72.7"
Rear cargo door opening width	61.2"	61.2"	61.2"	61.2"	61.2"	61.2"	61.2"	61.2"	61.2"	61.2"	61.2"	61.2"	61.2"	61.2"	61.2"
Turning radius (curb-to-curb)	45.3'	43.3'	45.3'	43.3'	52.5'	50.2'	52.5'	50.2'	45.3'	52.5'	52.5'	45.3'	45.3'	52.5'	52.5'
Ground to first step-side	21.7"	24.8"	21.6"	TBD	20.9"	24.3"	20.8"	24.3"	TBD	20.8"	20.7"	21.8"	TBD	21.2"	21.1"
INTERIOR															
Headroom (1st row)	47.3"	47.3"	56.4"	56.4"	56.4"	56.4"	56.4"	56.4"	47.3"	56.4"	56.4"	47.3"	56.4"	56.4"	56.4"
Shoulder room (1st row)	67.4"	67.4"	67.4"	67.4"	67.4"	67.4"	67.4"	67.4"	67.4"	67.4"	67.4"	67.4"	67.4"	67.4"	67.4"
Hip room (1st row)	63.7"	63.7"	63.7"	63.7"	63.7"	63.7"	63.7"	63.7"	63.7"	63.7"	63.7"	63.7"	63.7"	63.7"	63.7"
Legroom (1st row)	38.9"	38.9"	38.9"	38.9"	38.9"	38.9"	38.9"	38.9"	38.9"	38.9"	38.9"	38.9"	38.9"	38.9"	38.9"
Cargo length, front (at floor)	132.9"	132.9"	132.9"	132.9"	173.6"	173.6"	189.4"	189.4"	132.9"	173.6"	189.4"	132.9"	132.9"	173.6"	189.4"
Cargo length, front (at belt)	128.8"	128.8"	128.8"	128.8"	169.6"	169.6"	185.3"	185.3"	128.8"	169.6"	185.3"	128.8"	129.3"	169.6"	185.3"
Cargo width between	38.5"	38.5"	38.5"	38.5"	38.5"	38.5"	38.5"	38.5"	38.5"	48.4"	48.4"	38.5"	38.5"	38.5"	38.5"
wheelhouses Cargo height, maximum	TBD	TBD			TBD	TBD	TBD			TBD	TBD		TBD	TBD	
(with trim) Cargo height, maximum			TBD	TBD				TBD	TBD			TBD			TBD
(without trim)	67.7"	67.7"	79.1"	79.1"	79.1"	79.1"	79.1"	79.1"	79.1"	79.1"	79.1"	67.7"	67.7"	79.1"	79.1"
Maximum floor width	70.4"	70.4"	70.4"	70.4"	70.4"	70.4"	70.4"	70.4"	70.4"	70.4"	70.4"	70.4"	70.4"	70.4"	70.4"
Interior standing height	67.7"	67.7"	79.1"	79.1"	79.1"	79.1"	79.1"	79.1"	79.1"	79.1"	79.1"	67.7"	79.1"	79.1"	79.1"
CARGO CAPACITY															
Cargo volume (behind last row of seats)	281.1 cu. ft.	281.1 cu. ft.	328.5 cu. ft.	328.5 cu. ft.	430.1 cu. ft.	430.1 cu. ft.	469.4 cu. ft.	469.4 cu. ft.	328.5 cu. ft.	469.2 cu. ft.	512.1 cu. ft.	281.1 cu. ft.	281.1 cu. ft.	430.1 cu. ft.	469.4 cu. ft
Maximum roof load	660 lbs.	660 lbs.	300 lbs. (4-cyl) 330 lbs. (6-cyl)	330 lbs.	300 lbs.	300 lbs.	300 lbs.	300 lbs.	330 lbs.	300 lbs.	300 lbs.	660 lbs.	300 lbs.	300 lbs.	300 lbs.
Maximum available GCWR	15,250 lbs.	15,250 lbs.	15,250 lbs.	15,250 lbs.	15,250 lbs.	15,250 lbs.	15,250 lbs.	15,250 lbs.	15,250 lbs.	15,250 lbs.	15,250 lbs.	15,250 lbs.	15,250 lbs.	15,250 lbs.	15,250 lbs
MAXIMUM CAPABILITIES	I											1			
Maximum payload	5,717 lbs. (4-cyl) 5,662 lbs. (6-cyl)	5,364 lbs.	5,640 lbs. (4-cyl) 5,585 lbs. (6-cyl)	5,320 lbs.	5,287 lbs. (4-cyl) 5,232 lbs. (6-cyl)	4,923 lbs.	5,166 lbs. (4-cyl) 5,111 lbs. (6-cyl)	4,802 lbs.	5,750 lbs. (4-cyl) 5,695 lbs. (6-cyl)	5,386 lbs. (4-cyl) 5,331 lbs.	5,265 lbs. (4-cyl) 5,210 lbs. (6-cyl)	6,790 lbs. (4-cyl) 6,735 lbs. (6-cyl)	6,713 lbs. (4-cyl) 6,647 lbs. (6-cyl)	6,360 lbs. (4-cyl) 6,305 lbs.	6,228 lbs. (4-cyl) 6,173 lbs.
Maximum towing <sup>26</sup>	7,500 lbs.	7,500 lbs.	7,500 lbs.	7,500 lbs.	7,500 lbs.	7,500 lbs.	5,000 lbs.	5,000 lbs.	7,500 lbs.	(6-cyl) 7,500 lbs.	5,000 lbs.	7,500 lbs.	7,500 lbs.	(6-cyl) 7,500 lbs.	(6-cyl) 7,500 lbs.
GVWR	11,030 lbs.	11,030 lbs.	11,030 lbs.	11,030 lbs.	11,030 lbs.	11,030 lbs.	11,030 lbs.	11,030 lbs.	11,030 lbs.	11,030 lbs.	11,030 lbs.	12,125 lbs.	12,125 lbs.	12,125 lbs.	12,125 lbs
TWR (maximum loaded trailer weight ratings)	750 lbs.	750 lbs.	750 lbs.	750 lbs.	750 lbs.	750 lbs.	750 lbs.	750 lbs.	750 lbs.	750 lbs.	750 lbs.	750 lbs.	750 lbs.	750 lbs.	750 lbs.



### **SPRINTER CREW**



### **SPRINTER CREW**

### TECHNICAL SPECIFICATIONS: 3500XD & 4500

eel	3500	Super	Single
	170"	144"	170"
	Diesel	Diesel	Diesel
	4x2	4x2	4x2
	High Roof 5	High Roof 5	High Roof 5
_	Two	Two	Two
	1		
	274.3"	233.5"	274.3"
_			
+	108.7"	109.4"	109.1"
_	79.5"	79.5"	79.5"
	92.3"	92.3"	92.3"
	66.5"	67.2"	67.2"
	60.7"	65.2"	65.2"
	40.2"	40.2"	40.2"
	63.8"	49.1"	63.8"
	28.1"	28.5"	28.1"
	20.1	20.0	20.1
	23.2"	23.2"	23.2"
	71.6"	71.6"	71.6"
	51.0"	51.0"	51.0"
	72.7"	72.7"	72.7"
	61.2"	61.2"	61.2"
-	52.5'	45.3'	52.5'
+	20.9"	21.6"	20.9"
			_0.7
	56.4"	56.4"	56.4"
-	67.4"	67.4"	67.4"
	63.7"	63.7"	63.7"
	38.9"	38.9"	38.9"
	144.3"	103.5"	144.3"
	133.9"	93.1"	133.9"
	38.5"	48.4"	48.4"
	75.5"	75.5"	75.5"
	70.4"	70.4"	70.4"
	76.7"	76.7"	76.7"
	370.8 cu. ft.	261.3 cu. ft.	370.8 cu. ft.
	330 lbs.	330 lbs.	330 lbs.
	15,250 lbs.	15,250 lbs.	15,250 lbs.
T			
		4,247 lbs. (4-cyl) 4,214 lbs. (6-cyl)	
		,	,
	7,500 lbs.	7,500 lbs.	7,500 lbs.
	9,900 lbs.	9,900 lbs.	9,900 lbs.
	750 lbs.	750 lbs.	750 lbs.

TECHNICAL	SPECIFICATIONS:	2500 & 3500
		2000 0 0000

			250	0					3500		
Tires			Sing			_		Dual Rear Wheel		Super	Single
Wheelbase		14			170	lu .	14	4"	170"	144"	170"
Engine	Gas/Diesel	Diesel	Gas/Diesel	Diesel	Gas/Diesel	Diesel	Diesel	Diesel	Diesel	Diesel	Diesel
Drivetrain	4x2	4x4	4x2	4x4	4x2	4x4	4x2	4x2	4x2	4x2	4x2
Roof height	Standard Roof	Standard Roof	High Roof	High Roof	High Roof	High Roof	Standard Roof	High Roof	High Roof	High Roof	High Roof
Passenger capacity	5	5	5	5	5	5	5	5	5	5	5
Rows of seats	Two	Two	Two	Two	Two	Two	Two	Two	Two	Two	Two
EXTERIOR											
Length	233.5"	233.5"	233.5"	233.5"	274.3"	274.3"	233.5"	233.5"	274.3"	233.5"	274.3"
Height	96.3"	100.1"	107.5"	111.3"	107.3"	111.3"	96.4"	109.1"	108.7"	109.4"	109.1"
Width – excluding mirrors	79.5"	79.5"	79.5"	79.5"	79.5"	79.5"	79.5"	79.5"	79.5"	79.5"	79.5"
Width – including mirrors	92.3"	92.3"	92.3"	92.3"	92.3"	92.3"	95.5"	92.3"	92.3"	92.3"	92.3"
Tire track front	67.2"	67.8"	67.2"	67.8"	67.2"	67.8"	66.5"	66.5"	66.5"	67.2"	67.2"
Tire track rear	68.2"	68.2"	68.2"	68.2"	68.2"	68.2"	60.7"	60.7"	60.7"	65.2"	65.2"
Front overhang BA	40.2"	40.2"	40.2"	40.2"	40.2"	40.2"	40.2"	40.2"	40.2"	40.2"	40.2"
Rear overhang	49.1"	49.1"	49.1"	49.1"	63.8"	63.8"	49.1"	49.1"	63.8"	49.1"	63.8"
(rear axle to end of frame)	27.5" G		27.4" G		27.3" G						
Load height, unloaded (ground to cargo floor)		31.5"	27.4	31.4"		31.1"	TBD	28.5"	28.1"	28.5"	28.1"
(ground to ourge neer)	27.7" D		27.6" D		27.4" D						
Load height, loaded (ground to cargo floor)	23.3"	26.8"	23.3"	26.8"	23.4"	26.8"	TBD	23.2"	23.2"	23.2"	23.2"
Side-door opening height	59.8"	59.8"	71.6"	71.6"	71.6"	71.6"	59.8"	71.6"	71.6"	71.6"	71.6"
Side-door opening width – sliding	49.3"	49.3"	51.0"	51.0"	51.0"	51.0"	49.3"	51.0"	51.0"	51.0"	51.0"
Rear cargo door opening height	61.0"	61.0"	72.7"	72.7"	72.7"	72.7"	61.0"	72.7"	72.7"	72.7"	72.7"
Rear cargo door opening width	60.7"	60.7"	61.2"	61.2"	61.2"	61.2"	60.7"	61.2"	61.2"	61.2"	61.2"
Turning radius (curb-to-curb)	40.7'	43.3'	40.7'	43.3'	47.2'	50.2'	45.3'	45.3'	52.5'	45.3'	52.5'
Ground to first step-side	20.9"	24.8"	20.8"	24.7"	20.4"	24.2"	21.6"	21.6"	20.9"	21.6"	20.9"
INTERIOR											
Headroom (1st row)	47.3"	47.3"	56.4"	56.4"	56.4"	56.4"	47.3"	56.4"	56.4"	56.4"	56.4"
Shoulder room (1st row)	67.4"	67.4"	67.4"	67.4"	67.4"	67.4"	67.4"	67.4"	67.4"	67.4"	67.4"
. ,											
Hip room (1st row)	63.7"	63.7"	63.7"	63.7"	63.7"	63.7"	63.7"	63.7"	63.7"	63.7"	63.7"
Legroom (1st row)	38.9"	38.9"	38.9"	38.9"	38.9"	38.9"	38.9"	38.9"	38.9"	38.9"	38.9"
Cargo length, front (at floor)	103.5"	103.5"	103.5"	103.5"	144.3"	144.3"	103.5"	103.5"	144.3"	103.5"	144.3"
Cargo length, front (at belt)	93.1"	93.1"	93.1"	93.1"	133.9"	133.9"	93.1"	93.1"	133.9"	93.1"	133.9"
Cargo width between wheelhouses	53.1"	53.1"	53.1"	53.1"	53.1"	53.1"	38.5"	38.5"	38.5"	48.4"	48.4"
Cargo height, maximum (with trim)	64.1"	64.1"	75.5"	75.5"	75.5"	75.5"	64.1"	75.5"	75.5"	75.5"	75.5"
Maximum floor width	70.4"	70.4"	70.4"	70.4"	70.4"	70.4"	70.4"	70.4"	70.4"	70.4"	70.4"
Interior standing height	65.3"	65.3"	76.7"	76.7"	76.7"	76.7"	65.3"	76.7"	76.7"	76.7"	76.7"
CARGO CAPACITY							<u> </u>				
Cargo volume	000 5 6	000 5 #	0(10 #	0(10	270.0	270.0 #	000 5 6	0(10 #	270.0 ft	0(10 #	270.0
(behind last row of seats)	222.5 cu. ft.	222.5 cu. ft.	261.3 cu. ft.	261.3 cu. ft.	370.8 cu. ft.	370.8 cu. ft.	222.5 cu. ft.	261.3 cu. ft.	370.8 cu. ft.	261.3 cu. ft.	370.8 cu. ft.
Maximum roof load	660 lbs.	660 lbs.	330 lbs.	330 lbs.	330 lbs.	330 lbs.	660 lbs.	330 lbs.	330 lbs.	330 lbs.	330 lbs.
Maximum available GCWR	13,930 lbs.	13,930 lbs.	13,930 lbs.	13,930 lbs.	13,930 lbs.	13,930 lbs.	15,250 lbs.	15,250 lbs.	15,250 lbs.	15,250 lbs.	15,250 lbs.
MAXIMUM CAPABILITIES											
	4,068 lbs. G		3,979 lbs. G		3,627 lbs. G		4,302 lbs. (4-cyl)	4,214 lbs. (4-cyl)	3,828 lbs. (4-cyl)	4,247 lbs. (4-cyl)	4,159 lbs. (4-cy
Maximum payload	3,803 lbs. (4-cyl) 3,748 lbs. (6-cyl)	3,395 lbs.	3,715 lbs. (4-cyl) 3,660 lbs. (6-cyl)	3,307 lbs.	3,362 lbs. (4-cyl) 3,307 lbs. (6-cyl)	2,954 lbs.	4,247 lbs. (6-cyl)	4,159 lbs. (6-cyl)	4,302 lbs. (6-cyl)	4,214 lbs. (6-cyl)	3,828 lbs. (6-cy
Maximum towing <sup>26</sup>	5,000 lbs.	5,000 lbs.	5,000 lbs.	5,000 lbs.	5,000 lbs.	5,000 lbs.	7,500 lbs.	7,500 lbs.	7,500 lbs.	7,500 lbs.	7,500 lbs.
GVWR	9,050 lbs.	9,050 lbs.	9,050 lbs.	9,050 lbs.	9,050 lbs.	9,050 lbs.	9,900 lbs.	9,900 lbs.	9,900 lbs.	9,900 lbs.	9,900 lbs.
TWR (maximum loaded trailer weight ratings)	500 lbs.	500 lbs.	500 lbs.	500 lbs.	500 lbs.	500 lbs.	750 lbs.	750 lbs.	750 lbs.	750 lbs.	750 lbs.



l,879 lbs. (4-cyl)	4.504.05	5,364 lbs. (4-cyl)	4,978 lbs. (4-cyl)	6,415 lbs. (4-cyl)	6,327 lbs. (4-cyl)	5,941 lbs. (4-cyl)
l,824 lbs. (6-cyl)	4,504 lbs.	5,320 lbs. (6-cyl)	4,934 lbs. (6-cyl)	6,360 lbs. (6-cyl)	6,272 lbs. (6-cyl)	5,886 lbs. (6-cyl)
7,500 lbs.	7,500 lbs.	7,500 lbs.	7,500 lbs.	7,500 lbs.	7,500 lbs.	7,500 lbs.
11,030 lbs.	11,030 lbs.	11,030 lbs.	11,030 lbs.	12,125 lbs.	12,125 lbs.	12,125 lbs.
750 lbs.	750 lbs.	750 lbs.	750 lbs.	750 lbs.	750 lbs.	750 lbs.



### **SPRINTER PASSENGER**

### TECHNICAL SPECIFICATIONS: 1500 & 2500

Tires	1500 Single			2500 Single		
		_				170
Wheelbase	144" Gas	Gas/Diesel	Diesel	144" Diesel	Diesel	170" Diesel
Engine Drivetrain	4x2	4x2	4x4	4x2	4x4	4x2
Roof height	Standard Roof	Standard Roof	Standard Roof	High Roof	High Roof	High Roof
Passenger capacity	12	12	12	12	12	15
Rows of seats	Four	Four	Four	Four	Four	Five
EXTERIOR						
Length	233.5"	233.5"	233.5"	233.5"	233.5"	274.3"
Height	TBD	TBD	TBD	114.2"	117.6"	113.5"
Width - excluding mirrors	79.5"	79.5"	79.5"	79.5"	79.5"	79.5"
Width – including mirrors	92.3"	92.3"	92.3"	92.3"	92.3"	92.3"
Tire track front	67.2"	67.2"	67.8"	67.2"	67.8"	67.2"
Tire track rear	68.2"	68.2"	68.2"	68.2"	68.2"	68.2"
Front overhang BA	40.2"	40.2"	40.2"	40.2"	40.2"	40.2"
Rear overhang (rear axle to end of frame)	49.1"	49.1"	49.1"	49.1"	49.1"	63.8"
Load height, unloaded (ground to cargo floor)	TBD	TBD	TBD	27.4"	30.7"	26.3"
Load height, loaded (ground to cargo floor)	TBD	TBD	TBD	23.8"	27.2"	23.9"
Side-door opening height	TBD	TBD	TBD	71.6"	71.6"	71.6"
Side-door opening width - sliding	51.1"	51.1"	51.0"	51.1"	51.0"	51.0"
Rear cargo door opening height	TBD	TBD	TBD	72.7"	72.7"	72.7"
Rear cargo door opening width	61.2"	61.2"	61.2"	61.2"	61.2"	61.2"
Turning radius (curb-to-curb)	40.7'	40.7'	43.3'	40.7'	43.3'	47.2'
Ground to first step-side	20.5"	20.5"	24.2"	20.5"	24.2"	20.0"
Glound to hist step-side	20.0	20.0	24.2	20.0	24.2	20.0
INTERIOR					1	
Headroom (1st row)	56.4"	56.4"	56.4"	56.4"	56.4"	56.4"
Shoulder room (1st row)	67.4"	67.4"	67.4"	67.4"	67.4"	67.4"
Hip room (1st row)	63.7"	63.7"	63.7"	63.7"	63.7"	63.7"
Legroom (1st row)	38.9"	38.9"	38.9"	38.9"	38.9"	38.9"
Cargo length, front (at floor)	35.9"	35.9"	35.9"	35.9"	35.9"	48.4"
Cargo length, front (at belt)	25.6"	25.6"	25.6"	25.6"	25.6"	37.9"
Cargo width between wheelhouses	53.0"	53.0"	53.0"	53.0"	53.0"	53.0"
Cargo height, maximum (with trim)	TBD	TBD	TBD	TBD	TBD	TBD
(with trim) Maximum floor width	69.8"	69.8"	69.8"	69.8"	69.8"	69.8"
Interior standing height	TBD	TBD	TBD	75.5"	75.5"	75.5"
				/ 5.5	73.5	/ 3.5
CARGO CAPACITY					1	
Cargo volume (behind last row of seats)	78.6 cu. ft.	78.6 cu. ft.	78.6 cu. ft.	78.6 cu. ft.	78.6 cu. ft.	111.2 cu. ft.
Maximum roof load	243 lbs.	243 lbs.	243 lbs.	243 lbs.	243 lbs.	243 lbs.
Maximum available GCWR	13,930 lbs.	13,930 lbs.	13,930 lbs.	13,930 lbs.	13,930 lbs.	9,480 lbs.
MAXIMUM CAPABILITIES						
		3,583 lbs. G		2.010 // // //		2.005.11 (1
Maximum payload	3,082 lbs.	3,307 lbs. (4-cyl) D 3,060 lbs. (6-cyl) D	3,560 lbs.	3,219 lbs. (4-cyl) 2,972 lbs. (6-cyl)	3,472 lbs.	3,285 lbs. (4-c) 3,197 lbs. (6-c)
Maximum towing <sup>26</sup>	5,000 lbs.	5,000 lbs.	5,000 lbs.	5,000 lbs.	5,000 lbs.	TBD
GVWR	9,050 lbs.	9,050 lbs.	9,050 lbs.	9,050 lbs.	9,050 lbs.	9,480 lbs.
TWR (maximum loaded trailer	500 lbs.	500 lbs.	500 lbs.	500 lbs.	500 lbs.	500 lbs.

(PASSENGER)		0		0			0
MECHANICAL	1500	2500		1500	2500		1500
Additional bar for driveshaft & exhaust extension	X		Front axle reinforced (standard on 2500 170" WB models only)		X	Suspension for comfort & load protection	X X
Axle ratio 3.923*		X	Rear spring vibration absorbers	X	X	Tire pressure monitoring lamp	X
<ul> <li>Axle ratio 4.182 (standard on 2500 gas models only)</li> </ul>	X	X	Stabilization Level I	X	X		
SEATING							
Aisle-side armrest	X	Х	Storage net, driver seat backrest	Х		Three-seater bench in passenger compartment,	
<ul> <li>Four-seater bench in passenger compartment, third row**</li> </ul>	X	Х	Storage net, passenger seat backrest	X	X	second row (narrow)	
Four-seater bench in passenger compartment, fourth row***		X	Three-seater bench in passenger compartment,		<sub>x</sub>	<ul> <li>Three-seater bench in passenger compartment, third row (narrow)***</li> </ul>	
Luxury interior trim with USB-sockets	X	X	first row (narrow); includes ISOFIX		^	Wall-side armrest	X X
		17				Window pillar trim	
NTERIOR						•	
12V power outlet, rear compartment	Тх	X	Front-to-rear outlet in instrument panel	X	X	Rear window defroster	XX
Air conditioning rear, roof-mounted	X	X	Fuel-fired heater booster (17,000 BTU)*		X	Sliding door, passenger side	
Assist handle, B-pillar			Heat insulation, front compartment	Х		Storage compartment with net in rear doors	XX
<ul> <li>Audio systems speakers, 5 front, 8 rear</li> </ul>	X		Heat insulation, rear compartment	X	X	Warm/cool air duct to rear compartment	X
Coat hooks in passenger compartment	X		Hinged lid for storage compartment	X	X	Weight-optimized plastic floor	X X
Cupholders, front     FMV/SS 217 amorganeu avit	X		Illuminated front exits	X		Window pillar trim	
FMVSS 217 emergency exit	X	X	Rear cabin heater & vents	X	X	1	
EXTERIOR						TIRES & WHEELS	
2nd row, fixed window, passenger side		X	High roof		X	6.5 J x 16 steel wheels	X
3rd brake light	X		Laminated glass rear	X		Spare wheel	X
Black tinting (90%) for rear windows		X	Rear doors 180° opening		X		X 2
Fixed window, center left***     Eixed window, center right***		X	Rear mudflaps     Roof trim	X		Tires LT 245/75 R16	X 2
Fixed window, center right***     Fixed window, rear left	+x	X	Roof trim     Tow hook rear	X	X	Wheelhouse covering	X
Fixed window, rear right	ΗÂ		Windows in rear doors		ΙÂ X		
		17		17	17	1	
SAFETY & SECURITY     Longitudinal member reinforcement		X	<ul> <li>360° camera<sup>6</sup> (rearview mirror display)</li> </ul>		X	1	
		1			17	1	
OPTIONAL FEATURES (PASSENGER)	0	0		0	0		0
	1500	2500		1500	2500		1500
MECHANICAL	X		<ul> <li>Additional ground wald stude</li> </ul>	_	X	Misfueling provention for discal	
<ul> <li>90 Degree fixation points - rear doors</li> <li>Additional battery for retrofit consumers, co-driver seat base**</li> </ul>		Î	<ul> <li>Additional ground weld studs</li> <li>Axle ratio 4.182 (standard on 1500 &amp; 2500 gas models)</li> </ul>	X	Â	Misfueling prevention for diesel     Parametric Special Module (PSM)	X 2
Additional battery for retrofit consumers,			Cutoff relay for additional battery	X	Â	Speed limitation, 65 mph	
engine compartment**	X	X	Deactivation lamp monitoring failure	X	X	Stabilization Level III for 6-cyl diesel models	
Additional DIN-slots	X	X	Electric parking brake	X	X	Top speed limitation, 75 mph	
Additional fuses (40/80/80/100 Ampere)	X		Engine oil level display at cold start*	1	X		···
Additional fuses (40/80/150/100 Ampere)	X	X	<ul> <li>Fuel gauge, optimized for aux. fuel tap*</li> </ul>		X	]	
SEATING							
Artico Man-made Leather Black	X	X	Heated driver seat	ΙX	X	1	
Fabric, Caluma Black	X		Heated front passenger seat	X	X	1	
NTERIOR	-					-	
115V socket	TX	X	Electrically folding exterior mirrors	Ιx	X	Navigation	
Acoustic Package			Electrically heated windshield	X		Optional 3-button keys	
Assist handle, left rear door	Τx		Fuel-fired pre-heater/booster (17,000 BTU)*	Ê	X	Overhead storage slot, front center	
Assist handle, right rear door	X	X	Instrument cluster with color display	X	X	Rear doors, opening to side-wall	
Charging Package, dashboard	X	X	<ul> <li>Keys, two additional masters</li> </ul>	X	X	Rear heater prep	
Cigarette lighter & ash cup, front	X	X	Leather steering wheel	X		Satellite radio	
Door-mounted assist handle, driver & passenger (standard	X	X	MBUX 6-hour display		X	THERMOTRONIC automatic climate control	XX
on 4x4)		1^	MBUX Multimedia System with 7" touchscreen <sup>16</sup>	X	X	Tray for smartphones incl. wireless charging	
						TIRES & WHEELS	
			Heated rear window(s) with washers/wipers	X	X	Light-alloy wheels 6.5 J x 16	XX
EXTERIOR	X	X				M+S winter tires	
EXTERIOR • Bumpers front/rear primed • Bumper step, rear, Grey	X	X	<ul> <li>Mounting rails for roof rack</li> </ul>	X			
EXTERIOR • Bumpers front/rear primed • Bumper step, rear, Grey • DEF fluid filler cap – lockable	X	XX	Opening limiter, electrically operated sliding door	X	X	Rims painted Arctic White	
EXTERIOR Bumpers front/rear primed Bumper step, rear, Grey DEF fluid filler cap – lockable Deletion of "model" badge, right rear door	X X X	X X X	Opening limiter, electrically operated sliding door     Painted metallic front & rear bumper	XX	X X	Rims painted Arctic White     Rims painted Jet Black	
EXTERIOR Bumpers front/rear primed Bumper step, rear, Grey DEF fluid filler cap – lockable Deletion of "model" badge, right rear door Deletion of Sprinter badge, left rear door	X X X X	X X X X	Opening limiter, electrically operated sliding door     Painted metallic front & rear bumper     Primed side moldings	X X X	Х Х Х	Rims painted Arctic White     Rims painted Jet Black     Spare tire carrier deletion	
EXTERIOR Bumpers front/rear primed Bumper step, rear, Grey DEF fluid filler cap – lockable Deletion of "model" badge, right rear door Deletion of Sprinter badge, left rear door Elec. closing assist right sliding door (soft close)	X X X X X X	X X X X X X	Opening limiter, electrically operated sliding door     Painted metallic front & rear bumper     Primed side moldings     Sliding door two-stage opening	X X X X	X X X X	Rims painted Arctic White     Rims painted Jet Black     Spare tire carrier deletion     Spare wheel deletion	
EXTERIOR Bumpers front/rear primed Bumper step, rear, Grey DEF fluid filler cap – lockable Deletion of "model" badge, right rear door Deletion of Sprinter badge, left rear door Elec. closing assist right sliding door (soft close)	X X X X	X X X X X X	Opening limiter, electrically operated sliding door     Painted metallic front & rear bumper     Primed side moldings	X X X X	Х Х Х	Rims painted Arctic White     Rims painted Jet Black     Spare tire carrier deletion     Spare wheel deletion     Tire Brand Continental	X X X X X X X X
EXTERIOR Bumpers front/rear primed Bumper step, rear, Grey DEF fluid filler cap – lockable Deletion of "model" badge, right rear door Deletion of Sprinter badge, left rear door Elec. closing assist right sliding door (soft close)	X X X X X X	X X X X X X	Opening limiter, electrically operated sliding door     Painted metallic front & rear bumper     Primed side moldings     Sliding door two-stage opening	X X X X	X X X X	Rims painted Arctic White     Rims painted Jet Black     Spare tire carrier deletion     Spare wheel deletion     Tire Brand Continental     Tire Brand Kumho	X X X X X X X X X X X X
EXTERIOR Bumpers front/rear primed Bumper step, rear, Grey DEF fluid filler cap – lockable Deletion of "model" badge, right rear door Deletion of Sprinter badge, left rear door Elec. closing assist right sliding door (soft close) Half-sided step rear (for trailer hitch)	X X X X X X	X X X X X X	Opening limiter, electrically operated sliding door     Painted metallic front & rear bumper     Primed side moldings     Sliding door two-stage opening	X X X X	X X X X	Rims painted Arctic White     Rims painted Jet Black     Spare tire carrier deletion     Spare wheel deletion     Tire Brand Continental	X X X X X X X X X X X X
EXTERIOR Bumpers front/rear primed Bumper step, rear, Grey DEF fluid filler cap – lockable Deletion of "model" badge, right rear door Deletion of Sprinter badge, left rear door Elec. closing assist right sliding door (soft close) Half-sided step rear (for trailer hitch) SAFETY & SECURITY	X X X X X X	X X X X X X	Opening limiter, electrically operated sliding door     Painted metallic front & rear bumper     Primed side moldings     Sliding door two-stage opening	X X X X X	X X X X	Rims painted Arctic White     Rims painted Jet Black     Spare tire carrier deletion     Spare wheel deletion     Tire Brand Continental     Tire Brand Kumbo     Tire Brand Michelin	X 2 X 2 X 2 X 2 X 2 X 2 X 2
EXTERIOR  Bumpers front/rear primed Bumper step, rear, Grey DEF fluid filler cap - lockable Deletion of "model" badge, right rear door Deletion of Sprinter badge, left rear door Elec. closing assist right sliding door (soft close) Half-sided step rear (for trailer hitch)  SAFETY & SECURITY 360° camera <sup>6</sup>	X X X X X X	X X X X X X	Opening limiter, electrically operated sliding door     Painted metallic front & rear bumper     Primed side moldings     Sliding door two-stage opening     Trailer hitch, 5,000 lbs.	X X X X X	X X X X	Rims painted Arctic White     Rims painted Jet Black     Spare tire carrier deletion     Spare wheel deletion     Tire Brand Continental     Tire Brand Kumho	
EXTERIOR • Bumpers front/rear primed • Bumper step, rear, Grey • DEF fluid filler cap – lockable • Deletion of "model" badge, right rear door • Deletion of Sprinter badge, left rear door • Elec. closing assist right sliding door (soft close) • Half-sided step rear (for trailer hitch) SAFETY & SECURITY • 360° camera <sup>6</sup> • Active Distance Assist DISTRONIC <sup>#5</sup>	X X X X X X X X X X	X X X X X X X X X	Opening limiter, electrically operated sliding door     Painted metallic front & rear bumper     Primed side moldings     Sliding door two-stage opening     Trailer hitch, 5,000 lbs.      Blind Spot Assist <sup>3</sup>	X X X X X X	X X X X X	Rims painted Arctic White     Rims painted Jet Black     Spare tire carrier deletion     Spare wheel deletion     Tire Brand Continental     Tire Brand Kumho     Tire Brand Michelin      Parking Package	
EXTERIOR Bumpers front/rear primed Bumper step, rear, Grey DEF fluid filler cap - lockable Deletion of "model" badge, right rear door Deletion of Sprinter badge, left rear door Elec. closing assist right sliding door (soft close) Half-sided step rear (for trailer hitch) SAFETY & SECURITY 360° camera <sup>6</sup> Active Distance Assist DISTRONIC <sup>®5</sup> Active Lane Keeping Assist <sup>10</sup>	X X X X X X X X X X X X	X X X X X X X X X	Opening limiter, electrically operated sliding door     Painted metallic front & rear bumper     Primed side moldings     Sliding door two-stage opening     Trailer hitch, 5,000 lbs.     Blind Spot Assist <sup>3</sup> Emergency flashlight	X X X X X X X X X X	X X X X X X	Rims painted Arctic White     Rims painted Jet Black     Spare tire carrier deletion     Spare wheel deletion     Tire Brand Continental     Tire Brand Kumho     Tire Brand Michelin      Parking Package     Parking Package with 360° camera <sup>6</sup>	
XTERIOR         Bumpers front/rear primed         Bumper step, rear, Grey         DEF fluid filler cap - lockable         Deletion of "model" badge, right rear door         Deletion of Sprinter badge, left rear door         Elec. closing assist right sliding door (soft close)         Half-sided step rear (for trailer hitch)         SAFETY & SECURITY         360° camera°         Active Distance Assist DISTRONIC®5         Active Lane Keeping Assist <sup>10</sup> Backup alarm	X X X X X X X X X X X X	X X X X X X X X X X X X	Opening limiter, electrically operated sliding door     Painted metallic front & rear bumper     Primed side moldings     Sliding door two-stage opening     Trailer hitch, 5,000 lbs.     Blind Spot Assist <sup>3</sup> Emergency flashlight     First-aid kit	X X X X X X X X X X	X X X X X X X X X	Rims painted Arctic White     Rims painted Jet Black     Spare tire carrier deletion     Spare wheel deletion     Tire Brand Continental     Tire Brand Kumho     Tire Brand Michelin      Parking Package     Parking Package     Parking Tackage with 360° camera <sup>6</sup> Pre-installation Blind Spot Assist <sup>3</sup>	
XTERIOR Bumpers front/rear primed Bumper step, rear, Grey DEF fluid filler cap – lockable Deletion of "model" badge, right rear door Elec. closing assist right sliding door (soft close) Half-sided step rear (for trailer hitch)  SAFETY & SECURITY 360° camera <sup>6</sup> Active Distance Assist DISTRONIC <sup>®5</sup> Active Lane Keeping Assist <sup>10</sup> Backup alarm  DPTIONAL PACKAGES	X X X X X X X X X X X X X X	X X X X X X X X X X X X	Opening limiter, electrically operated sliding door     Painted metallic front & rear bumper     Primed side moldings     Sliding door two-stage opening     Trailer hitch, 5,000 lbs.      Blind Spot Assist <sup>3</sup> Emergency flashlight     First-aid kit     Fog lamp with cornering light function	X X X X X X X X X X X	X X X X X X X X X X X X	Rims painted Arctic White     Rims painted Jet Black     Spare tire carrier deletion     Spare wheel deletion     Tire Brand Continental     Tire Brand Kumho     Tire Brand Michelin      Parking Package     Parking Package     Parking Package with 360° camera <sup>6</sup> Pre-installation Blind Spot Assist <sup>3</sup> Security alarm with interior motion sensor	
XTERIOR  Bumpers front/rear primed  Bumper step, rear, Grey  DEF fluid filler cap - lockable  Deletion of "model" badge, right rear door  Deletion of Sprinter badge, left rear door  Elec. closing assist right sliding door (soft close)  Half-sided step rear (for trailer hitch)  SAFETY & SECURITY  360° camera <sup>6</sup> Active Lane Keeping Assist <sup>10</sup> Backup alarm  DPTIONAL PACKAGES  Chrome Grille Package	X X X X X X X X X X X X X X X X X	X X X X X X X X X X X	Opening limiter, electrically operated sliding door     Painted metallic front & rear bumper     Primed side moldings     Sliding door two-stage opening     Trailer hitch, 5,000 lbs.      Blind Spot Assist <sup>3</sup> Emergency flashlight     First-aid kit     Fog lamp with cornering light function      DISTRONIC® Addition Premium Package	X X X X X X X X X X X X	X X X X X X X X X X X X	Rims painted Arctic White     Rims painted Jet Black     Spare tire carrier deletion     Spare wheel deletion     Tire Brand Continental     Tire Brand Kumho     Tire Brand Michelin      Parking Package     Parking Package with 360° camera <sup>6</sup> Pre-installation Blind Spot Assist <sup>2</sup> Security alarm with interior motion sensor      Passenger Accessibility Package	
EXTERIOR  EXTERIOR  Bumpers front/rear primed  Bumper step, rear, Grey  DEF fluid filler cap – lockable  Deletion of "model" badge, right rear door  Deletion of Sprinter badge, left rear door  Elec. closing assist right sliding door (soft close)  Half-sided step rear (for trailer hitch)  SAFETY & SECURITY  360° camera <sup>a</sup> Active Distance Assist DISTRONIC <sup>#5</sup> Active Lane Keeping Assist <sup>10</sup> Backup alarm  OPTIONAL PACKAGES  Chrome Grille Package  Comfort Package (seat addition)	X X X X X X X X X X X X X X X X X X X	X X X X X X X X X X X X X X X	Opening limiter, electrically operated sliding door     Painted metallic front & rear bumper     Primed side moldings     Sliding door two-stage opening     Trailer hitch, 5,000 lbs.      Blind Spot Assist <sup>3</sup> Emergency flashlight     First-aid kit     Fog lamp with cornering light function	X X X X X X X X X X X	X X X X X X X X X X X X X X X	Rims painted Arctic White     Rims painted Jet Black     Spare tire carrier deletion     Spare wheel deletion     Tire Brand Continental     Tire Brand Kumho     Tire Brand Michelin      Parking Package     Parking Package     Parking Package with 360° camera <sup>6</sup> Pre-installation Blind Spot Assist <sup>3</sup> Security alarm with interior motion sensor	

44



3,560 lbs.	3,219 lbs. (4-cyl) 2,972 lbs. (6-cyl)	3,472 lbs.	3,285 lbs. (4-cyl) 3,197 lbs. (6-cyl)
5,000 lbs.	5,000 lbs.	5,000 lbs.	TBD
9,050 lbs.	9,050 lbs.	9,050 lbs.	9,480 lbs.
500 lbs.	500 lbs.	500 lbs.	500 lbs.

### **SPRINTER CAB CHASSIS/CUTAWAY**

																200	-		0
ADDITIONAL STAND (CAB CHASSIS/CUT		JRES		3500XD	4500						3500XD	4500							3500XD
MECHANICAL				35	42						35	45						1	35
· Aux. fuel sending unit	with fuel tap			X	X	• De	eactivation la	amp monitorin	g failure		Х	Х	• Fro	nt axle reinfor	ced				
Axle ratio 4.182				X	X	• De	eletion of en	d crossmembe	r		Х	Х	• Sta	bilization Leve	el II				X
EXTERIOR						TID	ES & WHE	E1 9					S V E	ETY & SECU					
Clearance lights pre-v	wiring			X			.5 J x 16 stee				Х	X		gitudinal men		ment		,	X L
<ul> <li>Exterior mirror extend</li> </ul>				- Â			ual rear whe					Â	- LUI	gituumaimen		ment			<u>^   </u>
<ul> <li>Identification lamps</li> </ul>	ieu (90 )								ket frame mounted		x	x							
idonanio dalori lampo							pare wheel				X	X							
						· · · ·	res LT 215/8	35 R16			X	X							
OPTIONAL FEATURI	ES (CAB CH	ASSIS/CU	TAWAY	)															
MECHANICAL																			
<ul> <li>Additional battery for</li> </ul>	retrofit consu	imers, co-driv	/er seat b	base X	X	• Ac	dditional gro	und well stud			Х	Х	• Fue	l gauge, optim	nized for aux.	fuel tap			X
Additional battery for	retrofit consu	imers,		X	x			2V 95Ah 850A			Х	Х		ametric Speci		,			X
engine compartment						• A>	xle ratio 3.92				Х	Х		ed limitation,					X
<ul> <li>Additional DIN-slots</li> </ul>				X				r additional ba	ttery		Х	Х		bilization Leve		diesel models	3		X
<ul> <li>Additional fuses (40/</li> </ul>		. ,		X			nd crossmem				Х	Х		speed limitat					X
<ul> <li>Additional fuses (40/</li> </ul>	80/150/100	Ampere)		X	(   X			l display at col			Х	Х	<ul> <li>Trai</li> </ul>	ler crossmem	ber 7,500 lbs	. capacity			X [ ]
SEATING						• Fr	ront axle rein	forced (standa	rd on 4500 model)		Х								
<ul> <li>Artico Man-made Lea</li> </ul>	ther Black			IX	X	• He	eated driver	seat			Х	X							
<ul> <li>Fabric, Caluma Black</li> </ul>				X				assenger seat			X	X							
NTERIOR								0											
115V socket				X		• Ei	el-fired pre-	heater/hooste	r (17,000 BTU)		X	X	• Nav	vigation				,	x I
Acoustic Package				- X				n, front compa	( ) /		Â	X		erhead storage	e slot front ce	enter			X I X I
Cab rear wall liner				X				storage compa			X	X		r heater prep					x
<ul> <li>Charging Package, da</li> </ul>	shboard			X			uminated fro				X	X		r wall deletior		sis			X
<ul> <li>Cigarette lighter &amp; asl</li> </ul>				X				ister with color	display		X	X		ellite radio					X
<ul> <li>Door-mounted assist</li> </ul>		& passenger		X				itional masters			X	X		RMOTRONIC	automatic cli	mate control			X
<ul> <li>Electrical pre-installat</li> </ul>	tion for load c	ompartment	lighting	X			eather steerin	ng wheel			Х	Х	• Tray	/ for smartphc	ones incl. wire	eless charging	g		x
<ul> <li>Electrically heated with</li> </ul>	ndshield*			X	X	• M	IBUX 6-hour	run time			Х	Х	• Win	dow in cab re	ar wall		-		X
<ul> <li>Fuel-fired heater boost</li> </ul>	ster (17,000 B	TU)		X	X	• M	IBUX Multime	edia System w	th 7" touchscreen16		Х	Х							
EXTERIOR													TIRES	S & WHEELS	S (CONTIN	UED)			
<ul> <li>Bumpers/detachable</li> </ul>	body parts pa	ainted body c	olor	X	X	• W	/ire harness t	ail lamp with e	xtended wiring		X	X	• Spa	re tire carrier	deletion				X
<ul> <li>Bumpers front/rear p</li> </ul>	rimed			X	X	• W	iring for addi	itional turn sig	nals		X	Х	• Spa	re wheel dele	tion				X
<ul> <li>DEF fluid filler cap – let</li> </ul>	ockable			X	X	TIRE	ES & WHEE	ELS					• Stee	el wheels: 8.5 J	x16 Rr; 6.5 J x10	6 Fr (Super Sin	gle)		X
<ul> <li>Deletion of "model" b</li> </ul>	adge, right rea	ar door		X	X	• 28	85/65 R 16	C SUPER-SING	LE-TIRES (Super Single	)	X		• Tire	Brand Contin	iental				X
<ul> <li>Primed side moldings</li> </ul>				X		• M	+S winter tir	es				Х	• Tire	Brand Michel	lin*				X
<ul> <li>Tail lamp deletion</li> </ul>				X		• Ri	ims painted A	Arctic White				Х	• Whe	eel chocks					XĽ
<ul> <li>Third brake light pre-v</li> </ul>	viring			X	(   X	• Ri	ims painted J	et Black			Х	Х							
SAFETY & SECURIT	Y																		
<ul> <li>Active Distance Assis</li> </ul>		5		X			irst-aid kit				Х	Х		-wiring rearvie			r display)		X
<ul> <li>Active Lane Keeping A</li> </ul>	Assist <sup>10</sup>			X			og lamp with	cornering ligh	function		Х	Х	• Sec	urity alarm wi	ith interior mo	otion sensor			X
<ul> <li>Backup alarm</li> </ul>				X				vention for die			Х	Х							
<ul> <li>Emergency flashlight</li> </ul>				X	(   X	• Pr	re-wiring rea	rview camera (	head unit display)		Х	Х							
OPTIONAL PACKAG												_							
<ul> <li>Chrome Grille Packag</li> </ul>	е			X				ience Package			X	Х		Technical Bun					X
Comfort Package				<u> </u>			xterior Lightin				X	X		vel Seat Packa	-				X
Comfort Package (sea	,			X			remium Pack	<u> </u>			Х		• Twi	n Front Passer	nger Seat				X [ ]
Comfort Plus Package				<u> </u>			remium Plus				X	X			For a	complete lie	ting of featu	uree inclu	Idea
DISTRONIC <sup>®</sup> Addition				X		• R\	V Suspensior	n Bundle**			Х	X				complete lis package, bui	ld your van	at MBVar	ns.co
TECHNICAL SPECIFIC	CATIONS: 35								TECHNICA	L SPECIFIC	CAT	10 N	S: 35	00XD & 450	0 0XD	_		4500	
	Dual D		00XD					500	Tiree				uel D-			Single	Dural	4500	aal
lires Wheelbase	144"	ar Wheel 170"	144	Super Si	-	2"	Dual Re 144"	ar Wheel	Tires Wheelbase		+	14		ar Wheel 170"	Super 144"	Single 170"	144"	Rear Wh	eei 70"
Engine	Diesel	Diesel	Dies		170 Dies		Diesel	170" Diesel	Engines		+	Die		Diesel	Diesel	Diesel	Diesel		iesel
angino			Dies										100						

273.5"

94.0"

79.5"

95.5"

66.3"

60.7"

15.8"

63.0"

52.5'

99.4"

64.4"

26.9"

245.9"

94.4"

79.5"

95.5"

66.3"

60.7"

15.8"

61.4"

45.3'

99 4"

64.4"

26.9"

Diesel Diesel Diesel Diesel Diesel

 4x2
 4x2
 4x2
 4x2
 4x2
 4x2

 2-3
 2-3
 2-3
 2-3
 2-3
 2-3
 2-3

 One
 One
 One
 One
 One
 One
 One

273.5"

93.5"

79.5"

95.5"

67.2"

65.2"

15.8"

63.0"

52.5'

99 4"

64.4"

26.9"

245.9"

93.9"

79.5"

95.5"

67.2"

65.2"

15.8"

61.4"

45.3'

99 4"

64.4"

26.9"

### **EXTERIOR & INTERIOR**

BA.


### **EXTERIOR: NON-METALLIC**






9147 - Arctic White

7701 - Pebble Grey





9136 - Grey White

1243 - Calcite Yellow

3432 - Sunset Red 3589 - Jupiter Red


5389 - Steel Blue



5362 - Brilliant Blue

5957 - Vanda Blue

### **EXTERIOR: METALLIC**







9775 - Iridium Silver

7755 - Tenorite Grey Metallic

### INTERIOR



VF4 - Caluma Black Upholstery

For paint availability, please contact your dealer.

Frame height, loaded 46 \* Delayed availability.

Engine

Length

Height

Front track

Rear track

Front overhang

Rear overhang (rear axle to end of frame

Turning diameter (curb-to-curb)

Top of frame to top of cab

Cab length

Width - excluding mirrors

Width - including mirrors

Drivetrain Passenger cap Rows of seats EXTERIOR

245.9"

94.1"

79.5"

95.5"

66.3"

60.7"

15.8"

61.4"

45.3'

99 4"

64.4"

27.0"

273.5"

93.7"

79.5"

95.5"

66.3"

60.7"

15.8"

63.0"

52.5'

99.4"

64.4"

27.0"

Tires	Dual Rea	ar Wheel	Super	Single	Dual Rear Wheel			
Wheelbase	144"	170"	144"	170"	144"	170"		
Engines	Diesel	Diesel	Diesel	Diesel	Diesel	Diesel		
Drivetrain	4x2	4x2	4x2	4x2	4x2	4x2		
Passenger capacity	2-3	2-3	2-3	2-3	2-3	2-3		
Rows of seats	One	One	One	One	One	One		

	INTERIOR							
	Headroom	47.3"	47.3"	47.3"	47.3"	47.3"	47.3"	
	Shoulder room	67.4"	67.4"	67.4"	67.4"	67.4"	67.4"	
	Hip room	63.7"	63.7"	63.7"	63.7"	63.7"	63.7"	
	Legroom	38.9"	38.9"	38.9"	38.9"	38.9"	38.9"	

### CARGO CAPACITY

Max. available GCWR 15,249 lbs. 15,249 lbs. 15,249 lbs. 15,249 lbs. 15,249 lbs. 15,249 lbs.

### MAXIMUM CAPABILITIES

Maximum payload	6,411 lbs. (4-cyl) 6,356 lbs. (6-cyl)	6,323 lbs. (4-cyl) 6,268 lbs. (6-cyl)	6,500 lbs. (4-cyl) 6,444 lbs. (6-cyl)	6,411 lbs. (4-cyl) 6,356 lbs. (6-cyl)	7,484 lbs. (4-cyl) 7,429 lbs. (6-cyl)	7,396 lbs. (4-cyl) 7,341 lbs. (6-cyl)
Maximum towing <sup>26</sup>	7,500 lbs.					
GVWR	11,030 lbs.	11,030 lbs.	11,030 lbs.	11,030 lbs.	12,125 lbs.	12,125 lbs.
TWR (maximum loaded trailer weight ratings	750 lbs.	750 lbs.	750 lbs.	750 lbs.	750 lbs.	750 lbs.

	-



7992 - Selenite

Grey Metallic







7160 - Stone Grey



7708 - Silver Grey







6830 - Aqua Green



7224 - Graphite Grey



7709 - Blue Grey



5524 - Black Blue



5890 - Cavansite Blue Metallic




9197 - Obsidian Black Metallic

### PREMIUM **NON-METALLIC**



9040 - Jet Black



VF7 - Maturin Black Upholstery

### **ACCESSORIES HIGHLIGHTS**

- All-season floor mats
- Loading roller (for basic carrier bars)
- Roof rack basic carrier
- Trailer hitch •
- . Wind deflectors for front windows, set
- Roof box
- Folding table (requires base module)

Contact dealer for full list of accessories.

### TBD values to be updated at a later date

- 1. Active Brake Assist may not be sufficient to avoid an accident. It does not react to certain stationary objects, nor recognize or predict the curvature, and/or lane layout of the road or every movement of vehicles ahead. It is the driver's responsibility at all times to be attentive to traffic and road conditions, and to provide the steering, braking, and other driving inputs necessary to retain control of the vehicle. Drivers are cautioned not to wait for the system's alerts before braking, as that may not afford sufficient time and distance to brake safely. See Operator's Manual for system's operating speeds, and additional information and warnings.
- Driving while drowsy or distracted is dangerous and must be avoided. ATTENTION ASSIST® may be insufficient to alert
  a fatigued or distracted driver, and cannot be relied on to avoid an accident or serious injury.
- 3. Blind Spot Assist is a warning system only, and may not be sufficient to avoid all accidents involving vehicles in your blind spot and does not estimate the speed of approaching vehicles. It should not be used as a substitute for driver awareness and checking of surrounding traffic conditions. See Operator's Manual for system's operating speeds, and additional information and warnings.
- 4. Rear Cross-Traffic Alert is not a substitute for actively checking around the vehicle for any obstacles or people. It may not detect certain objects based on their size, path, proximity, or speed and angle of approach, or due to sensor obstruction, and does not control steering angle. See Operator's Manual for additional information, tips, and warnings.
- 5. Active Distance Assist DISTRONIC<sup>®</sup> is no substitute for active driving involvement. It does not adapt cruising speed in response to stationary objects, nor does it predict the curvature and lane layout of the road ahead, or the movement of vehicles ahead. It is the driver's responsibility at all times to be attentive to traffic and road conditions, and to provide the steering, braking, and other driving inputs necessary to retain control of the vehicle. Drivers are cautioned not to wait for the system's alerts before braking, as that may not afford sufficient time and distance to brake safely. Braking effectiveness also depends on proper brake maintenance, and tire and road conditions. See Operator's Manual for system's operating speeds, and additional information and warnings.
- 6. 360° camera does not audibly notify driver of nearby objects and is not a substitute for actively checking around the vehicle for any obstacles or people. Images displayed may be limited by camera field of view, weather, lighting conditions, and the presence of dirt, ice, or snow on the camera.
- 7. Crosswind Assist can engage automatically when sensing dangerous wind gusts at highway speeds exceeding 50 mph. Performance is limited by wind severity and available traction, which snow, ice, and other conditions can affect. Aways drive carefully, consistent with conditions.
- No system, regardless of how advanced, can overcome the laws of physics or correct careless driving. Please always wear your seat belt. Performance is limited by available traction, which snow, ice, and other conditions can affect. Always drive carefully, consistent with conditions. Best performance in snow is obtained with winter tires.
- 9. Warning: the forces of a deploying airbag can cause serious or fatal injuries to a child under age 13. The safest seating position for your child is in a rear seat, belted into an appropriate, properly installed child seat, or correctly wearing a seat belt if too large for a child seat. See Operator's Manual for additional warnings and information on airbags, seat belts, and child seats.
- 10. Active Lane Keeping Assist may be insufficient to alert a fatigued or distracted driver of lane drift, and cannot be relied on to avoid an accident or serious injury.
- 11. Requires the use of ultra-low-sulfur diesel fuel. Mercedes-Benz Sprinters are approved to use B5 biodiesel (approved diesel fuel with a maximum 5% biodiesel content). The only approved biodiesel content is one that both meets ASTM D6751 specifications and has the oxidation stability necessary to prevent deposit-/corrosion-related damages to the system (min. 6h, proven by EN14112 method). Please see your service station for further information. If the B5 biodiesel blend does not clearly indicate that it meets the above standards, please do not use it. The Mercedes-Benz Vans New Vehicle Limited Warranty does not cover damage caused by fuel standards not approved by Mercedes-Benz Vans.
- 12. Driver is responsible for monitoring fluid levels and tire pressure between service visits. See Maintenance Booklet for details.
- MY21 Sprinter won the 2021 ALG Residual Value Award in the Fullsize Commercial Van segment. ALG is the industry benchmark for residual values and depreciation data, www.alg.com.
- 14. Models shown may include options/packages not standard on a Sprinter. Mercedes me connect is generally available in the U.S. with a new Sprinter equipped with a Communication Module (LTE). Contact an authorized Mercedes-Benz Vans dealership for more information. Specifications are subject to change. Services require vehicle cellular connectivity and availability of vehicle GPS signal. MBUSA reserves the right to change or discontinue. Mercedes me connect services at any time without prior notification or incurring any future obligation. See Terms of Use of the Mercedes me connect services arthres://www.mbusa.com/en/legal-notices/connected-vehicle.
- 15. When the Emergency Call System is triggered, the following data are automatically transmitted: vehicle identification number, GPS position, direction of travel, time of the emergency call, language setting, and number of occupants in the cab. The Emergency Call System is activated from the moment the vehicle is delivered to the customer following a sale. No separate terms of use have to be accepted. The Communication Module for Digital Services and the emergency call button are necessary for use of the Emergency Call System service. The availability of the service in addition to the integrated Communication Module for Digital Services (LTE) depends on the network coverage of the motion entwork provider. The Communication Module for Digital Services (LTE) is not available in the U.S. Virgin Islands or Puerto Rico.
- 16. The information from this service is shown on the touchscreen of the Multimedia System. Live Traffic Information can only be used in conjunction with the MBUX Multimedia System with 7-inch touchscreen and navigation or the MBUX Multimedia System with 10.25-inch touchscreen. While the navigation system provides directional assistance, the driver must remain focused on safe driving behavior, including paying attention to traffic and street signs. The driver should utilize the system's audio cues while driving and should only consult the map or visual displays once the vehicle has been stopped in a safe place. Maps do not cover all areas or all routes within an area. Please follow all applicable federal, state, and local laws and restrictions.

- 17. A valid subscription to Live Traffic Information is necessary to use Car-to-X Communication. Car-to-X Communication can only be used in conjunction with the MBUX Multimedia System with 7-inch touchscreen and navigation, or the MBUX Multimedia System with 10.25-inch touchscreen. Only the data of vehicles directly affected by the event and equipped with Car-to-X Communication are processed, therefore you may not always receive a timely warning of hazards through this system.
- 18. The available data can vary according to the vehicle model. The tire pressure can only be shown on certain model configurations. Display of the Adblue<sup>®</sup> level is only available in conjunction with the optional SCR Generation 3 emissions control and only available with diesel models.
- 19. The Remote Control function via the Mercedes me connect App makes it possible for you to view the status of the doors. The driver is also able to lock and unlock the vehicle using a code via the Mercedes me connect App.
- 20. Update times, content, and installation times can vary. These are activated when the vehicle is delivered. Updates to the Communication Module (LTE) are automatic, as otherwise certain applications might no longer work.
- 21. The WiFi Hotspot is offered via an integrated SIM card, but data plans are provided by a third-party service provider and not within the control of Mercedes-Benz USA, LLC. The WiFi Hotspot requires a contract and an active account with the service provider, in order to access data services. This contract can be made with the help of the MBUX Multimedia System, the *Mercedes me connect* Portal, or a mobile device. The Mobile device needs to be connected to the WiFi Hotspot of the MBUX Multimedia System. Mobile devices are sold separately. Activation and deactivation of the WiFi Hotspot of the MBUX Multimedia System. Mobile devices are sold separately. Activation and deactivation of the WiFi Hotspot is only possible via data contract with the service network provider. Additional costs and other limitations may apply. Internet connection and speed depend on availability and strength of cellular signals at your present location. Some services are only available on select vehicles. An MBUX Multimedia System with 126 cm (10.25-inch) touchscreen is required for the WIFi Hotspot service. The driver is responsible for complying with traffic and other laws.
- 22. Using the Mercedes me connect App while driving might distract you from traffic conditions. This could cause you to lose control of the vehicle, which could result in an increased risk of endangering yourself and others, including the risk of accidents, personal injuries and death. In order to prevent distracted driving, the use of the Mercedes me connect App is not permitted while operating a motor vehicle. Please follow all applicable federal, state, and local laws and restrictions, and observe the legal requirements of the country in which you are currently located.
- 23. The availability of services in addition to the integrated Communication Module for Digital Services (LTE) depends on the network coverage of the mobile network provider. The Communication Module for Digital Services (LTE) is not available in the U.S. Virgin Islands or Puerto Rico. The Communication Module for Digital Services (LTE) is equipped in the Sprinter and is necessary to make use of *Mercedes me connect*. The availability of certain features may be limited at the current time.
- 24. Apple CarPlay<sup>®</sup> is a product of Apple Inc. Android<sup>™</sup> Auto is a product of Google Inc. Device and app providers' terms and privacy statements apply. Requires connected compatible device and data plan. Apps, content, and features are selected solely by their providers. Connection to apps and streaming services may be limited by the device's network connection. Data usage is routed through device and subject to fees, charges, and restrictions in user's wireless plan. Vehicle's factory audio/information interface, including COMAND<sup>®</sup> navigation, may not be used simultaneously with Apple CarPlay<sup>®</sup> or Android<sup>™</sup> Auto. When Apple CarPlay<sup>®</sup> or Android<sup>™</sup> Auto is in use, the steering-wheel voice control button accesses Sin<sup>®</sup> or Google voice recognition software for voice commands.
- 25. Unsecured cargo can become hazardous in a collision. Always secure cargo
- 26. Maximum permissible gross weight of the trailer, if the trailer is equipped with a separate functional braking system. Please make sure to comply with local trailer load regulations.
- 27. ExpertSOLUTIONS program vehicles are custom, special-order-only vehicles modified by the ExpertSOLUTIONS provider of your choice. Although the MBUSA warranty does not apply to the modifications, separate warranties offered by the ExpertSOLUTIONS provider may apply. Details are available from your local dealer.
- 28. The Mercedes-Benz Vans Roadside Assistance Program is available for vehicles covered under warranty and includes such services as towing, jump-start in the event of a dead battery, and assistance with the installation of a spare tire. Service charges apply for out-of-warranty vehicles.
- 29. By using the Accident and Breakdown Management service, the vehicle data and location are collected. Accident and Breakdown Management is only available in conjunction with the Emergency Call System. The Communication Module for Digital Services (LTE) is required to use the Accident and Breakdown Management service.
- 30. Traffic Sign Assist is not a substitute for driver awareness to posted speed limits and other conditions. Driver is responsible for safely operating vehicle in accordance with local traffic laws and driving conditions.

©2022 Mercedes-Benz USA, LLC, One Mercedes-Benz Drive, Sandy Springs, GA 30328 1-877-762-8267

All illustrations and specifications contained in this brochure are based on the latest product information available at the time of publication. All measurements are according to SAE J1100. Mercedes-Benz reserves the right to make changes at any time, without notice, to colors, materials, equipment, specifications, and models. Any variations in colors shown are due to reproduction variations of the printing process. Illustrations may include test situations. Some vehicles may be shown with non-U.S. equipment. Some vehicles are shown with optional equipment available at extra cost. Some optional equipment may not be available individually and/or colors available in the U.S. and their pricing, please contact your nearest authorized Mercedes-Benz Vans dealer. All rights reserved. Bluetooth % is a registered trademark of Bluetooth SIG, Inc.

www.MBVans.com

