PRICES - EQUIPMENT - TECHNICAL SPECIFICATIONS

Version 12.2 - Effective 1st April 2023 2023 Model Year





PEUGEOT 2008ESCAPE THE ORDINARY

QUICK LINKS

EXPLORE THE RANGE FEATURES AND EQUIPMENT BY MODEL

MODEL DETAILS SOLID, METALLIC AND SPECIAL FINISHES

PRICING BY MODEL AND ENGINE

LEATHER AND TEXTILE TRIM CHOICES

REINVENTING THE DRIVING EXPERIENCE TWO-TONE AND DIAMOND CUT WHEEL CHOICES

FROM ACTIVE SAFETY BRAKE TO ROAD SIGN RECOGNITION TECHNICAL INFORMATION BY ENGINE CHOICE

STATE-OF-THE-ART NAVIGATION AND ENTERTAINMENT NO COMPROMISE ON SPACE

SPORTY & TENACIOUS PERSONALITY TWO LEVELS OF SERVICE PLAN

ELECTRIC DRIVING WITHOUT COMPROMISE OTR COSTS, WARRANTY AND PEUGEOT ASSISTANCE DETAILS

OPTIONAL SPECIFICATION PRICING DETAILS



PEUGEOT 2008EXPLORE THE RANGE

STANDARD SPECIFICATION

Safety & Security

- ABS (Anti-lock Braking System) with EBD (Electronic Braking Distribution) and EBA (Emergency Braking Assistance)
- Active Safety Brake (pedestrians)
- Acoustic Vehicle Alerting System (AVAS)
- generates a sound when travelling at low speed, audible outside the vehicle for pedestrian safety (Electric versions)
- Airbags: Adaptive driver and front passenger airbags (includes passenger airbag deactivation function)
- · Airbags: Driver and front passenger side airbag
- Airbags: Front and rear curtain airbags
- Alarm including anti-lift sensor (Thatcham category 1 approved)
- · Automatic door locking when moving off
- Automatic hazard light activation upon heavy brake application
- · Child locking functionality on rear doors
- Deadlocking
- · Electronic code immobiliser
- · ESP (Electronic Stability Programme) with Hill Start Assist
- Front optimised safety headrests and rear retractable headrests (x3), height-adjustable

- Front three-point retractable seatbelts, with force limiters
- Front and rear disc brakes
- Gear Shift Indicator (manual version only)
- · Headlights left on audible warning
- Isofix child seat fittings (x2) in the second row
- · Programmable cruise control and speed limiter
- Lane Keeping Assist
- Speed limit recognition and recommendation
- Driver attention warning
- Seatbelt unfastened on the move with audible and visual alert for front and rear seats
- Tyre inflation kit
- Tyre Pressure Monitoring
- · Exterior temperature indicator with ice warning
- 7kW monophase on board charger and a Mode 3 Type 2
 6m cable for wallbox charging (Electric versions)



PEUGEOT 2008 EXPLORE THE RANGE

STANDARD SPECIFICATION

Comfort & Convenience

- Electric power steering with reach and rake adjustable steering column
- · Dark tinted rear window and rear side windows
- Front Windscreen tinted
- · Heated and electrically adjustable door mirrors with manual folding
- Low centre console
- High centre console with 2 cup holders (Electric versions)
- Central front armrest with storage compartment (Electric versions)
- · Automatic air conditioning with Pollen and Carbon activated filters
- Map pockets on front seat backs
- Manual parking brake
- Electric parking brake (Automatic & Electric versions)
- Multifunction trip computer
- 'One-touch' electric front and rear windows with pinch protection
- PEUGEOT i-Cockpit[®]:
- Compact steering wheel
- 7.0" Capacitive colour touchscreen
- 3.5" Colour Matrix instrument display
- Pre-heating functionality (Electric vesions)
- Push button start
- · Rear parking aid
- Tailgate with heated rear windscreen & wiper blade

Exterior Features

- · 'Black Diamond' door mirror covers
- · Body-colour exterior door handles
- · Body-colour rear spoiler
- 'e' monogram on front wings and tailgate (Electric versions)
- · Gloss black rear cluster connecting strip
- · Model designation badges front and rear
- · Radiator grille: Chrome chequered with black upper trim
- Radiator grille: Body-coloured chequered with body-coloured upper trim (Electric versions)

Interior Features

- Dashboard, front and rear door panel finish: Carbon effect
- Rear windscreen wiper triggered automatically in reverse gear
- 'Piano' keys: Gloss black plated toggle switches to access main functions of the vehicle
- Seating: -1/3 2/3 folding rear seat
- Seating: driver and front passenger comfort seats
- Seating: driver and front passenger seat manual adjustment (longitudinal and back rest angle)
- · Seating: driver seat manual height adjustment
- Seating: Tri-material 'Leorki' and 'Rimini' cloth seat trim with orange double stitch detail
- · Leather Steering Wheel

In Car Entertainment

- · Bluetooth® telephone facility
- DAB Radio (Digital Audio Broadcasting)
- Mirror Screen®: (Apple CarPlay™, Android Auto and MirrorLink®)
- Smartphone docking station
- · Steering Wheel Controls
- USB Socket (x1) front
- USB Socket (x2) front including 1 USB-C (Electric versions)
- USB Socket (x2) rear (Electric versions)
- Voice recognition (radio, navigation and telephony features)
- 6-Speaker radio, MP3 compatible
- 12 V socket

Lighting & Visibility

- Eco LED headlights with electric height adjustment
- · LED daytime running lights: distinctive 'Tooth' design
- Rear full LED 3D PEUGEOT signature 'Claw Effect' lights (with daylight function)
- · Visibility pack:
- Automatic lights
- 'Follow me home' headlights
- Automatic windscreen wipers

STANDARD EQUIPMENT BY VERSION

For further information visit our website at peugeot.co.uk or contact your local PEUGEOT Retailer

ACTIVE PREMIUM +

(Available as Petrol and Electric)



Key specification

EXTERIOR FEATURES

- 16" 'ELBORN' alloy wheels
- 'Black Diamond' Door mirrors
- · Gloss Black Roof Rails

COMFORT & CONVENIENCE

- Automatic air conditioning with Pollen and Carbon activated filters
- Dark tinted rear window and rear side windows
- Electric, heated and power folding door mirrors

SAFETY & SECURITY

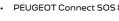
Active Safety Brake (pedestrians)

LIGHTING & VISIBILITY

• Eco LED headlights with electric heigjht

SAFETY & SECURITY

• PEUGEOT Connect SOS & Assistance







16" 'ELBORN' alloy wheels





STANDARD EQUIPMENT BY VERSION

For further information visit our website at peugeot.co.uk or contact your local PEUGEOT Retailer

is standard with 1.2L PureTech 130 EAT8 engine.

ALLURE PREMIUM +

(Available as Petrol and Electric)



Active Premium + specification plus

EXTERIOR FEATURES

- 17" 'SALAMANCA' diamond cut alloy wheels
- · Lower front bumper trim in silver
- · Lower door protection with silver inserts

INTERIOR FEATURES

- · Aluminium pedals
- Seating: Tri-material 'Cozy' leather effect and 'Isabella' mistral cloth seat trim with mint green double stitch detail

COMFORT & CONVENIENCE

- High centre console with 2 cup holders
- Central front armrest with storage compartment
- Passenger seat height adjustment
- Visio Park 1: 180° Colour Reversing Camera
- Electric parking brake
- PEUGEOT 3D i-Cockpit®: Configurable heads-up instrument panel

IN CAR ENTERTAINMENT

- PEUGEOT Connected 3D Navigation, includes 3 year subscription to Connected Navigation Pack services, including Real Time Traffic and Speedcam*^
- USB Socket (x2) front including 1 USB-C
- USB Socket (x2) rear

SAFETY & SECURITY

 Active Safety Brake (Night function, cyclists, pedestrians)





^{*}Additional terms and conditions apply to connected services, including customer acceptance of location sharing prior to activation.

[^]Subject to subscription — after you have taken delivery of your vehicle, please subscribe on: https://services-store.peugeot.co.uk

STANDARD EQUIPMENT BY VERSION

For further information visit our website at peugeot.co.uk or contact your local PEUGEOT Retailer

GT

(Available as Petrol and Electric)



Allure Premium + specification plus

EXTERIOR FEATURES

- GT model designation badging (Petrol versions)
- Radiator grille: Dark chrome chequered and gloss black edge trim (Petrol versions)
- Rear lower bumper gloss black 'diffuser effect' trim (PureTech 130 EAT8 only)
- Exhaust pipe: Chrome (Petrol versions)
- · Diamond Black roof
- · Diamond Black rear spoiler

INTERIOR FEATURES

- Seating: Tri-material 'Capy' leather effect and 'Isabella' cloth seat trim with lime green double stitch detail
- Mistral full-grain perforated leather steering wheel with Lime Green stitch detail and satin chrome 'GT' emblem
- Lime green contrast stitching to armrest, front centre console, door panels and dashboard fascia
- 8-colour interior ambient lighting
- Carpet mats

IN CAR ENTERTAINMENT

• 10" Capacitive Colour Touchscreen

LIGHTING & VISIBILITY

- Full LED headlights with Smartbeam Assist
- LED daytime running lights: extended '3-Claw' design lighting signature

SAFETY AND SECURITY

• Isofix child seat fittings front passenger seat

COMFORT AND CONVENIENCE

- Frameless Electrochrome rear view mirror
- Heated front seats
- Front parking sensors
- Acoustic windscreen



PRICE LIST

For further information visit our website at peugeot.co.uk or contact your local PEUGEOT Retailer

| *STOCK ONLY | Engine | Fuel | HP | Titre Code | CO ₂ g/km | Basic MRRP | Vat (£) | Total MRRP | On The Road Costs | On The Road MRRP | P11D Value (£) | 2023/24 BIK % |
|------------------|---|----------|-----|--------------------------------------|-------------------------|---------------|----------|---------------|----------------------|---------------------|-------------------|---------------|
| ACTIVE PREMIUM + | 1.2L PureTech 100 S&S 6-speed manual | Petrol | 101 | 1PP1SYLL8KT0A0E0 (2008 ACTP+ PT100) | 123 | 19,416.67 | 3,883.33 | 23,300.00 | 1,015.00 | 24,315.00 | 24,050.00 | 29 |
| | Electric 50 kWh 136^ | Electric | 136 | 1PP1SYMESFT0A0E0 (2008 ACTP+ EV136) | 0 | 29,245.83 | 5,849.17 | 35,095.00 | 805.00 | 35,900.00 | 35,845.00 | 2 |
| | 1.2L PureTech 100 S&S 6-speed manual ** | Petrol | 101 | 1PP1SYRL8KT0A0E0 (2008 ALLP+ PT100) | 124 | 20,750.00 | 4,150.00 | 24,900.00 | 1,015.00 | 25,915.00 | 25,650.00 | 29 |
| | 1.2L PureTech 130 S&S 6-speed manual | Petrol | 131 | 1PP1SYRM6KT0A0E0 (2008 ALLP+ PT130) | 126 | 21,750.00 | 4,350.00 | 26,100.00 | 1,015.00 | 27,115.00 | 26,850.00 | 30 |
| ALLURE PREMIUM + | 1.2L PureTech 130 EAT8 S&S 8-speed Efficient Automatic Transmission | Petrol | 131 | 1PP1SYRM61T0A0E0 (2008 ALLP+ PT130A) | 134 | 23,050.00 | 4,610.00 | 27,660.00 | 1,060.00 | 28,720.00 | 28,410.00 | 31 |
| | Electric 50 kWh 136^ | Electric | 136 | 1PP1SYKESFT0A0E0 (2008 ALLP+ EV136) | 0 | 30,579.17 | 6,115.83 | 36,695.00 | 805.00 | 37,500.00 | 37,445.00 | 2 |
| GT | 1.2L PureTech 130 S&S 6-speed manual | Petrol | 131 | 1PP1SYTM6KT0A0E0 (2008 GT PT130) | 126 | 23,708.33 | 4,741.67 | 28,450.00 | 1,015.00 | 29,465.00 | 29,200.00 | 30 |
| | 1.2L PureTech 130 EAT8 S&S 8-speed Efficient Automatic Transmission | Petrol | 131 | 1PP1SYTM61T0A0E0 (2008 GT PT130A) | 134 | 25,008.33 | 5,001.67 | 30,010.00 | 1,060.00 | 31,070.00 | 30,760.00 | 31 |
| | Electric 50 kWh 136^ | Electric | 136 | 1PP1SYUESFT0A0E0 (2008 GT EV136) | 0 | 32,537.50 | 6,507.50 | 39,045.00 | 805.00 | 39,850.00 | 39,795.00 | 2 |

^Electric range up to 214 miles under WLTP'.

CO2 figures, P11D values, BIK% and MRRP pricing shown above are for a standard vehicle without any additional optional equipment. CO2 figures are used to calculate Vehicle Excise Duty (VED) for the first registration of the vehicle and BIK%. The addition of optional extras could increase the certified CO2 emission output. This in turn may affect the amount of VED payable upon registration, and, for company car drivers, the amount of Benefit in Kind (BIK) tax payable.

For further information on CO2 and pricing for vehicles with optional equipment, please visit www.peugeot.co.uk and configure your chosen vehicle with your preferred options.

Figures shown are for comparison purposes and should only be compared to the fuel consumption, electric range and CO2 values of other cars tested to the same technical standard.

The fuel consumption or electric range achieved, and CO2 produced (where applicable), in real world conditions will depend upon a number of factors including, but not limited to: the accessories fitted (pre and post registration); the starting charge of the battery (electric only); variations in weather; driving styles and vehicle load. The WLTP (Worldwide Harmonised Light Vehicles Test Procedure) is used to measure fuel consumption, electric range and CO2 figures. On the Road' MRRP includes registration plates and delivery to retailer (including VAT), 12 months' Vehicle Excise Duty and new vehicle registration fee of £55. Excludes fuel and insurance.

All information and prices correct at time of publication, but are subject to change at any time without prior notice (which may occur as a result of matters including, but not limited to, any changes in legislation and/or any changes by the government).

Due to the ongoing worldwide shortage of components affecting all industries, specification on vehicles may vary. Please contact your Retailer for the latest information.

REINVENTING THE DRIVING EXPERIENCE

PEUGEOT i-Cockpit®

The PEUGEOT i-Cockpit® philosophy centres around a driving environment that puts you in control, allowing a greater connection to the road. For PEUGEOT 2008, the PEUGEOT i-Cockpit® brings driving resolutely into a new age. The PEUGEOT i-Cockpit®, comprises of the following key features:

Choose your ambient lighting:

Green Teal Blue White Cream Orange Red Pink

Configurable 3D head-up digital instrument panel

Standard from Allure Premium + trim level, the PEUGEOT 2008 3D i-Cockpit® cluster is a unique system that projects all the information on different layers giving you outstanding 3D effect. It can be fully customised to suit the driver's needs. As the panel is positioned higher, it is closer to the road and is more within the driver's field of vision. This can increase safety when compared to a conventional setup where the dials sit within the wheel, further from the road.



The digital speedometer

For further information visit our website at peugeot.co.uk or contact your local PEUGEOT Retailer

The crisp and colourful graphics within the instrument panel can be adapted to give a variety of display modes including:

- 'Dials' mode: a classic view to replicate the analogue set-up of most modern cars
- **'Navigation'** mode: turns the dials on their sides to a 'roller' format, 3D navigation with instructions fill the centre of the display
- 'Driving' mode: with 'roller' format dials and driver assistance information including

 Lane Keeping Assistance (LKA) and Adaptive Cruise Control with Stop & Go (ACC Stop)

In addition to the above, two 'Personal' modes can also be configured to allow the driver to see the exact information they require, for optimum comfort.



The 2008 display modes



Personalised ambient lighting

8-colour personalisable ambient lighting (standard from GT)

Live the power of choice in the PEUGEOT 2008 thanks to the personalisable ambient lighting. 8 colours are available to make sure that whatever your mood is, the 2008 matches it perfectly. For example, you can select the red ambient lighting for a more dynamic experience, or blue for a more serene experience.

REINVENTING THE DRIVING EXPERIENCE

PEUGEOT i-Cockpit®

Compact multi-function steering wheel

Compact dimensions coupled with a re-designed shape enhance every journey in PEUGEOT 2008. Out on the road the compact dimensions increase the visibility of the car's instruments whilst in the corners it provides heightened responses and improved agility.



When it comes to round town or navigating car parks its compact dimensions make light work of wheel winding to manoeuvre into a space. In terms of finish all models are trimmed with Mistral full-grain leather with stitch detail. GT models benefit further from Lime Green stitching, perforation detail and a satin chrome 'GT' designation badge.



7.0" high definition (HD) capacitive colour touchscreen (standard)

With crystal clear graphics, the 7.0" capacitive colour touchscreen houses several key technological features of the PEUGEOT 2008. Capacitive technology helps to give Smartphone levels of responsiveness whilst multi-touch technology brings greater levels of functionality. In keeping with the PEUGEOT 3D i-Cockpit® theme, the touchscreen is angled towards the driver.

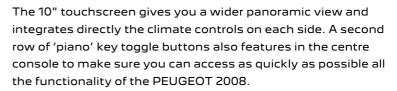
The touchscreen features easy access buttons on each side as well as stylish 'piano' key toggle switches on the centre console to use the wealth of functionality available:

- Climate control
- DAB Radio (Digital Audio Broadcasting)
- Mirror Screen®: with Apple CarPlay™ and Android Auto connectivity
- PEUGEOT Connected 3D Navigation, includes 3 year subscription to Connected Navigation Pack services, including Real Time Traffic and Speedcam*^ (standard from Allure Premium +)

For further information visit our website at peugeot.co.uk or contact your local PEUGEOT Retailer



10.0" high definition (HD) capacitive colour touchscreen (standard from GT)





Piano key toggle switches



Drive Selector

The Drive Selector has a stylish, ergonomic design which complements the PEUGEOT i-Cockpit®. Linked to PureTech versions featuring the efficient 8-Speed Automatic Transmission (EAT8) with Quickshift Technology and Electric versions, operation is both intuitive and smooth. For the more exuberant driver a manual driving mode is also available, changes can be performed seamlessly via the steering column mounted paddles (PureTech EAT8 versions only).

^{*}Additional terms and conditions apply to connected services, including customer acceptance of location sharing prior to activation.

REINVENTING THE DRIVING EXPERIENCE

SAFETY TECHNOLOGY



Active Safety Brake System (standard on all versions)

An intelligent autonomous braking system designed to avoid a collision or limit its severity by reducing the vehicle's speed. The system is triggered if the driver does not react quickly enough, by activating the vehicle's brakes.

Using a bumper mounted radar and multifunction camera located at the top of the windscreen able to detect obstructions on the road. The system works in the following ways, both day and night:

- Between 0 and 18mph, collision avoidance for fixed and moving obstacles and pedestrians
- Beyond 18mph limiting the severity of an impact by reducing the vehicles speed by at least 12mph before impact

Distance Alert System (standard on all versions)

Working in conjunction with the Automatic Emergency Braking System, the distance alert function warns the driver if the vehicle risks a collision with the vehicle in front or a pedestrian in the road. Two levels of warning are available, the first 'Amber' warning provides a visual alert to the potential risk. In a more a severe instance a 'Red' visual and audible alert indicate a collision is imminent and driver action is required, failure to act triggers the Automatic Emergency Braking System.

Blind Spot Monitoring (optional)

Using lateral ultrasound sensors to cover areas out of your field of vision along with the windscreen mounted camera, an LED illuminates in either side door mirror to alert to the presence of a car, lorry, motorbike or bicycle in your blind spot. The system works when overtaking a slower vehicle or when overtaken by a faster vehicle.



For further information visit our website at peugeot.co.uk or contact your local PEUGEOT Retailer



PEUGEOT Connect SOS & Assistance

(standard on all versions)

A vehicle locating communication unit, this feature can be used manually (dedicated SOS button on the console) or automatically (if pyrotechnic devices are deployed). It locates the vehicle precisely and triggers the sending of the appropriate emergency services for a rapid response.

PEUGEOT are the pioneers of this technology and since launching in 2003 PEUGEOT Connect SOS & Assistance has assisted thousands of drivers. The system is subscription free with no additional charges and uses a GPS module and SIM card (built in to the system).

Adaptive Cruise Control with Stop and Go (ACC Stop and Go) (optional)

Cruise control as you know it, will never be the same again with PEUGEOT 2008.

Controlled via a radar mounted at the front of the vehicle, the ACC Stop and Go system provides two key functions:

- · Automatic maintenance of the vehicles speed, at the value set by the driver
- Automatic maintenance of a set distance between PEUGEOT 2008 and the vehicle in front, slowing
 the vehicle to a stop if required and then moving off automatically when conditions allow

The system detects a vehicle driving in front in the same direction and can automatically adapt the vehicle's speed to that of the vehicle in front. This occurs using engine braking and the braking system (in which case the brake lights are lit) to maintain a constant distance.

When activated, ACC Stop and Go also incorporates Lane Positioning Assist, to position the car centrally within its lane, particularly useful for motorway driving.

ACC 30 can be added as an option to Allure Premium + and GT with manual gearboxes, this incorporates the distance and braking capabilities of ACC Stop and Go but does not slow the vehicle to a stop.

ACC 30 can reduce speeds to a minimum of 18 mph (30 km/h), to prevent the vehicle from stalling.

REINVENTING THE DRIVING EXPERIENCE

SAFETY TECHNOLOGY





Lane Keeping Technologies

Via a windscreen mounted camera PEUGEOT 2008 offers the following lane keeping technologies:

Active Lane Keeping Assistance (LKA) + Road Edge Detection (standard on all versions)

A system that monitors longitudinal lane markings on the ground. If a deviation is detected across a lane marking, you are alerted by a flashing indicator on the digital instrument panel in the cabin.

In addition as soon as the system identifies a risk of accidentally crossing one of the marking lines detected on the ground, the steering is gradually corrected to keep the vehicle in lane, at speeds of over 40mph. For further peace of mind, road edge detection is also included to reduce the likelihood of the vehicle leaving the road in an accident.

Lane Positioning Assist (optional)

Linked to Adaptive Cruise Control with Stop and Go function, this intelligent system positions the car centrally with the middle of a lane, applying left and right trajectory corrections accordingly.

Speed Limit Recognition and Recommendation

(standard on all versions)

Using the windscreen mounted camera, PEUGEOT 2008 features speed limit sign recognition, leaving you in no doubt over the speed limit. Upon detecting a speed limit sign this information is read by the camera and displayed in colour on the head-up digital instrument panel.

In addition the driver also has the option to adapt their speed to the speed limit on the particular road via the vehicles cruise control stalk. The vehicle will then adjust its speed accordingly.

Road Sign Recognition and Recommendation

(standard on all versions)

In addition to speed limit recognition, 2008 can also read and interpret various road signs, including 'Stop', 'One Way' and 'No Overtaking'. These are then relayed through the head-up digital instrument panel, in plain view of the drivers line of sight, reducing the chance of a road instruction being missed.

For further information visit our website at peugeot.co.uk or contact your local PEUGEOT Retailer



PEUGEOT Smartbeam Assistance

(standard on GT)

PEUGEOT Smartbeam Assistance gives you one less thing to think about when driving at night. Controlled via a windscreen mounted camera, the system continuously analyses driving conditions, for instance the proximity of other vehicles.

PEUGEOT Smartbeam Assistance automatically switches headlights to full beam when conditions allow, allowing you to tap into the full potential of the full LED headlights.



Driver Attention Alert

To help keep you alert behind the wheel, PEUGEOT 2008 features a two stage driver alert system for added safety on the road, comprising:

Driver Attention Alert 3 (DAA3): (standard from Allure Premium + onwards)

Controlled by a camera at the top of the windscreen designed to analyse the vehicles trajectory, this active system evaluates the vigilance of the driver at speeds of over 40mph.

By identifying deviations relative to the road markings, PEUGEOT 2008 is able to determine whether the vehicle's behaviour reflects a certain degree of driver drowsiness or inattention. If it is felt that the driver needs to take better care on the road a visual and audible alert will occur. If more than three instances occur, the driver will be advised to take a break.

INNOVATIVE TECHNOLOGY



Smartphone Docking Station

Storage compartment located in the lower centre console complete with lid which doubles up as a smartphone docking station when open.



Mirror Screen® (standard on all versions)

Allows the mirroring of a compatible smartphone screen to access the key functionality on the handset. Once paired, functions are displayed on the 7.0" and 10.0" capacitive colour touchscreen systems. System features vary by provider/phone and can include navigation, text display, text reading, media functionality voice control. Mirror Screen® uses the following systems:

- Apple CarPlay™
- Android Auto

*For further information on Apple CarPlay™ and smartphone compatibility please visit: www.apple.com/ios/carplay/

For information on Android Auto and smartphone compatibility please visit: www.android.com/auto/



Panoramic Opening 'Spoiler' Sunroof

(optional)

Enjoy the outside world with PEUGEOT 2008 panoramic opening sunroof. Bathing the cabin in natural light, the panoramic glass roof enhances the appearance of the PEUGEOT 2008.

A manual blind is also included.

REINVENTING THE DRIVING EXPERIENCE

INNOVATIVE TECHNOLOGY



In addition to the rear parking sensors (Standard across the range), the PEUGEOT 2008 features the following driving assistance:

Visio Park 1 (standard from Allure Premium + onwards)

In addition to rear parking sensors, the rear camera offers a variety of views including rear 'Grid' view, '180°' view, useful for reversing out of spaces and an 'Overhead' view making it easier when reversing near obstacles.

PEUGEOT Connected 3D Navigation* (standard from Allure Premium +)

Linked to either the 7.0" or 10.0" high definition (HD) capacitive colour touchscreen, the system includes European mapping, 3D city mapping and voice recognition (for radio, navigation and telephone functions).

The system also includes a 3 year subscription[^] to Connected Navigation Pack services, including Real Time Traffic and Speedcam*. Key features are:

- Real Time Traffic & Speedcam Real-time updates on traffic conditions (traffic jams, road works, suggested alternative routes and Speed Camera / Danger Zone warning
- Local Weather Displays forecasted weather conditions along the route
- Fuel Stations Displays nearby fuel stations and pricing
- · Local search Access address and contact detail information for a point of interest





^{*}Additional terms and conditions apply to connected services, including customer acceptance of location sharing prior to activation.

 $^{^{\}wedge} Subject to subscription-after you have taken delivery of your vehicle, please subscribe on: https://services-store.peugeot.co.uk$

PEUGEOT 2008 A MODERN AND BOLD VISION

EXTERIOR STYLE



Front

With a striking exterior design, PEUGEOT 2008 does not fail to make its presence known.

At the front, bold details are everywhere to be seen. The sharp headlights, fitted with Eco LED or full LED technology (from GT) echo the striking bodywork design. The commanding vertical LED daytime running lights that frame the front of the car with beautiful symmetry, take inspiration from the PEUGEOT Instinct concept car. Adding further to the design, full LED headlights come with the distinctive 3-claw design.

Three prominent front grille designs are available according to version, chrome facets (from Active Premium + level), dark chrome chequered (from GT) and colour-coded chequered (Electric versions).



For further information visit our website at peugeot.co.uk or contact your local PEUGEOT Retailer



Profile

In profile the silhouette of 2008 comes to life, and striking details include:

- Gloss black diamond door mirror covers (standard)
- Gloss black diamond roof (from GT) presenting a sporty bi-tone effect
- Dark tinted rear side and tailgate windows (from Active Premium+) complete with gloss black window surround (from GT)
- Alloy wheels (depending on version) range from 16" to 17", including intricate diamond cut and tinted
 varnish detailing. On GT versions there is the option to upgrade to 18" alloy wheels. The sporty SUV style
 is reinforced by the black wheel arch extensions that are standard across the range.

Rear

- LED Rear lighting including 'always on' 'Claw Effect' light design, LED indicators and twin reversing lights
- Gloss black rear cluster connecting strip incorporating the PEUGEOT lettering, framed by the rear light clusters, further enhances the distinctive rear design
- On Petrol versions, a prominent chrome exhaust is standard on GT 1.2L PureTech 130 S&S
 6-Speed Manual. A stylish twin chrome exhaust system (as shown) is standard on all trims featuring the 1.2L PureTech 130 S&S EAT8 engine.
- Rear bumper diffuser trim finished in gloss black adds further to the sports design.
 (1.2L PureTech 130 EAT8 only)

EXTERIOR STYLE: LED TECHNOLOGY & BADGING





Badging

The sculpted bonnet is headed by the '2008' inscription, taking inspiration directly from the iconic PEUGEOT 504 & 504 Coupé.

The Lion is finished in chrome with brushed aluminium.



Full LED Headlights: Light Emitting Diode (LED) technology headlights feature from GT, allowing you to enjoy the following benefits:

- LED technology consumes considerably less energy to produce light,
 50% less than halogen and 35% less than xenon technologies
- LED technology offers a whiter light for improved visibility at night, the light is also more similar to daylight, leading to reduced driver eye fatigue, improving safety
- LED technology requires no warm up time with instantaneous lighting response when compared to conventional halogen technologies
- LED technology will last for the life of the car, compared to halogen technology with much shorter life expectancy
- LED technology offers a very striking visual signature that perfectly complements the sharp exterior design

In addition, LED lighting technology is also used for both braking and indicating functions.





FULL ELECTRIC WITHOUT COMPROMISE

LIVE THE POWER OF CHOICE

The PEUGEOT 2008 is not only available with a choice of petrol powertrains but is also available as an 100% electric vehicle.

The PEUGEOT e-2008 features the following key elements:

TECHNICAL

Electric 50 kWh 136hp motor

The PEUGEOT e-2008 offers a lively and stimulating drive thanks to its 100% electric powertrain. You benefit from immediate reactivity with 260Nm of torque from 0mph.

The silent engine offers a serene* drive without vibration.

e-CMP platform

The e-CMP platform has been developed to incorporate a high voltage battery whilst preserving space on board and boot volume. Particular attention was given to weight reduction and balance to make sure the driving experience in the PEUGEOT 2008 is as rewarding as possible.

Range

Up to 214 miles WLTP

Charging flexibility with 3 modes available:

Domestic (AC): 10A /3kWh from a regular socket, full charge in 24 hours (accessory cable needed).

Fast (AC) 32A / 7kWh from a Wall Box, full charge in 7.5 hours.

Rapid (DC) 100kWh from a dedicated public terminal, 80% charged in 30 minutes.

USAGE

3 driving modes

In the PEUGEOT e-2008 you will be able to chose between 3 driving modes:

- Sport: priority given to performance (0-60 in 8.5s)
- · Normal: daily usage
- · Eco: priority given to range

2 braking modes


The PEUGEOT e-2008 also benefits from 2 braking modes that helps you make the best of your range:

- · Moderate: sensation similar to an ICE engine
- Increased: deceleration controlled with accelerator pedal

Specific animations

The PEUGEOT e-2008 features specific technological animations and menus on the touchscreen so that you can access easily all the information needed.







^{*}Take care when driving as other road users may not be accustomed to electric vehicles. PEUGEOT e-2008 SUV is fitted with an acoustic vehicle alerting system operating at speeds up to 18 mph.

ELECTRIC WITHOUT COMPROMISE

EV SERVICES & STYLING





For further information visit our website at peugeot.co.uk or contact your local PEUGEOT Retailer



EXTERIOR STYLING

The PEUGEOT e-2008 comes with distinctive and exclusive touches, including a body coloured chequered front grille with gloss black edge trim.

In addition, 'e' monograms feature on the front wings and tailgate

MYPEUGEOT® APPLICATION

- · Charge management: Control, plan, launch and check the vehicle's charge remotely
- · Climate preset: Remotely plan and control the heating or air conditioning in the interior of your car
- e-Coaching: Consumption logs and statistics

Home charging

The PEUGEOT e-2008 comes with a Mode 3, Type 2, 6m cable as standard, which will charge the vehicle in 7.5 hours on a 7kW charging point. We recommend installing a wallbox at home and PEUGEOT will refer you to their specialist charging partner.





*Additional terms and conditions apply to connected services, including customer acceptance of location sharing prior to activation, additional costs may apply.

PEUGEOT 2008CHOOSE YOUR OPTIONS (1/3)

| KEY: ● STANDARD OOPTIONAL — UNAVAILABLE | OPTION CODE | ACTIVE PREMIUM + | ALLURE PREMIUM + | GT | Basic RRP £ Excluding VAT | VAT @ 20% | Total RRP £ Including VAT |
|---|-----------------------|------------------|---------------------|-----------|------------------------------|-----------|------------------------------|
| PAINT | | | | | | | |
| Metallic Paint - Orange Fusion (M02S) | _ | • | • | • | 0.00 | 0.00 | 0.00 |
| Metallic Paint - Cumulus Grey (M0F4), Nimbus Grey (M0VL) (Petrol versions), Nera Black (M09V) | _ | 0 | 0 | 0 | 479.17 | 95.83 | 575.00 |
| Pearlescent paint - Pearl White (M6N9) | _ | 0 | 0 | 0 | 604.17 | 120.83 | 725.00 |
| Special Paint - Vertigo Blue (M6SM), Elixir Red (M5VH) | _ | 0 | 0 | 0 | 604.17 | 120.83 | 725.00 |
| 'Diamond Black' Roof | JD20 | - | 0 | • | £208.33 | £41.67 | 250.00 |
| SAFETY AND SECURITY | | | | | | | |
| Passive Blind Spot Monitoring | AO01 | _ | - | 0 | 166.67 | 33.33 | 200.00 |
| Drive Assist Pack: Adaptive Cruise Control 30 (Manual versions) | ZVCB | _ | 0 | 0 | 250.00 | 50.00 | 300.00 |
| Drive Assist Pack Plus: Adaptive Cruise Control with Stop and Go (Electric & Auto versions) + Lane Positioning Assist | ZVCC | _ | 0 | 0 | 250.00 | 50.00 | 300.00 |
| Advanced Grip Control® (no change to alloy wheel size), includes 17'' Goodyear Class A 3PMSF all season tyres | UF02 | _ | 0 | 0 | 583.33 | 116.67 | 700.00 |
| 16" Space Saver Spare Wheel Preparation, deletes Puncture Repair & Tyre Inflation Kit (Petrol only) | _ | O zhz6 | O zhz7 | O zhz7 | 16.67 | 3.33 | 20.00 |
| 16" Space Saver Spare Wheel - PEUGEOT Retailer supplied accessory (Petrol only). 16" Space Saver Spare Wheel Preparation must be ordered to enable fitment. | RETAILER ACCESSORY | 0 | 0 | 0 | 137.50 | 27.5 | 165.00 |
| COMFORT AND CONVENIENCE | | | | | | | |
| Visio Park 1: 180° Colour Reversing Camera | WY38 | 0 | • | • | 166.67 | 33.33 | 200.00 |
| PEUGEOT Open & Go | YD07 | _ | 0 | 0 | 291.67 | 58.33 | 350.00 |
| 11 kW triphase On board charger (Electric versions) | LZ04 | 0 | 0 | 0 | 300.00 | 60.00 | 360.00 |

PEUGEOT 2008 CHOOSE YOUR OPTIONS (2/3)

| KEY: ● STANDARD O OPTIONAL — UNAVAILABLE | OPTION CODE | ACTIVE PREMIUM + | ALLURE PREMIUM + | GT | Basic RRP £ Excluding VAT | VAT @ 20% | Total RRP £ Including VAT |
|--|----------------|------------------|---------------------|----|------------------------------|-----------|------------------------------|
| INTERIOR FEATURES | | | | | | | |
| Seating - Tri-material Mistral Alcantara® and cloth seat trim, Driver seat multi-way electric adjustment (includes electric lumbar adjustment), Driver seat multi-point massage function | D7FX | _ | _ | 0 | 1,250.00 | 250.00 | 1,250.00 |
| Heated Front Driver & Passenger Seats | NA01 | _ | 0 | • | 166.67 | 33.33 | 200.00 |
| Modular Boot Floor - 2 Position | SP17 | 0 | • | • | 83.33 | 16.67 | 100.00 |
| IN CAR ENTERTAINMENT | | | | | | | |
| 7.0" Capacitive Colour Touchscreen with PEUGEOT Connected 3D Navigation, includes 3 year subscription to Connected Navigation Pack services, including Real Time Traffic and Speedcam*^ | ZJ26 | O* (Petrol) | (Petrol) | - | 541.67 | 108.33 | 650.00 |
| 7.0" Capacitive Colour Touchscreen with PEUGEOT Connected 3D Navigation, includes 3 year subscription to Connected Navigation Pack services, including Real Time Traffic and Speedcam*^ | ZJ28 | O* (Electric) | (Electric) | _ | 541.67 | 108.33 | 650.00 |
| 10.0" Capacitive Colour Touchscreen with PEUGEOT Connected 3D Navigation, includes 3 year subscription to Connected Navigation Pack services, including Real Time Traffic and Speedcam*^ | ZJ17 | _ | 0 | • | 250.00 | 50.00 | 300.00 |

^{*}Data connection automatic via PEUGEOT Connect SOS & Assistance system.

 $Additional\ terms\ and\ conditions\ apply\ to\ connected\ services,\ including\ customer\ acceptance\ of\ location\ sharing\ prior\ to\ activation.$

 $^{^{\}wedge} Subject to subscription-after you have taken delivery of your vehicle, please subscribe on: https://services-store.peugeot.co.uk$

PEUGEOT 2008 CHOOSE YOUR OPTIONS (3/3)

| KEY: ● STANDARD O OPTIONAL — UNAVAILABLE | OPTION CODE | ACTIVE PREMIUM + | ALLURE PREMIUM + | GT | Basic RRP £ Excluding VAT | VAT @ 20% | Total RRP £ Including VAT |
|---|----------------|------------------|--------------------|-----------|------------------------------|-----------|------------------------------|
| CONNECTED 3D NAVIGATION SUBSCRIPTIONS | | | | | | | |
| TomTom® Live services subscription – 3 years*^ | | O* | •* | • | 0.00 | 0.00 | 0.00 |
| TomTom® Live services subscription – 1 year extension (4 years total)*^ | SUBSCRIPTION | O* | O* | 0 | 45.83 | 9.17 | 55.00 |
| TomTom® Live services subscription – 3 year extension (6 years total)*^ | | O* | O* | 0 | 104.17 | 20.83 | 125.00 |
| SpeedCam / Danger Zones subscription – 3 years*^ | | O* | •* | • | 0.00 | 0.00 | 0.00 |
| EXTERIOR FEATURES | | | | | | | |
| 18" 'BUND' Diamond Cut Alloy Wheel Upgrade | _ | _ | - | O zhkn | 208.33 | 41.67 | 250.00 |
| 18" 'BUND' Diamond Cut Alloy Wheel Upgrade with Spare Wheel Preparation (Petrol only) | ZHZ8 | _ | _ | 0 | 225.00 | 45.00 | 270.00 |
| 18" 'EVISSA' Diamond Cut 'Black Mist' Alloy Wheel Upgrade | _ | _ | - | O zhkp | 333.33 | 66.67 | 400.00 |
| 18" 'EVISSA' Diamond Cut Alloy Wheel Upgrade with Spare Wheel Preparation (Petrol only) | ZHZ9 | _ | _ | 0 | 350.00 | 70.00 | 420.00 |
| Panoramic opening glass spoiler sunroof with manual blind | TC07 | _ | O (e-2008 only) | 0 | 625.00 | 125.00 | 750.00 |
| Tow bar (excluding e-2008) Detachable swan neck tow bar, includes specific engine cooling and ESP system for towing and 3 pin electrical plug | AQ05 | 0 | 0 | 0 | 583.33 | 116.67 | 700.00 |

^{*}Data connection automatic via PEUGEOT Connect SOS & Assistance system.

 $Additional\ terms\ and\ conditions\ apply\ to\ connected\ services,\ including\ customer\ acceptance\ of\ location\ sharing\ prior\ to\ activation.$

PEUGEOT 2008 EQUIPMENT (1/5)

KEY:

STANDARD

O OPTIONAL



| _ | - UNAVAILABLE | PREMIUM + | PREMIUM + | GI |
|---|--|-----------|-----------|----|
| | SAFETY AND SECURITY | | | |
| | ABS (Anti-lock Braking System) with EBD (Electronic Braking Distribution) and EBA (Emergency Braking Assistance) | • | • | • |
| | Airbags: Adaptive driver and front passenger airbags (includes passenger airbag deactivation function) | • | • | • |
| | Airbags: Driver and front passenger side airbag | • | • | • |
| | Airbags: Front and rear curtain airbags | • | • | • |
| | Alarm (Thatcham category 1 approved) | • | • | • |
| | Automatic door locking when moving off | • | • | • |
| | Automatic hazard light activation upon heavy brake application | • | • | • |
| | Child locking functionality on rear doors | • | • | • |
| | Deadlocking | • | • | • |
| | Electronic code immobiliser | • | • | • |
| | ESP (Electronic Stability Programme) with Hill Start Assist | • | • | • |
| | Advanced Grip Control® | _ | 0 | 0 |
| | Front optimised safety headrests and rear retractable headrests (x3), height-adjustable. | • | • | • |
| | Front and rear three-point retractable seatbelts, with force limiters | • | • | • |
| | Front and rear disc brakes | • | • | • |
| | Gear Shift Indicator (manual version only) | • | • | • |
| | Headlights left on audible warning | • | • | • |
| | | | | |

| | ACTIVE PREMIUM + | ALLURE PREMIUM + | GT |
|---|------------------|---------------------|----|
| | | | |
| Isofix child seat fittings (x2) in the second row | • | • | • |
| Isofix child seat fittings - passenger seat | _ | _ | • |
| PEUGEOT Connect SOS and Assistance | • | • | • |
| Programmable cruise control and speed limiter | • | • | • |
| Drive Assist Pack: Adaptive cruise control (manual gearbox) | _ | 0 | 0 |
| Drive Assist Pack Plus: Adaptive cruise control with Stop & Go function, Lane positioning assist (electric & automatic) | <u> </u> | 0 | 0 |
| Lane Keeping Assist | • | • | • |
| Speed limit recognition and recommendation | • | • | • |
| Active Safety Brake (pedestrians) | • | _ | _ |
| Active Safety Brake (Night function, cyclists, pedestrians) | _ | • | • |
| Blind spot monitoring | _ | _ | 0 |
| Driver attention warning | • | • | • |
| Seatbelt unfastened on the move audible and visual alert for front and rear seats | • | • | • |
| Space Saver Spare Wheel Preparation & deletion of Tyre Inflation Kit (Petrol versions) | 0 | 0 | 0 |
| Tyre Inflation Kit | • | • | • |
| Tyre Pressure Monitoring | • | • | • |
| Exterior temperature indicator with ice warning | • | • | • |

PEUGEOT 2008 EQUIPMENT (2/5)

KEY:

STANDARD

O OPTIONAL

UNAVAILABLE



| COMFORT AND CONVENIENCE | | | |
|---|----|---|---|
| Acoustic Windscreen | _ | _ | • |
| Automatic air conditioning with Pollen Filter & Carbon Active Filter | • | • | • |
| Pre-heating functionality (Electric versions) | • | • | • |
| Low centre console | • | _ | _ |
| High centre console | •* | • | • |
| Central front armrest with storage compartment | •* | • | • |
| Electric, heated and power folding door mirrors | • | • | • |
| Electrochrome rear view mirror | - | • | _ |
| Frameless Electrochrome rear view mirror | - | _ | • |
| Manual parking brake | • | _ | _ |
| Electric parking brake | •* | • | • |
| 7 kW monophase On board charger (Electric versions) | • | • | • |
| Mode 3 type 2 cable for Wallbox charging (Electric versions) | • | • | • |
| Electric power steering with reach and rake adjustable steering column | • | • | • |
| Automatic Front windscreen wipers | • | • | • |
| Multifunction trip computer | • | • | • |
| 'One-touch' electric front windows with pinch protection | • | • | • |
| | | | |

^{*(}Excluding Petrol versions)

For further information visit our website at peugeot.co.uk or contact your local PEUGEOT Retailer at peugeot.co.uk or contact your local peugeot.co.uk or contact your local peugeot.co.uk or contact your local peugeot.co.uk or contact peugeot.co.uk or co.uk or co.uk or co.uk or co.uk or co.uk or co.uk or or co.uk or ov ov

| | ACTIVE PREMIUM + | ALLURE PREMIUM + | GT |
|---|------------------|---------------------|----|
| | | | |
| 'One-touch' electric rear windows with pinch protection | • | • | • |
| Parking sensors - rear | • | • | • |
| Parking sensors - front | _ | _ | • |
| Visio Park 1: 180° Colour Reversing Camera | 0 | • | • |
| PEUGEOT i-Cockpit®: compact steering wheel | • | • | • |
| PEUGEOT i-Cockpit®: 7.0" capacitive colour touchscreen | • | • | _ |
| PEUGEOT i-Cockpit®: 10" capacitive colour touchscreen | _ | 0 | • |
| PEUGEOT i-Cockpit® with 3.5" instrument panel display | • | _ | _ |
| PEUGEOT 3D i-Cockpit®: Configurable 3D head-up instrument panel | _ | • | • |
| Push button start | • | • | • |
| PEUGEOT Open & Go (Keyless entry and push button start) | _ | 0 | 0 |
| Tailgate with heated rear windscreen & wiper blade | • | • | • |
| Rear windscreen wiper triggered automatically in reverse gear | • | • | • |
| Dark tinted rear side and tailgate windows | • | • | • |

PEUGEOT 2008 EQUIPMENT (3/5)

KEY:

STANDARD

O OPTIONAL

UNAVAILABLE



| | | · KEI IIOI I | |
|---|---|--------------|---|
| INTERIOR FEATURES | | | |
| Orange contrast stitching to front centre console, door panels and dashboard facia | • | _ | _ |
| Mint Green contrast stitching to front centre console, door panels and dashboard facia | _ | • | _ |
| Lime green contrast stitching to front centre console, door panels and dashboard facia | _ | _ | • |
| 8-colour personalisable ambient lighting | _ | - | • |
| Dashboard, front and rear door panel finish: Carbon effect | • | • | • |
| Front and rear carpet mats in black with lime green stitch detail (Petrol versions) | _ | – | • |
| Front and rear carpet mats in black with specific detailing (Electric versions) | _ | _ | • |
| Gear Lever Top - manual in full grain leather | _ | • | • |
| Front interior light with reading spotlights (x2) | • | _ | _ |
| Front LED interior light with reading spotlights (x2) and rear LED interior light with timer | _ | • | • |
| Leather steering wheel | • | • | _ |
| Mistral full-grain perforated leather steering wheel with Lime Green stitch detail and satin chrome 'GT' emblem | _ | <u> </u> | • |
| Pedals: aluminium | _ | • | • |
| Stainless steel door sill scuff plates | _ | _ | • |
| Piano' keys: Gloss black and chrome toggle switches to access main functions of the vehicle | • | • | • |
| Piano' keys: Gloss black and chrome toggle switches to access main functions of the vehicle and touchscreen functions** | _ | 0 | • |

^{**}Linked to 10" capacitive colour touchscreen.

For further information visit our website at peugeot.co.uk or contact your local PEUGEOT Retailer at peugeot.co.uk or contact your local peugeot.co.uk or contact your local peugeot.co.uk or contact your local peugeot.co.uk or contact peugeot.co.uk or co.uk or co.uk or co.uk or co.uk or co.uk or co.uk or or co.uk or ov ov

| | ACTIVE PREMIUM + | ALLURE PREMIUM + | GT |
|---|------------------|---------------------|----|
| | T REF HOTT I | T REFINOR 1 | |
| Roof lining - Mistral black | • | • | • |
| Seating: driver and front passenger seat manual adjustment (longitudinal and back rest angle) | • | • | • |
| Seating: driver seat mechanical height adjustment | • | _ | _ |
| Seating: driver and front passenger seat mechanical height adjustment | _ | • | • |
| Seating: –1/3 – 2/3 folding rear seat | • | • | • |
| Seating: driver and front passenger comfort seats | • | • | _ |
| Seating: driver and front passenger dynamic seats | _ | _ | • |
| Seating: Tri-material 'Pneuma' and 'Rimini' cloth seat trim with orange double stitch detail | • | _ | _ |
| Seating: Tri-material 'Cozy' leather effect and 'Isabella' cloth seat trim with mint green double stitch detail | _ | • | _ |
| Seating: Tri-material 'Capy' leather effect and 'Mistral' cloth seat trim with lime green double stitch detail | _ | _ | • |
| Seating: Tri-material Mistral Alcantara® and 'Mistral' cloth seat trim with lime green stitch detail | _ | _ | 0 |
| Seating: Front heated seats (x2) | _ | 0 | • |
| Modular boot floor | 0 | • | • |

PEUGEOT 2008 EQUIPMENT (4/5)

KEY:

STANDARD

O OPTIONAL

UNAVAILABLE



| IN-CAR ENTERTAINMENT | | | |
|---|------------|---|---|
| Bluetooth® telephone facility | • | • | • |
| PEUGEOT Connected 3D Navigation, includes 3 year subscription to Connected Navigation Pack services, including Real Time Traffic and Speedcam*^ | 0 | • | • |
| DAB Radio (Digital Audio Broadcasting) | • | • | • |
| Mirror Screen®: (Apple CarPlay™ , Android Auto and MirrorLink®) | • | • | • |
| Smartphone docking station | • | • | • |
| USB Socket (x1) front | • | _ | _ |
| USB Socket (x2) front including 1 USB-C | ● † | • | • |
| USB Socket (x2) rear | •† | • | • |
| Voice recognition (radio, navigation and telephony features) | • | • | • |
| 6-Speaker radio, MP3 compatible | • | • | • |
| 12 V socket | • | • | • |

| | ACTIVE PREMIUM + | ALLURE PREMIUM + | GT |
|---|------------------|---------------------|----|
| LIGHTING AND VISIBILITY | | | |
| ECO LED headlights | • | • | _ |
| Full LED headlights with Smartbeam Assist | _ | _ | • |
| LED daytime running lights with distinctive 'Tooth' design | • | • | _ |
| LED daytime running lights: 3-Claw Headlight with distinctive 'Tooth' design | _ | _ | • |
| LED side indicator lights integrated into door mirrors | _ | _ | • |
| Rear numberplate lights (x2) | • | • | • |
| Rear full LED 3D PEUGEOT signature 'Claw Effect' lights (with daylight function) | • | • | • |
| Rear reversing lights | • | • | • |
| Visibility pack: automatic lights | • | • | • |
| Visibility pack: automatic windscreen wipers | • | • | • |
| Visibility pack: 'follow me home' headlights | • | • | • |

[†]Electric versions only.

^{*}Data connection automatic via PEUGEOT Connect SOS & Assistance system

Additional terms and conditions apply to connected services, including customer acceptance of location sharing prior to activation.

[^]Subject to subscription – after you have taken delivery of your vehicle, please subscribe on: https://services-store.peugeot.co.uk

PEUGEOT 2008 EQUIPMENT (5/5)

KEY:

STANDARD

O OPTIONAL

UNAVAILABLE





| ACTIVE | ALLURE | GT |
|-----------|-----------|----|
| PREMIUM + | PREMIUM + | |

| EXTERIOR FEATURES | | | |
|--|---|---|---|
| Body-colour exterior door handles | • | • | • |
| Door mirror covers: Black Diamond | • | • | • |
| Gloss black B-pillar | • | • | • |
| Gloss black window surround | _ | _ | • |
| Wheel arch extensions | • | • | • |
| Gloss black rear cluster connecting strip | • | • | • |
| GT model designation badging on tailgate | _ | _ | • |
| Model designation badges front and rear | • | • | • |
| Radiator grille: Chrome chequered | _ | • | _ |
| Radiator grille: Dark chrome chequered and gloss black edge trim | _ | _ | • |
| Radiator grille: Black top edge trim (Petrol) | • | _ | _ |
| Radiator grille: Gloss black top edge trim (Petrol) | _ | • | • |
| Radiator grille: Colour coded top edge trim (Electric versions) | • | • | • |

| | ACTIVE PREMIUM + | ALLURE PREMIUM + | GT |
|---|------------------|------------------|----|
| | | | |
| Front bumper: Black lower trim | • | _ | _ |
| Front bumper: Silver lower trim | _ | • | • |
| Front wing trim: black (Petrol versions) | • | _ | _ |
| Front wing trim: black with gloss black detail (Petrol versions) | _ | • | • |
| Front wing trim: black with gloss black detail and GT badging (Petrol versions) | _ | _ | • |
| Front wing trim: black with gloss black detail and 'e' monogram (Electric versions) | • | • | • |
| Exhaust pipe: Single chrome (1.2L PureTech 130 S&S 6-Speed Manual only) | _ | _ | • |
| Exhaust pipe: Dual chrome (Single left and single right) - PureTech 130 EAT8 | _ | • | • |
| Diamond Black roof & rear spoiler | _ | 0 | • |
| Colour coded roof | • | • | _ |
| Colour coded rear spoiler | • | • | _ |
| Gloss black roof rails | • | • | • |
| 16" Alloy wheels | • | - | _ |
| 17" Diamond cut alloy wheels | _ | • | • |
| 18" Diamond cut alloy wheels | _ | _ | 0 |

CHOOSE YOUR PAINT

| VEV: A STANDADD OODTIONAL -LINIAVALLADIE | | ACTIVE PI | REMIUM + | ALLURE P | REMIUM + | G | т |
|--|------|-----------|----------|----------|----------|------|--------------|
| KEY: ● STANDARD O OPTIONAL — UNAVAILABL | E | 2008 | e-2008 | 2008 | e-2008 | 2008 | e-2008 |
| METALLIC PAINT | | | | | | | |
| Orange Fusion | M02S | • | • | • | • | • | • |
| Cumulus Grey | M0F4 | 0 | 0 | 0 | 0 | 0 | 0 |
| Nera Black | M09V | 0 | 0 | 0 | 0 | 0 | 0 |
| Nimbus Grey | MOVL | 0 | _ | 0 | _ | 0 | - |
| SIGNATURE / PEARLESCENT PAINT | | | | | | | |
| Elixir Red | M5VH | 0 | 0 | 0 | 0 | 0 | 0 |
| Vertigo Blue | M6SM | 0 | 0 | 0 | 0 | 0 | 0 |
| Pearlescent White | M6N9 | 0 | 0 | 0 | 0 | 0 | 0 |
| BLACK DIAMOND ROOF | | | | | | | |
| Nera Black | JD20 | _ | _ | 0 | 0 | • | • |















Orange Fusion

Cumulus Grey

Nera Black

Nimbus Grey

Elixir Red

Vertigo Blue

Pearlescent White

CHOOSE YOUR UPHOLSTERY OPTIONS

For further information visit our website at peugeot.co.uk or contact your local PEUGEOT Retailer

| | ACTIVE PREMIUM + | ALLURE PREMIUM + | G | т |
|------------------------|--|--|---|---|
| UPHOLSTERY OPT | TIONS | | | |
| Upholstery | Tri-material 'Pneuma' and 'Rimini' cloth seat trim | Tri-material 'Cozy' leather effect and 'Isabella' Mistral cloth seat trim | Tri-material 'Capy' leather effect and 'Isabella' cloth seat trim | Tri-material mistral Alcantara® and cloth seat trim |
| Trim code | A5FX | AGFX | A7FX | D7FX |
| Top-stitching | Orange | Mint Green | Lime Green | Lime Green |
| Seat trim availability | • | • | • | 0 |



ACTIVE PREMIUM +



ALLURE PREMIUM +



GT (optional Alcantara®)



PEUGEOT 2008 WHEELS

| KEY: ● STANDARD O OPTIONAL — UNAVAILABLE | ACTIVE PREMIUM + | ALLURE PREMIUM + | GT |
|--|------------------|------------------|----|
| WHEEL DESCRIPTION | | | |
| 16" 'ELBORN' Alloy Wheels Anthracite Grey | • | _ | _ |
| 17" 'SALAMANCA' Alloy Wheels Diamond Cut | - | • | • |
| 18" 'BUND' Alloy Wheels Diamond Cut / Storm Grey | - | _ | Ο |
| 18" 'EVISSA' Alloy Wheels Diamond Cut / Black Mist | - | _ | 0 |



16" 'ELBORN' alloy wheels 'Anthracite Grey'



17" 'SALAMANCA' diamond cut alloy wheels



18" 'BUND' diamond cut alloy wheels 'Storm Grey'



18" 'EVISSA' diamond cut alloy wheels 'Black Mist'

TECHNICAL SPECIFICATION (1/2)

| KEY: ● STANDARD | | PETROL | |
|--|--------------------------------------|--------------------------------------|--|
| — UNAVAILABLE | 1.2L PureTech 100 S&S 6-speed manual | 1.2L PureTech 130 S&S 6-speed manual | 1.2L PureTech 130 EAT8 S&S 8-speed automatic |
| DRIVETRAIN | | | |
| Fuel type | Petrol | Petrol | Petrol |
| Stop and Start functionality | • | • | • |
| Cubic capacity (cc) | 1199 | 1199 | 1199 |
| Maximum power hp (Kw) | 101 (74) @ 5500 | 131 (96) @ 5500 | 131 (96) @ 5500 |
| Maximum torque lb/ft (Nm) | 151 (205) @ 1750 | 170 (230) @ 1750 | 170 (230) @ 1750 |
| 6-speed manual | • | • | _ |
| 8-speed automatic | - | _ | • |
| BRAKES | | | |
| Front and rear discs | • | • | • |
| SUSPENSIONS AND TYRES | | | |
| Front suspension | Pseudo MacPherson | Pseudo MacPherson | Pseudo MacPherson |
| Rear suspension | De-formable Crossmember | De-formable Crossmember | De-formable Crossmember |
| Size – 16" tyres | 215/65 R16 H | - | _ |
| Size – 17" tyres | _ | 215/60 R17 H | 215/60 R17 H |
| Size – 18" tyres | - | 215/55 R18 V | 215/55 R18 V |
| REGULATED EMISSIONS | | | |
| Carbon monoxide (mg/km) | 280.2-339.7 | 416 | 333 |
| Total hydrocarbons (mg/km) | 27.9-29.1 | 20.7 | 22.0 |
| Nitrogen Oxides (mg/km) | 18.1-35.3 | 9.3 | 21.6-25.9 |
| Total Hydrocarbons + Nitrogen Oxides (mg/km) | _ | _ | - |
| Particulate Matter (mg/km) | 0.43-0.90 | 0.52 | 0.49-0.52 |





TECHNICAL SPECIFICATION (2/2)

For further information visit our website at peugeot.co.uk or contact your local PEUGEOT Retailer

| KEY: | | PETROL | |
|--|--------------------------------------|--------------------------------------|--|
| — UNAVAILABLE | 1.2L PureTech 100 S&S 6-speed manual | 1.2L PureTech 130 S&S 6-speed manual | 1.2L PureTech 130 EAT8 S&S 8-speed automatic |
| PERFORMANCE | | | |
| Maximum speed (mph) | 114 | 127 | 126 (6th gear) |
| Acceleration 0-62 mph driver only (sec) | 12.2 | 10.7 | 10.3 |
| FUEL CONSUMPTION INFORMATION (WLTP V | . Low / V. HighFuel Consumption) | | |
| Fuel Consumption: Low MPG (litres/100km).^ | 41.9 - 44.8 (6.3 - 6.7) | 41.5 - 43.3 (6.5 - 6.8) | 36.9 - 39.3 (7.2 - 7.7) |
| Fuel Consumption: Medium MPG (litres/100km).^^ | 49.6 - 56.0 (5.0 - 5.7) | 52.8 - 56.0 (5.0 - 5.4) | 45.7 - 49.7 (5.7 - 6.2) |
| Fuel Consumption: High MPG (litres/100km).^^^ | 52.6 - 59.7 (4.7 - 5.4) | 54.6 - 61.1 (4.6 - 5.2) | 50.3 - 56.8 (5.0 - 5.6) |
| Fuel Consumption: Extra-High MPG (litres/100km).^* | 41.5 - 480 (5.9 - 6.8) | 42.9 - 49.2 (5.7 - 6.6) | 39.5 - 46.0 (6.1 - 7.1) |
| Fuel Consumption: Combined MPG (litres/100km).^*^ | 48.7 - 53.2 (5.3 - 5.8) | 47.7 - 52.7 (5.4 - 5.9) | 43.2 - 48.5 (5.8 - 6.5) |
| WLTP Carbon Dioxide (CO ₂) emissions Combined (g/km)** | 120-138 | 121-133 | 130-147 |
| VEHICLE WEIGHT INFORMATION (KG) | | | |
| Gross vehicle weight | 1710 | 1715 | 1740 |
| Mass in service | 1324 | 1328 | 1338 |
| Kerb weight | 1188 | 1192 | 1205 |
| Gross train weight | 2910 | 2915 | 2940 |
| Maximum braked trailer weight | 1200 | 1200 | 1200 |
| Maximum tow ball weight | 61 | 61 | 61 |
| INSURANCE GROUPS | | | |
| Active Premium + | 15E | _ | - |
| Allure Premuim + | 14E | 19E | 18E |
| GT | _ | 19E | 19E |

The fuel consumption or electric range achieved, and CO2 produced (where applicable), in real world conditions will depend upon a number of factors including, but not limited to: the accessories fitted (pre and post registration); the starting charge of the battery; variations in weather; driving styles and vehicle load.

The WLTP (Worldwide Harmonised Light Vehicles Test Procedure) is used to measure fuel consumption, electric range and CO2 figures.

Figures shown are for comparison purposes and should only be compared to the fuel consumption, electric range and CO2 values of other cars tested to the same technical standard.

 $\ ^{\prime}$ 'LOW': Low speed city driving, representative of city centre driving, maximum 35mph.

^^ 'MEDIUM': Medium speed town driving, representative of town or suburban driving, maximum 50mph.

^^^ 'HIGH': High speed rural driving, representative of A-road or dual carriageway driving, maximum 60mph.

^* 'EXTRA HIGH': Extra High speed motorway driving, representative of a typical European motorway, maximum 81mph.

^*^ 'COMBINED': A mixed journey average of all elements

Figures quoted reflect a range of configurations (including non-UK market vehicles) and are subject to changes resulting from ongoing product development, range evolutions, testing and evaluations.

TECHNICAL SPECIFICATION — ELECTRIC (1/2)

| KEY: | ELECTRIC | |
|--|--|--|
| STANDARD | | |
| UNAVAILABLE | Electric 50 kWh 136 | |
| ELECTRIC MOTOR | | |
| Maximum power hp (kW) | 136 (100) | |
| Maximum torque lb/ft (Nm) | 192 (260) @ 300-3674 | |
| Battery Capacity (kWh) / Battery power (kW) | 50/100 | |
| Battery Warranty | 8 year traction battery warranty | |
| CITY Electric Range WLTP (miles) | 285 - 293 | |
| COMBINED Electric Range WLTP (miles) | 206 - 212 | |
| Charging Time from 0 to 100% - Standard cable (Mode 3 Type 2) | 7h 30min | |
| Charging Time from 0 to 100% - Optional 11kW on board charger | 4h 45min | |
| On Board Charger (kW) | 7.4 | |
| TRANSMISSION | | |
| Туре | Automatic | |
| Number of gears | One | |
| | | |
| SUSPENSIONS AND TYRES | | |
| SUSPENSIONS AND TYRES Front suspension | Pseudo MacPherson | |
| | Pseudo MacPherson Panhard bar rear train | |
| Front suspension | | |
| Front suspension Rear suspension | Panhard bar rear train | |
| Front suspension Rear suspension Size - 16" tyres | Panhard bar rear train 215/65 R16 | |
| Front suspension Rear suspension Size - 16" tyres Size - 17" tyres | Panhard bar rear train 215/65 R16 215/60 R17 | |
| Front suspension Rear suspension Size - 16" tyres Size - 17" tyres Size - 18" tyres | Panhard bar rear train 215/65 R16 215/60 R17 | |
| Front suspension Rear suspension Size - 16" tyres Size - 17" tyres Size - 18" tyres BRAKES | Panhard bar rear train 215/65 R16 215/60 R17 | |
| Front suspension Rear suspension Size - 16" tyres Size - 17" tyres Size - 18" tyres BRAKES Front and rear discs | Panhard bar rear train 215/65 R16 215/60 R17 | |
| Front suspension Rear suspension Size - 16" tyres Size - 17" tyres Size - 18" tyres BRAKES Front and rear discs PERFORMANCE | Panhard bar rear train 215/65 R16 215/60 R17 215/55 R18 | |





TECHNICAL SPECIFICATION - ELECTRIC (2/2)

For further information visit our website at peugeot.co.uk or contact your local PEUGEOT Retailer

| KEY: O STANDARD | ELECTRIC |
|---|--|
| - UNAVAILABLE | Electric 50 kWh 136 |
| REGULATED EMISSIONS | |
| Carbon monoxide (mg/km) | - |
| Total hydrocarbons (mg/km) | _ |
| Nitrogen Oxides (mg/km) | _ |
| Total Hydrocarbons + Nitrogen Oxides (mg/km) | - |
| Particulate Matter (mg/km) | |
| Carbon Dioxide (CO ₂) emissions Combined (g/km)** | - |
| VEHICLE WEIGHT INFORMATION (KG) | |
| Gross vehicle weight | 2030 |
| Mass in service | 1663 |
| Kerb weight | 1548 |
| Gross train weight | |
| Maximum braked trailer weight | — |
| Maximum tow ball weight | - |
| SERVICE SCHEDULE | |
| | Initial operation 8,000 miles / 1 Year, first scheduled service 16,000 miles / 2 Years, then every 16,000 miles / 2 Years thereafter |
| INSURANCE CODES | |
| Active Premium + | 26E |
| Allure Premium + | 26E |
| GT | 26E |

The fuel consumption or electric range achieved, and CO2 produced (where applicable), in real world conditions will depend upon a number of factors including, but not limited to: the accessories fitted (pre and post registration); the starting charge of the battery; variations in weather; driving styles and vehicle load.

The WLTP (Worldwide Harmonised Light Vehicles Test Procedure) is used to measure fuel consumption, electric range and CO2 figures.

Figures shown are for comparison purposes and should only be compared to the fuel consumption, electric range and CO2 values of other cars tested to the same technical standard.

^ 'LOW': Low speed city driving, representative of city centre driving, maximum 35mph.

^^ 'MEDIUM': Medium speed town driving, representative of town or suburban driving, maximum 50mph.

^^^ 'HIGH': High speed rural driving, representative of A-road or dual carriageway driving, maximum 60mph.

 $^{\rm A*}$ 'EXTRA HIGH': Extra High speed motorway driving, representative of a typical European motorway, maximum 81mph.

^*^ 'COMBINED': A mixed journey average of all elements

Figures quoted reflect a range of configurations (including non-UK market vehicles) and are subject to changes resulting from ongoing product development, range evolutions, testing and evaluations.



PEUGEOT 2008DIMENSIONS

For further information visit our website at peugeot.co.uk or contact your local PEUGEOT Retailer

C1

C2

D

E1

E2

E3

E4

704 649

884

1756

872 791

1014

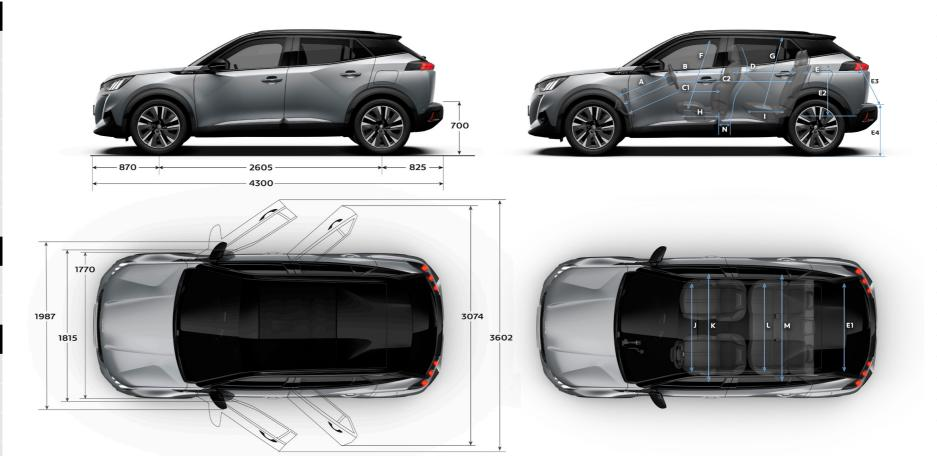
545

819

> 385,2 446

1408

| EXTERNAL DIMENSIONS | |
|--|-------------|
| Length (mm) | 4300 |
| Width (mm) | 1770 |
| Height (mm) | 1550 |
| Wheelbase (mm) | 2605 |
| Front / rear overhang (mm) | 870 / 825 |
| Front / rear track width (mm) | 1540 |
| Turning Circle | 10.4 |
| EXTERNAL DIMENSIONS FOR PARKI | NG |
| Width with front / rear doors open (mm) | 3602 / 3074 |
| Width with door mirrors open / folded (mm) | 1987 / 1815 |
| INTERNAL DIMENSIONS | |
| Number of seats | 5 |
| Front / rear elbow room (mm) | 1408/1378 |
| Front / rear shoulder room (mm) | 1370/1317 |
| Front / rear head room (mm)* | 906/906 |
| BOOT, STORAGE & FUEL TANK | |
| Length with rear seat back up (mm) | 791 |
| Width between wheel housings (mm) | 1014 |
| Min. boot volume - below shelf (litres) | 434 |
| Max. boot volume - rear seats folded flat, loaded to roof (litres) | 1467 |
| Fuel Tank Capacity (litres) | 44 |
| | |







^{*}Value with optional panoramic glass roof.

PEUGEOT 2008 SERVICE CONTRACTS

PEUGEOT OFFER TWO LEVELS OF SERVICE PLAN CONTRACTS

What's included:

- PEUGEOT Service Plans offer complete assurance that all your servicing costs will be completely covered for the duration of the plan
- We offer PEUGEOT Service Plans for up to five years with many mileage options
- One-off up front or monthly direct debit payment options available
- All packages are affordable and inflation proof, which means they will remain at a fixed cost for the duration of the plan

Monthly price examples*:

2008

| 36 Months / 30,000 Miles | 48 Months / 40,000 Miles | 60 Months / 50,000 Miles |
|--------------------------|--------------------------|--------------------------|
| £19.33 per month | £21.00 per month | £21.00per month |
| | | |

e-2008

| 36 Months / 30,000 Miles | 48 Months / 40,000 Miles | 60 Months / 50,000 Miles | | |
|--------------------------|--------------------------|--------------------------|--|--|
| £9.67 per month | £10.50 per month | £10.50 per month | | |

^{*}Price examples based on an annual mileage of 10,000 per annum. Prices updated July 2022.

A PEUGEOT Service Plan can be purchased up to 12 months after registration date. The prices quoted above are indicative, for a bespoke quote please contact your local PEUGEOT Retailer. If the plan is taken out after the date of registration an additional payment will be required to cover this starting period.

Any normal wear and tear maintenance work such as replacement of tyres, brake pads, brake discs, clutches, shock absorbers, wipers, batteries, bulbs, silencer, exhausts and windscreens are excluded. Servicing must be carried out by a PEUGEOT Authorised Repairer in the UK. PEUGEOT Motor Company reserve the right to change, amend or withdraw this product at any time.

For further information visit our website at peugeot.co.uk or contact your local PEUGEOT Retailer

EXTENDED PEUGEOT ASSISTANCE*


What's included: Extension of your PEUGEOT Assistance Cover:

 Offers you the opportunity to extend PEUGEOT Assistance up to a further two years

Cover includes:

- · PEUGEOT Assistance from Home
- PEUGEOT Roadside Assistance
- PEUGEOT Recovery
- PEUGEOT Onward Travel
- PEUGEOT European Cover

*Excludes non-vehicle induced faults.



TO FIND OUT ABOUT EXTENDING YOUR PEUGEOT ASSISTANCE COVER CALL 0800 294 0294

PEUGEOT 2008FURTHER INFORMATION

For further information visit our website at peugeot.co.uk or contact your local PEUGEOT Retailer

| MANUFACTURERS RECOMMENDED RETAIL PRICE ON THE ROAD (INCLUDES THE FOLLOWING FROM APRIL 2023) | | | | | | | | | | | |
|---|------------------------|----------------|------------------------------------|-------------------------------|--------------------------------|------------------|--------------------|--------------------------|-----------------|-------------------------------------|--|
| TAX BAND | CO ₂ (g/km) | FIRST YEAR VED | FIRST YEAR VED ALTERNATIVE FUEL | ANNUAL TAX PETROL & DIESEL | ANNUAL TAX ALTERNATIVE FUEL | FIRST REG FEE | DELIVERY CHARGE | VAT @ 20% ON DELIVERY | TOTAL OTR COSTS | TOTAL OTR COSTS ALTERNATIVE FUEL | |
| A | 0 | £0.00 | £0.00 | £0.00 | £0.00 | £55.00 | £625.00 | £125.00 | £805.00 | £805.00 | |
| В | 1-50 | £10.00 | £0.00 | £180.00 | £170.00 | £55.00 | £625.00 | £125.00 | £815.00 | £805.00 | |
| С | 51-75 | £30.00 | £20.00 | £180.00 | £170.00 | £55.00 | £625.00 | £125.00 | £835.00 | £825.00 | |
| D | 76-90 | £130.00 | £120.00 | £180.00 | £170.00 | £55.00 | £625.00 | £125.00 | £935.00 | £925.00 | |
| E | 91-100 | £165.00 | £155.00 | £180.00 | £170.00 | £55.00 | £625.00 | £125.00 | £970.00 | £960.00 | |
| F | 101-110 | £185.00 | £175.00 | £180.00 | £170.00 | £55.00 | £625.00 | £125.00 | £990.00 | £980.00 | |
| G | 111-130 | £210.00 | £200.00 | £180.00 | £170.00 | £55.00 | £625.00 | £125.00 | £1,015.00 | £1,005.00 | |
| н | 131-150 | £255.00 | £245.00 | £180.00 | £170.00 | £55.00 | £625.00 | £125.00 | £1,060.00 | £1,050.00 | |
| I | 151-170 | £645.00 | £635.00 | £180.00 | £170.00 | £55.00 | £625.00 | £125.00 | £1,450.00 | £1,440.00 | |
| J | 171-190 | £1,040.00 | £1,030.00 | £180.00 | £170.00 | £55.00 | £625.00 | £125.00 | £1,845.00 | £1,835.00 | |
| К | 191-225 | £1,565.00 | £1,555.00 | £180.00 | £170.00 | £55.00 | £625.00 | £125.00 | £2,370.00 | £2,360.00 | |
| L | 226-255 | £2,220.00 | £2,210.00 | £180.00 | £170.00 | £55.00 | £625.00 | £125.00 | £3,025.00 | £3,015.00 | |
| М | OVER 255 | £2,605.00 | £2,595.00 | £180.00 | £170.00 | £55.00 | £625.00 | £125.00 | £3,410.00 | £3,400.00 | |

VAT is calculated at 20%. VAT is not applicable to cars sold in the Channel Islands.

Cars with a list price of over £40,000 at first registration will pay an additional rate of £390 per year on top of annual tax 'standard rate', for five years from the start of the second licence, before returning to the rates listed above. This supplement does not apply to electric vehicles.

PEUGEOT 3 YEARS OF WARRANTY

All vehicles first registered in the UK and purchased from a UK PEUGEOT Retailer benefit from a PEUGEOT 2 year unlimited mileage manufacturer's warranty and a free optional additional 1 year of warranty provided by the PEUGEOT RetailNetwork in the UK.

PEUGEOT ASSISTANCE

All new PEUGEOTs come with PEUGEOT Assistance, our breakdown assistance service.

PEUGEOT Assistance is available every minute of the day and night; 365 days of the year, for you and anyone else driving your PEUGEOT with your permission.

Full details are available at www.peugeot.co.uk

All information and prices correct at time of publication, but are subject to change at any time without prior notice (which may occur as a result of matters including, but not limited to, any changes in legislation and/or any changes by the government).

It is our policy to continually improve our vehicles in every way. To avoid any misunderstandings you are advised to check with your PEUGEOT Dealer the prices, specification (including colour), equipment, accessories and equipment relating to any PEUGEOT vehicle and the exact cost and availability prior to ordering.

Where a feature is described as an option in this publication it should be assumed that it is at extra cost unless specifically stated otherwise.

Issued by Sales and Marketing, PEUGEOT Motor Company PLC, Pinley House, Sunbeam Way, Coventry CV3 1ND.

PEUGEOT 2008EXPLORE THE RANGE



2008



Join us:

All information and prices correct at time of publication, but are subject to change at any time without prior notice (which may occur as a result of matters including, but not limited to, any changes in legislation and/or any changes by the government). It is our policy to continually improve our vehicles in every way. To avoid any misunderstandings you are advised to check with your PEUGEOT Retailer the prices, specification (including colour), equipment, accessories and equipment relating to any PEUGEOT vehicle and the exact cost and availability prior to ordering. Where a feature is described as an option in this publication it should be assumed that it is at extra cost unless specifically stated otherwise.

Issued by Sales and Marketing, PEUGEOT Motor Company PLO, Pinley House, Sunbeam Way, Coventry CV3 1ND.

