# ATLAS RENAULT 2015 MARCH EDITION 2016









# CONTENTS

# 1

#### 02 / GROUPE RENAULT

- 04 / Key figures
- 05 / One group, three brands
- 06 / Highlights 2015
- 07 / Launches 2015
- 08 / Highlights for the Europe region
- 10 / Highlights for the Africa, Middle East, India region
- 11 / Highlights for the Eurasia region
- 12 / Highlights for the Asia-Pacific region
- 13 / Highlights for the Americas region
- 14 / Strategic plan
- 15 / Simplified structure/Ownership structure
- 16 / Organization chart
- 18 / Financial information
- 19 / Workforce
- 20 / Corporate social responsibility
- 21 / Milestones, over 116 years of history

# 22 / MANUFACTURING AND SALES

- 24 / Industrial sites
- 26 / Global production
- 31 / Global sales
- **34** / Sales in the Europe region
- 38 / Sales in the Africa, Middle East, India region
- 40 / Sales in the Eurasia region
- 42 / Sales in the Asia-Pacific region
- 44 / Sales in the Americas region

# 3

# 46 / PRODUCTS AND BUSINESS

- 48 / Vehicle range
- 54 / Powertrain range
- 56 / Motorsport Automotive
- 58 / Research and Development
- 61 / Light Commercial Vehicles
- 62 / Electric Vehicles
- 64 / Purchasing
- 65 / Supply Chain
- 66 / Sales Network
- 67 / RCI Banque
- 68 / After-Sales
- 69 / Renault Tech



## 70 / RENAULT-NISSAN ALLIANCE

- **72** / Overview
- 73 / Highlights
- 74 / Synergies
- **75** / Organization chart of shared departments
- **76** / Partnerships
- 78 / Alliance sales



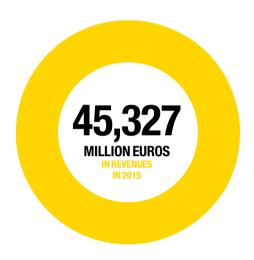
# **GROUPE Renault**

Renault has been making cars since 1898.

Today it is an international group with global sales of over 2.8 million vehicles in 2015.

The success of new products in 2015, the numerous launches planned and the development of international business all confirm Renault's growth ambitions for 2016.

# **KEY FIGURES** 2015



#### **GROUPE RENAULT**

	2015	2014
Revenue € million	45,327	41,055
Net income € million	2,960	1,998

	2015	2014
Workforce	120,136	117,395
Number of vehicles sold (1)	2,801,592	2,712,432

(1) All PC/LCV sales figures in the Atlas exclude Twizy.

# ONE GROUP,

# three brands

Renault, a multi-brand international group, sold more than 2.8 million vehicles in 125 countries in 2015. It employs over 120,000 people and manufactures vehicles and powertrain components at its 36 production sites.

Since it was founded in 1898, Renault has been the most consistently innovative carmaker in automotive history. Groupe Renault:

- > designs innovative products and services accessible to the greatest number.
- > fosters sustainable mobility for all, notably through its range of all-electric vehicles,
- > develops profitable international growth, in particular through its Alliance with Nissan and its other partnerships.



# the group's

global brand

2,170,644

Renault is present in 125 countries, with over 12,000 points of sale. During its 116-year history, Renault has forged its identity as a company through ingenious innovation accessible to the maximum number of people.



New Mégane



#### DACIA,

the group's regional brand

550,920 Vehicles sold

Dacia is sold in 44 countries in Europe, North Africa and the Mediterranean countries. It has attracted more than 3.5 million customers since 2004 by offering a range of robust vehicles at affordable prices.



Duster



#### RSM\*,

the group's local brand

80,028

Vehicles sold



RSM operates in South Korea with 635 points of sale. Its vehicles cover the mid-range segment (including electric vehicles), the high-end segment, and the SUV segment.



SM3 NEO

\* Renault Samsung Motors

# HIGHLIGHTS 2015

#### > FFRRIIARY

#### Renault RECRUITS

Renault announced 1,000 recrutiments in France in 2015, consistent with the "Contract for a new dynamic of growth and social development".

#### > MARCH

# ZOE aets

ZOE's range is increased to 240 km NEDC (1) thanks to the new R240 motor combined with a battery with optimized electronic management. The 100% Renault motor was designed by the engineers at the Technocentre and the Cléon plant, where it is manufactured.

#### > APRIL

# "Renault - Passion

To accompany the market launch of New Espace. Renault rolls out its new brand signature "Renault - Passion for life".

## **Five years of cooperation** between DAIMLER AND THE RENAULT-NISSAN ALLIANCE

The strategic partnership between Daimler and the Renault-Nissan Alliance celebrates its fifth anniversary. The number of joint projects has risen from 3 to 13 in Europe, Asia and the Americas.

#### > JUNE

## Alpine, 60 YEARS OF HISTORY

Alpine celebrates 60 years of motorsport passion by unveiling its new Alpine Celebration show car, developed specially for the Le Mans race.

## First title in the history **OF ALL-ELECTRIC** MOTORSPORT

The e.dams-Renault team wins the first Formula E Championship title.

#### VIIII.

### Record synergies for THE RENAULT-NISSAN **ALLIANCE**

The Renault-Nissan Alliance publishes the record amount of synergies generated in 2014: €3 8 hillion

#### SEPTEMBER

### Renault reveals ALASKAN SHOW TRUCK

After Duster Oroch, Renault pursues its conquest of the international pick-up market with the revealing of the Alaskan show truck with a one-tonne payload.

#### > OCTORER

### Twingo out TO CONOUER ASIA

Twingo makes its first appearance in Asia at the Tokyo Motor Show. Launch is planned for 2016.

#### > NOVEMBER

# Already 3.5 million

In a little over ten vears. Dacia has won over 3.500,000 customers in Europe and the Mediterranean countries

#### > DECEMBER

# Renault-Nissan Alliance

Some 200 Alliance electric vehicles transport nearly 8,000 COP21 participants. in the process preventing the atmospheric emission of 18 tonnes of CO2 during the event.

# Renault returns with a

Groupe Renault and Gravity Motorsports SARL, finalize the group's acquisition of a majority shareholding in the capital of Lotus F1 Team Limited

(1) New European Driving Cycle.

# **LAUNCHES**

# 2015

#### > New ESPACE

Revealed in late 2014 and launched in early 2015, Renault Espace offers a customizable driving and onboard experience with Renault Multi-Sense®. It boasts unique agility and roadholding thanks to 4Control® (4-wheel steering) technology.

#### > KAD.JAR

Renault presents Kadjar, the brand's first C-segment crossover and big brother to Captur, with international ambitions.

# > Clio R.S. 220

Clio R.S. The 220 EDC adopts the Trophy badge following in the footsteps of Mégane R.S. in 2014. The Trophy label, making its debut on Clio R.S. in 2005, is synonymous with powerful engines and chassis and with exclusive style and ambiance.

# > Limited series DACIA 10TH ANNIVERSARY

To celebrate its 10 years of success, the brand presents a special limited series featuring the Media Nav Evolution navigation system.

#### > KWID

Renault launches Kwid in India. The new compact car offers the comfort and practicality of a city car for all the family. It had a promising start, with 85,000 orders in the first three months it was marketed

# > Duster

Renault Duster Oroch, world-revealed in Argentina, is the manufacturer's first foray into the pick-up segment.

# > Sandero

#### R.S. 2.0.

Also presented at the Buenos Aires Motor Show, Renault Sandero R.S. 2.0 is the first Renault Sport car manufactured outside Europe, designed for Latin America.

#### > TALISMAN

Renault unveils its new D-segment saloon, Talisman (also available in an Estate version). With its generous dimensions and record cabin space, the Talisman features the classic and prestigious styling of this segment.

## > New RENAULT MÉGANE

Twenty years after the launch of Mégane, Renault renews its core range with New Mégane. The new model stands out with its dynamic styling and distinctive light signatures at the front and rear.



Renault Talisman

# **HIGHLIGHTS**

# **Europe Region**

# Strong increase of over 10%

Sales increased in all European countries in 2015





#### Industrial sites:

Busharistes.
Batilly, Caudan, Choisy-le-Roi, Cléon, Dieppe, Douai, Flins, Grand-Couronne, Le Mans, Maubeuge, Ruitz, Sandouville, St-André-de-l'Eure, Villeurbanne (France), Cacia (Portugal), Novo Mesto (Slovenia), Palencia, Seville, Valladolid (Spain)

- With 1,613,499 registrations, the group recorded a 10.2% increase in sales, raising its market share to 10.1%. All the countries posted sales increases, with particularly strong performances in Spain (up 22.3%, with the Renault brand in the no. 1 spot), the UK (up 17.7%) and Italy (up 18%, with record market share of 9.1%).
- > For the first time since 2006, sales in the G9 countries topped the one million mark.
- > Renault reaffirmed its leadership in the electric vehicle market, notably thanks to **ZOE**, the market number-one with a 68% rise in volume.
- > The Renault brand was the LCV leader for the 18th consecutive year.
- > Renault maintained its leadership position in the city-car market with

- the success of Clio and Captur. The strong starts made by Kadjar with over 50,000 sales already and New Espace with three times more sales than the previous version in 2014 show considerable promise.
- Ten years after its debut in Europe, the Dacia brand once again increased its registrations in 2015 (up 3.6%) and set a new sales record with 374,458 registrations.
- The four vehicles launched in Europe in 2015 (Espace, Kadjar, Talisman and Mégane) are all produced in European plants. The Palencia plant was transformed to take on production of Kadjar and New Mégane, with the installation of 350 new robots.



# RENAULT

# strengthens its French market leadership

Sales growth of 5.1% for a 26.4% share of the market.

- > Groupe Renault PC+LCV sales grew 5.1% in 2015, topping the 600,000 mark for the first time in four years. The group took a 26.4% share of the market.
- > Groupe Renault ranked five vehicles in the PC top ten and four in the LCV top six.
- > The Renault brand strengthened its PC leadership (20 % market share, up 0.2 points) and its LCV leadership (32%, up 1.8 points).
- > Clio was the top-selling vehicle in France for the sixth year running, with over 100,000 registrations.

- > Twingo, Clio, Captur and Espace (PCs) and Kangoo, Trafic and Master (LCVs) are the leaders of their respective segments.
- > Z0E, the undisputed leader in electric vehicles, further strengthened its position, accounting for a full 60% of the fast-growing electric PC market.
- > Dacia is number-five in the PC market, and even ranks number-four in sales to private motorists.



Renault Clio

# HIGHLIGHTS

# Africa, Middle East, India Region

# Growth of 17% in 2015

In 2015 the Africa, Middle East, India Region became Renault's second-biggest market in terms of sales volumes, behind Europe.

Industrial sites: Casablanca, Tangiers (Morocco), Chennai. Pune (India), Oran (Algeria), Tehran (Iran)

- > Group registrations in the Africa, Middle East, India Region grew 17% in 2015 to nearly 360 000 vehicles for a 4.5% share of the market (up 0.7 points). Group market share increased in the main markets of Algeria India Iran and Morocco
- > The group accounts for more than one-third of the North African market. It posted record market share of 35.6% in Algeria, an increase of some 8.7 points. The performance was driven by local production of Symbol in Oran. In Morocco. where Dacia and Renault rank as the number-one and number-two brands respectively, registrations grew 11.5%. Group market share came to 38.2%, up 1.2 points.
- > In Egypt, Africa's second-largest market. sales rose 73.8% for a market share of 7.5% (up 3.4 points)
- > In India, Renault continues to rank as the number-one European automotive brand with sales up 20.1%. Kwid is off to a highly promising start with 85,000 orders taken between launch in September and the month of December.
- > Group plants in the Region increased production by more than 29% on 2014. In Morocco, a third shift was introduced at the Casablanca and Tangiers plants. In Algeria, a second shift was rolled out at Oran
- > Importers also contributed to success in the Region, especially in Egypt, the Middle East and the Overseas Departments.

Renault Kwid in Chennai (India)



# HIGHLIGHTS Eurasia Region

# Renault shores up its positions despite a contrasted economic environment

Industrial sites: Bursa (Turkey), Moscow, Togliatti (Russia), Pitesti (Romania)

Group market share rose 1.6 points, to 11.9%, mainly thanks to strong momentum in Turkey, where it set a new sales record.



Renault Duster in Moscow

- > With over 360,000 registrations (down 8.6%), the group's market share rose 1.6 points to 11.9%, mainly thanks to strong momentum in **Turkey** (up 21.7%).
- Despite the economic crisis in Russia, where the market plunged by over 35% and Groupe Renault registrations were down 38.1%, market share was practically stable at 7.5% as part of a policy to safequard margins.
- Duster was the top-selling SUV in Turkey, Russia and Ukraine in 2015. The car's position in Russia was boosted by the arrival of new Duster in July 2015. Sales of the popular SUV in Ukraine grew a full 82%. In Turkey, thanks to Duster's success, Groupe Renault set a new sales record.
- > Renault was the leader in Belarus and Ukraine in 2015. In Belarus, one in four cars on the road is a Renault\*. In Ukraine.

- where Renault celebrated 15 years of presence, the brand topped the sales rankings with a record market share of 10.2% (up 4.4 points) through the leadership status of Logan and the success of Dokker in the LCV segment.
- The group led the market in Bulgaria, where for the third consecutive year Dacia ranked first and Renault second. The group took a 24.4% share of the market, posting a 3.3% rise in sales. ZOE was voted Car of the Year in Bulgaria in the most environmental vehicle category.
- In Romania, Dacia's Pitesti plant produced the 500,000th Energy TCe 90 engine in 2015. In 2012, Pitesti was the first group plant to produce this engine, to be fitted on models in the Dacia and Renault range. Also in 2015, the plant celebrated the production of the 300,000th Duster phase II model.

<sup>\*</sup> Data taken from the Belarus Automobile Association.

# HIGHLIGHTS

# **Asia-Pacific Region**

# **Developments in China**

The Wuhan plant inaugurated on February 1. 2016, will start producing two SUVs for the Chinese market in 2016



Renault Kadiar at the 2015 Guangzhou Motor Show

- With 116.868 registrations, Groupe Renault sales were down 12.3% in the Asia Pacific Region, the result of heightened competition and major economic challenges.
- > In China, the Wuhan plant opened on February 1, 2016, just two years after the signature of the joint venture with Dongfeng. The production site includes a vehicle plant, an engine plant and an R&D center. The site's production capacity of 150,000 vehicles a year is likely to be doubled. The plant will start producing two SUVs for the Chinese market in 2016.
- > The C-segment SUV. Kadiar, was revealed in November 2015 at the Guanazhou Motor Show and won the best car launch prize.
- > In South Korea, the group's number-one market in the Region, sales stabilised after strong growth in 2014. Renault Samsung Motors (RSM) maintained its sales volumes

and ranked number-one in the electric vehicles seament. Intense efforts were made on revitalising the network, boosting the competitiveness of the Busan plant and preparing for the launch of two new models in 2016, including the large saloon SM6 (named Talisman in Europe), which was revealed in January.

Industrial sites orea). Wuhan

- RSM is the only foreign-capital company to have received the "USD 2 billion Export Tower Award" from the Korea International Trade Association (KITA) for its contribution to the local automotive sector.
- > Renault sales grew strongly in Australia thanks to light commercial vehicles and Renault Sport models (11,525 units, up 15%).
- > Sales also increased in Japan (5.000 units, up 8%).
- > Electric vehicles enjoyed strong momentum, with a number of contracts signed in Hong Kong, South Korea and Tahiti

# **HIGHLIGHTS**

# **Americas Region**

# Two major launches: Sandero R.S. and the Duster Oroch pick-up

Vehicles produced in the Region for the Region and aimed at boosting growth.

- In the Americas region, with 355,151 registrations (down 14.8%), Groupe Renault held up against economic difficulties with a market share of 6.3% (down 0.1 points).
- > In Brazil, the group's number-two market, market share grew 0.2 points to a new high of 7.3% in a market that contracted by 25.5%. In Argentina, the group limited the fall in registrations, with a strong performance in the last quarter. It took a 12.7% share of the market for the year as a whole. In Colombia, Renault considerably strengthened its positions with market share up 2 points to 18.6%.
- > The big news in the Americas Region in 2015 was the launch of two important vehicules, for the first time produced in the Region and sold locally: Sandero R.S. and Duster Oroch.
- > Sandero R.S. was launched at the Buenos Aires Motor Show in June 2015 and marketed initially in Brazil.



Industrial sites: Cordoba (Argentina).

Curitiba (Brazil), Envigado (Colombia).

Los Andes (Chile)

GROUPE RENAULT

- > The Duster Oroch pick-up, also revealed at the Buenos Aires show in June 2015, was launched in Brazil in November. Duster Oroch is Renault's debut in the pick-up sector. Referred to by the press as a "sport utility pick-up", it beat out all the pick-ups in the lower and upper segments in comparative tests.
- > The group announced the industrial development of a one-tonne pick-up at the Santa Isabel plant in Argentina. Starting in 2018, this plant will produce the vehicule for Renault. Nissan and Daimler.
- > The range was also expanded in Colombia with the start-up of local production at the Envigado plant of two highly anticipated models: New Renault Logan and New Renault Sandero.



Duster Oroch in Brazil

# STRATEGIC PLAN

RENAULT DRIVE THE CHANGE

"By achieving an operating margin in excess of 5 percent in 2015, we have met one of our "Drive the Change" mid-term plan objectives sooner than forecasted – two years ahead of schedule. Our challenge now is to accelerate our growth to reach our second target which is to generate more than €50 billion in revenues, measured in 2017, while optimizing our operating margin above the 5 percent mark."

#### CARLOS GHOSN

Chairman and CEO of Groupe Renault

- > The group has set ambitious yet realistic targets in the "Drive the change" plan, which will be measured in 2017:
  - Revenues of €50 billion<sup>(1)</sup>
  - An operating margin greater than 5% of revenues, with a positive free cash flow each year
- > The main actions for 2014-2016 to achieve these objectives are the following:
  - Renewal and extension of the product range.
  - International expansion and renewed ambitions in Europe.
  - · Strengthening of the brands.
  - Reduction of vehicle costs.
  - · An increase in scale effects and competitiveness.
  - . Synergies with the Alliance.

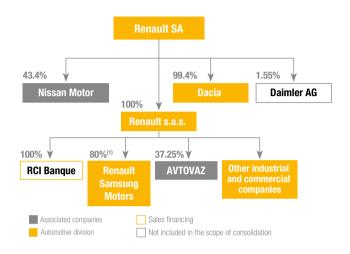
2015 Frankfurt Motor Show



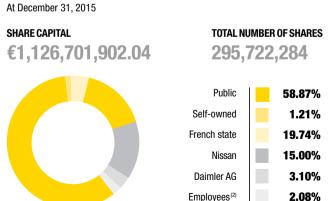
(1) Based on bank consensus FX rates at the beginning of 2014

# STRUCTURE of Groupe Renault

Simplified organization chart at December 31, 2015 (as a % of shares issued)



# **OWNERSHIP** structure

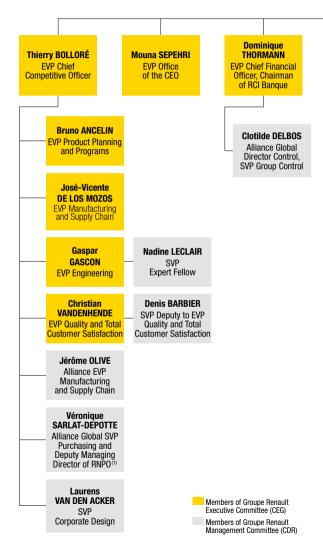


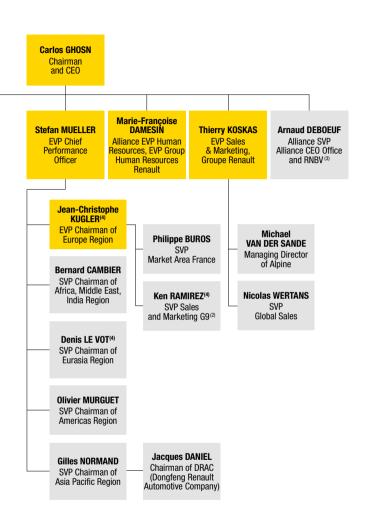
<sup>(1)</sup> Company indirectly owned by Renault s.a.s.

<sup>(2)</sup> The employee-owned shares (present and former employees) counted in this category are those held in company savings schemes.

# ORGANIZATION CHART

GROUPE RENAULT MANAGEMENT ORGANIZATION CHART at March 1, 2016





<sup>(1)</sup> Renault-Nissan Purchasing Organization.

<sup>(2)</sup> Europe out of France.

<sup>(3)</sup> Renault-Nissan BV.

<sup>(4)</sup> Appointed with effect from April 1, 2016, announced on February 11, 2016.

# **FINANCIAL** Information

#### € million 2015 2015 REVENUES Automotive 43.108 38.874 Sales financing 2.219 2.181 TOTAL GROUPE RENAULT 45.327 41.055 OPERATING PROFIT Automotive 1.496 858 Sales financing 824 751 TOTAL GROUPE RENAULT 2.320 1.609 As a % of revenues 5.1% 3.9% NET INCOME Net income 2.960 1.998 Net income, group share 2.823 1.890 FREE CASH FLOW AND AUTOMOTIVE NET CASH POSITION Operational free cash flow(1) 1.033 1.083 Automotive net cash position 2.661 2.104 Shareholders' equity 28.474 24,898 CONTRIBUTION FROM ASSOCIATED COMPANIES o/w Nissan 1.976 1.559 o/w AVTOVAZ -620 -182 TOTAL 1,371 1,362 TANGIBLE AND INTANGIBLE INVESTMENTS NET OF DISPOSALS Automotive 2.729 2.416

6

2,422

2,735

Sales financing

TOTAL

<sup>(1)</sup> Operational free cash flow: cash flow (excluding dividends from publicly listed companies) minus tangible and intangible investments net of disposals +/- changes in the working capital requirement.

# WORKFORCE

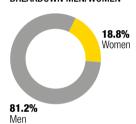
# 2015

#### **GROUPE RENAULT**



### At December 31, 2015

#### BREAKDOWN MEN/WOMEN

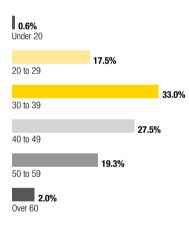


#### BREAKDOWN BY REGION



- > Europe **56.6%** o/w France **37.9%**
- > Furasia 21.9%
- > Africa, Middle East, India 10.0%
- > Americas 7.9%
- > Asia-Pacific 3.6%

#### BREAKDOWN BY AGE



#### **BREAKDOWN BY BRANCH**



97.5%
Automotive branch

# **CORPORATE SOCIAL**

# Responsibility (CSR)

Renault leads a strategy of social, societal and environmental responsibility that reflects its core activities, its values, and its stakeholders' expectations. The group's CSR approach was illustrated by the following highlights in 2015:

#### MOBILITY FOR ALL

Cars must be part of a sustainable ecosystem that reflects the aspirations of customers and citizens, ensures their safety, and respects the environment.

#### **Environment**

- > Electric vehicles: 100 Z0E driven by volunteer employees at the C0P21 UN Conference on Climate Change.
- > Continuous reduction in the group's carbon footprint per vehicle sold since 2010.

#### Road safety

- > Renault's "Safety and Mobility for All" educational programme: having already raised the awareness of 380,000 children.
- > Assistance in training the firefighting services: 344 vehicles given to firefighters.
- Assistance in removing accident victims from cars: 80,000 vehicles equipped with "Rescue Codes".

#### **Renault Mobiliz**

- > Vehicle repair at cost price proposed by 300 socially-responsible Renault garages.
- > The Renault network welcomed 1,000 customers, sent by 100 referrers.
- > Mobiliz investment: €2.3m invested in 7 entrepreneurs to develop more socially-minded mobility.

#### **CAPITAL HUMAIN**

Respecting and developing human capital – and its diversity – are effective ways of boosting collective performance and individual development, both in the company and in society as a whole.

#### **Diversity and equal opportunity**

- > Women make up 18.8 % of the group workforce.
- > More than 2.200 young people on work-study programmes and 1.200 interns.
- > 38.4% international profiles in key positions.

#### **Education and training**

- > Over 3 million hours of training for group employees.
- > Renault Foundation: 80 grants awarded to students from 12 countries every year.
- > The "Un avenir ensemble" and "Georges Besse" foundations: support for 50 deserving students in France

# **MILESTONES**

# over 116 years of history

- > 1898 Founding of the Renault Frères partnership. Invention of direct-drive transmission, which today equips all cars.
- > 1914 One thousand Renault taxis (the "Taxis de la Marne") are requisitioned to take soldiers to the front. The production of trucks, light tanks and airplane engines.
- > 1924 Renault adopts the diamond-shaped logo.
- > 1929 A new plant is opened on lle Séguin, opposite the Billancourt workshops.
- > 1945 The company is nationalized to become the Régie Nationale des Usines Renault (RNUR).
- > 1946 The revealing of the new 4CV, the first French car to be produced in over one million units.
- > 1956 Launch of the Renault Dauphine, "a symbol of modern times." More than 150 patents are filed in this year alone.
- > 1961 Launch of the Renault 4, which would be produced in more than 8 million units.
- > 1965 Presentation of the Renault 16, the first high-end family hatchback.
- > 1972 Launch of the Renault 5, which would be produced in more than 5 million units.
- > 1979 The turbocharged engine, introduced in 1977, becomes a benchmark with Renault's first F1 victory.
- >1980 Launch of a new range of light commercial vehicles with the first-generation Trafic and Master.
- > 1984 Launch of three models: Renault Supercing, Renault 25 and Renault Espace, the first MPV. Renault vehicles become "Les voitures à vivre" ("cars for living").
- > 1992 Renault Twingo is revealed.
- > 1995 Renault S.A. is listed on the stock exchange for the first time. Presentation of Renault Mégane, followed by that of Renault Scénic the year after.

- > 1998 Opening of the Curitiba plant in Brazil and the Renault Technocentre in Guyancourt (France).
- > 1999 The Renault-Nissan Alliance agreement is signed. Renault acquires a majority shareholding in Dacia.
- > 2000 Creation de Renault Samsung Motors
- > 2002 Renault and Nissan strengthen their equity ties and create a joint strategic structure.
- > 2003 Mégane is the top-selling car in Europe following the launch of 7 body styles in 17 months.
- > 2004 Logan revealed.
- > 2008 Renault acquires a 25% stake in manufacturer AVTOVAZ, the Russian market leader with the Lada brand
- > 2009 Presentation of the electric-range concept cars: 4 models launched between 2011 and 2012.
- > 2010 Opening of the Chennai plant in India.
- > 2012 Unveiling of Clio IV, the first car to adopt Renault's new design inspired by the DeZir concept car. Opening of the Tangiers plant in Morocco.
- > 2013 Launch of the compact urban crossover Captur. Renault presents the Initiale Paris concept car. Joint venture set up with Dongfeng in China.
- > 2014 The launch of New Twingo, New Trafic and Master, and New Espace. Presentation of Eolab concept car. Opening of the Oran plant in Algeria. First test drives of the self-driving car prototype.
- > 2015 Presentation of Kadjar, Kwid, Duster Oroch, Talisman, New Mégane and the Alaskan concept car. Opening of the Wuhan plant in China. New Renault brand signature: "Passion for life".

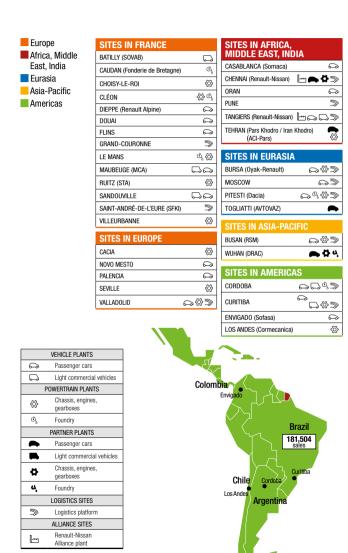


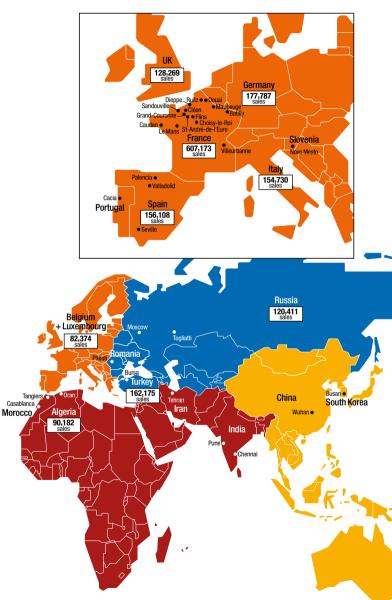
# MANUFACTURING and sales

In 2015 Groupe Renault posted an increase in sales for the third consecutive year. Group registrations rose 3.3% in 2015 to attain a new record of 2,801,592 vehicles. In Europe, the group once again recorded a growth year, with market share of over 10%. The Renault brand remained the leader of the light commercial vehicle market, for the 18th consecutive year. Despite the contraction in the Russian and Brazilian markets, the group safeguarded its positions internationally.

# INDUSTRIAL SITES

and sales in 2014 of the 10 leading markets (excl. AVTOVAZ)





# **VEHICLE PRODUCTION**

# by brand and model In Groupe Renault plant<sup>(1)</sup>

Model	Launch date	2015	Volume since launch date
RENAULT	uate		laulion date
Twingo III	2014	83,377	141,555
Clio II	1998	48,144	5,815,570
Clio IV	2012	416,309	1,227,718
Captur	2013	228,930	535,759
Twizy	2011	2,120	18,211
ZOE	2012	19,115	42,266
Logan	2005	13,617	1,467,993
Logan II	2013	120,809	283,395
Logan MCV	2015	821	821
Sandero	2007	14,138	1,007,429
Sandero II	2012	117,589	248,491
Duster	2010	142,932	874,572
Lodgy	2013	271	1,722
Dokker	2013	5,317	7,979
Mégane Génération	2009	9,741	124,918
Mégane III	2008	220,627	2,423,157
o/w Scénic III	2009	99,023	931,320
New Mégane	2015	8,030	8,030
Fluence	2009	69,291	535,986
Kadjar	2015	82,321	82,321
Laguna III	2007	5,921	351,080
Talisman	2015	5,685	5,685
Latitude	2010	1,847	42,835
Koleos	2008	21,759	328,908
New Espace	2014	27,066	33,726
Kangoo	1997	23,923	2,696,545
Kangoo II	2007	125,174	1,008,375
Kangoo II Z.E.	2011	3,866	22,277
Trafic II	2014	88,200	119,698
Master III	2010	94,703	553,387
Other		609	
TOTAL RENAULT		2,002,107	
DACIA			
Logan II	2012	56,626	264,338
Sandero II	2012	223,812	511,946
Duster	2010	154,118	789,963
Lodgy	2012	32,392	132,370
Dokker	2012	66,198	185,164
TOTAL DACIA		533,146	
RENAULT SAMSUNG MOTORS			
QM3/Captur	2013	26,529	26,529
SM3/Fluence	2009	15,406	206,391
SM3 Z.E./Fluence Z.E.	2013	1,022	1,755
SM5/Latitude	2010	24,005	230,446
QM5/Koleos	2007	6,637	62,398
SM7/Talisman	2011	8,911	30,973
TOTAL RSM		82,510	
TOTAL GROUPE RENAULT(1)		2,617,763	

#### In partner plants (2)

Model	Launch date	2015	Volume since launch date
RENAULT			
Kwid	2015	18,282	18,282
Pulse	2011	1,913	14,444
Scala	2012	825	13,596
Logan	2005	37,433	(3)
Logan Pick-up	2014	1,582	1,809
Logan II	2013	33,742	(3)
Sandero	2007	1,100	(3)
Sandero II	2013	32,568	(3)
Lodgy	2015	11,067	11,067
Duster	2010	22,477	(3)
Kadjar	2015	56	56
TOTAL IN PARTNER PLANTS(2)		161,045	
TOTAL VEHICLE PRODUCTION WORLDWIDE		2,778,808	

# **VEHICULE PRODUCTION**

by region

	In Renault group plants	In partner plants	In group and partner plants
Europe	1,259,520		1,259,520
Eurasia	752,062	66,310	818,372
Americas	339,421		339,421
Africa, Middle East, India	307,469	94,679	402,148
Asia-Pacific	205,447	56	205,503
TOTAL	2,863,919	161,045	3,024,964

# **CLOSE-UP ON** partner vehicles

Vehicle production in group plants for its partners

	2015
Nissan	143,227
Daimler	63,525
GM	26,821
Renault Trucks	12,583

<sup>(1)</sup> Vehicles produced in Renault group plants.

<sup>(2)</sup> Vehicles produced for the Renault brand in partner plants.

<sup>(3)</sup> See total of the model included in the section opposite "in Renault group plants".

# **PRODUCTION**

# by plant and region

#### **AUTOMOTIVE PLANTS IN EUROPE - 2015 - FRANCE**

Plants		Activities	Production	Plant workforce (1)
Batilly (Sovab)	$\Box$	Master III, Movano, Vauxhall Nissan NV 400	119,639 6,815	2,095
<b>Caudan</b> Fonderie de Bretagne	ď	Casting (in tons)	27,400	464
Choisy-le-Roi European center for reconditioned powertrain subsystems	❖	Gearboxes SR Kits CylIndiar heads ES Engines ES Injectors Injection pumps ES Turbochargeur	15,932 11,114,018 2,632 25,370 86,218 11,764 16,224	285
Cléon	♠	Gearboxes Engines Electric motor Aluminum casting (in tons)	487,963 695,223 21,597 15,609	2,960
Dieppe	$\Rightarrow$	Clio IV RS	5,111	276
Douai	$\Box$	Mégane III Scénic III New Espace Talisman Other	1,662 99,023 27,066 5,628 180	3,530
Flins	$\Box$	Clio IV ZOE	127,749 19,115	2,117
Le Mans	<b>₽</b>	Subframes Bottom arms Front axles Rear axles Casting (in tons)	848,716 2,956,246 1,176,621 1,336,563 110,911	1,688
Maubeuge (MCA)		Kango II / Citan Kangoo II Z.E.	147,198 3,866	1,583
Ruitz (STA)	<b>©</b>	Automatic Gearboxes Kits for PSA Part for manual gearboxes	103,458 165,320 6,162,053	500
Sandouville		Trafic II / Vivaro Laguna III	93,316 5,921	1,596
Villeurbanne (ACI)	፟	Bottom arms Front axles	762,996 289,690	263

### AUTOMOTIVE PLANTS IN EUROPE - 2015 - OUTSIDE FRANCE

Plants		Activities	Production	Plant workforce
Spain				
Palencia	6	Mégane III Mégane III Coupé	61,679 8,156	4,219
		Mégane III Estate	50,107	
		Kadjar New Mégane Berline	82,321 8,030	
Seville	፟	Gearboxes	1,009,352	1,174
Valladolid	6	Twizy Captur	2,120 255,390	6,398
	፟	Engines	1,535,440	
<b>Portugal</b> Cacia	፟	Gearboxes Gearboxes components Oil pumps	556,568 3,862,873 1,340,986	1,014
		Engines components	3,461,760	
<b>Slovenia</b> Novo Mesto	⇔	Clio II New Twingo / Smart Forfour	4,550 124.878	2,100

# AUTOMOTIVE PLANTS IN AFRICA, MIDDLE EAST, INDIA – 2015

Plants		Activities	Production	workforce
<b>Algeria</b> Oran	<b>⇔</b>	Logan II	19,419	NC
<b>India</b> Chennai	•	Pulse Scala Duster Kwid Lodgy	1,913 825 22,477 18,282 11,067	NC
Iran Tehran - Iran Khodro Tehran - Pars Khodro Tehran - ACI Pars	<b>~</b>	Logan Logan Front axles Rear axles	15,912 24,203 34,330 36,382	NC NC NC
Morocco Casablanca (Somaca) Tangiers	0 0 0	Logan II Sandero II Lodgy Sandero II Dokker	40,825 18,199 32,663 124,848 71,515	1,238 5,852

### **AUTOMOTIVE PLANTS IN EURASIA - 2015**

Plants		Activities	Production	Plant workforce
Romania				
Pitesti (Dacia)		Logan II	70,231	11,108
		Logan II MCV	40,615	
		Sandero II	58,030	
		Duster	170,328	
	♠	Gearboxes	514,256	
		Engines	435,885	
		Return modules	106,456	
		Subframes	794,168	
		Front axles	386,515	
		Axles	718,445	
	Ą	Aluminum casting (in tons)	21,100	

# **AUTOMOTIVE PLANTS IN EURASIA - 2015** (CONTINUED)

Plants		Activities	Production	Plant workforce
Russia Moscow	<b>⇔</b>	Logan Fluence Mégane Génération Duster Nissan Terrano Other	7,676 1,257 749 50,567 13,298 71	2,645
Togliatti (AVTOVAZ)	^	Logan II Sandero II	33,742 32,568	NC
<b>Turkey</b> Bursa (Oyak-Renault)	<b>₽</b>	Clio IV Clio IV Estate Fluence Mégane Génération Gearboxes Engines Front axles Rear axles Subframes	223,959 59,490 46,799 8,992 275,183 346,257 347,139 380,033 369,758	5,640

## **AUTOMOTIVE PLANTS IN THE ASIA-PACIFIC - 2015**

Plants		Activities	Production	Plant workforce
<b>China</b> Wuhan	_	Kadjar	56	NC
South Korea Busan (RSM)	<b>₽</b>	SM3/Fluence SM3 Z.E./Fluence Z.E. SM5/Latitude QM5/Koleos SM7/Talisman Nissan Rogue Other Engines	23,440 1,028 25,852 28,503 8,968 117,565 35 83,171	2,192

#### ALITOMOTIVE PLANTS IN THE AMERICAS - 2015

AUTUMUTIVE PLANTS IN THE AMERICAS - 2015 Plant				
Plants		Activities	Production	workforce
Argentina Cordoba Planta Fundición Aluminio (PFA)	\$ D	Clio II Kangoo Fluence Aluminum casting (in tons)	38,931 23,923 13,201 4,025	1,715 152
<b>Brazil</b> Curitiba	© 10 10	Master III Nissan Primastar Logan II Duster Ottor Engines	9,422 5,549 126,247 45,861 8 257,943	3,706
Chile Los Andes (Cormecanica)	፟	Gearboxes	296,779	479
Colombia Envigado (Sofasa)	<b>⇔</b>	Clio II Logan Logan II Sandero Duster	4,663 5,941 11,923 23,458 30,294	721

# **GLOBAL SALES**

### 15 LARGEST MARKETS OF GROUPE RENAULT - 2015

By volume and as a % of TIV, Cars + LCVs, incl. Dacia and Renault Samsung Motors

	Sales	Market share
France	607,173	26.44%
Brazil	181,504	7.32%
Germany	177,787	5.15%
Turkey	162,175	16.75%
Spain + Canaries	156,108	13.12%
Italy	154,730	9.06%
UK	128,269	4.26%
Russia	120,411	7.51%
Algeria	90,182	35.57%
Belgium + Luxembourg	82,374	13.35%
South Korea	80,017	4.44%
Argentina	79,383	12.67%
Inďia	53,848	1.73%
Iran	51,500	4.78%
Morocco	50,369	38.18%

### GROUPE RENAULT WORLDWIDE SALES BY BRAND AND MODEL

Volume Cars + LCVs

Cars	2014	2015
RENAULT		
Captur	177,397	220,567
Clio	425,294	420,280
Divers	706	372
Dokker	64	18
Duster	234,069	168,900
Espace	6,980	21,246
Fluence	89,136	72,612
Fluence Z.E.	109	214
Kadjar	0	54,117
Kangoo	37,869	36,343
Kangoo Z.E.	10	3
Koleos	48,218	22,518
Kwid	0	17,933
Laguna	16,134	7,907
Latitude	5,266	1,960
Lodgy	940	8,637
Logan	209,527	222,974
Master	2,370	2,348
Mégane (including Scénic)	268,067	247,755
Pulse	2,797	1,883
Safrane	147	125
Sandero	181,511	162,837
Scala	1,745	973
Talisman	0	1,874
Thalia	267	12
Trafic	8,785	12,543
Twingo	82,954	97,143
Twizy	0	215
ZOE	11,081	18,656
TOTAL RENAULT	1,811,443	1,822,965
DACIA		
Divers	58	42
Dokker	22,835	29,530
Duster	157,712	162,338
Lodgy	27,022	32,960
Logan	98,352	101,256
Sandero	168,644	185,384
TOTAL DACIA	474,623	511,510

RENAULT SAMSUNG MOTORS
QM3         18,191         24,559           QM5         9,053         6,805           SM3         22,647         15,259           SM3 Z.E.         249         1,043           SM5         27,281         23,875           SM7         4,702         8,486           Divers         0         1           TOTAL RSM         82,123         80,028           TOTAL GROUP, CARS         2,368,189         2,414,503           Light commercial vehicles         2014         2015           RENAULT         1,095         1,316           Cilo         32,546         36,765           Divers         10,064         11,648           Dokker         1,390         3,999           Espace         40         65
OM5         9,053         6,805           SM3         22,647         15,259           SM3 Z.E.         249         1,043           SM5         27,281         23,875           SM7         4,702         8,486           Divers         0         1           TOTAL RSM         82,123         80,028           TOTAL GROUP, CARS         2,368,189         2,414,503           Light commercial vehicles         2014         2015           RENAULT         1,095         1,316           Cilo         32,546         36,765           Divers         10,064         11,648           Dokker         1,390         3,999           Espace         40         65
SM3 Z.E.     249     1,043       SM5     27,281     23,875       SM7     4,702     8,486       Divers     0     1       TOTAL RSM     82,123     80,028       TOTAL GROUP, CARS     2,368,189     2,414,503       Light commercial vehicles     2014     2015       RENAULT     1,095     1,316       Clio     32,546     36,765       Divers     10,064     11,648       Dokker     1,390     3,999       Espace     40     65
SM5         27,281         23,875           SM7         4,702         8,486           Divers         0         1           TOTAL RSM         82,123         80,028           TOTAL GROUP, CARS         2,368,189         2,414,503           Light commercial vehicles         2014         2015           RENAULT         1,095         1,316           Cilo         32,546         36,765           Divers         10,064         11,648           Dokker         1,390         3,999           Espace         40         65
SM7         4,702         8,486           Divers         0         1           TOTAL RSM         82,123         80,028           TOTAL GROUP, CARS         2,368,189         2,414,503           Light commercial vehicles         2014         2015           RENAULT         1,095         1,316           Clio         32,546         36,765           Divers         10,064         11,648           Dokker         1,390         3,999           Espace         40         65
Divers         0         1           TOTAL RSM         82,123         80,028           TOTAL GROUP CARS         2,368,189         2,414,503           Light commercial vehicles         2014         2015           RENAULT         1,095         1,316           Clio         32,546         36,765           Divers         10,064         11,648           Dokker         1,390         3,999           Espace         40         65
TOTAL RSM         82,123         80,028           TOTAL GROUP, CARS         2,368,189         2,414,503           Light commercial vehicles         2014         2015           RENAULT         1,095         1,316           Cilo         32,546         36,765           Divers         10,064         11,648           Dokker         1,390         3,999           Espace         40         65
TOTAL GROUP, CARS         2,368,189         2,414,503           Light commercial vehicles         2014         2015           RENAULT         1,095         1,316           Clio         32,546         36,765           Divers         10,064         11,648           Dokker         1,390         3,999           Espace         40         65
Light commercial vehicles         2014         2015           RENAULT         1,095         1,316           Cilio         32,546         36,765           Divers         10,064         11,648           Dokker         1,390         3,999           Espace         40         65
RENAULT           Captur         1,095         1,316           Clio         32,546         36,765           Divers         10,064         11,648           Dokker         1,390         3,999           Espace         40         65
RENAULT           Captur         1,095         1,316           Clio         32,546         36,765           Divers         10,064         11,648           Dokker         1,390         3,999           Espace         40         65
RENAULT           Captur         1,095         1,316           Clio         32,546         36,765           Divers         10,064         11,648           Dokker         1,390         3,999           Espace         40         65
Clio         32,546         36,765           Divers         10,064         11,648           Dokker         1,390         3,999           Espace         40         65
Clio         32,546         36,765           Divers         10,064         11,648           Dokker         1,390         3,999           Espace         40         65
Divers         10,064         11,648           Dokker         1,390         3,999           Espace         40         65
Dokker         1,390         3,999           Espace         40         65
Espace 40 <b>65</b>
Fluence Z.E. 1 0
Kadjar 0 236
Kangoo 103,317 <b>113,543</b>
Kangoo Z.E. 4,234 <b>4,423</b>
Koleos 76 <b>65</b>
Laguna 68 <b>50</b>
Logan 26 <b>782</b>
Master 87,320 <b>90,550</b>
Mégane (including Scénic) 6,907 <b>6,660</b>
Duster Oroch 0 3,484
Trafic 58,953 <b>73,484</b>
Twingo 1,317 <b>334</b>
ZOE 228 <b>275</b>
TOTAL RENAULT 307,582 347,679
DACIA
Divers 47 <b>7</b>
Dokker 33,244 <b>35,584</b>
Duster 2,800 <b>2,937</b>
Lodgy 38 <b>40</b>
Logan 239 <b>372</b>
Sandero 388 <b>470</b>
TOTAL DACIA 36,756 39,410
TOTAL GROUP, LCVs 344,338 387,089
TOTAL GROUP, CARS + LCVS 2,712,527 2,801,592

## **GROUPE RENAULT WORLDWIDE SALES BY BRAND**

Volume Cars + LCVs

	2014	2015
RENAULT		
Cars	1,811,443	1,822,965
Light commercial vehicles	307,582	347,679
TŎTAL RENAULT	2,119,025	2,170,644
DACIA		
Cars	474,623	511,510
Light commercial vehicles	36,756	39,410
TÕTAL DACIA	511,379	550,920
RENAULT SAMSUNG MOTORS		
Cars	82,123	80,028
TOTAL GROUPE RENAULT	2,712,527	2,801,592

### INTERNATIONALIZATION OF THE GROUP

42.4% of sales outside the Europe region Group sales outside Europe (%)



#### **WORLWIDE AUTOMOTIVE MARKET BY REGION - 2015**

By volume and as a % of TIV, Cars + LCVs

	Volume	% TIV (cars + LCVs)
TOTAL EUROPE	15,932,970	18.3%
France	2,296,650	2.6%
G9	13,636,320	15.7%
TOTAL INTERNATIONAL	71,077,959	81.7%
Africa, Middle East, India	8,041,307	9.24%
Eurasia	2,988,806	3.4%
Asia-Pacific	35,012,749	40.2%
Americas	5,664,419	6.5%
North America	19,370,678	22.3%
TOTAL WORLD	87,010,929	100,0%

#### **GROUPE RENAULT WORLDWIDE SALES BY REGION**

Cars + LCVs, including Dacia and Renault Samsung Motors

	2014	2015
TOTAL EUROPE	1,464,785	1,613,499
France	577,606	607,173
G9	887,179	1,006,326
TOTAL INTERNATIONAL	1,247,742	1,188,093
Africa, Middle East, India	307,927	359,858
Eurasia	389,704	356,216
Asia-Pacific	133,197	116,868
Americas	416,914	355,151
TOTAL GROUPE RENAULT	2,712,527	2,801,592

# **SALES, EUROPE REGION**

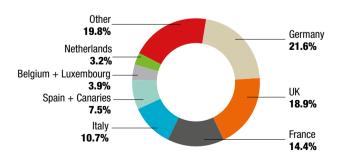
### TOTAL INDUSTRY VOLUMES, EUROPE REGION

By volume of registrations(1) Cars + LCVs

	2014	2015
Germany	3,270,641	3,449,182
Austria	334,638	341,586
Other Balkans	37,010	38,450
Belgium + Luxembourg	593,218	616,625
Greek Cyprus	9,603	11,485
Croatia	39,202	42,621
Denmark	217,745	239,617
Spain + Canaries	969,555	1,189,542
Finland	117,618	120,830
France	2,167,958	2,296,650
Greece	76,288	81,612
Hungary	83,542	94,868
Ireland	113,036	148,641
Iceland	10,447	15,382
Italiy	1,479,911	1,707,938
Malta	6,935	7,861
Norway	174,919	185,004
Baltic states	56,192	60,057
Netherlands	439,503	507,280
Poland	373,014	407,441
Portugal	169,116	209,469
Czech Republic	205,501	247,988
UK .	2,806,196	3,014,499
Slovakia	77,912	85,276
Slovenia	60,310	66,952
Sweden	346,171	390,135
Switzerland	331,799	355,979
TIV EUROPE	14,567,980	15,932,970

### **MARKET SHARES OF MAIN EUROPEAN COUNTRIES - 2015**

As a % of TIV, Cars + LCVs



### RENAULT REGISTRATIONS(1)

By volume Cars + LCVs

Renault Markets	2014	2015
Germany	122,825	130,334
Other Balkans	2,637	2,413
Austria	18,936	19,916
Belgium + Luxembourg	59,019	64,565
Greek Cyprus	358	413
Croatia	2,820	3,680
Denmark	14,110	16,362
Spain + Canaries	81,683	100,940
Finland	2,176	3,401
France	471,713	507,138
Greece	2,523	2,844
Hungary	3,857	4,930
Ireland	6,506	9,050
Iceland	573	790
Italy	91,109	107,938
Malta	425	480
Norway	2,133	3,476
Baltic states	3,465	4,040
Netherlands	35,866	42,137
Poland	23,064	26,476
Portugal	21,717	26,778
Czehp Republic	7,669	9,912
UK	85,152	102,002
Slovakia	3,398	3,632
Slovenia	9,232	10,281
Sweden	14,499	16,234
Switzerland	15,209	18,549
TOTAL RENAULT	1,102,674	1,238,711

### **RENAULT MARKET SHARE AND RANKING**

In % of TIV Cars + LCVs	0044		0045	
Renault Markets	2014 Market share	Rang	2015 Market share	Rang
Germany	3.8%	8	3.8%	8
Austria	5.7%	6	5.8%	6
Belgium + Luxembourg	9.9%	2	10.5%	1
Croatia	7.2%	6	8.6%	3
Denmark	6.5%	5	6.8%	5
Spain + Canaries	8.4%	2	8.5%	1
Finland	1.9%	15	2.8%	12
France	21.8%	1	22.1%	1
Greece	3.3%	13	3.5%	13
Hungary	4.6%	9	5.2%	6
Ireland	5.8%	7	6.1%	6
Iceland	5.5%	9	5.1%	8
Italy	6.2%	4	6.3%	4
Norway	1.2%	21	1.9%	17
Baltic states	6.2%	4	6.7%	5
Netherlands	8.2%	3	8.3%	3
Poland	6.2%	6	6.5%	6
Portugal	12.8%	1	12.8%	1
Czehp Republic	3.7%	7	4.0%	6
UK	3.0%	11	3.4%	10
Slovakia	4.4%	8	4.3%	8
Slovenia	15.3%	2	15.4%	2
Sweden	4.2%	9	4.2%	9
Switzerland	4.6%	8	5.2%	6
TOTAL RENAULT	7.6%	3	7.8%	3

### DACIA REGISTRATIONS (1)

Dacia markets	2014	2015
Germany	50,703	47,453
Austria	8,484	7,726
Other Balkans	2,313	2,865
Belgium + Luxembourg	18,210	17,724
Greek Cyprus	74	66
Croatia	1,273	2,176
Denmark	3,007	3,495
Spain + Canaries	45,986	55,168
Finland	1,505	1,421
France	105,893	100,035
Greece	484	319
Hungary	4,549	4,347
Iceland	164	380
Ireland	2,715	3,812
Italy	39,972	46,792
Malta	131	137
Norway	155	145
Baltic states	1,722	1,620
Netherlands	5,186	4,633
Poland	14,634	14,906
Portugal	3,893	4,901
Czehp Republic	9,778	11,074
UK	23,862	26,267
Slovakia	3,171	3,444
Slovenia	3,173	3,008
Sweden	5,335	4,947
Switzerland	5,091	5,597
TOTAL DACIA	361,463	374,458

### **DACIA MARKET SHARE**

In % of TIV Cars + LCVs

111 /0 01 114 Odio 1 E040		
Dacia market share	2014	2015
Germany	1.6%	1.4%
Austria	2.5%	2.3%
Other Balkans	6.2%	7.5%
Belgium + Luxembourg	3.1%	2.9%
Greek Cyprus	0.8%	0.6%
Croatia	3.2%	5.1%
Denmark	1.4%	1.5%
Spain + Canaries	4.7%	4.6%
Finland	1.3%	1.2%
France	4.9%	4.4%
Greece	0.6%	0.4%
Hungary	5.4%	4.6%
Ireland	2.4%	2.6%
Iceland	1.6%	2.5%
Italy	2.7%	2.7%
Malta	1.9%	1.7%
Norway	0.1%	0.1%
Baltic states	3.1%	2.7%
Netherlands	1.2%	0.9%
Poland	3.9%	3.7%
Portugal	2.3%	2.3%
Czehp Republic	4.8%	4.5%
UK	0.9%	0.9%
Slovakia	4.1%	4.0%
Slovenia	5.3%	4.5%
Sweden	1.5%	1.3%
Switzerland	1.5%	1.6%
TOTAL DACIA	2.5%	2.4%
	,	

### GROUPE RENAULT SALES BY BRAND AND MODEL

By volume, Cars + LCVs

Cars Renault	2014	2015
	165 220	194,720
Captur Clio	165,220	
Divers	299,797 333	303,579 322
Espace		21,218
Fluence	6,979	4,655
Fluence Z.E.	4,920	
	105	40.016
Kadjar	0 161	49,016
Kangoo	23,161	21,599 3
Kangoo Z.E.	10	
Koleos	7,404	4,659
Laguna	15,995	7,853
Latitude	485	70
Master	1,766	1,744
Mégane	245,892	231,455
Talisman	0	1,869
Trafic	7,869	85
Trafic 3	268	12,184
Twingo	81,792	96,246
ZOE	10,989	18,453
TOTAL RENAULT	872,985	969,738
DACIA		
Divers	58	42
Dokker	13,282	17,616
Duster	123,939	121,456
Lodgy	20,561	22,126
Logan	41,571	40,650
Sandero	137,709	147,174
TOTAL DACIA	337,120	349,064
TOTAL GROUP, CARS	1,210,105	1,318,802
Light commercial vehicles RENAULT	2014	2015
	1.050	1.050
Captur	1,053	1,252
Captur Clio	32,082	36,198
Captur Clio Divers	32,082 2,655	36,198 3,058
Captur Clio Divers Espace	32,082 2,655 40	36,198 3,058
Captur Clio Divers Espace Fluence Z.E.	32,082 2,655 40 1	36,198 3,058 65
Captur Clio Divers Espace Fluence Z.E. Kadjar	32,082 2,655 40 1 0	36,198 3,058 65 236
Captur Clio Divers Espace Fluence Z.E. Kadjar Kangoo	32,082 2,655 40 1 0 66,608	36,198 3,058 65 236 74,837
Captur Clio Divers Espace Fluence Z.E. Kadjar Kangoo Kangoo Z.E.	32,082 2,655 40 1 0 66,608 4,161	36,198 3,058 65 236 74,837 4,325
Captur Clio Divers Espace Fluence Z.E. Kadjar Kangoo Kangoo Z.E. Koleos	32,082 2,655 40 1 0 66,608 4,161 53	36,198 3,058 65 236 74,837 4,328
Captur Clio Divers Espace Fluence Z.E. Kadjar Kangoo Kangoo Z.E. Koleos Laguna	32,082 2,655 40 1 0 66,608 4,161 53 68	36,198 3,058 65 236 74,837 4,325 38
Captur Clio Divers Espace Fluence Z.E. Kadjar Kangoo Kangoo Z.E. Koleos Laguna Master	32,082 2,655 40 1 0 66,608 4,161 53 68 63,658	36,198 3,058 65 74,837 4,325 38 50 73,671
Captur Clio Divers Espace Fluence Z.E. Kadjar Kangoo Kangoo Z.E. Koleos Laguna Master Mégane	32,082 2,655 40 1 0 66,608 4,161 53 68 63,658 6,896	36,198 3,058 65 236 74,837 4,325 36 50 73,677 6,653
Captur Clio Divers Espace Fluence Z.E. Kadjar Kangoo Kangoo Z.E. Koleos Laguna Master Mégane Trafic	32,082 2,655 40 1 0 66,608 4,161 53 68 63,658 6,896 51,605	36,198 3,058 65 236 74,837 4,328 56 73,671 6,655 68,314
Captur Clio Divers Espace Fluence Z.E. Kadjar Kangoo Kangoo Z.E. Koleos Laguna Master Mégane	32,082 2,655 40 1 0 66,608 4,161 53 68 63,658 6,896	36,198 3,058 65 236 74,837 4,328 56 73,671 6,655 68,314
Captur Clio Divers Espace Fluence Z.E. Kadjar Kangoo Kangoo Z.E. Koleos Laguna Master Mégane Trafic Twingo ZOE	32,082 2,655 40 1 0 66,608 4,161 53 68 63,658 6,896 51,605 1,201 228	36,196 3,056 66 74,831 4,325 36 73,677 6,655 68,314
Captur Clio Divers Espace Fluence Z.E. Kadjar Kangoo Kangoo Z.E. Koleos Laguna Master Mégane Trafic Twingo ZOE TOTAL RENAULT	32,082 2,655 40 1 0 66,608 4,161 53 68 63,658 6,896 51,605 1,201	36,196 3,056 65 74,837 4,325 5 5 73,677 6,655 68,314
Captur Clio Divers Espace Fluence Z.E. Kadjar Kangoo Kangoo Z.E. Koleos Laguna Master Mégane Trafic Twingo ZOE TOTAL RENAULT	32,082 2,655 40 1 0 66,608 4,161 53 68 63,658 6,896 51,605 1,201 228	36,196 3,056 65 74,837 4,325 5 5 73,677 6,655 68,314
Captur Clio Divers Espace Fluence Z.E. Kadjar Kangoo Kangoo Z.E. Koleos Laguna Master Mégane Trafic Twingo ZOE TOTAL RENAULT	32,082 2,655 40 1 0 66,608 4,161 53 68 63,658 6,896 51,605 1,201 228 230,309	36,196 3,056 68 236 74,837 4,325 36 73,671 6,655 68,314 306 275 269,278
Captur Clio Divers Espace Fluence Z.E. Kadjar Kangoo Kangoo Z.E. Koleos Laguna Master Mégane Trafic Twingo ZOE TOTAL RENAULT DACIA	32,082 2,655 40 1 0 66,608 4,161 53 68 63,658 6,896 51,605 1,201 228 230,309	36,196 3,056 61 236 74,837 4,325 36 73,677 6,653 68,314 300 275 269,276
Captur Clio Divers Espace Fluence Z.E. Kadjar Kangoo Kangoo Z.E. Koleos Laguna Master Mégane Traic Twingo ZOE TOTAL RENAULT DACIA Divers	32,082 2,655 40 1 0 66,608 4,161 53 68 63,658 6,896 51,605 1,201 228 230,309	36,196 3,056 66 236 74,837 4,325 38 57 73,671 6,655 68,314 306 2275 269,276
Captur Clio Divers Espace Fluence Z.E. Kadjar Kangoo Kangoo Z.E. Koleos Laguna Master Mégane Trafic Twingo ZOE TOTAL RENAULT JACIA Divers Dokker	32,082 2,655 40 1 0 66,608 4,161 53 68 63,658 6,896 51,605 1,201 228 230,309	36,196 3,056 66 236 74,837 4,325 36 73,671 6,655 68,311 306 275 269,278
Captur Clio Divers Espace Fluence Z.E. Kangoo Kangoo Z.E. Koleos Laguna Master Mégane Trafic Twingo ZOE TOTAL RENAULT JACIA Divers Dokker Duster Lodgy	32,082 2,655 40 1 0 66,608 4,161 53 68 63,658 6,896 51,605 1,201 228 230,309	36,196 3,056 68 22,36 74,83 4,325 73,67 6,655 68,314 300 275 269,276 22,400 44
Captur Clio Divers Espace Fluence Z.E. Kadjar Kangoo Kangoo Z.E. Koleos Laguna Master Mégane Trafic Twingo ZOE TOTAL RENAULT DACIA Divers Dokker Duster Lodgy Loggn	32,082 2,655 40 1 0 66,608 4,161 53 68 63,658 6,896 51,605 1,201 228 230,309 16 21,375 2,413 38	36,196 3,056 66 236 74,837 4,325 55 73,671 6,655 68,314 306 27,75 269,276 40 2,244 40 2,244
Captur Clio Divers Espace Fluence Z.E. Kadjar Kangoo Kangoo Z.E. Koleos Laguna Master Mégane Trafic Twingo ZOE TOTAL RENAULT JACIA Divers Dokker Duster Lodgy	32,082 2,655 40 1 0 66,608 4,161 53 68 63,658 6,896 51,605 1,201 228 230,309	36,198 3,058 65 236 74,837 4,325 38 50 73,671 6,653 68,314 306 275 269,278 7 7 22,407 22,447 40 2661 460
Captur Clio Clio Divers Espace Fluence Z.E. Kadjar Kangoo Kangoo Z.E. Koleos Laguna Master Mégane Trafic Twingo ZOE TOTAL RENAULT DACIA Divers Dokker Duster Lodgy Logan Sandero	32,082 2,655 40 1 0 66,608 4,161 53 68 63,658 6,896 51,605 1,201 228 230,309 16 21,375 2,413 38 145	36,198 3,058 65 236 74,837 4,325 38 50 73,671 6,653 68,314 306 275 269,278 7 22,407 2,244 40 261 460 25,419
Captur Clio Clio Divers Espace Fluence Z.E. Kadjar Kangoo Kangoo Z.E. Koleos Laguna Master Mégane Trafic Twingo ZOE TOTAL RENAULT DACIA Divers Dokker Duster Logan Sandero TOTAL DACIA	32,082 2,655 40 1 0 66,608 4,161 53 68 63,658 6,896 51,605 1,201 228 230,309 16 21,375 2,413 38 145 384	1,252 36,198 3,058 65 236 74,837 4,325 38 5 0,73,671 6,653 68,314 306 275 269,278 7 22,407 2,244 40 25,419 294,697

# SALES, AFRICA, MIDDLE EAST, INDIA REGION

### TOTAL INDUSTRY VOLUMES, AFRICA, MIDDLE EAST, INDIA REGION

By volume, Cars + LCVs

Main markets	2014	2015
India	2,931,177	3,117,550
Iran	1,162,349	1,078,000
Saudi Arabia	847,192	824,691
South Africa + Namibia	617,767	591,669
North Africa	517,088	432,944
Egypt	281,794	265,969
Dubai	271,393	265,522
Israel	239,669	256,899
Pakistan	143,062	221,076
Oman	212,506	170,044
TIV AFRICA, MIDDLE EAST, INDIA	8,175,075	8,041,307

### **RENAULT SALES AND MARKET SHARE**

By volume and as a % of TIV, Cars + LCVs

	20	2014		2015	
Main Renault markets	Sales	Market share	Sales	Market share	
India	44,849	1.5%	53,848	1.7%	
Iran	33,000	2.8%	51,500	4.8%	
Algeria	52,059	15.2%	49,494	19.5%	
South Africa + Namibia	18,788	3.0%	20,021	3.4%	
Egypt	11,507	4.1%	20,001	7.5%	
Saudi Arabia	13,391	1.6%	15,329	1.9%	
Morocco	11,440	9.4%	12,977	9.8%	
Israel	10,105	4.2%	11,692	4.6%	
DOM	10,148	17.1%	11,568	18.1%	
TOTAL RENALILT	226 781	2 8%	270 674	3 /1%	

### **DACIA SALES AND MARKET SHARE**

By sales volume and % TIV Cars + LCVs

	2014		20	15
Main Dacia markets	Sales	Market share	Sales	Market share
Algeria	39,741	11.6%	40,688	16.0%
Morocco	33,734	27.6%	37,392	28.3%
DOM	4,428	7.5%	4,865	7.6%
Tunisia	1,701	3.2%	2,522	5.3%
Israel	0		2,510	1.0%
TOTAL DACIA	80,546	1.0%	81,181	1.1%

### **GROUPE RENAULT SALES BY BRAND AND MODEL**

By volume, Cars + LCVs

Cars	2014	2015
RENAULT Captur	5,336	11,710
Clio	34,966	33,291
Divers	101	5
Dokker	1	š
Duster	58,700	42,516
Espace	0	22
Fluence	19,730	13,349
Fluence Z.E.	0	203
Kadjar	7.010	612
Kangoo	7,613	9,448
Koleos Kwid	2,200	1,095 17,933
Laguna	85	17,933
Latitude	1,605	718
Lodgy	545	8,391
Logan	52,737	92,878
Master	2	9
Mégane	6,281	5,377
Pulse	2,797	1,883
Sandero	10,593	13,876
Scala	1,744	973
Talisman	0	233
Trafic	586 885	802
Twingo ZOE	36	80
TOTAL RENAULT	206,543	255,423
DACIA	200,010	200, 120
Dokker	7,259	9.235
Duster	14,670	9,235 17,506
Lodgy	744	4,524
Logan	38,021	35,415
Sandero	17,360 <b>78,054</b>	19,956
TOTAL DACIA	78,054	86,636
RENAULT SAMSUNG MOTORS	0	
QM5	0	1
SM3 SM5	597 0	0
SM7	3	i
TOTAL RSM	60 <b>0</b>	3
TOTAL GROUP, CARS	285,197	342,062
Light commercial vehicles	2014	2015
RENAULT		
Captur	42	64
Clio	464	567
Divers	77 387	92 1,835
Dokker	9,609	6,633
Kangoo Kangoo Z.E.	5,009	10
Logan	25	782
Master	6,718	4,197
Mégane	11	7
Trafic	2,799	1,055
Twingo	100	9
TOTAL RENAULT	20,238	15,251
DACIA		_
Divers	31	0.450
Dokker	2,378	2,456
Duster	49	65 14
Logan Sandero	30 4	10
TOTAL DACIA	2,492	2,545
TOTAL GROUP, LCVs	22,730	17,796
TOTAL GROUP, CARS + LCVs	307,927	359,858

# **SALES, EURASIA REGION**

### **TOTAL INDUSTRY VOLUMES, EURASIA REGION**

By volume, Cars + LCVs

Main markets	2014	2015
Russia	2,491,394	1,603,253
Turkey	767,681	968,017
CIS	229,078	146,531
Romania	94,827	112,533
Uzbekistan	57,635	57,635
Ukraine	99,313	50,932
Bulgaria	25,394	29,114
TIV Eurasia	3,788,909	2,988,806

### **RENAULT SALES AND MARKET SHARE**

By sales volume and % TIV Cars + LCVs

	201	14	20	15
Main Renault markets	Sales	Market share	Sales	Market share
Russia	194,531	7.8%	120,411	7.5%
Turkey	98,743	12.9%	117,363	12.1%
Kazakhstan	8,174	5.0%	8,235	8.3%
Biélorussia	4,501	14.1%	8,071	25.7%
Romania	6,741	7.1%	7,263	6.5%
Ukraine	5,798	5.8%	5,176	10.2%
Bulgaria	2,039	8.0%	3,172	10.9%
TOTAL RENAULT	321,331	8.5%	270,251	9.0%

### **DACIA SALES AND MARKET SHARE**

By sales volume and % TIV Cars + LCVs

	20	2014		2015	
Main Dacia markets	Sales	Market share	Sales	Market share	
Turkey	34,469	4.5%	44,812	4.6%	
Romania	29,625	31.2%	36,946	32.8%	
Bulgaria	3,085	12.1%	3,679	12.6%	
Moldavia	1,092	19.7%	528	15.1%	
TOTAL DACIA	68,271	1.8%	85.965	2.9%	

### **GROUPE RENAULT SALES BY BRAND AND MODEL**

By volume, Cars + LCVs

Cars	2014	2015
RENAULT		
Captur	5,769	6,553
Clio	31,156	34,581
Divers	2	8
Dokker	60	15
Duster	82,612	51,042
Espace	. 1	5
Fluence	42,473	36,340
Fluence Z.E.	1	2
Kadjar	0	4,467
Kangoo	1,824	530
Koleos	2,289	877
Laguna	48	37
Latitude	1,052	312
Lodgy	395	246
Logan	86,136	71,577
Master	1	0
Mégane	11,764	7,192
Sandero	41,352	35,952
Talisman	0	4
Trafic	2	0
Twingo	.7	0
ZOE	21	49
TOTAL RENAULT DACIA	306,965	249,789
Dokker	2.294	2,679
Duster	18,434	22,630
Lodgy	5,659	6,263
Logan	18,705	25,030
Sandero	13,286	17,917
TOTAL DACIA	58,378	74,519
RENAULT SAMSUNG MOTORS	,	,
QM5	15	0
SM3	75	0
SM5	12	0
SM7	0	0
TOTAL RSM	102	0
TOTAL GROUP, CARS	365,445	324,308
Light commercial vehicles	2014	2015
RENAULT		
Dokker	986	1,388
Kangoo	3,684	7,576
Kangoo Z.E.	2	
Master	8,103	8,865
Trafic	1,591	2,633
TOTAL RENAULT DACIA	14,366	20,462
Dokker	9.491	10,721
Duster	338	628
Logan	64	97
TOTAL DACIA	9,893	11,446
TOTAL GROUP, LCVs	24,259	31,908
TOTAL GROUP, CARS + LCVs	389,704	356,216

# **SALES, ASIA-PACIFIC REGION**

### **TOTAL INDUSTRY VOLUMES, ASIA-PACIFIC REGION**

By volume, Cars + LCVs

Main markets	2014	2015
China	22,394,707	23,608,800
Japan	5,462,473	4,943,192
South Korea	1,629,763	1,800,984
Australia	1,089,909	1,131,434
Indonesia	1,075,129	950,429
Thailand	830,193	727,797
TIV ASIA PACIFIC	34.232.761	35.012.749

### **RENAULT SALES AND MARKET SHARE**

By sales volume and % TIV Cars + LCVs

	20	14	20	15
Main Renault markets	Sales	Market share	Sales	Market share
China	34,067	0.2%	15,849	0.1%
Australia	10,014	0.9%	11,525	1.0%
Japan	4,662	0.1%	5,080	0.1%
Singapore	1,191	3.4%	956	1.3%
TOTAL RENAULT	51,938	0.2%	35,552	0.1%

### **DACIA SALES AND MARKET SHARE**

By sales volume and % TIV Cars + LCVs

2014		14	2015	
Main Dacia markets	Sales	Market share	Sales	Market share
New Caledonia	679	6.8%	877	9.6%
Tahiti	392	8.6%	414	10.2%
TOTAL DACIA	1,071	0.0%	1,291	0.0%

### **RENAULT SAMSUNG MOTORS SALES AND MARKET SHARE**

By sales volume and % TIV Cars(1)

	2014		20	15
Main RSM markets	Sales	Market share	Sales	Market share
South Korea	80,003	5.7%	80,017	5.1%
TOTAL RSM	80,188	0.3%	80,025	0.3%

### **GROUPE RENAULT SALES BY BRAND AND MODEL**

By volume, Cars + LCVs

Cars	2014	2015
RENAULT		
Captur	990	6,875
Clio	5,034	5,026
Divers	30	23
Duster	205	100
Fluence	2,851	1,223
Fluence Z.E.	3	0
Kadjar	0	22
Kangoo	1,509	1,749
Koleos	32,365	12,418
Latitude	1,937	850
Master	4	12
Mégane	2,704	2,771
Talisman 2012	275	5
Trafic	60	1
Trafic 3	0	40
Twingo	134	93
ZOE	13	68
TOTAL RENAULT	48,114	31,276
DACIA		
Duster	669	746
Lodgy	58	47
Logan	55	161
Sandero	289	337
TOTAL DACIA	1,071	1,291
RENAULT SAMSUNG MOTORS		
Divers	0	1
QM3	18,191	24,559
QM5	9,038	6,804
SM3	20,747	15,259
SM3 Z.E.	249	1,043
SM5	27,269	23,874
SM7	4,694	8,485
TOTAL RSM	80,188	80,025
TOTAL GROUP, CARS	129,373	112,592
Light commercial vehicles	2014	2015
RENAULT		
Divers	0	0
Kangoo	867	1,417
Kangoo Z.E.	20	
Koleos	23	27
Master	1,192	1,631
Trafic	1,706	1,158
Twingo	16	19
TOTĂL RENAULT	3,824	4,276
TOTAL GROUP, LCVs	3,824	4,276
TOTAL GROUP, CARS + LCVs	133,197	116,868

# **SALES, AMERICAS REGION**

### **TOTAL INDUSTRY VOLUMES, AMERICAS REGION**

By volume, Cars + LCVs

Main markets	2014	2015
Brazil	3,325,949	2,478,704
Mexico	1,133,773	1,350,227
Argentina	658,602	626,486
Chile	337,596	269,300
Colombia	303,129	264,631
Peru	169,107	156,500
TIVAMERICAS	6,495,298	5,664,419

### **RENAULT SALES AND MARKET SHARE**

By sales volume and % TIV Cars + LCVs

	2014		2015	
Main Renault markets	Sales	Market share	Sales	Market share
Brazil	237,187	7.1%	181,504	7.3%
Argentina	84,944	12.9%	79,383	12.7%
Colombia	50,362	16.6%	49,331	18.6%
Mexico	24,889	2.2%	24,320	1.8%
Importers	18,299	2.0%	20,613	2.5%
TOTAL RENAULT	415,681	6.4%	355,151	6.3%

### **GROUPE RENAULT SALES BY BRAND AND MODEL**

By volume, Cars + LCVs

Cars	2014	2015
RENAULT		
Captur	82	709
Clio	54,341	43,803
Divers	26	8
Dokker	3	Ō
Duster	92,552	75,242
Espace	0	1
Fluence	19.162	17.045
Fluence Z.E.	0	1
Kangoo	3.762	3.017
Koleos	3,960	3,469
Laguna	6	2
Latitude	187	10
Logan	70,654	58,519
Master	606	589
Mégane	1,426	960
Safrane	147	125
Sandero	129,566	113,009
Thalia	198	7
Twingo	136	2
Twizy	0	215
70F	22	6
TOTAL RENAULT	376,836	316,739
RENAULT SAMSUNG MOTORS	570,000	010,700
SM3	1,228	0
SM7	1,220	U
TOTAL RSM	1,233	0
	•	_
TOTAL GROUP, CARS	378,069	316,739
Light commercial vehicles	2014	2015
RENAULT		
Dokker	17	776
Kangoo	22,549	23,080
Kangoo Z.E.	45	64
Logan	1	0
Master	14,981	10,684
Oroch	0	3,484
Trafic	1.252	324
TOTAL RENAULT	38,845	38,412
TOTAL GROUP, LCVs	38,845	38,412
TOTAL GROUP. CARS + LCVs	416.914	355.151



# PRODUCTS and business

The strategy of Groupe Renault is based on bold choices that promote sustainable mobility for everybody. The ability to improve people's lives is written into the company's genes. The group's men and women share the same passion: to drive cars forward.

# **RENAULT**

# Passenger cars

Europe



Kadjar



# **Sport cars**



Clio Estate GT 120 EDC



Clio R.S. 200 also exists in an R.S. version 220 Trophy



New Mégane GT 205



Mégane R.S. 275 also exists in an R.S. version 265

# **RENAULT**

# Passenger cars internationally

Main vehicles sold







Trafic exists in a range of versions

# **Light commercial vehicles**



Master



Z0E

# **DACIA**







# **2015 POWERTRAIN RANGE**

As a full-line carmaker, Renault offers a range of diverse powertrains adapted to the needs of its customers around the world, through broadly affordable technologies compliant with applicable standards.

# **Engines**

Diesel engines	Petrol e	engines	Electric motors
	Normally aspirated	Turbo	
<b>K9K</b> 1.5 dCi 70/75/85/90/ 95/105/110	<b>B4A</b> 0.8 SCe 55	<b>H4Bt</b> 0.9 TCe 90	<b>3CG</b> Z.E. 7/13 kW
<b>R9M Single Turbo</b> Energy 1.6 dCi 130	<b>H4Da</b> 1.0 SCe 70	<b>H5Ft</b> 1.2 TCe 115/120/130	<b>5A gen1</b> Z.E. 44 kW
<b>R9M Twin Turbo</b> Energy 1.6 dCi 160	<b>D4D</b> 1.0 16v 75 Flex Fuel	<b>M5Mt</b> 1.6 TCe 150/190/200	<b>5A gen3</b> R240 65 kW
<b>M9R</b> 2.0 dCi 130/150/165/175	<b>D4F</b> 1.2 16v 75	<b>M5Mt RS</b> 1.6 R.S. 200/220	
<b>M9T Single Turbo</b> 2.3 dCi 110/125/150	<b>H4Mk / H4Mk GPL</b> 1.6 16v 110/115	<b>F4Rt RS</b> 2.0 R.S. 265/275	
<b>M9T Twin Turbo</b> Energy 2.3 dCi 135/145/165/170	<b>K7M / K7J</b> 1.6 MPi 85/90/ 100/1.4 MPi 75		
	<b>K4M</b> 1.6 16v 95/105/110		
	<b>F4R</b> 2.016v140/145/ R.S.140		
	<b>M4R</b> 2.0 16v 140		
	<b>M5R</b> 2.0 16v 150		

# **Gearboxes**

Manual gearboxes	Automated manual gearboxes	Automatic gearboxes
<b>SG1</b>	<b>SA1</b>	<b>DPO</b>
MT5 - 76 Nm	AMT5 - 76 Nm	AT4 - 250 Nm
<b>JB - JH3 - JE3</b>	<b>JS3</b>	<b>AJ</b>
MT5 - 160 Nm	AMT5 - 160 Nm	AT6 - 450 Nm
<b>JR5</b> MT5 - 220 Nm		<b>DC4</b> EDC - 240 Nm
<b>TL</b>	<b>TS4</b>	<b>DW6</b>
MT6 - 260 Nm	AMT6 - 260 Nm	EDC 6 - 450 Nm
<b>ND</b> MT6 - 300/360 Nm		<b>DW5</b> EDC 7 - 300 Nm
<b>PK - PF</b>	<b>PA0</b>	<b>DK - FK</b>
MT6 - 360/400 Nm	AMT6 - 360 Nm	X-Tronic CVT 150/250 Nm

### MOTORSPORT

### **Automotive**

Renault is a long-standing player in motorsport with a unique track record for a full-line carmaker. Motorsport is a way for Renault to step up the development of leading-edge technologies, particularly in terms of fuel consumption, electrification and hybridization.

### RENAULT ANNOUNCES ITS RETURN TO FORMULA 1 IN 2016

> At the end of the 2015 season, Renault discontinued its collaborative efforts with the Red Bull and Toro Rosso teams and announced its return to Formula 1 in 2016 as a team



Renault and Formula 1:

- 40 years of
- uninterrupted presence. 600 Grand Prix
- 168 wins.
- 11 Drivers' titles
- 12 Constructors' titles
- · major innovations such as the introduction of the turbo engine in 1977.
- > Formula 1 is a showcase of the technological expertise that Renault develops for its products to the benefit of its customers.
- > It also serves to boost brand awareness and image around the world. With 450 million TV viewers a year, Formula 1 is one of the most media covered sports in the world.

### FORMULA E: RENAULT LEADS THE WAY IN ALL-ELECTRIC MOTORSPORT

- > A pioneer in making electric vehicles broadly accessible and a long-standing player in motorsport. Renault is participating in the Formula E Championship, in which single-seater all-electric cars race through city streets around the world.
- > In the 2014-2015 season, Renault contributed directly to the emergence of the discipline through a two-fold commitment that was both technical (as the architect of all the single-seaters in competition) and sport-related (as the partner of the Renault e.dams team founded by Jean-Paul Driot and Alain Prost).
- > Notching up 4 victories and 5 pole positions in 11 races, the Renault e.dams team won the first Team title in the history of Formula E.
- > For the 2015-2016 season, Renault is strengthening its motorsport commitment in the Renault e.dams team by developing its own powertrain. These cutting-edge technologies, developed by the Renault Sport team, could also benefit directly or indirectly the group's future production electric cars.



Renault e dams Formula F

### RENAULT SPORT KEEPS THE MOTORSPORT FLAME BURNING

Renault is rounding out its sports vehicle range (production and competition) and opening up new paths to sports thrills.

- > Renault Sandero R.S. 2.0
  - The first Renault Sport car manufactured outside Europe and designed for Latin America
  - The design and performance of a "true sports car": 150 hp, 6-speed manual gearbox, Sport chassis and brakes, deactivating ESP, etc.
- > Clio RS. 220 EDC Trophy
  - Numbered special series with attractive power/price ratio
- > New Mégane GT et GT Line
  - Mégane GT: 205 hp, 4Control and Multi-Sense, in a world first in the segment
  - . Mégane GT Line: design pack and special sports interior
- > Formula Renault 3.5 and Formula Renault 2.0
  - Top-level motorsport incubators
- > Renault Sport R.S. 01
  - · High-performance race car with concept car design
  - First season of Renault Sport Trophy Championship, a stepping stone to professional GT and endurance championships
- > Renault Clio Cup (track) and Clio R3T (rally)
  - Clio standard-bearer in motorsport competition

### ALPINE AFFIRMS ITS GLOBAL AMBITIONS THROUGH MOTORSPORT

It is through motorsport competition that Alpine is preparing its return to the market in 2017:

### In 2015:

- > Alpine entered the World Endurance Championship in the LMP2 category and claimed a podium finish at Fuji in Japan and a victory at Shanghai in China.
- > Alpine celebrates its 60th anniversary and unveils:
  - Alpine Vision Gran Turismo: a concept car designed for motorsport simulation on game consoles.
  - Alpine Célébration: a show car evoking emblematic Alpines and the brand's racing DNA, revealed at the Le Mans 24 Hours.

### In 2016:

- > Alpine reveals the Alpine Célébration previewing its future production sports coupé.
- > Commitment to WEC and in Le Mans, with the new A460.

# RESEARCH and Development

Innovation is central to Renault's strategy and the main dynamic force of the "Drive the change" plan. In 2015, the latest achievements of its engineers were on display in leading models such as Kadiar, Talisman and New Mégane. all of which feature an array of innovations. Renault and Nissan's engineers will now be working more closely together, significantly heightening R&D performance to sharpen the group's competitive edge.

> With €1.99 billion invested in 2015 and almost 16,000 employees, Renault R&D is committed to addressing the challenges faced by the automotive industry and to keeping pace with major social trends. The group filed nearly 500 patents in 2015.

### INTERNATIONAL ORGANIZATION

> Renault engineering benefits from international expertise, thanks notably to the group's decentralized units in South Korea, India, Russia, Romania and Brazil, Their main role is to develop and adapt products to new customers' needs and expectations, to regulatory requirements, and to economic conditions in each country.

### SYNERGIES IN THE ALLIANCE

> In 2014, the Renault-Nissan Alliance began convergence projects in four key areas of the organization: engineering, manufacturing and logistics, purchasing, and human resources. The projects concern strategic topics such as self-driving cars, powertrains and connected services

In engineering, the two companies have decided to intensify synergies through a joint strategy in research and development focusing on cutting-edge technologies, common modules, and powertrains. Simulations and test resources have also been pooled. The objective is to boost productivity by sharing best practices and key skills and by standardizing parts and processes.

- > The organizational principles of **new Alliance engineering** is based on the following:
  - each manufacturer will have activities of its own to preserve the identity of its products:
  - the two manufacturers will work together in activities that can be pooled.
- > In 2015, the engineering convergence drive took a new step forward by enabling Renault and Nissan teams to work together in all areas with a common management.

### **FOUR DEVELOPMENT PRIORITIES**

In the coming years, cars will need to make an even bigger contribution to "well-being in mobility" in the broadest sense. Four major trends are going to shape the cars of the future:

### > Safety

Renault played a role in the widespread dissemination of systems such as ABS, ESP, passenger protection with airbags and speed limiters. The next step will be self-driving cars. The aim is to fit cars with technologies already operational in the aviation sector, notably those used for drones, referred to as advanced driver assist systems (ADAS).

### > Travelling well-being

Those same technologies will improve travelling comfort through the development of delegated driving, freeing up useful time and leisure time thanks to heightened connectivity. Renault's NEXT TWO prototype, revealed in 2014, offers delegated driving functions in some situations and traffic conditions, including traffic iams.

### > Reduced environmental impact

Groupe Renault is innovating to foster sustainable mobility for all. It is focusing in particular on reducing the emissions of its internal-combustion vehicles, developing its all-electric offer and enhancing the eco-design of its vehicles, namely by including recycled materials in production and for end-of-life recovery.

### > Broadly accessible mobility

Renault designs products that can make vehicles broadly accessible in emerging countries. In 2015 it launched **Kwid, an entry-level car for India** aimed at bringing motorists a modern, robust and reliable vehicle for under €5,000.



Aerial view of the Renault Technocentre engineering center in Guyancourt



Testing the NEXT TWO prototype, based on Renault ZOE, in a driving situation

### THE CAR OF THE FUTURE AS SEEN BY RENAULT: SELF-DRIVING. CONNECTED AND ALL-ELECTRIC

- > As part of the Alliance with Nissan, Groupe Renault will be launching vehicles equipped with technologies offering varying levels of autonomous driving between now and 2020. The technologies in question will be rolled out on mass-produced cars at affordable prices.
  - With over 90 % of accidents being caused by human beings, these partial or total delegation systems are aimed at reducing the number of accidents.
  - From 2020 onwards, driving time will be gradually transformed into leisure time through enhanced connectivity, thereby improving motorists' quality of life.
- > Groupe Renault will also fit its cars with connected services to make driving safer and more pleasant and enable motorists to take advantage of more free time.
  - · Renault is working on making technologies with user-friendly and customizable interfaces more accessible to more people.
  - Combined with the development of self-driving vehicles, these technologies and services will, starting in 2020, allow motorists to devote more time to other activities during travel. including video conferences, email correspondence, e-commerce and entertainment.
  - By the end of 2016, drivers will be able to use a smartphone app to interact remotely. with their car and check information on tire pressure, fuel levels, battery charge, servicing intervals etc.
- > The development of these technologies comes hand in hand with Renault's efforts to market vehicles with the lowest emissions and fuel consumption, such as the all-electric vehicle of which Renault is the pioneer and leader in Europe. The car of the future for Renault is embodied by the NEXT TWO prototype developed based on Renault ZOE.

# **LIGHT COMMERCIAL**

### **Vehicles**

The light commercial vehicle (LCV) is strategic for Renault as it accounts for roughly one-quarter of its vehicle sales worldwide. To respond to that demand, and to adapt to different customer uses, Renault has set up a business unit, the Light Commercial Vehicles Division (DVU).

### UNDISPUTED FUROPEAN I FADER

- Renault has been the uncontested leader in the light commercial vehicle market in Europe since 1998, with a market share at end-2014 of 15%.
- > In France, Trafic, Master and Kangoo each lead their respective segments.
- > Trafic is the leader in Belgium and Spain.
- > Renault is the first brand to market an all-electric LCV offer: Kangoo Z.E., the leader in Europe, and Twizy Cargo, the LCV version of Twizy.
- > Now 100% of the Renault light commercial vehicle range sold in Europe is produced in France.

### REAFFIRMED INTERNATIONAL AMBITIONS

- > In 2015, nearly 30% of Renault LCVs were sold outside Europe, with record market share.
- > Master is the leader in Algeria, Morocco and Brazil.
- > Kangoo is the leader in Belgium and Spain.
- > Dokker is the leader in Morocco and Romania.
- > An LCV expert., Renault has formed partnerships with several carmakers: Nissan, Renault Trucks. GM. Daimler and, recently. Fiat.

### **NFWS IN 2015**

### After renewing its entire LCV range, Renault moves into a new segment; pick-ups.

- > Launch of Renault Duster Oroch in Latin America
- In Brazil, the new model has sold in 3,500 units in two months and has twice been voted Best Pick-Up of the Year.
- > Revealing of the Alaskan Concept truck in September 2015

Previewing a one-tonne pick-up set for launch in 2016 with international ambitions.

### Renault launches its Renault Pro+ expert brand.

Dedicated to LCV buyers and users, the Renault Pro+ expert brand will renew the customer experience before, during and after the sale. It is based on:

- > special products, a bespoke offer (more than 640 versions) and à la carte conversions.
- > partnerships with 400 coachbuilders worldwide,
- > the Renault Pro+ expert sales network with 650 dealerships worldwide.

# ELECTRIC Vehicles

With all-electric vehicles, Renault has opted for a disruptive innovation to meet environmental challenges. Renault's affordable and attractive electric vehicle range is available today, to the benefit of all and the pleasure of everyone.



### RENAULT: A PIONEER AND LEADER IN ELECTRIC VEHICLES IN EUROPE

### The first European carmaker to believe in the electric vehicle

- > Consistent with its 2009 commitment, Renault launched four affordable electric vehicles between 2011 and 2012.
- > All-electric vehicles are the standard-bearers of Renault's environmental strategy. The group has been committed to sustainable mobility for all for over 20 years.
- > Renault is the only carmaker with a complete range of electric vehicles that respond to multiple uses.

### Recognized electric-car expertise

- > That expertise is mainly based in France. The group's electric vehicles are designed at the Renault Technocentre in Guyancourt. Kangoo Z.E. is manufactured at Renault's Maubeuge plant. ZOE is produced at Renault's plant in Flins and its R240 motor at the Cléon plant.
- > Over 60 patents were filed in the design of ZOE.
- > 100% Renault, the new R240 motor on Z0E gave rise to the filing of 95 patents. Renault will develop a derived version to power the future all-electric Smart models by the Daimler group.
- > The group is a **technical partner to the Formula E Championship** aimed at promoting all-electric motorsport. Renault won the 2014-2015 Constructors' title.

### The leader in electric vehicle sales in Europe in 2015

- > Renault led the market with a 23.6% share, totalling over 23,000 sales in Europe in 2015 (excluding Twizy).
- > Renault ZOE is the top-selling electric passenger car in Europe, with over 18,700 registrations in 2015.
- > Renault Kangoo Z.E. is the top-selling electric light commercial vehicle in Europe, with over 4,300 registrations in 2015.
- > RSM SM3 Z.E. has been the best-selling electric vehicle in South Korea since its launch in late 2013

# RENAULT ELECTRIC VEHICLES: TOMORROW'S MOBILITY, AVAILABLE TODAY

### A solution to environmental challenges

- Emitting no CO<sub>2</sub> in use<sup>(1)</sup>, electric vehicles contribute to the fight against global warming.
   Its CO<sub>2</sub> performance is favorable on average in Europe, even when including
  - the production of the electricity required for charging. The figure is around 58 g/km of  $CO_2$  for ZOE, compared with 100 g/km for an equivalent internal-combustion model.
  - That performance is further enhanced with the development of renewable energies in electricity production.
- > Emitting no exhaust pollutants, such as particles or nitrogen oxide, electric vehicles have a key role to play in improving air quality, especially in cities.

### **New motoring thrills**

- > The Twizy quadricycle and its LCV version, Twizy Cargo, are a playful new take on urban mobility.
- > The SM3 Z.E.saloon sold in South Korea under the Renault Samsung Motors (RSM) brand is elegant and prestigious.
- > Kangoo Z.E. compact vans have the same load capacities as Kangoo.
- > The compact hatchback ZOE is Renault's mass-market electric vehicle.

Drivers of Renault electric vehicles report satisfaction rates of nearly 100%.

### Simplified day-to-day mobility

- > Day to day, the users of Renault electric vehicles charge their car directly where they park (home, work, street) in 95% of cases.
- > Electric vehicle drivers benefit from a number of advantages, especially in the city.
  - $\bullet$  Easy and inexpensive parking and charging at the 5,000 Autolib' spaces in the Paris region.
  - Free street parking in numerous cities in France, Norway, Denmark, Spain and other countries.
  - Exemption from congestion charges, including in London and Milan.
  - · Possibility of using reserved lanes, as in Oslo.



# Latest news:

- > With its R240 motor launched in 2015, ZOE boasts a real-life range of between 115 and 170 km.
- > ZOE "Swiss Edition", presented at the 2016 Geneva Motor Show, previews the high-end version of ZOE.

(1) No CO<sub>2</sub> emissions or regulated atmospheric pollutant emissions when driving, consistent with the NEDC approval cycle, excluding wear parts.

# **PURCHASING**

The Purchasing function is responsible for buying the parts, services and equipment required for Groupe Renault business around the world. It supplies plants with the support of a panel of competitive suppliers in terms of quality. costs and lead times. It supports the international growth of Groupe Renault by coordinating local sourcing.

### AMOUNT OF RENAULT PURCHASES

Scope: worldwide - € billion

	2014	2015
Automotive components	19	22.3
Industrial goods, tertiary purchasing and services, logistics	4.7	5.2
After-sales	1	1
TOTAL	24.7	28.6

### NUMBER OF RENAULT SUPPLIERS

Renault s.a.s., including subsidiaries. Suppliers with revenue of at least €6,000 during the year.

	2014	2015
Automotive components	2,493	2,784
Industrial goods, tertiary purchasing and services, logistics	12,152	10,143
After-sales	549	432

### RENAULT-NISSAN PURCHASING ORGANIZATION

The Renault-Nissan Purchasing Organization (RNPO) has determined the purchasing strategy and selected the suppliers for all the Alliance's purchases since April 1, 2009.

In early 2015, Renault SA, Nissan Motor Co, Ltd. and AVTOVAZ merged their purchasing operations in Russia. The newly created entity is called the AVTOVAZ-RENAULT-NISSAN Purchasing Organization (ARNPO). Now the largest purchaser in the Russian automotive industry, ARNPO will strengthen AVTOVAZ's integration in this sector.

# **SUPPLY CHAIN**

The Supply Chain's activities extend from parts suppliers to the transport of vehicles to customers, and from the project phase to production and delivery.

### **ORGANIZATION**

- > 6,890 employees at head office, the plants, Operational Logistics departments and logistics platforms make up the Groupe Renault Supply Chain.
- > 9 Operational Logistics departments ensure the coordination and performance of the Supply Chain function, each one with a specific geographical region.

### LOGISTICS PLATFORMS

> 11 AlLN logistics platforms (Alliance International Logistic Network - Bursa, Busan, Cordoba, Curitiba, Grand Couronne, Pitesti, Pune, Tangiers, Valladolid):pick-up, consolidation and shipping of parts to manufacturing sites.

AlLN platform activities (Volumes in m3 at December 31, 2015):

AILN Platforms	TOTAL	IPO export activity	KD export activity	Local distribution activity	Import activity
Bursa (Turkey)	447,795	266,205		144,362	37,228
Busan (South Korea)	146,338	136,720		9,618	
Cordoba (Argentina)	58,875	58,875			
Curitiba (Brazil)	148,264	148,264			
Grand-Couronne (France)	416,061	382,813	267		32,981
Moscow (Russia)	1,250	1,250			
Pitesti (Romania)	2,109,654	2,000,290			109,364
Pune/Chennai (India)	105,403				
Tangiers (Morocco)	67,867	67,867			
Valladolid (Spain)	230,114	167,675			62,439
TOTAL	3,731,621	3,229,959	267	153,980	242,012

> 4 SFKI logistics platforms (SOFRASTOCK International – Saint-André-de-l'Eure, Valladolid, Cordoba, Curitiba):management and distribution of small automotive parts as well as maintenance and tooling parts to manufacturing sites.

Since 2014 the Supply Chain Division has grouped the Renault and Nissan teams as part of a joint Alliance structure. It maximizes synergies through:

- the sharing of best practices.
- · shared calls for bids,
- the cross-cutting use of the two companies' logistics infrastructures.



Renault sells its Renault, Dacia, and Samsung Motors brand vehicles around the world through nearly 12,000 points of sale.

### STRUCTURE

The primary network is made up of Renault Retail Group (RRG) establishments, belonging to Renault, and dealerships. The secondary network, bound contractually to an RRG establishment or a dealership, strengthens geographical proximity with customers.

- > Among the nearly 12,000 points of sale that market the Renault brand:
  - 6.689 also sell vehicles of the Dacia brand.
  - · 283 are dedicated exclusively to Dacia,
  - 648 sell the Renault Samsung Motors brand in South Korea.

Number of Renault sites at end-2015:

REGION	Primary network	Secondary network	Total
Europe (o/w France)	2,652 <i>(675)</i>	6,321 <i>(3,615)</i>	8,973 (4,290)
Africa, Middle East, India	1,007	150	1,157
Eurasia	436	74	510
Asia Pacific	304	25	329
Americas	832	163	995
TOTAL	5,231	6,733	11,964

### SATISFYING CUSTOMERS

- > Service quality as a guiding line:
  - Renault's objective is to rank among the top-three full-line carmakers on service quality in sales and after-sales in its main markets by 2016.
  - Assessment: with over one million customers in 32 countries every year.
- > The C@RE 2.0 programme (Customer Approved Renault Experience) as a resource:
  - Objective: to create a personalised and seamless relationship with the customer.
  - Renault has opened 2,000 Renault Stores, exemplary dealerships in terms of customer welcome.
  - Renault has also redesigned all its customer paths:
  - for each customer, whether private or company, of a new or pre-owned vehicle:
  - for each contact point between the brand and the customer, whether *via* the web, at dealerships or through the Customer Relations Department.

### RENAULT RETAIL GROUP (RRG)

- Renault Retail Group (RRG), Europe's number-two automotive distribution group, is a wholly-owned subsidiary of Groupe Renault. RRG sells new vehicles from the Renault and Dacia brands in 13 countries and distributes the Nissan brand in Switzerland, Austria and the UK.
- > The RRG deals with all aspects of automotive marketing from sales to after-sales service.
  - 3 brands: Renault, Nissan and Dacia,
  - 194 sites
  - 10 936 employees
  - 13 countries: Austria, Belgium, Czech Republic, France, Germany, Ireland, Italy, Luxembourg, Poland, Portugal, Spain, Switzerland and the United Kingdom.

# **RCI BANQUE**

RCI Banque S.A. is a wholly-owned subsidiary of Renault S.A.S. It provides financing for the sales of Groupe Renault brands (Renault, Renault Samsung Motors, Dacia) throughout the world and for the Nissan group brands (Nissan, Datsun, Infiniti), primarily in Europe, Russia and South America. RCI Banque is present in 36 countries.

### RCI Banque:

- > offers consumers a large range of financing, leasing solutions and resources for new and pre-owned Renault-Nissan Alliance vehicles;
- > offers businesses efficient solutions tailored to their need to recenter on their activities;
- > finances the inventories of new vehicles, pre-owned vehicles and replacement parts in the Alliance networks.

### NEW FINANCING AND OUTSTANDING LOANS

> "New and pre-owned vehicles" business (€ million).

	2014	2015
Penetration rate (NV)	35.20%	37.10%
New vehicle financing	12,600	15,600
Number of vehicle contracts	1,245	1,390
Average outstanding performing loans	25,415	28,248

<sup>&</sup>gt; "Service" activity: the group is stepping up the development of this activity, selling 2.850.000 contracts in 2015.

# PENETRATION RATE AND AVERAGE OUTSTANDING PERFORMING LOANS BY REGION

RCI Banque penetration of the sales of new Renault, Dacia, Renault Samsung Motors, Nissan, Datsun and Infiniti vehicles. (% and € million).

	Penetration rate		Average outstanding performing loans	
	2014	2015	2014	2015
France	38.00%	42.40%	8,523	8,782
Europe (o/w France)	36.40%	40.20%	21,243	24,374
AMI (except India)	29.60%	32.80%	275	291
Americas	38.90%	39.00%	2,864	2,396
Eurasia	26.90%	24.20%	85	80
Asia Pacific	48.10%	53.30%	948	1,106

### **DEPOSITS**

- > RCI Banque has rolled out its "savings bank" deposits business in four markets:
  - · France,
- Austria
- Germany
- UK (since June 2015)
- > At December 31, 2015, RCI Banque had collected over €10.2bn in deposits, equivalent to over 30% of its outstanding performing loans at the end of December.

# **AFTER-SALES**

Renault makes after-sales service a powerful loyalty builder by assisting customers throughout the entire life of their vehicle.

### **SFRVICES**

- > Service contracts include insurance, assistance, maintenance, warranty extensions and connected services.
  - On average worldwide, 1 new vehicle = 1 service contract sold
  - 2.727.900 service contracts were sold in 2015.
- > Fixed prices: Renault was one of the first carmakers to offer a full range of fixed prices on a broad range of maintenance and repair services.

Customers can thereby manage their budgets without any unpleasant surprises.

> An extended range of services: Renault Rent (vehicle rental), Renault Assistance (breakdown or accident assistance), Renault Minute (fast maintenance and repair), Pro+ (maintenance and repair of company vehicles), etc.

### REPLACEMENT PARTS

- > Original replacement parts meet the same Renault production specifications and standards as the parts used in manufacturing the vehicles. Renault thus guarantees the original levels of quality and safety for the full life of the product.
  - Renault also engineers the original parts to optimize vehicle maintenance and repair.
     Repair shops and customers alike thus benefit from easy parts replacement and vehicle repair.
- > Under the Motrio brand, Renault proposes a range of parts for 18 vehicle brands, and for "old" Renault and Dacia cars, with over 8,000 references, 46 product families covering 450 models, available in nearly 50 countries. Motrio was launched in 1998.
- Standard exchange parts: Renault has a complete range of 19 families of mechanical components that have been remanufactured to the highest standards. This provides customers with an economical and ecological repair solution, and with the same warranty as on a new part.

### **ACCESSORIES**

> 23,000 accessory references available: hitches, transport racks, multimedia, interior and exterior personalization, items for vehicle protection, safety, comfort, and personal protection.

### Replacement parts and accessories are available everywhere in the world:

- > 1 million replacement parts are delivered every day to the sales network.
- > in 160 countries from 29 distribution centers worldwide
- > In France and Europe, 95% of orders are delivered within 24 hours.
- > 213,000 references are supplied.

## **RENAULT TECH**

Renault Tech is the Business Unit that designs, manufactures, and sells converted vehicles and related services to respond to the needs of businesses and private vehicle owners, always meeting the quality standards of Groupe Renault.

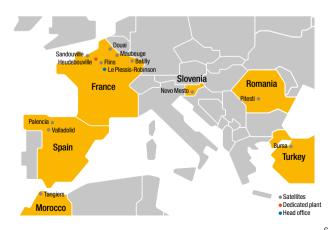
Renault Tech oversees the development and manufacture of new passager cars and light commercial vehicles at the request of the Program Departments of Groupe Renault. The engineers at Renault Tech also offer a range of supplementary adaptations including customized conversions for company fleets and vehicles for the transport of persons with reduced mobility.

### The main types of conversion are:

- > for PCs: limited series such as Clio Costume Nationale, options including body decals for Captur, video equipment in Scénic and versions such as Clio IV Auto-Ecole.
- > for LCVs: options such as wood-finished interiors for Master, New Trafic and Kangoo, and dumper. flatbed and extended cab versions:
- > the range of vehicles adapted for the transport of people with reduced mobility: Master, Trafic, Kangoo and Dokker;
- > fleet conversions for key account customers including La Poste and EDF and conversions for tradespeople.

Production is carried out at 11 satellite facilities at Renault and Dacia plants in Europe, Africa, Middle East, India and Eurasia, and at the Heudebouville plant in France dedicated to the transport of people with reduced mobility.

Activity grew considerably in 2015 with 211,234 conversions produced at no extra delivery cost for the customer and a maximum additional delivery time of 48 hours.





# RENAULT-NISSAN Alliance

In 2015, the Renault-Nissan Alliance sold 8.5 million vehicles in almost 200 countries around the world through its eight brands: RENAULT, DACIA, RENAULT SAMSUNG MOTORS, NISSAN, INFINITI, DATSUN, VENUCIA and LADA. This record figure corresponds to more than one vehicle in every ten sold worldwide. The Renault-Nissan Alliance is the world's fourth-biggest vehicle manufacturer.

## OVERVIEW

The Renault-Nissan Alliance is a strategic partnership that was established in 1999 between Renault, with its head office in Paris, and Nissan, with its head office in Yokohama, Japan.

he Renault-Nissan Alliance is currently the longest-running cross-border partnership between two major manufacturers in the automotive industry. The unique partnership is a flexible and pragmatic model that can be extended to new projects and new partners on a global scale.

- > The Alliance has enabled Renault and Nissan to outperform their traditional regional competitors, lifting the two partners into the club of the largest carmakers, Together, Renault and Nissan rank among the world's top four automobile manufacturers.
- > Based on the principle of cross shareholdings and common interest, the Alliance serves to optimize synergies without altering the brand identities of the two partners.
- > The Alliance protects Renault and Nissan against regional economic downturns and bolsters their growth in the world's most dynamic economies.
- > To achieve economies of scale, numerous carmakers are now trying to create structures for collaboration similar to the innovative partnership that Renault and Nissan formed 17 years ago.



Carlos Ghosn, CEO of Renault and Nissan

## **STRUCTURE**



- > Renault holds 43.4% of Nissan's share capital. Nissan holds 15% of Renault's share capital. The cross-shareholding model ensures that the two partners share the same interests and encourages them to adopt win-win strategies beneficial to both.
- > Founded on March 28, 2002, Renault-Nissan BV (RNBV) is responsible for the strategic management of the Alliance. It is a company under Dutch law, owned equally by Renault S.A. and Nissan Motor Co., Ltd.

### **HIGHLIGHTS IN 2015**

- > Daimler and the Renault-Nissan Alliance extend their cooperation agreement to the one-tonne pick-up segment.
- > The Renault-Nissan Alliance is an official partner of COP21, providing a fleet of 200 electric vehicles
- > Total worldwide sales of electric vehicles by the Alliance top the 300,000 mark.
- The Nissan Leaf is the best-selling electric vehicle in the world and the Renault ZOE is the best-selling electric vehicle in Europe.
- > Renault's management board unanimously approves a Renault-Nissan Alliance stability covenant.

## **SYNERGIES**

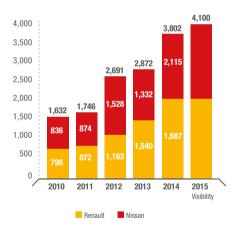
For the past 17 years. Renault and Nissan have been unlocking synergies within the Alliance for the benefit of both companies. These synergies give Renault and Nissan a sustainable competitive advantage in the global automotive industry. Synergies are derived from cost reductions, cost avoidance and increased revenue.

The pursuit of synergies and the sharing of best practices have gathered pace since the 2008 financial crisis, which highlighted the need to boost the operational performance of the Alliance while seizing every opportunity to generate economies of scale.

- > With the goal of achieving at least 4.3 billion in annualized synergies by 2016. the Renault-Nissan Alliance launched ambitious convergence plans in early 2014 in four key areas: engineering, manufacturing and logistics, purchasing, and human resources.
- > Four new jointly-managed functions were created in April 2014. The functions are headed by four new Alliance Executive Vice Presidents, tasked with strengthening the integration process in each key area and expected to generate an immediate positive effect.
- > To assist with the deployment and ongoing development of the new organizational structure, an Alliance Management Committee has been established, headed by Carlos Ghosn

#### SYNERGIES 2009-2015

€ million



- > The amount of synergies is reviewed by the Controllers of each company. Only new synergies are taken into account each year.
- > The Alliance expects to post 4.1 billion euros in synergies in 2015.

## **ALLIANCE ORGANIZATION CHART**

## **Converged Functions**



Carlos GHOSN Chairman and CEO of Renault and Nissan



Hiroto SAIKAWA Nissan Chief Competitive Officer



Thierry BOLLORÉ
Renault Chief
Competitive
Officer



Marie-Françoise DAMESIN Alliance Human Resources



Arun BAJAJ Alliance Talent Management



Arnaud DEBŒUF Office of the CEO Alliance



Tsuyoshi YAMAGUCHI Alliance Technology Development



Jérôme OLIVE Alliance Manufacturing, Engineering and Supply Chain



Yasuhiro YAMAUCHI Alliance Purchasing

Nissan scope

Renault/Nissan joint management scope

Renault scope

## **PARTNERSHIPS**

The Alliance has established strategic partnerships with vehicle manufacturers including Germany's Daimler and Russia's AVTOVAZ.

#### DAIMLER

Daimler AG, manufacturer of the Mercedes-Benz brand, is one of the world's foremost high-end carmakers. The agreement announced in April 2010 between the Renault-Nissan Alliance and Daimler AG established the basis for a strategic partnership based on three major projects, primarily in Europe. The partnership has since been extended to include 13 projects on three continents.

> As part of the agreement, the Renault-Nissan Alliance took a 3.1% stake in the capital of Daimler. Daimler took a 3.1% share in the capital of Renault and 3.1% in the capital of Nissan.

#### MAIN PROJECTS:

#### For Renault, Nissan and Daimler:

> Renault-Nissan and Daimler are working together to develop a new family of direct-injection turbo petrol engines, set for production launch in late 2017. The advanced-technology engines will boast better fuel consumption performance.

#### For Renault and Daimler:

- > Development of a new next-generation architecture shared between Daimler's Smart and Renault's Twingo (on sale since the second half-year of 2014). The four-seater versions of these two vehicles are manufactured at Renault's Novo Mesto plant in Slovenia.
- > Development of the Citan, a light commercial vehicle based on Renault technology and produced for the Mercedes-Benz brand at Renault's Maubeuge plant, since 2012.
- > Sale of low-consumption diesel and petrol engines.
  - A 1.5 litre diesel engine produced by Renault in Valladolid, Spain, adapted by Mercedes-Benz for the brand to have an entry-level engine for their A-Class, B-Class, CLA and GLA models.
  - Renault provides Daimler with a 1.6 litre, 4 cylinder diesel engine, adapted by Mercedes-Benz for the brand to have a high-performance entry-level engine for their C-Class model. A variant of this engine, combined with a Renault transmission, equips Mercedes-Benz's front-wheel drive Vito model.

#### For Nissan and Daimler:

- > Manufacture of Mercedes-Benz 4-cylinder petrol engines in Nissan's new Decherd plant (Tennessee) for Infiniti and Mercedes-Benz vehicles.
- > Provision of a Daimler 2.2 litre turbocharged diesel engine with a 7-speed automatic quarbox or 6-speed manual quarbox for Infiniti's Q50.
- Cross production of Mercedes-Benz Canter Nissan Atlas trucks in Japan.
- > Development of the Q30 and QX30 models, Infiniti's new compact premium vehicles based on Daimler architecture, production of which began in Novembre 2015 at Nissan's Sunderland plant in the United Kingdom.



New Twingo shares its platform with the new Smart

- > Licence granted to Nissan to manufacture Daimler's next-generation 9-speed automatic transmissions for Nissan and Infiniti vehicles from 2018.
- > Joint development of compact premium vehicles to be built together from 2017 in a joint-venture between Nissan and Daimler at the Aguascalientes plant in Mexico.
- > Development of a one-tonne pick-up, based on a Nissan platform, for Mercedes-Benz, produced in Nissan's Barcelona plant in Spain and in Renault's Cordoba plant in Argentina.

#### **AVTOVA7**

In 2008, Renault-Nissan signed a strategic partnership agreement with AVTOVAZ, the leading Russian automaker, with the aim of securing overall market share of 40% in 2016.

- In 2012, the Renault-Nissan Alliance acquired a majority share in the Rostec Auto BV Alliance, a joint venture set up with the Russian company Rostec, which owns 74.5% of AVTOVAZ
- > The Renault-Nissan Alliance and AVTOVAZ have four plants in Russia: Togliatti, Moscow, Saint Petersburg and Izhevsk.
- > The **BO** assembly line, based on the Alliance platform at the Togliatti plant, is the first large-scale industrial development in the partnership. Several models are currently produced on this line: LADA Largus and XRAY, Nissan Almera, Renault Logan and Sandero.
- Founded in January 2015, AVTOVAZ-RENAULT-NISSAN Purchasing Organization (ARNPO) is responsible for purchasing for the three partners in Russia. ARNPO is set to become the largest purchasing entity in Russia's automotive industry, consolidating the global integration of AVTOVAZ in this sector.

## **ALLIANCE SALES**

- > In 2015, the Renault-Nissan Alliance sold 8.5 million vehicles.
  - The world's fourth-largest car group posted steady sales despite a macroeconomic downturn in Russia and Brazil.
  - The Renault and Nissan brands achieved all-time records thanks to strong sales in the USA, China and Europe.
- > The Alliance has remained leader in the electric vehicle segment, with over 300,000 electric vehicles sold since they were first launched
  - One electric vehicle in two worldwide is sold by the Alliance.
  - In 2015, the Renault-Nissan Alliance sold 85,000 electric vehicles, up more than 2.5% on the previous year.

#### **TOP 10 ALLIANCE ALLIANCE MARKETS IN 2015**

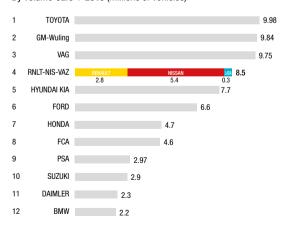
By sales volume and % TIV Cars + LCVs

	Sales	Market share
United States	1,484,918	8.5%
China	1,265,922	5.3%
Russia*	684,373	30.0%
Japan	594,126	11.7%
France	517,799	32.3%
Mexico	373,261	27.6%
Brazil	297,516	9.9%
UK	252,383	7.4%
Germany	242,744	9.8%
Italy	218.846	18.3%

<sup>\*</sup>Including AVTOVAZ

#### **SALES RANKINGS BY GROUP IN 2015**

By volume Cars + LCVs (millions of vehicles)



NOTES	



View the digital version of the Groupe Renault 2015 Atlas

## RENAULT CORPORATE COMMUNICATION DEPARTMENT

13/15 Quai le Gallo 92109 BOULOGNE-BILLANCOURT Cedex France Tel.:33 (0)1 76 84 04 04

#### Photo credits

Front cover: Renault Design - P.02: Chloe FENG XIAO HUI/ICONE - P.05: Renault Marketing 3D-Commerce / Adonis / Salt & Sugar communications inc. - P.07: Steffen JAHN / PRODIGIOUS Production - P.08: Anthony BERNIER - P.09: Stephane FOULON - P.10: Renault Communication - P.11: Roland MOURON - P.12: Olivier MARTIN-GAMBIER - P.13: Pedro BICLIDO - P.14: Olivier MARTIN-GAMBIER - P.18: Alliance Renault-Nissan Communication - P.22: Yannick BROSSARD - P.46: Yannick BROSSARD - P.48 et 49: Renault Marketing 3D-Commerce / Visualisation-RENAULT Design - P.50: Renault Marketing 3D-Commerce / Olivier BANET / Artificial Reality / Renault Samsung Motors - P.51 et 52: Renault Marketing 3D-Commerce - P.53: Renault Samsung Motors - P.56: Mike DODD - P.57: Bernard ASSET- P.59: IMAGE PASSION / P.60: Luc PERENOM - P.62: Renault Marketing 3D-Commerce - P.63: Eric Matheron / Publicis Event France - P.70: Olivier MARTIN-GAMBIER - P.73: Philippe STROPPA / Stéphane DE BOURGIES / Grégoire KORGANOW / Jean-Brice LEMAL / Nissan Communication - P.75 Jean-Brice LEMAL / Nissan Communication / Philippe STROPPA / Thomas D'ARAM / Luc PERENOM / Emmanuel DESORMEAUX / Olivier MARTIN-GAMBIER - P.77: Yannick BROSSARD - Cover: Renault Design.



(www.groupe.renault.com) (www.media.renault.com)