



## Santee Cooper


VC Summer Nuclear Project Review Committee
South Carolina Senate
October 11, 2017

### Mission



To be the state's leading resource for improving the quality of life for the people of South Carolina

> Jefferies Hydro, 1942



### **Board of Directors**



W. Leighton Lord III, Chairman - Columbia

William A. Finn, 1<sup>st</sup> Vice Chair – 1<sup>st</sup> Congressional District (Mount Pleasant)

Barry D. Wynn, 2<sup>nd</sup> Vice Chair – 4<sup>th</sup> Congressional District (Spartanburg)

**Kristofer Clark** – 3<sup>rd</sup> Congressional District (Easley)

**Merrell W. Floyd** – 7<sup>th</sup> Congressional District (Conway)

**J. Calhoun Land IV –** 6<sup>th</sup> Congressional District (Manning)

**Stephen H. Mudge –** At Large (Clemson)

**Peggy H. Pinnell –** Berkeley County (Moncks Corner)

**Dan J. Ray –** Georgetown County (Pawleys Island)

**David F. Singleton –** Horry County (Myrtle Beach)

**Jack F. Wolfe Jr. –** 2<sup>nd</sup> Congressional District (Chapin)

**Vacancy** – 5<sup>th</sup> Congressional District

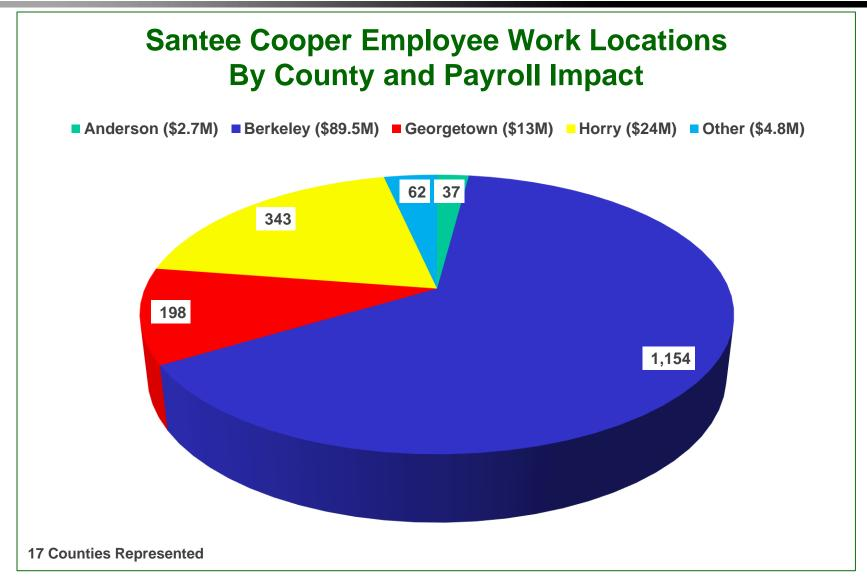
## **Executive Management**



	Name	<b>Utility Experience</b>
•	Lonnie Carter - President & CEO	35 years
•	<b>Marc Tye -</b> Executive Vice President, Competitive Markets and Generation	35 years
•	Jeff Armfield - Senior Vice President & CFO	34 years
•	Michael Baxley - Senior Vice President & General Counsel	3 years
•	Michael Crosby - Senior Vice President, Nuclear Energy	32 years
•	Arnold Singleton - Senior Vice President, Power Delivery	25 years
•	Pamela Williams - Senior Vice President, Corporate Services	16 years
•	<b>Dominick Maddalone -</b> Senior Vice President, Information Systems & CIO	1 year

### Employee Data

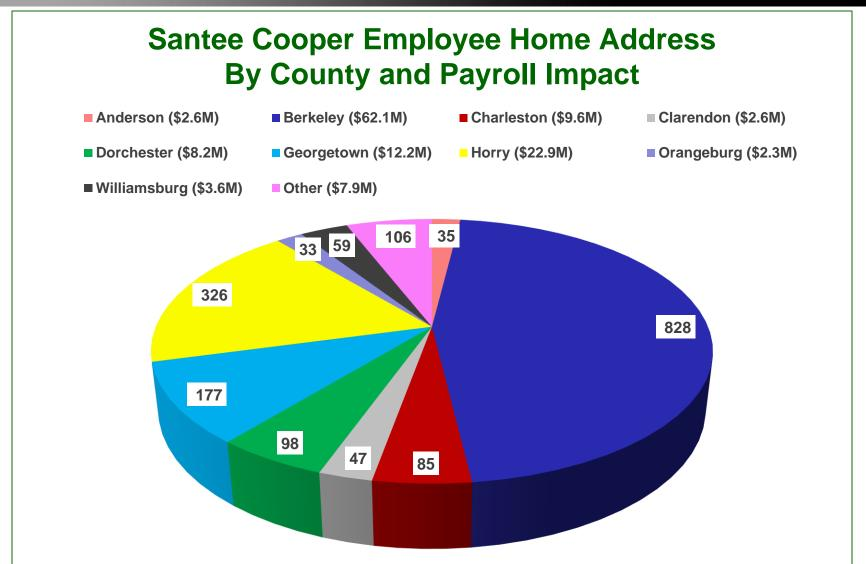




### Employee Data

**36 Counties Represented** 



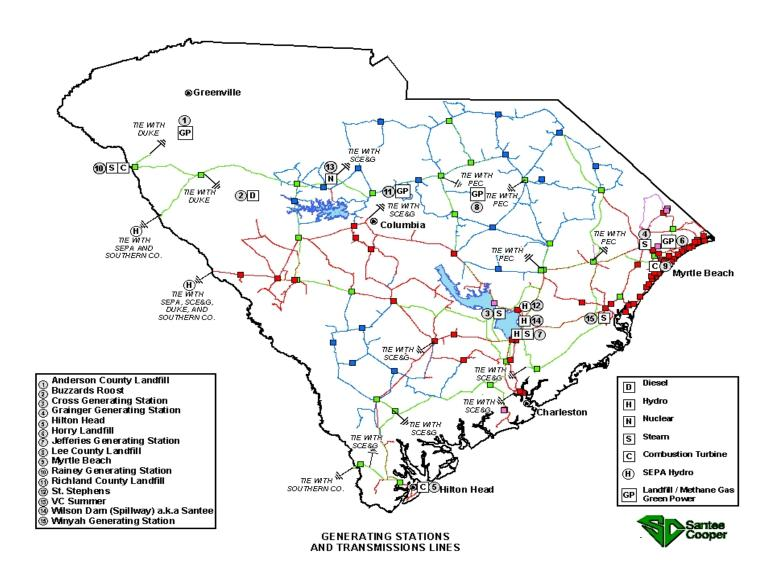




## **Operational Overview**

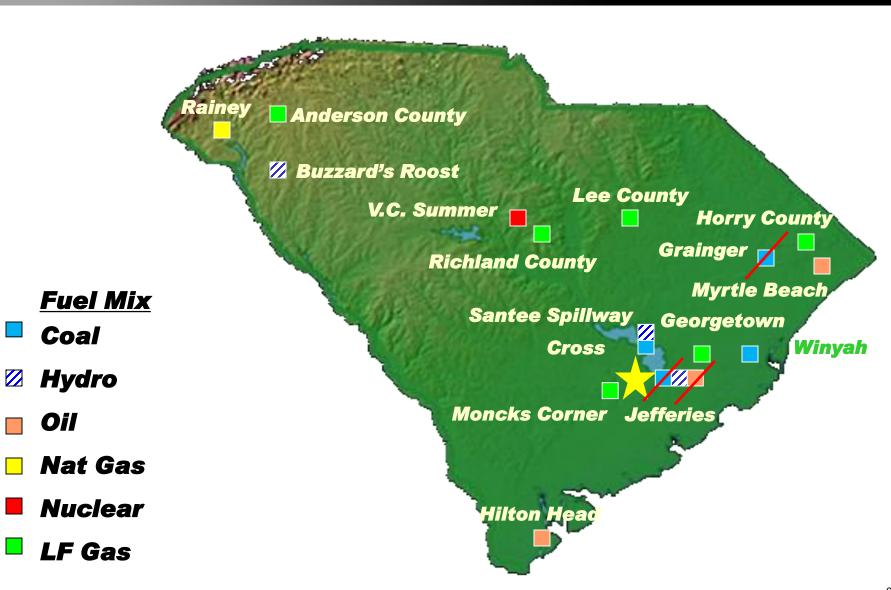
# Statewide Transmission System Vsantee cooper®





### Generating Stations



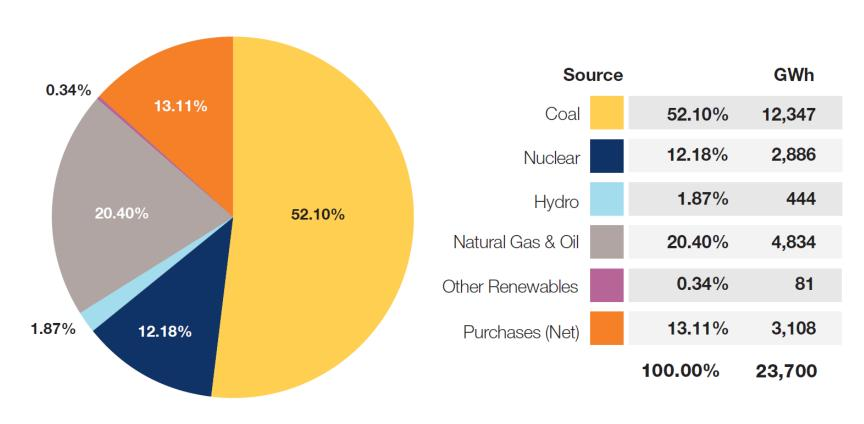


## Energy Sales by Fuel Type



2016 Annual Report

#### 2016 GENERATION BY FUEL MIX



### Renewables: 106 MWs

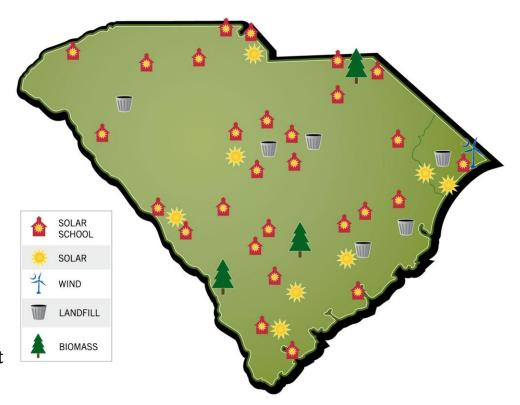


## Green Power – reached 1 million MWH milestone in August 2015

- Landfill generation
  - 6 stations
  - -28 MWs
- Solar and wind
  - Grand Strand Solar Station
  - Green Power Solar Schools
  - CCU, Technical College of Lowcountry, Center for Hydrogen Research, CAT's, TTC-Berkeley
  - NMB wind turbine

#### Other renewables

- Biomass 73.6 MWs
  - Domtar
  - Allendale, Dorchester
- Colleton Solar Farm
  - State's 1<sup>st</sup> Community Solar project



### **Customer Overview**



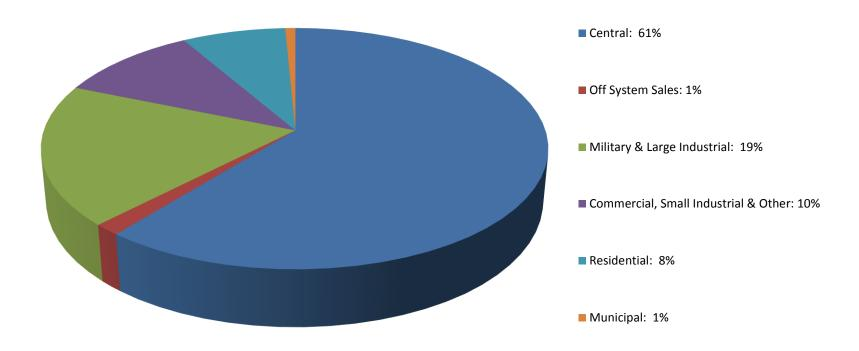
- Central Electric Power Cooperative, Inc.
  - ➤ 20 South Carolina Electric Cooperatives
- 3 Municipalities: Cities of Georgetown, Bamberg, and Seneca (with Blue Ridge Electric Cooperative)
- 3 Other Wholesale Customers: AMEA, PMPA\*, & the Town of Waynesville
  - \* PMPA Cities: Abbeville, Clinton, Easley, Gaffney, Greer, Laurens, Newberry, Rock Hill, Union, and Westminster.
- 179,845 Retail Customers Horry, Georgetown and Berkeley County
- 26 Large Industrial and Military Customers

All told, more than 2 million South Carolinians use Santee Cooper power.

### **Customer Overview**



### Sales of Electricity – Customer Classes

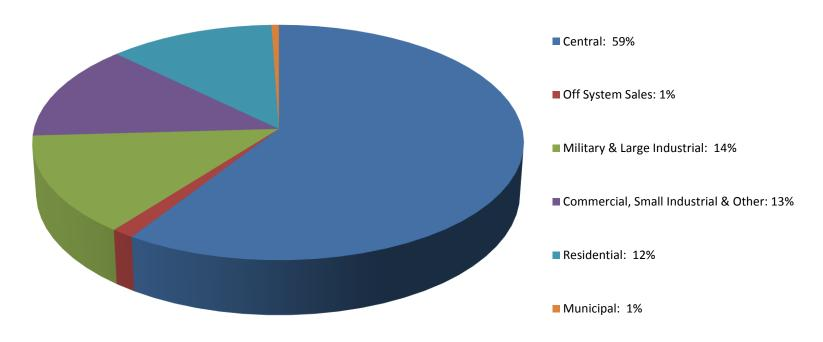


2016 Total Sales: 23,700 GWh

### **Customer Overview**



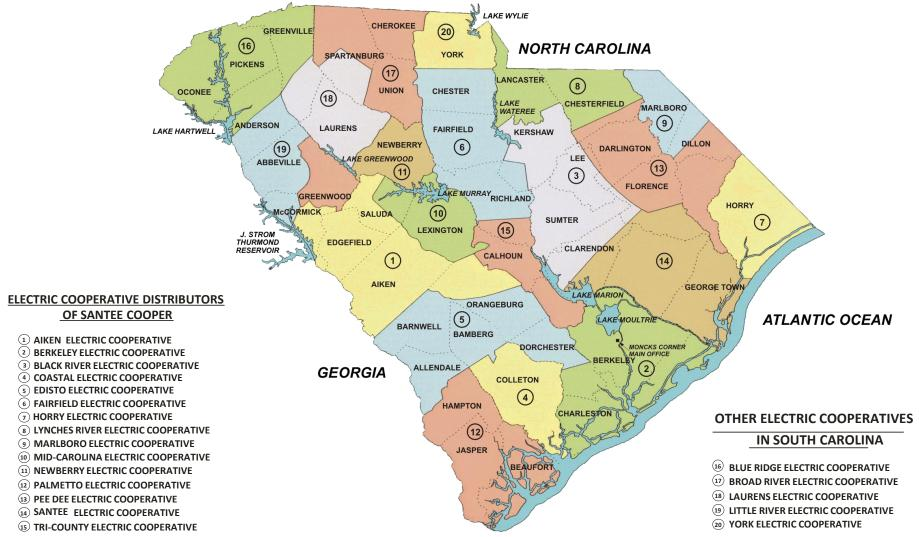
### Sales of Electricity – Customer Revenues



2016 Total Electric Revenue: \$1,721,108

### **Electric Cooperatives of SC**





## **Customers: Cooperatives**

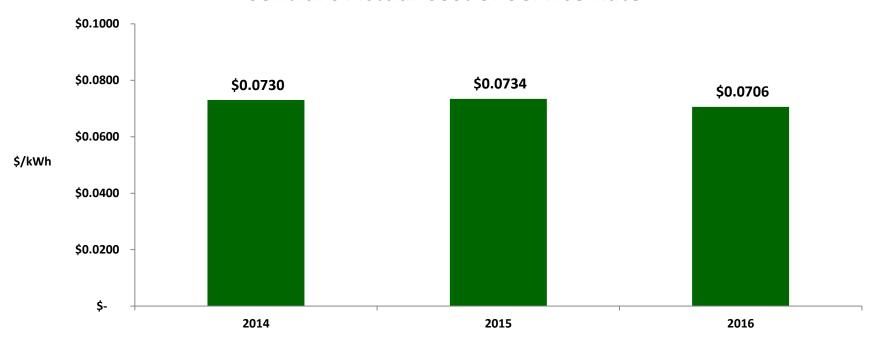


- Coordination Agreement Background
  - Entered into December 31, 1980
  - Amended in 1988 "1988 Amendment"
  - Amended in 2013
    - Central agreed to extend their rights to terminate the agreement until December 31, 2058.
- Full requirements agreement
- Cost of service based
- Joint planning and operating committees coordinate future resources and transmission planning
- Central has right to pass through Santee Cooper's industrial rate menu and energy efficiency retail programs

## **Customers: Cooperatives**

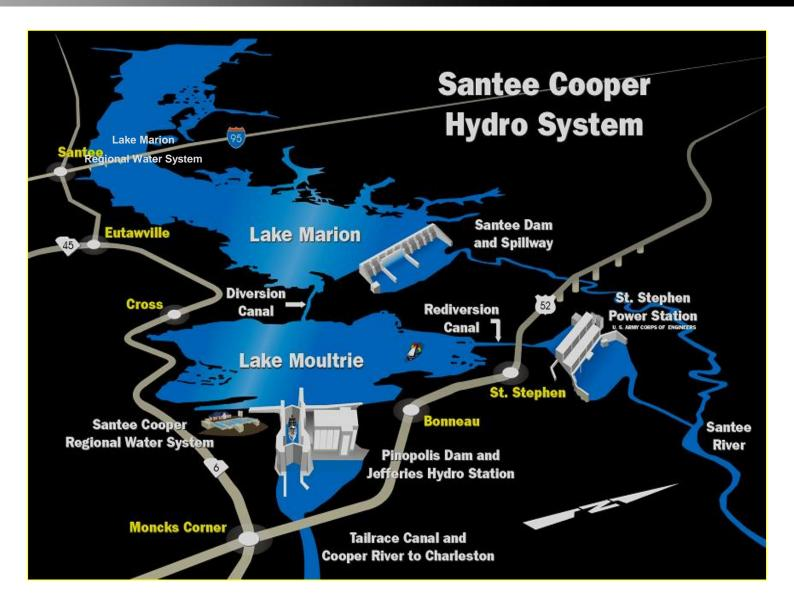


#### **Central's Actual Cost of Service Rate**



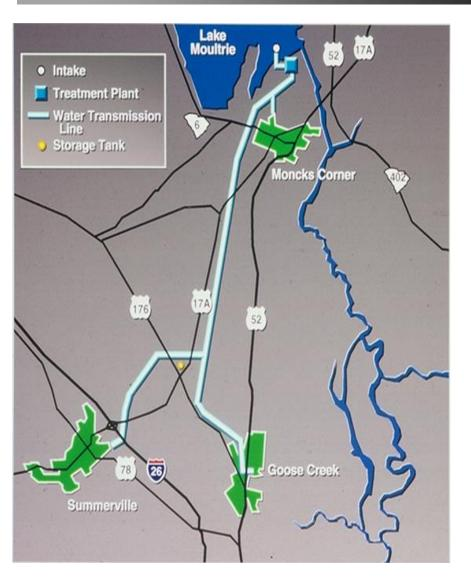
## Water Systems Overview





# Lake Moultrie Water System Santee cooper





#### Serves:

- Summerville CPW
- City of Goose Creek
- Moncks Corner Public Works
- Berkeley County Water & Sanitation Authority

#### Capacity:

Currently 28 Million Gallons per Day, expanding to 40 Million Gallons per Day by end of November 2017

#### Rates:

- O&M: \$0.57 / 1000 Gallons
- Total: \$1.08 / 1000 Gallons

### Lake Marion Water System





#### **Serves:**

- Town of Santee
- Orangeburg County
- Dorchester County
- Calhoun County
- Berkeley County

#### Capacity:

• 8 Million Gallons per Day

#### Rates:

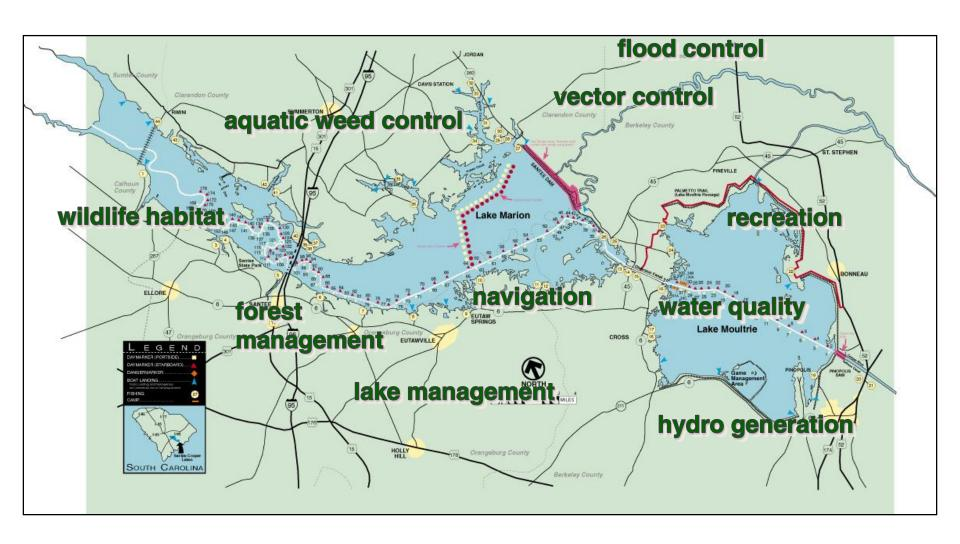
- O&M: \$2.20 / 1000 Gallons
- Total: \$3.34 / 1000 Gallons



## Property Management

### Santee Cooper Lakes





## Property Management



### **Property within the FERC Boundary**

- > 2,000 residential lot leases
- 53 commercial leases
- 21 public boat ramps and access facilities
- +/- 1,800 annual inspections per FERC requirement

### Capital Projects/Economic Development

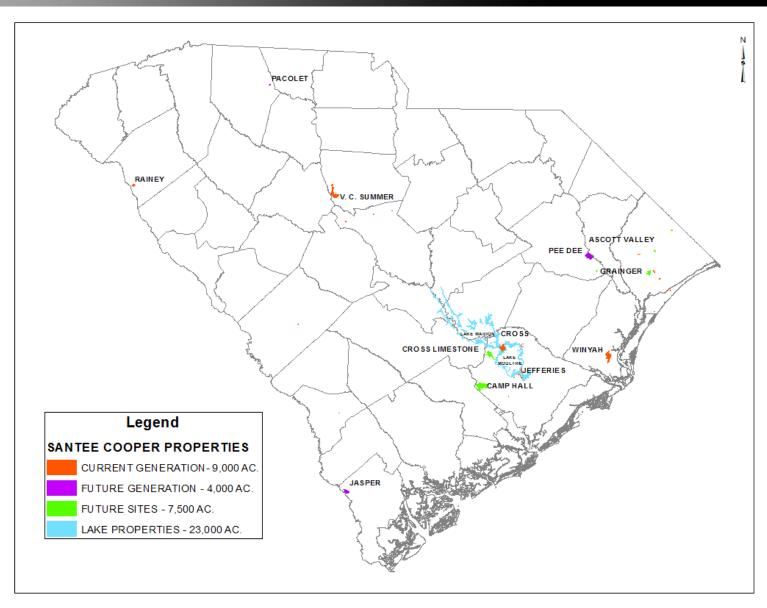
- Camp Hall
- Ascott Valley
- Grainger Site
- Jefferies Site

### Forestry and Undeveloped Land

- Manage +/- 36,500 acres in coordination with stakeholders
- Coordinate forest operations and harvest

### **Statewide Land Holdings**





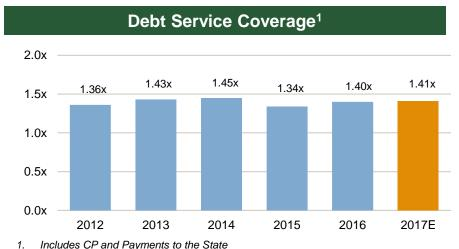


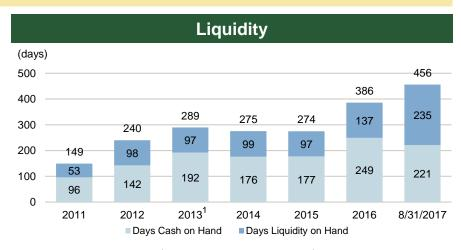
### **Financial Overview**

### **Financial Metrics**



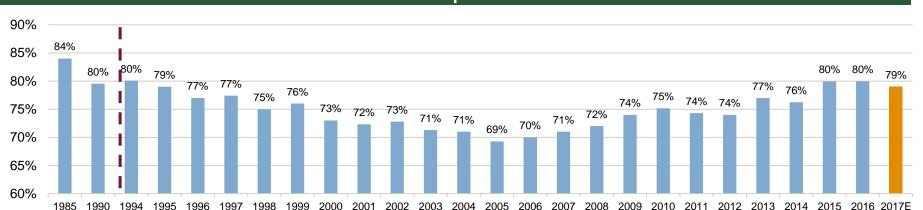
#### Santee Cooper is committed to maintaining strong financial metrics





CP Capacity adjusted \$75 million lower to account for \$75 million FRN issue

#### Debt to Capitalization



### **Balance Sheet**



AUGUST 31, 2017 (Thousands of Dollars)									
(Unaudited)  ASSETS LIABILITIES / CAPITAL CONTRIBUTIONS									
ASSETS		LIABILITIES / CAPITAL CONTRIBUT	IONS						
Capital assets excluding transmission	\$ 8,014,392	Revenue obligations	\$ 7,661,276						
Transmission capital assets	870,408	Commercial paper / direct purchase	461,261						
Current assets	2,047,962	Unamortized debt premiums, discounts, losses	280,576						
Other noncurrent assets	140,903	Other current liabilities	337,818						
Regulatory assets & deferred debits	990,175	Other noncurrent liabilities	1,181,821						
Total assets	\$12,063,840	Deferred credits	18,840						
		Total liabilities	\$ 9,941,592						
		Capital contributions	2,122,248						
		Total liabilities & capital contributions	\$12,063,840						

# Debt Outstanding as of 8/31/17 (\$000's)



	Taxable	T	ax Exempt	Total
Revenue Obligation Bonds			-	
Nuclear Generation	\$ 828,073	\$	3,026,595	\$ 3,854,668
Nuclear CAPI	120,229		285,518	405,747
Nuclear Transmission	49,140		161,352	210,492
All Other Projects	 241,680		2,948,689	3,190,369
Total Revenue Obligation Bonds	\$ 1,239,122	\$	6,422,154	\$ 7,661,276
Commercial Paper/Direct Purchase				
Nuclear CAPI	\$ 26,776	\$	-	\$ 26,776
All Other Projects	399,516		34,969	434,485
Commercial Paper/Direct Purchase	\$ 426,292	\$	34,969	\$ 461,261
Total Debt Outstanding	\$ 1,665,414	\$	6,457,123	\$ 8,122,537

#### **Rate Related Bond Covenants**



Santee Cooper has an overarching covenant to comply with the provisions, covenants and agreements contained in the Indenture & Revenue Bond Resolution so long as Obligations are outstanding

#### **RATE COVENANT**

- Establish, maintain and collect rates and other charges adequate to provide the Authority with revenues sufficient to make all payments required by law or contract, including:
  - i. Principal, premium, and interest on Original Bonds, Revenue Bonds, Obligations;
  - ii. Obligations to the Revenue Bond Fund; the Lease Fund; the Revenue Obligation Fund; and the Capital Improvement Fund
  - iii. Operation & Maintenance expenses
- Should the Authority fail to fix adequate rates and other charges the Bond Trustee, upon request of bondholders of 25% in principal amount of Revenue Bonds outstanding, may bring court action to compel fixing, establishing, and collecting adequate rates and other charges

#### STATE COVENANT WITH BONDHOLDERS

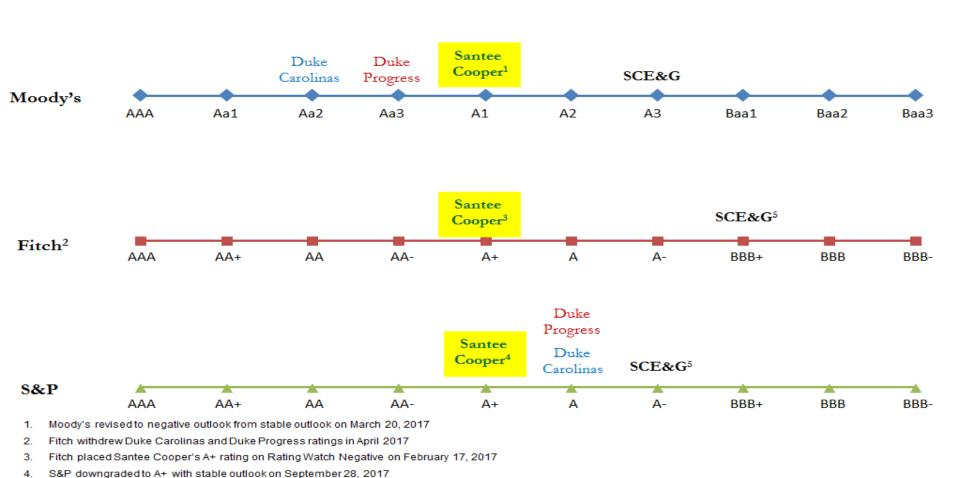
- State will not alter, limit or restrict the power of the Authority to, and the Authority shall, fix, establish
  maintain and collect rents, tolls, rates and charges at least sufficient to provide for, among other things,
  the payment of principal and interest on its notes, bonds, evidences of indebtedness or other obligations
  - South Carolina Code Ann. § 58-31-360

## Credit Ratings

SCE&G downgraded to BBB+ by Fitch and A- by S&P on September 29, 2017



#### Santee Cooper Compared to Other Utilities Senior Secured Debt Rating (10/10/17)



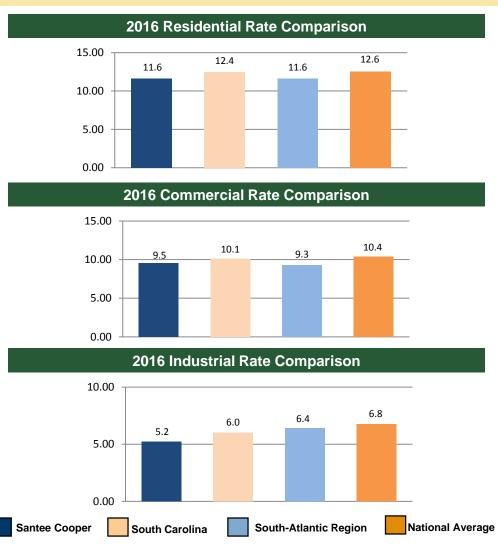
30

## Rate Competitiveness



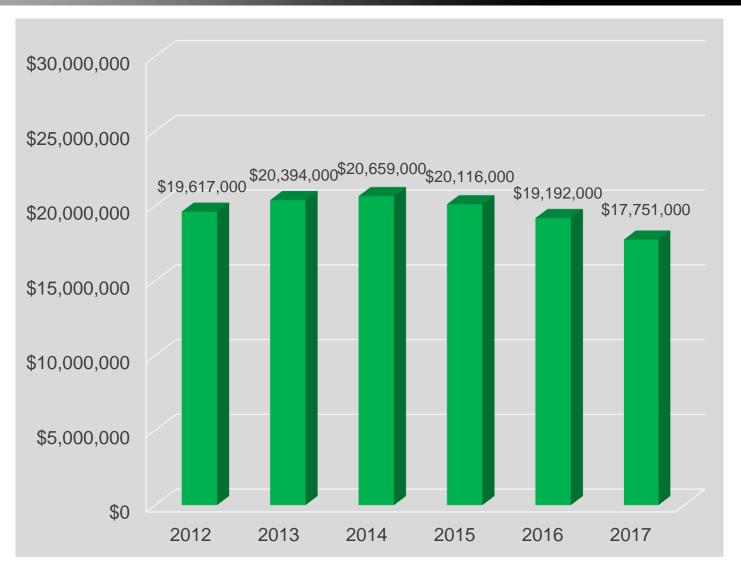
#### Santee Cooper's retail rates remain competitive

- Santee Cooper has maintained its competitiveness with regional utilities and continues to remain below the national average, even with all the change in the industry: economy, fuel market, and supply strategy
- Santee Cooper has dedicated programs to deliver efficiencies and cost reductions.
- Projected rates are expected to remain competitive.



## 1% Payment to the State








## **Operational Highlights**

## System Ratings



- Transmission Reliability: 99.9976%
- Transmission Lines:5,039 miles
- Distribution Reliability: 99.9965%
- Distribution Lines:2,806 miles



### **Economic Development Incentives**



- Economic Development Revolving Loan Program
  - ➤ \$71,192,071 in loans approved as of September 30, 2017
- Site Readiness Grants established in 2014
  - ➤ \$6 million/year for 5 years in electric cooperative service territory
    - > \$27,109,000 in grants committed as of September 30, 2017
    - ➤ \$25,316,127 in grants paid as of September 30, 2017
  - > \$2.5 million/year for 5 years in municipal customer territory
    - ➤ \$6,325,954 in grants committed as of September 30, 2017
    - ➤ \$4,725,954 in grants paid as of September 30, 2017
- Santee Cooper Economic Development Investment Funds
  - Closing Funds
  - ➤ \$16,375,500 in grants committed from this program since January 1, 2012
  - > \$5,094,504 in grants paid from this program since January 1, 2012

## Economic Development



- Incentive Rate
- Power Team
  - Nearly \$12 billion in capital investment
  - -69,000 jobs
  - Since 1988
- 177 Announcements since 2012
- Volvo, Sigmatex, Startek, Google, Wyman-Gordon, Samsung







Santee Cooper