



3 Insignia Proud Sponsor of Home Nations Football

VX\_INS\_22640

## WELCOME TO A LIFETIME OF FORWARD THINKING



VX BPS 18774

1957 – The PA Cresta introduced Americana styling to the UK.





1903 – Forward thinking has been in our nature

from the very start. The 6HP, our first ever car, had two forward gears. And no reverse.

1922 – The Silver Arrow OE 30-98 was capable of speeds of over 100mph, this model was built for shipping magnate Sir Leonard Ropner to race at Brooklands.

X BPS 18773

1937 – The Vauxhall '10' H-type, the first British car to have integral construction.



1971 – The formation of Dealer Team Vauxhall (DTV). The track car was the precursor to our enormous success in touring car racing.

VX BPS 18775

1984 – The MkII Astra introduced class-leading aerodynamic styling that still looks good today. The Formula Vauxhall Lotus ran a modified version of the Astra GTE's 2.0i 16v engine.





VX BPS 187

2012 – The 'RAK e'. A radical looking electric concept car for the future. Our forward thinking continues.


1999 – The Zafira introduced the revolutionary Flex7® seating system inventing the seven-seat compact MPV.



2012 – Ampera. The first ever Extended-Range Electric Vehicle (E-REV) that redefined electric vehicle innovation leading to it being voted European Car Of The Year 2012.







1989 – The Lotus Carlton was the world's fastest production four-door saloon.



1990 – The Calibra was the world's most aerodynamic production car.

> Scan this QR code with your smartphone for more information on the last 110 years of Vauxhall innovation. Don't forget to download a QR reader from your app store first.



The world was a very different place in 1903 when Vauxhall made its first car. We steered with tillers, not wheels. Six horsepower was considered pretty nippy. And King Edward's face was still on the stamps. But for us, one important thing hasn't changed: we started out with a philosophy of Forward Thinking and, over 110 years later, it still motivates everything we do. Who knows what innovations the next 110 years will bring?





VX BPS 18781



## **BEAUTIFUL TECHNOLOGY**

This brochure covers Insignia Design, Energy, Limited Edition, SRi, SRi VX-Line, SE, Tech Line, Elite and Country Tourer models only. Some of the models shown include options and accessories available at extra cost. And not all of the features described are available on every model. We may also offer alternative Insignia models such as Special Editions. So for all current model or equipment details visit the Vauxhall website: www.vauxhall.co.uk Familiar yet unmistakably unique, the Insignia range benefits from all new driverfocussed technology. Available in three distinct styles, there's an Insignia model to suit all drivers and budgets. And with innovative technologies featuring both inside and under the bonnet, each Insignia displays all the qualities and refinements you come to expect from Vauxhall. Then there's the Country Tourer: A front-wheel drive or 4X4 with increased ground clearance and altogether tougher appearance.



#### Contents

Connectivity	18
Safety	20
Engines and transmissions	26
Chassis technology	28
Infotainment	30

Comfort and convenience
Insignia range
Wheels and tyres
VXR styling
Accessories

Insignia VXR SuperSport	62
Colours	66
Trims	68
Specification	70





#### WHERE EXPECTATION MEETS REALITY

Insignia. With its dynamic design and innovative technology throughout, Insignia makes no promises. It delivers them. And in style too. Its sleek sculptured lines achieve a world best-in-class drag co-efficient of just Cd0.25\*. Our powerful tax-efficient engines – including a choice of diesel engines – deliver class-leading  $CO_2$  emissions from as low as 98g/km. Match all this with driver-focussed technology and it's easy to see why Insignia is exceptional to drive out on the road. And that's not all. Our Country Tourer models look at home whether you're tackling city streets or country tracks.

Inside Insignia is just as impressive. The responsive interface system transforms the way you and the car interact. The voice controlled infotainment systems make the interior a modern and interactive environment.

Blending power with premium styling both inside and out, gives the Insignia genuine road presence. Guaranteed.


\*ecoFLEX hatchback models.



#### EXCELLENCE. THE NEW STANDARD

Quality time begins every time you shut the door.

The Insignia's interior comfortably exceeds all expectations. The facia trims and seats are carefully tailored and textured in a rich variety of handpicked materials. When it comes to comfort, multi-adjustable ergonomic front seat options provide unparalleled levels of support, while electronic climate control lets you create the perfect climate. The driver-focussed environment is also enhanced by a sweeping instrument panel that flows seamlessly into the door panels, which features an intuitive digital information display.





#### TECHNOLOGY IN A FINER FORM

**Connecting you to the world, our sophisticated infotainment systems bring your digital life into your car.** Every Insignia model benefits from Bluetooth® technology (including voice activation), USB connectivity and digital radio. Also new and positioned within the driver's immediate line of vision, the optional digital instrument cluster gives drivers immediate access to all the information they require, simply by glancing at the display.

Upgrade to the optional Navi 900 IntelliLink with built-in satellite navigation and you can connect with your car in a whole new way. You can use IntelliLink to select your favourite music and make calls at the touch of the screen or swipe of the optional in-car touch-pad facility. You can also personalise the home screen – putting you fully in control of your driving and entertainment environment.









#### ENGINEERED TO MOVE MILES

**Supreme efficiency. Maximum performance.** Appealing to the heart as well as the head, the new Insignia engines provide a dynamic driving experience without sacrificing fuel economy and tax-efficiency thanks to its ecoFLEX and BlueInjection\* technology. The 120PS and 140PS 2.0CDTi ecoFLEX turbo diesel engines achieve a class-leading  $CO_2$  emissions of just 98g/km (hatchback) whilst the new powerful 170PS turbo diesel meets Euro 6 standards through the use of BlueInjection\*.

Optional FlexRide, the fully adaptable chassis control system, adapts to the driving situation and allows you to choose from three distinct driving modes. Sport, for a hands-on agile feel: Tour for a softer, more cosseted ride for longer journeys and Normal, which delivers a naturally well-balanced ride.

For business users, Insignia combines highly competitive Whole Life Costs – comprising excellent mpg figures, lower  $CO_2$  emissions, keen P11D values and low Benefit-in-Kind tax rates – with an impressive range of almost 1200 miles.

Company car drivers can experience Insignia for themselves via our 3 Day Test Drive programme. Please see back cover for more details.




www.vauxhall3dtd.co.uk

\*For more information on BlueInjection technology please visit www.vauxhall.co.uk/blueinjection

#### THE END OF THE END OF THE ROAD

When tarmac turns to turf, the 4X4 Country Tourer is ready. Built to tackle both urban and rural environments alike. The increased ground clearance and all-round tough appearance add to the Country Tourer's appeal. The ride and handling are equally impressive thanks to the state-of-the-art electronically controlled 4X4 drivetrain which, combined with an electronic limited-slip differential and the highly responsive FlexRide, offer improved handling and stability in all conditions. Choose between two powerful yet highly efficient turbo-diesel engines with automatic transmission. A 2.0CDTi BiTurbo, producing 195PS and 400Nm of torque and a 2.0CDTi model with 163PS and up to 350Nm of torque – more than enough to tackle big off-road adventures and long road trips, alike. And for those who love the off-road look but are less inclined to leave the open road, the Country Tourer is also available in a front-wheel drive variant. Powered by the new 2.0CDTi 170PS unit or a 2.0CDTi 163PS automatic it boasts CO<sub>2</sub> figures as low as 124g/km and offers lower Benefit-in-Kind advantages too.









#### NOTHING LEFT TO CHANCE

The smarter your senses, the smoother your trip. The Insignia puts the next generation of driver aids and safety systems at your fingertips. Intelligent driver assistance features combined with a dynamic chassis rapidly adapt and respond to assist you in any driving situation. Proactive radar-based safety systems and the innovative front camera system combined with an advanced park assist system alert you to previously hidden or unexpected dangers. Your confidence and awareness will also be boosted by the power and efficiency of the new 120/140PS/170PS ecoFLEX diesel engines with CO<sub>2</sub> emissions from as low as 98g/km.



## **CONNECTED BY INTELLIGENCE**

Advanced multimedia technologies break down the barriers between car, driver and the digital world. Standard across the Insignia range, improved infotainment systems include a 4.2-inch central colour display, digital radio, Bluetooth<sup>®</sup> and USB connectivity.

Upgrade to the Navi 900 IntelliLink unit and you can connect to and access content from your smartphone or tablet computer – all displayed on the 8-inch touch-screen colour display. The unit can also be operated via the steering wheel controls or by voice recognition. There's also a new SMS read-out out function, and as you'd expect from such an advanced system, you can also personalise your display screen with FM or digital radio stations.

Navi 900 IntelliLink unit features also include a highly advanced satellite navigation system. Complete with 3D map visualisation and one-shot voice commands for navigation, phone calls and audio track choice. Turn to pages 30-33 for more information.

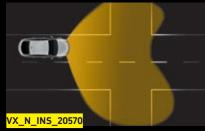




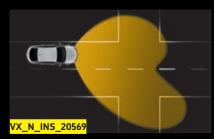
#### HEADLIGHTS WITH FORESIGHT



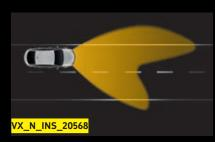
The Insignia can be equipped with the very latest bi-xenon Adaptive Forward Lighting Plus (AFL+) headlight system as an option. This uses a front-mounted camera, rain sensor and steering angle input to improve visibility and safety by automatically adjusting the strength of your headlights to suit different speeds, manoeuvres, weather conditions and traffic situations.




**Pedestrian area light.** Illuminates potential hazards with a wider spread of light – an extra eight degrees left and right (up to 20mph).




**Town light.** Spreads the beam of light wider and lower. Activated by vehicle speed together with street lighting (20-35mph).



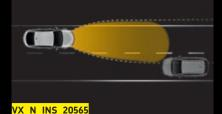
**Country road light.** Wider spread and brighter light than normal low beam. 70-metre range, without dazzle (35-70mph).



**Motorway light.** 140-metre range, higher and brighter than normal low beam, without dazzle (over 60mph).



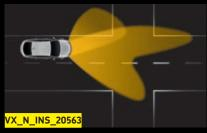
Adverse weather light. Wiper or rain sensor activated for better vision in bad weather conditions (up to 45mph).



High beam assist. Automatically switches from high to low beam as it detects vehicles ahead or oncoming. In addition, high beam boosts the range and brightness of your headlights by up to 15% (over 25mph).



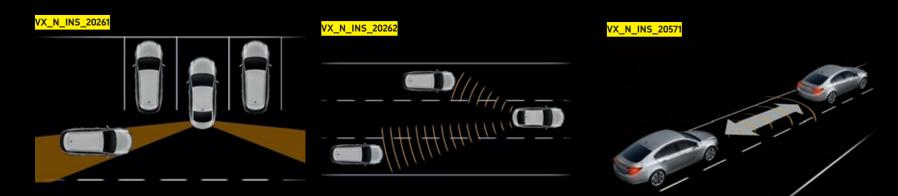
**Dynamic curve light.** Activated by steering angle and speed, the headlights swivel up to 15 degrees into the bend (any speed).



Static cornering light. Spreads light 90 degrees to the left or right to help you see better around corners (up to 25mph, also when reversing).

#### INTELLIGENCE ON BOARD

**Technology that looks out for you.** Modern driving conditions place unique demands on the driver. With this in mind, Insignia offers a comprehensive array of assistive technology options – designed to keep you fully in control, whatever the situation. Adaptive cruise control with speed limiter function helps maintain a set distance to the car ahead. In addition to the highly praised front camera system, Insignia features three additional radar-based systems: lane change alert, side blind spot alert and rear cross traffic alert. All three systems are available as part of the optional Park and Go Technology Pack.



Rear cross traffic alert. As you reverse the car in a tricky parking situation this system detects vehicles approaching from the rear and side of your Insignia. The car's speakers then emit an audible warning signal on the relevant side of the car while an icon appears on one side of the centre console display. Lane change alert. This feature monitors the lanes either side of your vehicle. If you indicate to change lanes, a symbol flashes in the appropriate door mirror to warn of any fast-approaching vehicles you may not have seen.

Adaptive cruise control\* with forward collision alert and collision imminent braking. Available in conjunction with front camera system, is an advanced, proactive version of conventional cruise control for preventing bumper-to-bumper collisions in moving traffic. Active above walking speeds, it uses a powerful radar sensor to maintain your chosen distance to the vehicle in front by controlling the accelerator and brakes automatically. On automatic models it can even stop and assist you in pulling away in bumper-to-bumper traffic. The system also incorporates forward collision alert with integrated collision imminent braking. If you approach slower-moving vehicles too fast, the system triggers visual and audible warnings and gently applies the brakes – and makes them more sensitive to increase the strength of your braking.

#### VX\_N\_INS\_20263



**Side blind spot alert.** This system helps prevent a potential collision with a vehicle in the lane either side of the car by continuously monitoring both blind spots. If a vehicle enters one of those blind spots, a warning light flashes in the relevant door mirror. If you indicate to change lanes, a warning sound alerts you to the potential danger.

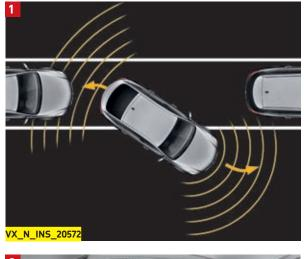


#### Front camera system

1. Traffic sign recognition. This clever feature makes sure you're constantly made aware of speed limits, even temporary ones. It continually monitors road signs, and gives you a warning if you unintentionally stray over the limit. It can even read and display motorway electronic signs related to speed limits like rain or snow warnings.

Lane departure warning. This system uses the front camera system to recognise lane marking lines. If the vehicle leaves its lane without you signalling, an audible warning sound is given. This helps prevent potential accidents and makes you aware of your concentration levels or tiredness.

Following Distance Indication (FDI) and Forward Collision Alert (FCA). FDI constantly shows the distance (in seconds) to the leading vehicle on the instrument panel, helping you to maintain a safe distance. In addition, FCA (active at speeds above 25mph) warns you visually and audibly if you approach a slower-moving vehicle too closely. All of these features are available as part of the front camera system, optional at extra cost on all Insignia models.



#### SAFETY FIRST, SECOND AND THIRD

**Every Insignia model is more than capable of protecting you and your family in the event of an emergency.** A number of carefully positioned airbags instantly react for your protection. While aids like steering wheel mounted controls and optional advanced park assist proactively help prevent accidents to make driving as comfortable, convenient and safe as possible.



1. Advanced park assist. This clever system will not only detect a suitably sized parking space, but with the help of graphics and acoustic signals it will tell you how far backwards and forwards to drive and even show you how far to turn the wheel. Simply work the accelerator, choose first or reverse gear, and steer. The result, perfect parallel parking every time whils staying in complete control.

2. Rear-view camera. Mounted above the number plate. The optional rearview camera provides a clear view of the area behind the car. A high-res display and scaled grid provide a useful point of reference when reversing to make parking easier. Only available in conjunction with the optional Navi 900 IntelliLink audio system.



**5 stars for safety.** The Insignia was awarded the maximum possible NCAP 5-star safety rating. The award takes into account four crucial aspects of overall safety: adult and child protection features such as full airbag coverage or ISOFIX, pedestrian safety and safety assistive technologies.

VX\_N\_INS\_20678



#### POWER WITHOUT COMPROMISE

**Purposeful and extremely efficient.** Insignia engines provide conclusive proof that you can enjoy a dynamic driving experience without sacrificing fuel efficiency and tax performance. Our 120PS, 140PS and new 170PS 2.0CDTi ecoFLEX turbo diesel engines epitomise this belief. With class-leading  $CO_2$  emissions from just 98g/km for hatchback models – and a Benefit-in-Kind rate of between 15-19% – these outstanding units deliver rapid acceleration and serious

FUEL ECONOMY AND EMISSIONS*												
Engines	CO <sub>2</sub> emissions (g/km)#			Fuel economy combined (mpg) <sup>#</sup>			Vehicle range (miles)			Benefit-in-Kind rate (2014/15 tax year)**		
	Hatchback	Sports Tourer	Country Tourer	Hatchback	Sports Tourer	Country Tourer	Hatchback	Sports Tourer	Country Tourer	Hatchback	Sports Tourer	Country Tourer
Diesel												
2.0CDTi 120PS Start/Stop ecoFLEX manual	98	104	-	76.3	72.4	-	1175	1115	-	15%	16%	-
2.0CDTi 130PS manual	119	124	-	62.8	60.1	-	967	925	-	19%	20%	-
2.0CDTi 130PS automatic	139	-	-	53.3	-	-	821	-	-	23%	-	-
2.0CDTi 140PS Start/Stop ecoFLEX manual	98	104	-	76.3	72.4	-	1175	1115	-	15%	16%	-
2.0CDTi 163PS automatic	140	143	143	53.3	52.3	52.3	821	805	805	24%	24%	24%
2.0CDTi 163PS 4X4 automatic	-	-	165	-	-	45.6	-	-	702	-	-	29%
2.0CDTi 170PS Start/Stop ecoFLEX manual^	114	119	-	65.7	62.8	-	1011	967	-	18%	19%	-
2.0CDTi 170PS Start/Stop ecoFLEX manual^^	118	124	124	62.8	60.1	60.1	967	925	925	19%	20%	20%
2.0CDTi 195PS BiTurbo Start/Stop manual	125	129	-	60.1	57.6	-	925	887	-	21%	21%	-
2.0CDTi 195PS BiTurbo automatic	149	154	-	50.4	48.7	-	776	750	-	25%	26%	-
2.0CDTi 195PS BiTurbo 4X4 automatic	-	-	174	-	-	42.8	-	-	659	-	-	30%
Petrol												
1.8i 140PS manual	164	-	-	40.4	-	-	622	-	-	25%	-	-
1.4i 140PS Turbo Start/Stop manual^	124	-	-	53.3	-	-	821	-	-	17%	-	-
1.4i 140PS Turbo Start/Stop manual^^	129	136	-	51.4	48.7	-	776	750	-	18%	20%	-
1.6i 170PS Direct Injection Turbo Start/Stop manual	145	152	-	45.6	43.5	-	702	670	-	22%	23%	-
1.6i 170PS Direct Injection Turbo automatic	164	170	-	40.4	39.2	-	622	604	-	25%	27%	-
2.0i 250PS Direct Injection Turbo Start/Stop manual	169	174	-	39.2	38.2	-	603	588	-	26%	27%	-
2.0i 250PS Direct Injection Turbo automatic	186	-	-	35.8	-	-	551	-	-	30%	-	-

# = Official Government Test Environmental Data. Official EU-regulated test data is provided for comparison purposes and actual performance will depend on

driving style, road conditions and other non-technical factors.

\*Correct at time of publication.

\*\*Taxation information for guidance only. Please take professional advice on your own tax position.

- Body style and engine combination not available.

^ = Figures apply to Design, SE and Tech line models fitted with 17-inch wheels.

^^ = Figures apply to SRi models fitted with 17-inch wheels, and to all models fitted with 16-, 18-, 19- and 20-inch wheels.

26 | Engines and transmissions





amounts of torque, yet boast a combined fuel consumption figure of over 76mpg for the 120PS/140PS models. From a business perspective, Insignia engines combine highly competitive Whole Life Costs – comprising excellent mpg figures, lower CO<sub>2</sub> emissions, keen P11D values and low Benefit-in-Kind tax rates – with an impressive mileage range of up to almost 1200 miles. Choice is a key factor, with everything from an exceptional new 1.6 litre Direct

Injection Turbo petrol unit producing 170PS and 260Nm of torque to a range of refined and revised turbo diesels. All models combine flexible performance with outstanding economy and plenty of power in reserve; many models feature our proven Start/Stop system which can help save fuel when you're stuck in traffic. Efficient six-speed transmissions are standard across the range with a choice of manual and automatic units available.









**1. Electronic Limited Slip Differential (eLSD).** Fitted to the rear of all 4X4 Country Tourer models this technology offers even more benefits when pulling away on loose or uneven terrain. By sensing which rear wheel has the most grip, eLSD can transfer more torque to the wheel most able to utilise it. Up to 50% of the rear axle torque can be transferred between the rear wheels, increasing stability and providing more traction when it's needed most.

2. FlexRide Continuous Damping Control. Sport or Tour? The touch of a button changes the whole driving dynamics to taut sporting excitement or relaxed long distance cruising. Using continuous damping control technology, FlexRide automatically adjusts the damper settings in real time. Select Sport mode and the system instantly sharpens the steering response, throttle input and automatic transmission (when fitted) and stiffens the damper settings, enhancing the overall ride comfort for smoother, straight-line driving.

As well as on Country Tourer models, the FlexRide system is also standard on all 2.0i Direct Injection Turbo and 2.0CDTi BiTurbo models and optional at extra cost on certain other models.

#### FLUID TORQUE TRANSFER. GRIP LIKE GLUE

The Insignia Country Tourer 4X4 features Adaptive four-wheel drive with FlexRide. Its permanent four-wheel drive system automatically distributes drive from the front to the rear wheels as conditions demand. The result? Maximum traction for smooth, strong acceleration whatever the terrain. Country Tourer 4X4 drivers can choose between two powerful yet highly efficient turbo diesel units both combined with automatic transmission: a 2.0CDTi BiTurbo, producing 195PS and 400Nm of torque and a 2.0CDTi with 163PS and up to 350Nm of torque. The combination of permanent four-wheel drive with low end diesel flexibility and an increased ground clearance ensures that this Country Tourer can tackle both urban and country challenges with ease.





#### CONNECT TO WHAT COUNTS

The Insignia range benefits from our most advanced infotainment options ever. Bluetooth® connectivity, USB port and digital radio are just a few of the features that come as standard on all Insignia models. Ultra modern optional IntelliLink technology gives you fast, effortless and handsfree access to digital entertainment on an 8-inch colour touch-screen.

By upgrading to the Navi 900 IntelliLink\* you can connect with your digital life like never before. With each unit it's easy to playback video and audio files via Bluetooth® from your preferred choice of digital media, make and receive calls hands-free and add selected radio stations to the home screen. We've also added a new SMS read-out function. The Navi 900 IntelliLink (illustrated right), complete with satellite navigation that understands one-shot voice commands and can also be specified with an industry leading touch-pad for a truly interactive experience.

\*Standard on Tech Line models. \*\*Dependent on smartphone functionality. Text messages will only appear when the car is stationary.







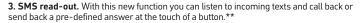




**1. High quality audio.** Standard on all models, the R400 Colour audio unit features a CD player, FM and digital radio for improved sound quality and a wider range of stations. All of which are displayed on the clear and concise 4.2-inch colour screen.

2. Voice recognition. With the Navi 900 IntelliLink you can access all the information you need through touch-screen technology or voice activation. The Navi 900 IntelliLink also understands one-shot voice commands for destination input. You can choose your music, make calls from your address book and stream audio via Bluetooth®-enabled devices – so you can keep your eyes on the road at all times. When you're not on the move, video playback allows you to watch your favourite videos on the 8-inch colour screen.





4. Navigation made easy. The optional touch-pad facility responds to the familiar one-, two-, and three-finger swipe movements used on contemporary laptops. Enter or browse destinations by letter using the handwriting recognition facility, or press the back button to access the previous screen.



Digital information at your fingertips. The availability of enhanced communications options available on Insignia provide a seamless link to your business and leisure worlds, creating a truly interactive travelling environment.

# THE FOCUS OF ATTENTION

Bespoke instrumentation. Select the optional Navi 900 IntelliLink system and you can personalise both the intuitive digital instrument display and the IntelliLink screen. Designed to work seamlessly with next-generation in-car hardware like the optional Navi 900 IntelliLink, personalisation is as easy as picking a new desktop wallpaper. The whole system is compatible with CDs, plus all the widely used portable digital devices via USB, aux-in or Bluetooth<sup>®</sup>. iOS, Windows Mobile or Android, smartphone or tablet. If it connects in your home, the chances are it'll connect in your car.\*

\*The majority of phones. MP3 players and tablets can be connected by either Bluetooth®, USB connection or aux-in. Please note you may need to change your connection method (i.e. from Bluetooth® to USB cable) if you want to access another function on your device. Certain operations with certain devices may require special leads.









1. 4.2-inch colour driver information display. The standard size screen available in the Insignia range, the 4.2-inch high quality display allows you to view your music files and phone contacts. It's also where you view driver assistance functions including the front camera, radar-based safety systems and satellite navigation too, when fitted.


**2. BOSE®** sound system. Take your seats in a portable concert hall. The optional 8-speaker system delivers unprecedented performance, immersing you and your passengers in world-class surround sound. The aural experience is astonishing, front and rear.

**3. 4. 8-inch digital driver instrument display.**\*\* With the optional 8-inch digital cluster your instrument display can be configured to view in two distinct modes – Sport or Tour. 'Sport' mode (image 3) displays a traditional needlestyle display with vehicle information including trip computer data. The 'Tour' mode (image 4) displays a digital read-out of your speed together with audio data, such as the current track or the radio station that you are listening to. When travelling abroad the display can be changed to km/h. For models fitted with the optional FlexRide system, the display can be synchronised with the driving mode.

\*\*8-inch digital driver instrument display is optional at extra cost on all models (standard on Country Tourer Nav models) in combination with the Navi 900 IntelliLink infotainment system.

#### FREQUENT TRAVEL HAS ITS PRIVILEGES

**Business or pleasure, the Insignia caters for both.** From an extensive luggage allowance to tailored materials and personalised seat adjustment, every feature has been specifically designed to get you through your day.



fine tune the lumbar adjustment and extend the seat cushion, giving your upper body and legs greater support where it's needed most. The seat has won the coveted AGR\* seal of approval for helping to prevent the back pain and tension suffered by some car occupants. Standard on Limited Edition, SRi, SRi VX-Line, optional on all other models except Energy (optional Brandy Nappa seats illustrated).

2. High-capacity boot. Every Insignia has been designed with both style and practicality in mind. The hatchback can hold an impressive 530 litres with the rear seats in place while Tourer models offer up to 1530 litres with the rear seats folded.

3. Steering wheel mounted audio controls. Control your multi-media devices and keep your hands where you need them. The steering wheel mounted audio controls not only let you adjust the volume but skip tracks, change radio stations and take or make phone calls using the Bluetooth® facility.

4. Keyless entry and start. The keyless system with key fob recognition and vehicle locking provides added security. Quick and easy, the system increases convenience in day-to-day operation.

VX\_N\_INS\_20487 1. Ergonomic sports driver's seat. The perfect choice for long-distance drivers, the seat adjusts to suit the driver's posture by letting you







#### MEET THE NEW GENERATION

**The Insignia range is our most characterful, efficient and technologically advanced to date.** The tax-efficient engines on the Design and Tech Line models will be particularly appreciated by business users as they produce as little as 98g/km of CO<sub>2</sub>. It's also the most varied. Choose from hatchback or Sports Tourer models. A key element of the new range is choice. There are nine trim levels – Design, Energy, Limited Edition, SRi, SRi VX-Line, SE, Tech Line, Elite and Country Tourer – each with its own character and specification.





# DESIGN

Hatchback/Sports Tourer

### Standard features include:

- 16-inch alloy wheels (excluding 2.0CDTi 170PS and 2.0CDTi 163PS automatic models)
- 17-inch 7-spoke alloy wheels (2.0CDTi 170PS and 2.0CDTI 163PS automatic models only)
- Digital radio
- Bluetooth<sup>®</sup> connectivity

- USB connection and aux-in socket
- CD/MP3 CD player/stereo radio
- LED daytime running lights
- Leather-covered steering wheel
- Cruise control Trip computer
- Electric four-way lumbar adjustment on driver's seat
- Electric height-adjustable driver's seat



- Remote control security alarm
- Remote control central deadlocking
- Electronic climate control
- Automatic lighting control
- Electrically operated front windows
- Electrically adjustable/heated door mirrors
- Reach- and rake-adjustable steering wheel

Diesel Engines	Insurance groups (ABI)
2.0CDTi 120PS Start/Stop ecoFLE	X 15E
2.0CDTi 130PS	16E
2.0CDTi 130PS automatic*	16E
2.0CDTi 140PS Start/Stop ecoFLE	EX 18E
2.0CDTi 163PS automatic	20E
2.0CDTi 170PS Start/Stop ecoFLE	X 22E

Petrol Engines	Insurance groups (ABI)
1.8i 140PS*	14E
1.4i 140PS Turbo Start/Stop	15E
*Hatchback models only.	



2.0CDTi 170PS model illustrated features dual-zone climate control, FlexRide, front and rear parking distance sensors, and Flip Chip Silver two-coat metallic paint, all optional at extra cost.




Company car drivers can experience Insignia Design for themselves via our free 3 Day Test Drive programme. Please see back cover for more details.



Hatchback/Sports Tourer

Features over and above Design include: • 18-inch 10-twinspoke alloy wheels



Diesel Engines	Insurance groups (ABI)
2.0CDTi 120PS Start/Stop ecoFL	EX* 16E
2.0CDTi 130PS	16E
2.0CDTi 130PS automatic*	16E
2.0CDTi 140PS Start/Stop ecoFL	EX 19E
2.0CDTi 170PS Start/Stop ecoFLE	EX 23E

Petrol Engines	Insurance groups (ABI)	
1.8i 140PS*	15E	
1.4i 140PS Turbo Start/Stop	15E	
*Hatchback models only		

Energy

Front and rear distance parking sensors and Carbon Flash two-coat metallic paint, optional at extra cost.

# LIMITED EDITION

Hatchback/Sports Tourer

### Features over and above Design include:

- 18-inch bi-colour alloy wheels
- VXR Styling Pack comprising:

Body-colour front lower spoiler, side sills, rear lip spoiler (not available on Sports Tourer) and rear lower skirt

• VX-Line leather-covered electrically heated sports steering wheel

- VX-Line leather-covered gear knob (manual models only)
- Driver's ergonomic sports seat with extendable seat cushion Sports pedals
- Electrically heated sports front seats
- Front and rear parking distance sensors
- Front fog lights High-pressure headlight washers
- Visible single exhaust tailpipe



Diesel Engines	Insurance groups (ABI)
2.0CDTi 120PS Start/Stop ecoFL	EX* 16E
2.0CDTi 130PS	17E
2.0CDTi 130PS automatic*	17E
2.0CDTi 140PS Start/Stop ecoFL	EX 19E
2.0CDTi 163PS automatic	21E
2.0CDTi 170PS Start/Stop ecoFL	EX 23E

Petrol Engines	Insurance groups (ABI)
1.8i 140PS*	15E
1.4i 140PS Turbo Start/Stop	16E
*Hatchback models only	



Model illustrated features Navi 900 IntelliLink infotainment system, FlexRide, advanced park assist, Sight and Light Pack, 19-inch atomic alloy wheels and Summit White brilliant paint, all optional at extra cost.



### Features over and above Design include:

- 17-inch 7-spoke alloy wheels
- Lowered and uprated sports suspension
- Sports pedals
- Leather-covered sports steering wheel
- Driver's ergonomic sports seat with extendable seat cushion

- Visible dual branch exhaust tailpipes (2.0CDTi BiTurbo)
- Front fog lights
- Electrically operated rear windows
- Dark-tinted rear windows
- FlexRide (2.0CDTi BiTurbo)



Diesel Engines	Insurance groups (ABI)
2.0CDTi 120PS Start/Stop ecoFL	EX* 15E
2.0CDTi 130PS*	16E
2.0CDTi 140PS Start/Stop ecoFL	EX 19E
2.0CDTi 163PS automatic	20E
2.0CDTi 170PS Start/Stop ecoFLI	EX 23E
2.0CDTi 195PS BiTurbo Start/Sto	p 24E

Petrol Engines	Insurance groups (ABI)
1.8i 140PS*	14E
1.4i 140PS Turbo Start/Stop*	15E
*Hatchback models only	



Model illustrated features Navi 900 IntelliLink infotainment system, FlexRide, front camera system, Sight and Light Pack and Silver Lake two-coat metallic paint, all optional at extra cost.



Company car drivers can experience Insignia SRi for themselves via our free 3 Day Test Drive programme. Please see back cover for more details.



# **SRi VX-LINE**

Hatchback/Sports Tourer

### Features over and above SRi include:

- 19-inch atomic alloy wheels
- VXR Styling Pack comprising:
- Body-colour front lower spoiler, side sills, rear lip spoiler (not available on Sports Tourer) and rear lower skirt
- VX-Line leather-covered sports steering wheel

- VX-Line leather-covered gear knob (manual models only)
- Visible single exhaust tailpipe
- (excluding 2.0i Direct Injection Turbo/2.0CDTi BiTurbo)
- Visible dual branch exhaust tailpipes (2.0i Direct Injection Turbo/2.0CDTi BiTurbo)



Diesel Engines	Insurance groups (ABI)
2.0CDTi 120PS Start/Stop ecoFLE	EX* 16E
2.0CDTi 130PS*	16E
2.0CDTi 140PS Start/Stop ecoFLE	EX 19E
2.0CDTi 163PS automatic	20E
2.0CDTi 170PS Start/Stop ecoFLE	EX 23E
2.0CDTi 195PS BiTurbo Start/Sto	p 24E

Petrol Engines	Insurance grou	ıps (ABI)
2.0i 250PS Direct Injection Turk	oo Start/Stop	26E
2.0i 250PS Direct Injection Turk	oo automatic*	26E
*Hatchhack models only		



Model illustrated in Power Red two-coat solid paint. Also features Navi 900 IntelliLink infotainment system, Sight and Light Pack, FlexRide, front and rear parking distance sensors, all optional at extra cost.



Company car drivers can experience Insignia SRi VX-Line for themselves via our free 3 Day Test Drive programme. Please see back cover for more details.





# Features over and above Design include:

- 17-inch 7-spoke alloy wheels
- Electrically operated rear windows
- Rain-sensitive windscreen wipers
- Automatic lighting control with tunnel detection

- Anti-dazzle rear-view mirror
- Chrome-effect side window surround



Diesel Engines	Insurance groups (ABI)
2.0CDTi 120PS Start/Stop ecoFLE	EX* 15E
2.0CDTi 130PS*	16E
2.0CDTi 140PS Start/Stop ecoFLE	X 19E
2.0CDTi 163PS automatic*	20E
2.0CDTi 170PS Start/Stop ecoFLE	X 23E

Petrol Engine	
1.4i 140PS Turbo Start/Stop*	

\*Hatchback

Insurance groups (ABI) 15E

2	Iui	υu	Jlai	1/21	.up		
n	nnda	le or	hz				



Model illustrated features Navi 900 IntelliLink infotainment system, touch-pad controller, dual-zone electronic climate control, FlexRide and Sovereign Silver two-coat metallic paint, all optional at extra cost.



Company car drivers can experience Insignia SE for themselves via our free 3 Day Test Drive programme. Please see back cover for more details.

# **TECH LINE**

Hatchback/Sports Tourer

# Features over and above Design include:

- Navi 900 IntelliLink sat nav system with touch-screen
- 17-inch 7-spoke alloy wheels
- Anti-dazzle rear-view mirror
- Automatic lighting control with tunnel detection
- Rain-sensitive windscreen wipers

- Electrically operated rear windows
- Chrome-effect side window surround



Diesel Engines	Insurance groups (ABI)
2.0CDTi 120PS Start/Stop ecoFLE	EX 15E
2.0CDTi 140PS Start/Stop ecoFLE	EX 19E
2.0CDTi 163PS automatic	20E
2.0CDTi 170PS Start/Stop ecoFLE	EX 23E

Petrol Engine	Insurance groups (ABI)
1.4i 140PS Turbo Start/Stop*	15E
*Hatchback models only.	



Model illustrated features 8-inch digital instrument cluster, multi-function touch-pad controller, dual-zone electronic climate control, FlexRide and Asteroid Grey two-coat pearlescent paint, all optional at extra cost.



Company car drivers can experience Insignia Tech Line for themselves via our free 3 Day Test Drive programme. Please see back cover for more details.





## Features over and above SE include:

- Dual-zone electronic climate control
- 18-inch 10-spoke alloy wheels
- Front and rear parking distance sensors
- Front fog lights
- Intelligent AFL with high-pressure headlight washers
- Leather trim with heated front seats
- Eight-way electrically adjustable driver's seat with memory

- Electric height and lumbar adjustment for front passenger's seat
- FlexRide (2.0i Direct Injection Turbo/2.0CDTi BiTurbo)
- Visible dual branch exhaust tailpipes
- (2.0i Direct Injection Turbo/2.0CDTi BiTurbo)
- Electrically foldable door mirrors
- Dark-tinted rear windows (Sports Tourer models only)



Diesel Engines	Insurance groups (ABI)	Pe
2.0CDTi 120PS Start/Stop ecoFL	EX 16E	1.6i
2.0CDTi 140PS Start/Stop ecoFL	EX 19E	1.6i
2.0CDTi 163PS automatic	20E	2.0
2.0CDTi 170PS Start/Stop ecoFL	EX 23E	2.0
2.0CDTi 195PS BiTurbo automati	ic 24E	* Ho

)	Petrol Engines Insura	nce groups (ABI)
Ξ	1.6i 170PS Direct Injection Turbo Start/Sto	р 20Е
2	1.6i 170PS Direct Injection Turbo automati	c 20E
2	2.0i 250PS Direct Injection Turbo Start/St	op* 26E
	2.0i 250PS Direct Injection Turbo automa	tic* 26E
Ξ	* Hatchback models only.	



Model illustrated features Navi 900 IntelliLink infotainment system, multi-function touch-pad controller, FlexRide, front camera system, advanced park assist, Sport Seats Leather Pack and Emerald Green two-coat pearlescent paint, all optional at extra cost.



Company car drivers can experience Insignia Elite for themselves via our free 3 Day Test Drive programme. Please see back cover for more details.



# **COUNTRY TOURER**

### Features over and above SE include:

- Adaptive four-wheel drive (4X4 models only)
- FlexRide
- Increased ground clearance
- 18-inch diamond-cut bi-colour alloy wheels (4X4 models only)
- 18-inch bi-colour alloy wheels (FWD models only)

- Anthracite wheel arch and side sill extensions
- Front and rear bumpers incorporating silver-effect skid plates
- Silver-effect roof rails
- Intelligent AFL with high-pressure headlight washers
- Front fog lights
- Front and rear parking distance sensors



- Visible dual branch exhaust tailpipes (2.0CDTi 195PS BiTurbo)
- Dark-tinted rear windows

Diesel Engines	Insurance groups (ABI)
2.0CDTi 163PS FWD automatic	20E
2.0CDTi 170PS FWD Start/Stop	22E
2.0CDTi 163PS 4X4 automatic	20E
2.0CDTi 195PS BiTurbo 4X4 autor	natic 23E

FWD = Front-wheel drive.



4X4 model illustrated features Navi 900 IntelliLink infotainment system with 8-inch digital instrument cluster, dual-zone electronic climate, advanced park assist, adaptive cruise control and Aurum Green two-coat metallic paint, all optional at extra cost.



Company car drivers can experience Insignia Country Tourer for themselves via our free 3 Day Test Drive programme. Please see back cover for more details.

# WHEELS AND TYRES

**Rounding off.** A distinctive set of alloy wheels provide the perfect finish to any model and Insignia doesn't disappoint. There's a choice of designs for almost every model including 20-inch options on some variants.

#### STANDARD WHEELS AND TYRES



16-inch alloy wheels 215/60 R 16 tyres.

# DESIGN\*\*/SRi/SE/TECH LINE



17-inch 7-spoke alloy wheels 225/55 R 17 tyres.



18-inch 10-twinspoke alloy wheels 245/45 R 18 tyres.

#### LIMITED EDITION/FWD COUNTRY TOURER




18-inch bi-colour alloy wheels 245/45 R 18 tyres.



VX\_N\_INS\_20230\_Q7P

19-inch atomic alloy wheels 245/40 R 19 tyres.



18-inch 10-spoke alloy wheels 245/45 R 18 tyres.

# 4X4 COUNTRY TOURER



18-inch bi-colour diamond-cut alloy wheels 235/50 R 18 tyres.

Please note: An emergency tyre inflation kit is standard on all Insignia models in lieu of a spare wheel. A choice of space-saver or full-size 17-inch steel spare wheel and tyre is available on most models as an extra-cost option. Not with VXR Styling Pack or 19-inch or 20-inch alloy wheels.

FWD = Front-wheel drive. \*Not available on 2.0CDTi 163PS and 170PS models. \*\*2.0CDTi 163PS and 170PS models only. \*Optional at extra cost. \*1Not available on 2.0CDTi 163PS 4X4 Country Tourer models. #Available as part of Plus Pack.

### **OPTIONAL WHEELS AND TYRES<sup>+</sup>**



17-inch structure wheels 225/55 R 17 tyres.



VX\_N\_INS\_20226\_PXR

18-inch 5-twinblade alloy wheels 245/45 R 18 tyres.

#### LIMITED EDITION



19-inch atomic alloy wheels 245/40 R 19 tyres.

#### SRI/SRI VX-LINE/COUNTRY TOURER\*\*



19-inch turbine alloy wheels 245/40 R 19 tyres.

#### SRi/SRi VX-LINE



20-inch bi-colour alloy wheels 245/35 R 20 tyres.



18-inch 10-twinspoke alloy wheels 245/45 R 18 tyres.



19-inch 10-spoke alloy wheels 245/40 R 19 tyres.



20-inch multi-spoke alloy wheels 245/35 R 20 tyres.



VX\_N\_INS\_20525

1. VXR Styling Pack. The VXR Styling Pack was specifically designed to complement perfectly the car's design. Body-colour front spoiler, side sills, rear lip spoiler (not Sports Tourer models) and rear lower skirt, plus a visible single or dual-branch exhaust tailpipe(s)\* (excluding 1&i) adds extra presence to an already visually striking car. The Limited Edition and SRiVX-Line models feature the VXR Styling Pack as standard.

# **VXR STYLING**

VXR styling products allow you to connect with the performance and excitement at the heart of the VXR brand. Inspired by those same values, we have created a definitive line-up of VXR styling products that will add a degree of individuality to any Insignia.

Elite model illustrated features Navi 900 IntelliLink, VXR Styling Pack and Summit White brilliant paint, optional at extra cost.

SRi model illustrated features Adaptive Forward Lighting, 20-inch bi-colour alloy wheels, VXR Styling Pack and Summit White brilliant paint, optional at extra cost.

\*Depending on engine variant.



# ACCESSORIES

The Insignia was created to satisfy the most demanding of drivers. Quality, comfort and technical specifications are the best they've ever been. Should you wish to add a touch of individuality to your Insignia, Vauxhall offers an exhaustive range of dedicated accessories to help you do just that.

Whatever your reason to accessorise, there's certain to be a Genuine Vauxhall Accessory with your name on it, ready to be fitted by trained Vauxhall professionals. We've featured here just a small selection of what's available, so please check with your Vauxhall retailer for Insignia accessory information, or visit our website at www.vauxhall.co.uk/accessories







1. Thule bicycle carrier. This sturdy towbar-mounted carrier is easy to attach and takes up to two bikes, with an extension available for a third bike if need be. Tilt it to the side with one hand to access the boot.

**2. Thule roof box and base carrier.** A wide range of Thule roof boxes are available to fit the base carrier system.

**3. Rigid cargo liner.** When you have lots of little items to load, this made-to-measure liner is a must. It lets you lift everything in and out in one go, and the edge has a lip which helps keep the loadspace stain-free even if liquids accidentally spill.





**4. Privacy shades.** Keep the Insignia interior cooler on long trips in hot weather and protect passengers and possessions from prying eyes.

**5. iPad cradle.** This purpose-designed cradle provides secure and convenient in-vehicle location of an iPad 2 or 3. You can also revolve it 360° and tilt it by 15° for perfect on-the-move viewing.

# INSIGNIA VXR SUPERSPORT

There's no getting away from it. Insignia VXR SuperSport delivers.









**1. Oozing with style.** Insignia VXR SuperSport offers maximum comfort in its dynamic sporting interior. Recaro sports front seats, VXR gear knob and floor mats complement the VXR's impressive interior styling and sporting heritage.

2. Take control. Navi 900 IntelliLink lets you take full control of your driving environment. Complete with digital radio and 8-inch digital instrument cluster with G-force meter, everything you need is just a tap or swipe away.

PERFORMANCE TO THRILL PRESENCE TO INSPIRE

Injected with attitude, the Insignia VXR SuperSport has plenty to say. And there's no doubt that the VXR SuperSport says everything about performance. A 2.8 litre V6 Turbo that develops 325PS and a massive 435Nm of torque. With 0-60mph acceleration in just 5.6 seconds\*. And with an unrestricted top speed, the new SuperSport realises this VXR's true performance potential\*\*.

But the Insignia VXR SuperSport is not just about absolute power. But absolute control. An adaptive 4X4 system, electronic Limited Slip Differential (eLSD), HiPerStrut front suspension system and high-performance Brembo brakes put the driver in total command. Because we understand that with power, comes responsibility.

When it comes to identity, Insignia VXR SuperSport has mass appeal. Available in three distinct models; saloon, hatchback and Sports Tourer, each model has clearly got something to say. For more information just log on to www.vxr.co.uk

\*Manual hatchback models. \*\*Where permitted. General Motors UK Ltd. does not condone irresponsible driving.



64 | VXR SuperSport



# COLOURS

**Premium accents.** Prestigious colour options – including eye-catching metallic and pearlescent finishes – provide the perfect complement to Insignia's smart, contemporary lines.



# SOLID



Power Red (two-coat)



Royal Blue

# BRILLIANT\* VX\_N\_INS\_20696

Summit White

# **TWO-COAT METALLIC\***



Carbon Flash

# TWO-COAT METALLIC\*



Flip Chip Silver



Aurum Green

VX\_N\_INS\_20703



Silver Lake



Sovereign Silver

# **TWO-COAT PEARLESCENT\***



Asteroid Grey



Macadamia



Emerald Green



Dark Sea Blue

\*Optional at extra cost.

Due to the limitations of the printing process, the colours reproduced may vary slightly from the actual paint colour. As a result, they should be used as a guide only. Your Vauxhall retailer has a comprehensive display of our paint samples.

# **INTERIOR TRIMS**

Comfort zone. High quality fabrics - including a choice of leather options - underscore Insignia's premium status.

### **CLOTH TRIM**



Design models.

Energy models.



WEGA CLOTH TRIM

VX\_N\_INS\_20726

Sports front seats. Standard on Limited Edition and SRi/SRi VX-Line models. Optional\* on Design, SE, Tech Line and Country Tourer models.





Standard on SE, Tech Line and Country Tourer models.

### LEATHER TRIM

VX\_N\_INS\_20727

Country Tourer models.

# DÉCOR INSERTS

### TRIGO COOL

### ECHELON COOL




SE, Tech Line and Country Tourer plus Elite models with Black Siena/Siena Perforated leather

#### PERFORATED BLACK SIENA

Standard on Elite models. Optional\* on Design, SE, Tech Line and

**BLACK SIENA** 



#### Sports front seats. Optional\* on Limited Edition, SRi/SRi VX-Line, Elite and Country Tourer models.

# PERFORATED SADDLE UP SIENA

No-cost option on Elite models. Optional\* on SE models.

SADDLE UP SIENA



Sports front seats. Optional\* on Elite models.

VX\_N\_INS\_20728

#### DIAMO BLACK

VX\_N\_INS\_20206

Limited Edition models.

Design, Energy and



VX\_N\_INS\_20208

SRi/SRi VX-Line models and Elite models with Black or Brandy Nappa.



#### **BLACK NAPPA**



Sports front seats. Optional\* on SRi/SRi VX-Line and Elite models.



**BRANDY NAPPA** 

Sports front seats. Optional\* on Elite models.

\*Optional at extra cost.

Due to the limitations of the printing process, the trims reproduced may vary slightly from the actual trim material. As a result they should be used as a guide only.





leather.

69

# Performance, fuel economy, emissions and VED rates – hatchback

	W/h a a l	Performance (manufacturer's figures)		Fuel economy mpg (litres/100km)#			<b>CO</b>	Vehicle Excise Duty*		Max. towing
	Wheel size (inches)	Maximum speed (mph)	Acceleration 0-62mph (sec)	Urban driving	Extra- urban driving	Combined figure	CO <sub>2</sub> emissions (g/km)#	First year rate	Standard rate	weights kg with brakes (w/o brakes)
Manual										
1.8i 140PS	16/17/18/19/20	127	11.5	28.8 (9.8)	52.3 (5.4)	40.4 (7.0)	164	£180	£180	1400 (750)
1.4i 140PS Turbo Start/Stop SE/Tech Line	17	127	10.9	40.4 (7.0)	65.7 (4.3)	53.3 (5.3)	124	£0	£110	1250 (730)
1.4i 140PS Turbo Start/Stop SRi	17	127	10.9	39.2 (7.2)	62.8 (4.5)	51.4 (5.5)	129	£O	£110	1250 (730)
1.4i 140PS Turbo Start/Stop	16/18/19/20	127	10.9	39.2 (7.2)	62.8 (4.5)	51.4 (5.5)	129	£0	£110	1250 (730)
1.6i 170PS Direct Injection Turbo Start/Stop	18/19/20	136	9.2	35.8 (7.9)	54.3 (5.2)	45.6 (6.2)	145	£145	£145	1700 (750)
2.0i 250PS Direct Injection Turbo Start/Stop	18/19/20	155	7.5	29.1 (9.7)	48.7 (5.8)	39.2 (7.2)	169	£290	£205	1800 (750)
2.0CDTi 120PS Start/Stop ecoFLEX	16/17/18/19/20	121	11.9	62.8 (4.5)	88.3 (3.2)	76.3 (3.7)	98	£0	£O	1700 (750)
2.0CDTi 130PS ecoFLEX	16/17/18/19/20	127	11.1	50.4 (5.6)	72.4 (3.9)	62.8 (4.5)	119	£O	£30	1600 (750)
2.0CDTi 140PS Start/Stop ecoFLEX	16/17/18/19/20	127	10.5	62.8 (4.5)	88.3 (3.2)	76.3 (3.7)	98	£O	£O	1700 (750)
2.0CDTi 170PS Start/Stop ecoFLEX Design/ SE/Tech Line	17	139	9.0	51.4 (5.5)	78.5 (3.6)	65.7 (4.3)	114	£0	£30	1800 (750)
2.0CDTi 170PS Start/Stop ecoFLEX SRi	17	139	9.0	50.4 (5.6)	74.3 (3.8)	62.8 (4.5)	118	£O	£30	1800 (750)
2.0CDTi 170PS Start/Stop ecoFLEX	18/19/20	139	9.0	50.4 (5.6)	74.3 (3.8)	62.8 (4.5)	118	£0	£30	1800 (750)
2.0CDTi 195PS BiTurbo Start/Stop	17/18/19/20	142	8.7	48.7 (5.8)	68.9 (4.1)	60.1 (4.7)	125	£0	£110	1700 (750)
Automatic										
1.6i 170PS Direct Injection Turbo	18/19/20	130	9.9	29.4 (9.6)	51.4 (5.5)	40.4 (7.0)	164	£180	£180	1700 (750)
2.0i 250PS Direct Injection Turbo	18/19/20	152	7.7	25.9 (10.9)	45.6 (6.2)	35.8 (7.9)	186	£485	£265	1800 (750)
2.0CDTi 130PS	16/18/19	126	11.2	40.4 (7.0)	65.7 (4.3)	53.3 (5.3)	139	£130	£130	1600 (750)
2.0CDTi 163PS	17/18/19/20	130	9.6	39.2 (7.2)	67.3 (4.2)	53.3 (5.3)	140	£130	£130	1600 (750)
2.0CDTi 195PS BiTurbo	18/19/20	142	8.8	37.2 (7.6)	62.8 (4.5)	50.4 (5.6)	149	£145	£145	1700 (750)

# Tyre rating

Tyre size	Fuel efficiency	Wet grip	External noise			
Tyre Size	group	performance	Measured (dB)	Group		
215/60 R 16	E	В	71	<b>((;-))</b>		
225/55 R 17	B-E	В	71	<b>((;-))</b>		
235/50 R 18	С	А	71	<b>((;-))</b>		
245/45 R 18	C-E	В	68-76	<b>(((+)))</b> − <b>)))</b>		
245/40 R 19	E	В	68	<b>((+1))</b>		
245/35 R 20	E	В	71	<b>((;-))</b>		
255/35 R 20	E	В	73	<b>((:~))</b>		

Tyre rating according to EU Regulation 1222/2009

# Fuel tank capacity

All models: 70 litres (15.4 gallons)

Comprehensive specifications and technical data is available in the PDF price/specification guide available at www.vauxhall.co.uk under 'Request a brochure'

# Performance, fuel economy, emissions and VED rates - Sports Tourer

	Performai (manufacturer's			Fuel economy mpg (litres/100km)#						Max. towing
	Wheel size (inches)	Maximum speed (mph)	Acceleration 0-62mph (sec)	Urban driving	Extra- urban driving	Combined figure	CO <sub>2</sub> emissions (q/km)#	Vehicle Ex First year rate	cise Duty* Standard rate	weights kg with brakes (w/o brakes)
Manual		· · · ·								
1.4i 140PS Turbo Start/Stop	16/18/19	124	11.5	37.7 (7.5)	58.9 (4.8)	48.7 (5.8)	136	£130	£130	1200 (750)
1.6i 170PS Direct Injection Turbo Start/Stop	18/19/20	133	9.8	34.9 (8.1)	51.4 (5.5)	43.5 (6.5)	152	£180	£180	1700 (750)
2.0i 250PS Direct Injection Turbo Start/Stop	19/20	152	7.8	28.2 (10.0)	47.9 (5.9)	38.2 (7.4)	174	£290	£205	1800 (750)
2.0CDTi 120PS Start/Stop ecoFLEX	16/17/18/19/20	118	12.4	60.1 (4.7)	80.7 (3.5)	72.4 (3.9)	104	£0	£20	1600 (750)
2.0CDTi 130PS	16/18/19	124	11.6	47.9 (5.9)	70.6 (4.0)	60.1 (4.7)	124	£0	£110	1600 (750)
2.0CDTi 140PS Start/Stop ecoFLEX	16/17/18/19/20	124	10.9	60.1 (4.7)	80.7 (3.5)	72.4 (3.9)	104	£0	£20	1600 (750)
2.0CDTi 170PS Start/Stop ecoFLEX Design/ SE/Tech Line	17	137	9.4	49.6 (5.7)	74.3 (3.8)	62.8 (4.5)	119	£0	£30	1800 (750)
2.0CDTi 170PS Start/Stop SRi	17	137	9.4	48.7 (5.8)	70.6 (4.0)	60.1 (4.7)	124	£0	£110	1800 (750)
2.0CDTi 170PS Start/Stop	18/19/20	137	9.4	48.7 (5.8)	70.6 (4.0)	60.1 (4.7)	124	£0	£110	1800 (750)
2.0CDTi 195PS BiTurbo Start/Stop	17/18/19/20	139	8.9	46.3 (6.1)	67.3 (4.2)	57.6 (4.9)	129	£0	£110	1700 (750)
Automatic										
1.6i 170PS Direct Injection Turbo	18/19/20	127	10.4	28.8 (9.8)	48.7 (5.8)	39.2 (7.2)	170	£290	£205	1700 (750)
2.0CDTi 163PS	17/18/19/20	130	10.1	39.2 (7.2)	64.2 (4.4)	52.3 (5.4)	143	£145	£145	1600 (750)
2.0CDTi 195PS BiTurbo	18/19/20	139	9.0	36.2 (7.8)	60.1 (4.7)	48.7 (5.8)	154	£180	£180	1700 (750)
Performance, fuel economy, emi	ssions and VI	ED rates –	Country To	urer						

Manual										
2.0CDTi 170PS Start/Stop FWD	18/19	137	9.4	48.7 (5.8)	70.6 (4.0)	60.1 (4.7)	124	£0	£110	1800 (750)
Automatic										
2.0CDTi 163PS FWD	18/19	130	10.1	39.2 (7.2)	64.2 (4.4)	52.3 (5.4)	143	£145	£145	1600 (750)
2.0CDTi 163PS 4X4	18/19	124	11.4	33.6 (8.4)	56.5 (5.0)	45.6 (6.2)	165	£180	£180	1900 (750)
2.0CDTi 195PS BiTurbo 4X4	18/19	130	9.9	31.7 (8.9)	53.3 (5.3)	42.8 (6.6)	174	£290	£205	1900 (750)

\* = Correct at time of publication. S/S = Start/Stop.

# = Official Government Test Environmental Data. Official EU-regulated test data is provided for comparison purposes and actual performance will depend on driving style, road conditions and other non-technical factors.

The **maximum towing weights** are based on the ability of the car. with two occupants of 75kg each, to restart on a 12% gradient, which is approximately 1 in 8.3, at sea level. At altitudes above 1500 metres, the engine output may drop with a corresponding reduction in towing capability. Any extra weight, such as luggage or additional passengers, should be deducted from the maximum towing weight. With a trailer fully loaded, **maximum noseweight** should not exceed 85kg. Always fit Vauxhall towing attachments and accessories available from your Vauxhall retailer. They are designed specifically for Vauxhall models and carry a 12-month guarantee.

# Trust Vauxhall

#### Company Car Driver 3 Day Test Drive Our free\* 3 Day Test Drive



programme is open to all Company Car Drivers which allows you to choose any model in the current Vauxhall line-up (excluding Ampera, all VXR models and Commercial Vehicles), with full insurance cover provided, to give you a meaningful length of time to make an informed decision about your next company car.

To book your free\* test drive just log on to www.vauxhall3dtd.co.uk or call 0870 240 4848\*\*



#### Fleet Customer Services

Our dedicated support services for fleet decision makers include factory demonstrators and information on whole life costs, company car taxation and finance.

For further information please call **0870 010 0651.** 

### E10 Fuel

E10 fuel is cleared for use in all petrol-engined Vauxhall vehicles excluding models with the 2.2 litre direct injection petrol engine (code Z22YH) used in Vectra, Signum and Zafira models. Owners of these vehicles should continue to use regular unleaded or premium unleaded petrol.

#### Proud Sponsor of Home Nations Football



#### For more information...

For a brochure on any Vauxhall model (up to a maximum of three per caller) or location of your nearest Vauxhall retailer please call 0345 600 1500.

Alternatively, details can be found on our website at **www.vauxhall.co.uk** 

#### Join us online:





Scan this QR code with your smartphone for more information. Don't forget to download a QR reader from your app store first.

\*The free 3 Day Test Drive programme is open to Company Car Drivers and excludes fuel and lubricants: congestion charges; parking and speeding fines and the £250 insurance excess (if applicable). It features a wide selection of models from the Vauxhall range (excluding Ampera, all VXR models and Commercial Vehicles and subject to availability). Drivers must be aged 25 years or over, have held a full driving licence for at least a year and hold a major redit card Vou will need to have your driving licence (and proof of identity (i.e. passport) where the driving licence is not a photocard licence). When your car is delivered. While every effort will be made to ensure that at least 3 days are provided for the test drive, this cannot always be guaranteed due to delivery and collection dates and timings. Available for UK Mainland only Terms and conditions apply. \*\*Telephone lines open Monday-Friday 900am to 5.00pm excluding Bank Holdays. Calls may be recorded or monitored for raulity and/0ch training purposes.

Every effort has been made to ensure that the contents of this publication were accurate and up-to-date at the time of publication (March 2015) Vauxhall vehicles are equipped with components manufactured by various General Motors operating units and outside suppliers. The Company reserves the right to alter specifications and withdraw products from sale without notice. Any such alterations will be notified to Vauxhall relaters at the earliest opportunity, please consult your local relatier for the latest information. The specifications detailed within this brochure are not necessarily applicable to alternative models such as Special Editions. Details of any such models will be contained in specific literature or found on the Vauxhall website. Please note that Vauxhall relaters are to the agents of General Motors UK Limited and are not authorised to bind the Company by any specific or implied understation. The shade that using provides adequate cover for additional filted options and accessories. Please note or literative provides adequate cover for additional filted options and accessories. Please note for liturative purposes only. As part of Vauxhall's policy of environmental care, this brochure is printed on paper manufactured using Elemental Chlorine Free pulps from specially formed, sustainable timber resources. All rights reserved. No part of this publication may be reproduced in any form or by any neases.

