NEW INSIGNIA

2014 Models Edition 1






VX_N_INS_20689

WELCOME TO A LIFETIME OF FORWARD THINKING



VX BPS 18774

1957 – The PA Cresta introduced Americana styling to the UK.





1984 – The MkII Astra introduced class-leading aerodynamic styling that still looks good today. The Formula Vauxhall Lotus ran a modified version of the Astra GTE's 2.0i 16v engine.





1903 – Forward thinking has been in our nature from the very start. The 6HP, our first ever car, had two forward gears. And no reverse.

VX_BPS_18773

1937 – The Vauxhall "10" H-type, the first British car to have integral construction.



1971 – The formation of Dealer Team Vauxhall (DTV). The track car was the precursor to our enormous success in touring car racing.

1922 – The Silver Arrow OE 30-98 was capable of speeds of over 100mph, this model was built for shipping magnate Sir Leonard Ropner to race at Brooklands.

Vauxhall

VX BPS 18772

2012 - The 'RAK e'. A radical looking electric concept car for the future. Our forward thinking continues.

1999 – The Zafira introduced the revolutionary Flex7® seating system inventing the seven-seat compact MPV.



2012 - Ampera. The first ever Extended-Range Electric Vehicle (E-REV) that redefined electric vehicle innovation



The world was a very different place in 1903 when

wheels. Six horsepower was considered pretty nippy.

And King Edward's face was still on the stamps. But for

us, one important thing hasn't changed: we started out

with a philosophy of Forward Thinking and, 110 years

later, it still motivates everything we do. Who knows

what innovations the next 110 years will bring?

Vauxhall made its first car. We steered with tillers, not

Scan this QR code with your smartphone for more information on the last 110 vears of Vauxhall innovation Don't forget to download a QR reader from your app store first



The Vauxhall Lifetime Warranty. There's one thing every owner of a new Vauxhall can rely on. We're so confident in Vauxhall quality and reliability that we are now able to offer a lifetime warranty. It's available to the first owner of all our new Vauxhall passenger cars and valid for the lifetime of the vehicle up to a maximum of 100,000 miles. So you've got year after year of carefree driving to look forward to...

> Please see back cover for full details of the Vauxhall Lifetime 100,000 mile warranty.



VX BPS 18779

1990 – The Calibra was the world's most aerodynamic production car.

1989 – The Lotus Carlton was the world's fastest production four-door saloon.













BEAUTIFUL TECHNOLOGY

Familiar yet unmistakably unique, the New Insignia range benefits from all new driver-focussed technology. Available in four distinct styles, there's an Insignia model to suit all drivers and budgets. And with innovative new technologies featuring both inside and under the bonnet, each new Insignia displays all the qualities and refinements you come to expect from Vauxhall. New to the range is the Country Tourer. A 4X4 with increased ground clearance and altogether tougher appearance.



Contents

Connectivity	18
Safety	20
Engines and transmissions	26
Chassis technology	28
Infotainment	30

Comfort and convenience
New Insignia range
Wheels and tyres
VXR styling
Accessories

Insignia VXR SuperSport	60
Colours	62
Trims	64
Specification	66





WHERE EXPECTATION MEETS REALITY

The New Insignia is the bold successor to the car that attracted over 40 industry awards. Inspired by its predecessor's outstanding credentials, this latest model raises the Insignia driving experience to a whole new level. Subtle yet impactful exterior styling changes together with a world best-in-class drag co-efficient of just Cd0.25* underline the Insignia's aerodynamic impression. Improved driver-focussed technology make the Insignia exceptional to drive, while our new 4X4 Country Tourer model can tackle city streets and country tracks whilst never looking out of place.

A responsive interface system transforms the way you and the car interact. The optional touch-pad or voice controlled infotainment systems make the interior a modern and interactive environment. And that's just the start. The powerful new tax-efficient engines – including a choice of diesel engines – deliver class-leading CO_2 emissions from as low as 98g/km. Blending power with premium styling both inside and out, these new refinements give the Insignia genuine road presence.

*ecoFLEX hatchback models.



EXCELLENCE. THE NEW STANDARD

Quality time begins every time you shut the door.

The Insignia's interior comfortably exceeds all expectations. The facia trims and seats are carefully tailored and textured in a rich variety of handpicked materials. When it comes to comfort, multi-adjustable ergonomic front seat options provide unparalleled levels of support, while electronic climate control lets you create the perfect climate. The driver-focussed environment is also enhanced by a sweeping instrument panel that flows seamlessly into the door panels, which features our new and intuitive digital information display.





TECHNOLOGY IN A FINER FORM

Connecting you to the world, our sophisticated infotainment systems bring your digital life into your car. Every New Insignia model benefits from Bluetooth® technology (including voice activation), USB connectivity and digital radio. Also new and positioned within the driver's immediate line of vision, the optional digital instrument cluster gives drivers immediate access to all the information they require, simply by glancing at the display.

Upgrade to one of two optional IntelliLink units and you can connect with your car in a whole new way. With the Touch R700 IntelliLink or the Navi 900 IntelliLink with built-in satellite navigation, you can use IntelliLink to select your favourite music and make calls at the touch of the screen or swipe of our first ever in-car touch-pad facility. You can also personalise the home screen – putting you fully in control of your driving and entertainment environment.









ENGINEERED TO MOVE MILES

Supreme efficiency. Maximum performance. Appealing to the heart as well as the head, the new Insignia engines provide a dynamic driving experience without sacrificing fuel economy and tax-efficiency. The new 120PS and 140PS 2.0CDTi ecoFLEX turbo diesel engines epitomise this belief with class-leading CO_2 emissions from just 98g/km for hatchback models. Optional FlexRide, the fully adaptable chassis control system, adapts to the driving situation and allows you to choose from three distinct driving modes. Sport, for a hands-on agile feel: Tour for a softer, more cosseted ride for longer journeys and Normal, which delivers a naturally well-balanced ride.

For business users, New Insignia combines highly competitive Whole Life Costs – comprising excellent mpg figures, lower CO_2 emissions, keen P11D values and low Benefit-in-Kind tax rates, with an impressive range of almost 1200 miles.


Company car drivers can experience New Insignia for themselves via our 3 Day Test Drive programme. Please see back cover for more details.



www.vauxhall3dtd.co.uk

THE END OF THE END OF THE ROAD

When tarmac turns to turf, the Country Tourer is ready. A powerful 4X4, it's built to tackle both urban and rural environments alike. The increased ground clearance and all-round tough appearance add to the Country Tourer's appeal. The ride and handling are equally impressive thanks to the state-of-the-art electronically controlled 4X4 drivetrain which, combined with an electronic limited-slip differential and the highly responsive FlexRide, offer improved handling and stability in all conditions. Choose between two powerful yet highly efficient turbo-diesel engines. A 2.0CDTi BiTurbo, producing 195PS and 400Nm of torque and a 2.0CDTi with 163PS and up to 350Nm of torque – more than enough to tackle big off-road adventures and long road trips, alike.









NOTHING LEFT TO CHANCE

The smarter your senses, the smoother your trip. The New Insignia puts the next generation of driver aids and safety systems at your fingertips. Intelligent driver assistance features combined with a dynamic chassis rapidly adapt and respond to assist you in any driving situation. Proactive radar-based safety systems and the innovative front camera system combined with an advanced park assist system alert you to previously hidden or unexpected dangers. Your confidence and awareness will also be boosted by the power and efficiency of the new 120/140PS ecoFLEX diesel engines with CO₂ emissions as low as 98g/km.



CONNECTED BY INTELLIGENCE

Advanced multimedia technologies break down the barriers between car, driver and the digital world. Standard across the Insignia range, improved infotainment systems include a 4.2-inch central colour display, digital radio, Bluetooth[®] and USB connectivity.

Upgrade to the Touch R700 IntelliLink unit and you can connect to and access content from your smartphone or tablet computer – all displayed on the 8-inch touch-screen colour display. The unit can also be operated via the steering wheel controls or by voice recognition. And as you'd expect from such an advanced system, you can also personalise your display screen with selected apps from your mobile or tablet device* and FM or digital radio stations.

With the Navi 900 IntelliLink unit additional features include a highly advanced satellite navigation system. Complete with 3D map visualisation and one-shot voice commands for navigation, phone calls and audio track choice. This upgrade also features an intelligent touch-pad with handwriting recognition facility providing unparalleled functionality and a lane guidance system for added driver and passenger safety. Turn to pages 30-33 for more information.

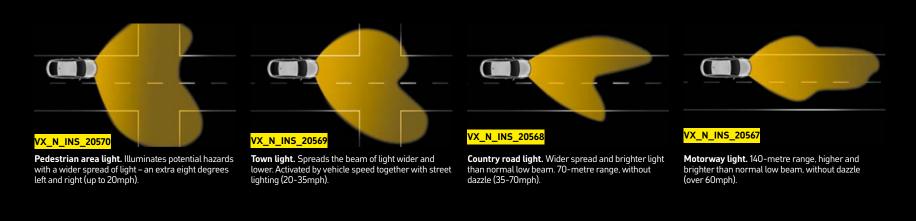




HEADLIGHTS WITH FORESIGHT



The New Insignia can be equipped with the very latest bi-xenon Adaptive Forward Lighting Plus (AFL+) headlight system as an option. This uses a front-mounted camera, rain sensor and steering angle input to improve visibility and safety by automatically adjusting the strength of your headlights to suit different speeds, manoeuvres, weather conditions and traffic situations.





VX_N_INS_20566

Adverse weather light. Wiper or rain sensor activated for better vision in bad weather conditions (up to 45mph).

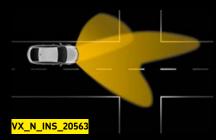


VX_N_INS_20565

High beam assist. Automatically switches from high to low beam as it detects vehicles ahead or oncoming. In addition, high beam boosts the range and brightness of your headlights by up to 15% (over 25mph).




Dynamic curve light. Activated by steering angle and speed, the headlights swivel up to 15 degrees into the bend (any speed).



Static cornering light. Spreads light 90 degrees to the left or right to help you see better around corners (up to 25mph, also when reversing).

INTELLIGENCE ON BOARD

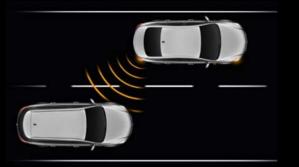
Technology that looks out for you. Modern driving conditions place unique demands on the driver. With this in mind, New Insignia offers a comprehensive array of assistive technology options – designed to keep you fully in control, whatever the situation. Adaptive cruise control with speed limiter function helps maintain a set distance to the car ahead. In addition to the highly praised front camera system, New Insignia breaks fresh ground with three additional radar-based systems: lane change alert, side blind spot alert and rear cross traffic alert. All three systems are available as part of the optional Park and Go Technology Pack.



Rear cross traffic alert. As you reverse the car in a tricky parking situation this system detects vehicles approaching from the rear and side of your New Insignia. The car's speakers then emit an audible warning signal on the relevant side of the car while an icon appears on one side of the centre console display. Lane change alert. This new feature monitors the lanes either side of your vehicle. If you indicate to change lanes, a symbol flashes in the appropriate door mirror to warn of any fast-approaching vehicles you may not have seen.

Adaptive cruise control with forward collision alert and collision imminent braking. Available in conjunction with front camera system, is an advanced, proactive version of conventional cruise control for preventing bumper-to-bumper collisions in moving traffic. Active above walking speeds, it uses a powerful radar sensor to maintain your chosen distance to the vehicle in front by controlling the accelerator and brakes automatically. On automatic models it can even stop and assist you in pulling away in bumper-to-bumper traffic. The system also incorporates forward collision alert with integrated collision imminent braking. If you approach slower-moving vehicles too fast, the system triggers visual and audible warnings and gently applies the brakes – and makes them more sensitive to increase the strength of your braking.

VX_N_INS_20263



Side blind spot alert. This system helps prevent a potential collision with a vehicle in the lane either side of the car by continuously monitoring both blind spots. If a vehicle enters one of those blind spots, a warning light flashes in the relevant door mirror. If you indicate to change lanes, a warning sound alerts you to the potential danger.



Front camera system

1. Traffic sign recognition. This clever feature makes sure you're constantly made aware of speed limits, even temporary ones. It continually monitors road signs, and gives you a warning if you unintentionally stray over the limit. It can even read and display motorway electronic signs related to speed limits like rain or snow warnings.

Lane departure warning. This system uses the front camera system to recognise lane marking lines. If the vehicle leaves its lane without you signalling, an audible warning sound is given. This helps prevent potential accidents and makes you aware of your concentration levels or tiredness.

Following Distance Indication (FDI) and Forward Collision Alert (FCA). FDI constantly shows the distance (in seconds) to the leading vehicle on the instrument panel, helping you to maintain a safe distance. In addition, FCA (active at speeds above 25mph) warns you visually and audibly if you approach a slower-moving vehicle too closely. All of these features are available as part of the front camera system, optional at extra cost on all New Insignia models.



SAFETY FIRST, SECOND AND THIRD

Every New Insignia model is more than capable of protecting you and your family in the event of an emergency. A number of carefully positioned airbags instantly react for your protection. While aids like steering wheel mounted controls and optional advanced park assist proactively help prevent accidents to make driving as comfortable, convenient and safe as possible.



1. Advanced park assist. This clever system will not only detect a suitably sized parking space, but with the help of graphics and acoustic signals it will tell you how far backwards and forwards to drive and even show you how far to turn the wheel. Simply work the accelerator, choose first or reverse gear, and steer. The result, perfect parallel parking every time whils staying in complete control.

2. Rear-view camera. Mounted above the number plate. The optional rearview camera provides a clear view of the area behind the car. A high-res display and scaled grid provide a useful point of reference when reversing to make parking easier.



5 stars for safety. The Insignia was awarded the maximum possible NCAP 5-star safety rating. The award takes into account four crucial aspects of overall safety: adult and child protection features such as full airbag coverage or ISOFIX, pedestrian safety and safety assistive technologies.



POWER WITHOUT COMPROMISE

Purposeful and extremely efficient. New Insignia engines provide conclusive proof that you can enjoy a dynamic driving experience without sacrificing fuel efficiency and tax performance. Our new 120PS and 140PS 2.0CDTi ecoFLEX turbo diesel engines epitomise this belief. With class-leading CO₂ emissions of just 98g/km for hatchback models – and a Benefit-in-Kind rate of just 14% – these outstanding units deliver rapid acceleration and serious amounts of torque, yet boast a combined

FUEL ECONOMY AND EMISSIONS																
Engines	CO ₂ emissions (g/km)#			Fuel economy combined (mpg) [#]				Vehicle range (miles)				Benefit-in-Kind rate (2013/14 tax year)*				
	Hatchback	Saloon	Sports Tourer	Country Tourer	Hatchback	Saloon	Sports Tourer	Country Tourer	Hatchback	Saloon	Sports Tourer	Country Tourer	Hatchback	Saloon	Sports Tourer	Country Tourer
Diesel																
2.0CDTi (120PS) ecoFLEX Start/Stop manual	98	-	104	-	76.3	-	72.4	-	1175	-	1115	-	14%	-	15%	-
2.0CDTi (130PS) manual	119	119	124	-	62.8	62.8	60.1	-	967	967	925	-	18%	18%	19%	-
2.0CDTi (130PS) automatic	139	-	-	-	53.3	-	-	-	820	-	-	-	22%	-	1	-
2.0CDTi (140PS) ecoFLEX Start/Stop manual	98	-	104	-	76.3	-	72.4	-	1175	-	1115	-	14%	-	15%	-
2.0CDTi (163PS) ecoFLEX Start/Stop manual	114	114	119	-	65.7	65.7	62.8	-	1011	1011	967	-	17%	17%	18%	-
2.0CDTi (163PS) automatic	140	140	149	-	53.3	53.3	50.4		821	821	776	-	23%	23%	24%	-
2.0CDTi (163PS) 4X4 Start/Stop manual	-	-	-	147	-	-	-	50.4	-	-	-	776	-	-	-	24%
2.0CDTi (163PS) 4X4 automatic	-	-	-	169	-	-	-	44.1	-	-	-	679	-	-	1	28%
2.0CDTi BiTurbo (195PS) Start/Stop manual	125	-	129	-	60.1	-	57.6	-	925	-	887	-	20%	-	20%	-
2.0CDTi BiTurbo (195PS) automatic	149	-	154	-	50.4	-	48.7	-	776	-	750	-	24%	-	25%	-
2.0CDTi BiTurbo (195PS) 4X4 automatic	-	-	-	174	-	-	-	42.8	-	-	-	659	-	-	-	29%
Petrol																
1.8i VVT (140PS) manual	164	-	-	-	40.4	-	-	-	622	-	-	-	24%	-	1	-
1.4i VVT Turbo (140PS) Start/Stop manual	123	-	131	-	54.3	-	50.4	-	836	-	776	-	16%	1	18%	-
1.6i SIDI Turbo (170PS) Start/Stop manual	139	-	146	-	47.9	-	45.6	-	737	-	702	-	19%	-	21%	-
1.6i SIDI Turbo (170PS) automatic	155	-	159	-	42.8	-	41.5	-	659	-	639	-	23%	-	23%	-
2.0i SIDI Turbo (250PS) Start/Stop manual	169	-	174	-	39.2	-	38.2	-	603	-	588	-	25%	-	26%	-
2.0i SIDI Turbo (250PS) automatic	186	-	189	-	35.8	-	34.9	-	551	-	537	-	29%	-	29%	-

#Official Government Test Environmental Data. Official EU-regulated test data is provided for comparison purposes and actual performance will depend

on driving style, road conditions and other non-technical factors.

*Taxation information for guidance only. Please take professional advice on your own tax position.

- Body style and engine combination not available.





fuel consumption figure of over 76mpg. From a business perspective, New Insignia engines combine highly competitive Whole Life Costs – comprising excellent mpg figures, lower CO₂ emissions, keen P11D values and low Benefit-in-Kind tax rates - with an impressive mileage range of almost 1200 miles. Choice is a key factor, with everything from an exceptional new 1.6 litre SIDI petrol unit producing 170PS and 260Nm of torque to a range of refined and revised turbo diesels. All models combine flexible performance with outstanding economy and plenty of power in reserve; many models feature our proven Start/Stop system which can help save fuel when you're stuck in traffic. Efficient six-speed transmissions are standard across the range with a choice of manual and automatic units available.









1. Electronic Limited Slip Differential (eLSD). Fitted to the rear of all Country Tourer models this technology offers even more benefits when pulling away on loose or uneven terrain. By sensing which rear wheel has the most grip, eLSD can transfer more torque to the wheel most able to utilise it. Up to 50% of the rear axle torque can be transferred between the rear wheels, increasing stability and providing more traction when it's needed most.

2. FlexRide Continuous Damping Control. Sport or Tour? The touch of a button changes the whole driving dynamics to taut sporting excitement or relaxed long distance cruising. Using continuous damping control technology, FlexRide automatically adjusts the damper settings in real time. Select Sport mode and the system instantly sharpens the steering response, throttle input and automatic transmission (when fitted) and stiffens the dampers to ensure optimum road contact. In 'Tour' mode, it adjust the damper settings, enhancing the overall ride comfort for smoother, straight-line driving.

As well as on Country Tourer models, the FlexRide system is also standard on all 2.0i SIDI Turbo and 2.0CDTi BiTurbo models and optional at extra cost on certain other models.

FLUID TORQUE TRANSFER. GRIP LIKE GLUE

New Insignia Country Tourer features Adaptive 4X4 with FlexRide.

A permanent four-wheel drive system, which automatically distributes drive from the front to the rear wheels as conditions demand. The result? Maximum traction for smooth, strong acceleration whatever the terrain. Country Tourer drivers can choose between two powerful yet highly efficient turbo diesel units: a 2.0CDTi BiTurbo, producing 195PS and 400Nm of torque and a 2.0CDTi with 163PS and up to 350Nm of torque. The combination of permanent four-wheel drive with low end diesel flexibility and an increased ground clearance ensures that the Country Tourer can tackle both urban and country challenges with ease.





CONNECT TO WHAT COUNTS

The New Insignia range benefits from our most advanced infotainment options ever. Bluetooth[®] connectivity, USB port and digital radio are just a few of the features that come as standard on all Insignia models. Ultra modern optional IntelliLink technology gives you fast, effortless and hands-free access to digital entertainment on an 8-inch colour touch-screen.

By upgrading to the Touch R700 IntelliLink* or the Navi 900 IntelliLink** you can connect with your digital life like never before. With each unit it's easy to playback video and audio files via Bluetooth® from your preferred choice of digital media, make and receive calls hands-free and add selected apps⁺ or radio stations to the home screen. The Navi 900 IntelliLink (illustrated right), complete with satellite navigation, understands one-shot voice commands and comes with an industry leading touch-pad for a truly interactive experience.

*Optional at extra cost on all models except Tech Line. ** Standard on Tech Line models. *From January 2014.









VX_N_INS_20680

1. High quality audio. Standard on all models, the R400 Colour audio unit features a CD player, FM and digital radio for improved sound quality and a wider range of stations. All of which are displayed on the clear and concise 4.2-inch colour screen.

2. Voice recognition. With the Touch R700 IntelliLink you can access all the information you need through touch-screen technology or voice activation. You can choose your music, make calls from your address book and stream audio via Bluetooth®-enabled devices – so you can keep your eyes on the road at all times. When you're not on the move, video playback allows you to watch your favourite videos on the 8-inch colour screen.





VX_N_INS_20681

3. 4. Navigation made easy. The Navi 900 IntelliLink follows suit but also understands one-shot voice commands for destination input. The standard touch-pad facility responds to the familiar one-, two-, and three-finger swipe movements used on contemporary laptops. Enter or browse destinations by letter using the handwriting recognition facility, or press the back button to access the previous screen.



Digital information at your fingertips. The availability of enhanced communications options available on New Insignia provide a seamless link to your business and leisure worlds, creating a truly interactive travelling environment.

THE FOCUS OF ATTENTION

Bespoke instrumentation. Depending which infotainment system you select, you can personalise both the intuitive digital instrument display and the optional IntelliLink screen. Designed to work seamlessly with next-generation in-car hardware like the optional Touch R700 IntelliLink or Navi 900 IntelliLink, personalisation is as easy as picking a new desktop wallpaper. The whole system is compatible with external SD cards and CDs, plus all the widely used portable digital devices via USB, Aux-in or Bluetooth[®]. iOS, Windows Mobile or Android, smartphone or tablet. If it connects in your home, the chances are it'll connect in your car.*

*The majority of phones. MP3 players and tablets can be connected by either Bluetooth®, USB connection or aux-in. Please note you may need to change your connection method (i.e. from Bluetooth® to USB cable) if you want to access another function on your device. Certain operations with certain devices may require special leads.









1. 4.2-inch (10.7cm) colour driver information display. The standard size screen available in the Insignia range, the 4.2-inch high quality display allows you to view your music files and phone contacts. It's also where you view driver assistance functions including the front camera, radar-based safety systems and satellite navigation too, when fitted.


2. BOSE® sound system. Take your seats in a portable concert hall. The optional 8- or 9-speaker system delivers unprecedented performance, immersing you and your passengers in world-class surround sound. The aural experience is astonishing, front and rear.

3. 4. 8-inch (20cm) digital driver instrument display.** With the optional 8-inch digital cluster your instrument display can be configured to view in two distinct modes – Sport or Tour. 'Sport' mode (image 3) displays a traditional needle-style display with vehicle information including trip computer data. The 'Tour' mode (image 4) displays a digital read-out of your speed together with audio data, such as the current track or the radio station that you are listening to. When travelling abroad the display can be changed to km/h. For models fitted with the optional FlexRide system, the display can be synchronised with the driving mode.

**8-inch digital driver instrument display is optional at extra cost on all models in combination with the Touch R700 and Navi 900 IntelliLink infotainment systems.

FREQUENT TRAVEL HAS ITS PRIVILEGES

Business or pleasure, the New Insignia caters for both. From an extensive luggage allowance to tailored materials and personalised seat adjustment, every feature has been specifically designed to get you through your day.



Standard on Limited Edition, SRi, SRi VX-Line, optional on all other models except Energy (optional Brandy Nappa seats illustrated).

2. High-capacity boot. Every New Insignia has been designed with both style and practicality in mind. The saloon and hatchback can hold an impressive 500 or 530 litres respectively with the rear seats in place while Tourer models offer up to 1530 litres with the rear seats folded.

1. Driver's ergonomic sports front seat. The New Insignia's orthopaedic sports front driver's seat adjusts to suit the driver's posture, by letting you fine-tune the lumbar cushion separately in four directions, to give your lower back extra support where you need it most. The driver's seat is adjustable in eight different ways and the front seat cushion extends forward to take the load off tired legs on long trips.

and take or make phone calls using the Bluetooth® facility.

3. Steering wheel mounted audio controls. Control your multi-media devices and keep your hands where you need them. The steering wheel mounted audio controls not only let you adjust the volume but skip tracks, change radio stations





MEET THE NEW GENERATION

The New Insignia range is our most characterful, efficient and technologically advanced to date. The tax-efficient engines on the Design and Tech Line models will be particularly appreciated by business users as they produce as little as 98g/km. It's also the most varied. Choose from saloon, hatchback or Sports Tourer models. A key element of the new range is choice. There are nine trim levels – Design, Energy, Limited Edition, SRi, SRi VX-Line, SE, Tech Line, Elite and Country Tourer – each with its own character and specification.





DESIGN

Hatchback/Saloon/Sports Tourer

A well equipped cost effective solution for the company car driver with excellent tax-efficient credentials.

Standard features include:

- 16-inch alloy wheels (excluding 2.0CDTi (163PS) and 2.0CDTi (120/140PS) Sports Tourer models)
- 17-inch 7-spoke alloy wheels (2.0CDTi (163PS) and
- 2.0CDTi (120/140PS) Sports Tourer models only)
- Digital radio
- Bluetooth[®] connectivity

- USB connection and aux-in socket
- CD/MP3 CD player/stereo radio
- LED daytime running lights
- Leather-covered steering wheel
- Cruise control Trip computer
- Electric four-way lumbar adjustment on driver's seat
- Electric height-adjustable driver's seat



- Remote control security alarm
- Remote control central deadlocking
- Electronic climate control
- Automatic lighting control
- Electrically operated front windows
- Electrically adjustable/heated door mirrors
- Reach- and rake-adjustable steering wheel

Diesel Engines	Insurance groups (ABI)
2.0CDTi (120PS) ecoFLEX Start/S	top** 15E
2.0CDTi (130PS)	16E
2.0CDTi (130PS) automatic*	16E
2.0CDTi (140PS) ecoFLEX Start/S	top** 18E
2.0CDTi (163PS) ecoFLEX Start/S	top 20E
2.0CDTi (163PS) automatic**	20E

Petrol Engines	Insurance groups (ABI)
1.8i VVT (140PS)*	14E
1.4i VVT Turbo (140PS) Start/Stop**	15E
*Hatchback models only. **Hatchback and Sports Tourer models only.	



2.0CDTi (163PS) model illustrated features dual-zone climate control, FlexRide, advanced park assist and Carbon Flash two-coat metallic paint, optional at extra cost.




Company car drivers can experience Insignia Design for themselves via our free 3 Day Test Drive programme. Please see back cover for more details.





Hatchback/Sports Tourer

Features over and above Design include: • 18-inch 10-twinspoke alloy wheels



Diesel Engines	Insurance groups (ABI)
2.0CDTi (120PS) ecoFLEX Start/Sto	op 16E
2.0CDTi (130PS)	16E
2.0CDTi (130PS) automatic*	16E
2.0CDTi (140PS) ecoFLEX Start/Sta	op 19E
2.0CDTi (163PS) ecoFLEX Start/Sto	op 20E
2.0CDTi (163PS) automatic	20E

Petrol Engines	Insurance groups (ABI)
1.8i VVT (140PS)*	15E
1.4i VVT Turbo (140PS) Start/Stop	15E
+11 - 1 - 1 - 1	

Hatchback models only.



Model illustrated features Flip Chip Silver two-coat metallic paint, optional at extra cost.

LIMITED EDITION

Hatchback/Sports Tourer

Features over and above Design include:

- 18-inch bi-colour alloy wheels
- VXR Styling Pack comprising:

Body-colour front lower spoiler, side sills, rear lip spoiler (not available on Sports Tourer) and rear lower skirt

• VX-Line leather-covered electrically heated sports steering wheel

- VX-Line leather-covered gear knob (manual models only)
- Driver's ergonomic sports seat with extendable seat cushion Sports pedals
- Electrically heated sports front seats
- Front and rear parking distance sensors
- Front fog lights High-pressure headlight washers
- Visible single exhaust tailpipe (excluding 1.8i VVT)



Diesel Engines	Insurance groups (ABI)
2.0CDTi (120PS) ecoFLEX Start/Sta	op 16E
2.0CDTi (130PS)	17E
2.0CDTi (130PS) automatic*	17E
2.0CDTi (140PS) ecoFLEX Start/St	op 19E
2.0CDTi (163PS) ecoFLEX Start/Sta	op 21E
2.0CDTi (163PS) automatic	21E

Petrol Engines	Insurance groups (ABI)
1.8i VVT (140PS)*	15E
1.4i VVT Turbo (140PS) Start/Stop	16E
+11 - 1 - 1 - 1	

*Hatchback models only.



Model illustrated features Touch R700 IntelliLink infotainment system, FlexRide, advanced park assist and Summit White brilliant paint, optional at extra cost.

SRi

Hatchback/Saloon/Sports Tourer

Features over and above Design include:

- 17-inch 7-spoke alloy wheels
- Lowered and uprated sports suspension
- Sports pedals
- Leather-covered sports steering wheel
- Driver's ergonomic sports seat with extendable seat cushion
- Visible dual branch exhaust tailpipes (2.0CDTi BiTurbo)
- Front fog lights
- Electrically operated rear windows
- Dark-tinted rear glass
- FlexRide (2.0CDTi BiTurbo)

Insurance groups (ABI)
/Stop* 15E
16E
/Stop* 19E
/Stop 20E
20E
Stop* 24E

Petrol Engines	Insurance groups (ABI)
1.8i VVT (140PS)**	14E
1.4i VVT Turbo (140PS) Start/S	top* 15E

*Hatchback and Sports Tourer models only. **Hatchback models only.



Model illustrated features Touch R700 IntelliLink infotainment system, FlexRide, front camera system, Sight and Light Pack and Silver Lake two-coat metallic paint, optional at extra cost.

VX_N_INS_20434



SRi VX-LINE

Hatchback/Sports Tourer

Features over and above SRi include:

- 19-inch atomic alloy wheels
- VXR Styling Pack comprising: Body-colour front lower spoiler, side sills, rear lip spoiler (not available on Sports Tourer) and rear lower skirt
- VX-Line leather-covered sports steering wheel
- VX-Line leather-covered gear knob (manual models only)
- Visible single exhaust tailpipe (excluding 2.0i SIDI Turbo/2.0CDTi BiTurbo)
- Visible dual branch exhaust tailpipes (2.0i SIDI Turbo/2.0CDTi BiTurbo)

Diesel Engines	Insurance gr	oups (ABI)
2.0CDTi (120PS) ecoFLEX S	Start/Stop	16E
2.0CDTi (130PS)		16E
2.0CDTi (140PS) ecoFLEX S	Start/Stop	19E
2.0CDTi (163PS) ecoFLEX S	Start/Stop	20E
2.0CDTi (163PS) automatic		20E
2.0CDTi BiTurbo (195PS) St	tart/Stop	24E
Petrol Engines	Insurance gr	oups (ABI)
1.4i VVT Turbo (140PS) Star		15E
2.0i SIDI Turbo (250PS) Sta	irt/Stop	26E

26E

*Hatchback models only.

2.0i SIDI Turbo (250PS) automatic*



Power Red two-coat solid paint model illustrated features Touch R700 IntelliLink infotainment system, Sight and Light Pack, FlexRide, front and rear parking distance sensors, optional at extra cost.



SE Hatchback/Saloon/SportsTourer

Features over and above Design include:

- 17-inch 7-spoke alloy wheels
- Height-adjustable rear seat centre head restraint
- Electrically operated rear windows
- Rain-sensitive windscreen wipers
- Automatic lighting control with tunnel detection

- Anti-dazzle rear-view mirror
- Chrome-effect side window surround



Diesel Engines	Insurance groups (ABI)
2.0CDTi (120PS) ecoFLEX Start/Sta	op* 15E
2.0CDTi (130PS)**	16E
2.0CDTi (140PS) ecoFLEX Start/St	op* 19E
2.0CDTi (163PS) ecoFLEX Start/Sta	p 20E
2.0CDTi (163PS) automatic*	20E

Petrol Engine 1.4i VVT Turbo (140PS) Start/Stop*

Insurance groups	(ABI)
	15E

*Hatchback and Sports Tourer models only. **Hatchback models only.



Model illustrated features Touch R700 IntelliLink Infotainment system, touch-pad controller, dual-zone electronic climate control, FlexRide and Sovereign Silver metallic paint, optional at extra cost.



TECH LINE

Hatchback/Sports Tourer

New Insignia Tech Line offers drivers more of the features their company car whilst minimising their tax position.

Features over and above Design include:

- Navi 900 IntelliLink sat nav system with touch-screen and touch-pad control
- 17-inch 7-spoke alloy wheels
- Anti-dazzle rear-view mirror
- Automatic lighting control with tunnel detection
- Rain-sensitive windscreen wipers

- Electrically operated rear windows
- Chrome-effect side window surround



Diesel Engines	Insurance groups (ABI)
2.0CDTi (120PS) ecoFLEX Start,	/Stop 15E
2.0CDTi (140PS) ecoFLEX Start	/Stop 19E
2.0CDTi (163PS) ecoFLEX Start,	/Stop 20E
2.0CDTi (163PS) automatic	20E

|--|

Insurance groups (ABI)

15E

1.4i VVT Turbo (140PS) Start/Stop



Model illustrated features 8-inch digital instrument cluster, dual-zone electronic climate control, FlexRide and Asteroid Grey two-coat pearlescent paint, optional at extra cost.



Company car drivers can experience Insignia Tech Line for themselves via our free 3 Day Test Drive programme. Please see back cover for more details.



Features over and above SE include:

- Dual-zone electronic climate control
- 18-inch 5-twinblade alloy wheels
- Front and rear parking distance sensors
- Front fog lights
- Intelligent AFL with high-pressure headlight washers
- Leather trim with heated front seats
- Eight-way electrically adjustable driver's seat with memory

- Electric height and lumbar adjustment for front passenger's seat
- FlexRide (2.0i SIDI Turbo/2.0CDTi BiTurbo)
- Visible dual branch exhaust tailpipes (2.0i SIDI Turbo/2.0CDTi BiTurbo)
- Electrically foldable door mirrors
- Dark-tinted rear glass (Sports Tourer models only)



Diesel Engines		ce groups (ABI)	Petrol Engines	Insurance groups	(ABI)
2.0CDTi (120PS) ecoFLEX Star	t/Stop*	16E	1.4i VVT Turbo (140PS) Sta	rt/Stop*	15E
2.0CDTi (140PS) ecoFLEX Star		19E	1.6i SIDI Turbo (170PS) Sta	rt/Stop*	20E
2.0CDTi (163PS) ecoFLEX Star	rt/Stop	20E	1.6i SIDI Turbo (170PS) auto	omatic*	20E
2.0CDTi (163PS) automatic*		20E	2.0i SIDI Turbo (250PS) Sta	art/Stop*	26E
2.0CDTi BiTurbo (195PS) autor	natic*	24E	2.0i SIDI Turbo (250PS) au	tomatic*	26E

* Hatchback and Sports Tourer models only.



Model illustrated features Navi 900 IntelliLink infotainment system, FlexRide, front camera system, advanced park assist, Sport Seats Leather Pack and Emerald Green two-coat pearlescent paint, optional at extra cost.

COUNTRY TOURER

Features over and above SE include:

- Adaptive 4X4
- FlexRide
- Increased ground clearance
- 18-inch diamond-cut bi-colour alloy wheels
- Anthracite wheel arch and side sill extensions

- Front and rear bumpers incorporating silver-effect skid plates
- Silver-effect roof rails
- Tyre pressure monitoring system
- Intelligent AFL with high-pressure headlight washers
- Front fog lights



- Front and rear parking distance sensors
- Visible dual branch exhaust tailpipes (2.0CDTi BiTurbo (195PS)
- Dark-tinted rear glass

Diesel Engines	Insurance groups (ABI)
2.0CDTi (163PS) Start/Stop 4X4	20E
2.0CDTi (163PS) automatic 4X4	20E
2.0CDTi BiTurbo (195PS) automat	tic 4X4 23E



Model illustrated features Touch R700 IntelliLink Infotainment system, dual-zone electronic climate, advanced park assist, adaptive cruise control and Aurum Green two-coat metallic paint, optional at extra cost.



WHEELS AND TYRES

Rounding off. A distinctive set of alloy wheels provide the perfect finish to any model and New Insignia doesn't disappoint. There's a choice of designs for almost every model including 20-inch options on some variants.

STANDARD WHEELS AND TYRES



16-inch alloy wheels 215/60 R 16 tyres.





17-inch 7-spoke alloy wheels 225/55 R 17 tyres.



18-inch 10-twinspoke alloy wheels 245/45 R 18 tyres.

LIMITED EDITION



18-inch bi-colour alloy wheels 245/45 R 18 tyres.



19-inch atomic alloy wheels 245/40 R 19 tyres.



18-inch 5-twinblade alloy wheels 245/45 R 18 tyres.



18-inch bi-colour diamond-cut alloy wheels 235/50 R 18 tyres.

Please note: An emergency tyre inflation kit is standard on all New Insignia models in lieu of a spare wheel. A full-size 17-inch steel spare wheel and tyre is available on most models as an extra-cost option. Not with VXR Styling Pack or 19-inch or 20-inch alloy wheels.

*Not available on 2.0CDTi (163PS) or 2.0CDTi (120/140PS) Sports Tourer models. **2.0CDTi (163PS) and 2.0CDTi (120/140PS) Sports Tourer models only. *Optional at extra cost. **2.0CDTi (120PS/140PS) ecoFLEX Start/Stop models are supplied with all-weather tyres. #2.0CDTi BiTurbo (195PS) Country Tourer models only. *Available as part of Plus Pack.

OPTIONAL WHEELS AND TYRES⁺



17-inch Structure wheels 225/55 R 17 tyres.



SRi⁺⁺

VX_N_INS_20226_PXR

18-inch 5-twinblade alloy wheels 245/45 R 18 tyres.

LIMITED EDITION



19-inch atomic alloy wheels 245/40 R 19 tyres.

SRi/COUNTRY TOURER#



19-inch turbine alloy wheels 245/40 R 19 tyres.

SRi/SRi VX-LINE



20-inch bi-colour alloy wheels 245/35 R 20 tyres.



18-inch 10-twinspoke alloy wheels 245/45 R 18 tyres.



19-inch 10-spoke alloy wheels 245/40 R 19 tyres.



20-inch multi-spoke alloy wheels 245/35 R 20 tyres.



VX_N_INS_20525

1. VXR Styling Pack. The VXR Styling Pack was specifically designed to complement perfectly the cars design. Body-colour front spoiler, side sills, rear lip spoiler (not Sports Tourer models) and rear lower skirt, plus a visible single or dual-branch exhaust tailpipe(s)* (excluding 1.8i VVT) adds extra presence to an already visually striking car. The Limited Edition and SRi VX-Line models feature the VXR Styling Pack as standard.

VXR STYLING

VXR styling products allow you to connect with the performance and excitement at the heart of the VXR brand. Inspired by those same values, we have created a definitive line-up of VXR styling products that will add a degree of individuality to any New Insignia.

Elite model illustrated features Touch R700 IntelliLink, VXR Styling Pack and Summit White brilliant paint, optional at extra cost.

SRi model illustrated features Adaptive Forward Lighting, 20-inch bi-colour alloy wheels, VXR Styling Pack and Summit White brilliant paint, optional at extra cost.

*Depending on engine variant.



ACCESSORIES

The New Insignia was created to satisfy the most demanding of drivers. Quality, comfort and technical specifications are the best they've ever been. Should you wish to add a touch of individuality to your Insignia, Vauxhall offers an exhaustive range of dedicated accessories to help you do just that.

Whatever your reason to accessorise, there's certain to be a Genuine Vauxhall Accessory with your name on it, ready to be fitted by trained Vauxhall professionals. We've featured here just a small selection of what's available, so please check with your Vauxhall retailer for New Insignia accessory information, or visit our website at www.vauxhall.co.uk/accessories



VX_N_INS_20685









1. Bicycle carrier. This sturdy towbar-mounted carrier is easy to attach and takes up to two bikes, with an extension available for a third bike if need be. Tilt it to the side with one hand to access the boot.

2. Thule roof box and base carrier. A wide range of Thule roof boxes are available to fit the base carrier system.

3. Rigid cargo liner. When you have lots of little items to load, this made-to-measure liner is a must. It lets you lift everything in and out in one go, and the edge has a lip which helps keep the loadspace stain-free even if liquids accidentally spill.

4. Privacy shades. Keep the Insignia interior cooler on long trips in hot weather and protect passengers and possessions from prying eyes.

5. Slide-out loadspace floor extension. This clever accessory extends the loadspace of the Sports or Country Tourer out over the bumper so you can load heavy objects without leaning forward and potentially straining your back. Simply place up to 120kg of luggage on the extension then push it back into the boot.



VX_VXR_20687



1. Oozing with style. New Insignia VXR SuperSport offers maximum comfort in its dynamic sporting interior. Recaro sports front seats, VXR gear knob and floor mats compliment the VXR's impressive interior styling and sporting heritage.

2. Take control. Navi 900 IntelliLink lets you take full control of your driving environment. Complete with touch-pad, digital radio and 8-inch digital instrument cluster with G-force meter, everything you need is just a tap or swipe away.

POWERFULLY CONFIDENT

Injected with attitude, the New Insigna VXR SuperSport has plenty to say. And there's no doubt that the VXR SuperSport says everything about performance. A 2.8 litre V6 Turbo that develops 325PS and a massive 435Nm of torque. With 0-60mph acceleration in just 5.6 seconds. And with an unrestricted top speed, the new SuperSport realises this VXR's true performance potential*.

But the Insignia VXR SuperSport is not just about absolute power. But absolute control. An adaptive 4X4 system, electronic Limited Slip Differential (eLSD), HiPerStrut front suspension system and high-performance Brembo brakes put the driver in total command. Because we understand that with power, comes responsibility.

When it comes to identity, New Insigna VXR SuperSport has mass appeal. Available in three distinct models; hatchback, saloon and Sports Tourer, each model has clearly got something to say. For more information just log on to www.vxr.co.uk





COLOURS

Premium accents. Prestigious colour options – including eye-catching metallic and pearlescent finishes – provide the perfect complement to New Insignia's smart, contemporary lines.



SOLID



Power Red (two-coat)



Royal Blue

BRILLIANT*

VX_N_INS_20696



Summit White

VX_N_INS_20700

TWO-COAT METALLIC*



Carbon Flash

TWO-COAT METALLIC*



Flip Chip Silver



Aurum Green

VX_N_INS_20703



Silver Lake



Sovereign Silver

TWO-COAT PEARLESCENT*



Asteroid Grey



Macadamia



Emerald Green




Waterworld

*Optional at extra cost.

Due to the limitations of the printing process, the colours reproduced may vary slightly from the actual paint colour. As a result, they should be used as a guide only. Your Vauxhall retailer has a comprehensive display of our paint samples.

INTERIOR TRIMS

Comfort zone. High quality fabrics – including a choice of leather options – underscore New Insignia's premium status.



CLOTH TRIM

BLACK LYRA



Design and Energy models.

BLACK QUANTUM



Standard on SE, Tech Line and Country Tourer models.

BLACK RIBBON



Sports front seats. Standard on Limited Edition and SRi/SRi VX-Line models. Optional* on Design, SE and Tech Line models.

LEATHER TRIM

VX_N_INS_20727

Country Tourer models.

DÉCOR INSERTS

TRIGO COOL

ECHELON COOL



SE, Tech Line and Country Tourer plus Elite models with Black Siena/Siena Perforated leather

PERFORATED BLACK SIENA

Standard on Elite models. Optional* on Design, SE, Tech Line and

BLACK SIENA



Sports front seats. Optional* on Limited Edition, SRi/SRi VX-Line, Elite and Country Tourer models.

PERFORATED SADDLE UP SIENA

No-cost option on Elite models. Optional* on SE models.

SADDLE UP SIENA



Sports front seats. Optional* on Elite models.

VX_N_INS_20728

DIAMO BLACK

VX_N_INS_20206

Limited Edition models.

Design, Energy and

SRi/SRi VX-Line models and Elite

Brandy Nappa.



VX_N_INS_20208

models with Black or

with Saddle Up Siena/ Siena Perforated leather.

BLACK NAPPA



Sports front seats. Optional* on SRi/SRi VX-Line and Elite models.



Sports front seats. Optional* on Elite models.

*Optional at extra cost.

Due to the limitations of the printing process, the trims reproduced may vary slightly from the actual trim material. As a result they should be used as a guide only.



VX_N_INS_20210 SE and Elite models

Trust Vauxhall

Company Car Driver 3 Day Test Drive Our free* 3 Day Test Drive



programme is open to all Company Car Drivers which allows you to choose any model in the current Vauxhall line-up (excluding Ampera, all VXR models and Commercial Vehicles), with full insurance cover provided, to give you a meaningful length of time to make an informed decision about your next company car. Our tax efficient Tech Line models have been specifically developed for Company Car Drivers, see page 48 for more details.

To book your free* test drive just log on to www.vauxhall3dtd.co.uk or call 0870 240 4848**



Fleet Customer Services

Our dedicated support services for fleet decision makers include factory demonstrators and information on whole life costs, company car taxation and finance.

For further information please call **0870 010 0651.**

E10 Fuel

E10 fuel is cleared for use in all petrol-engined Vauxhall vehicles excluding models with the 2.2 litre direct injection petrol engine (code Z22YH) used in Vectra, Signum and Zafira models. Owners of these vehicles should continue to use regular unleaded or premium unleaded petrol.

Proud Sponsor of Home Nations Football



For more information...

For a brochure on any Vauxhall model (up to a maximum of three per caller) or location of your nearest Vauxhall retailer please call **0845 600 1500.**

Alternatively, details can be found on our website at **www.vauxhall.co.uk**

Join us online:



Scan this your sma more info forget to c reader fro store first

Scan this QR code with your smartphone for more information. Don't forget to download a QR reader from your app store first.

Vauxhall Lifetime Warranty

We're so confident in Vauxhall quality and reliability that we are now able to offer a lifetime warranty. Available to the first owner of all new Vauxhall passenger cars, it's valid for the lifetime of the vehicle up to a maximum of 100,000 miles¹. In addition, our warranty also includes Vauxhall Assistance for 12 months from first registration and six years body panel anti-perforation warranty. Full details of Vauxhall's warranties including terms, conditions and exclusions can be obtained through any authorised Vauxhall retailer or go to: www.vauxhall.co.uk/warranty



*The free 3 Day Test Drive programme is open to Company Car Drivers and excludes fuel and lubricants; congestion charges; parking and speeding fines and the £250 insurance excess (if applicable). It features a wide selection of models from the Vauxhall range (excluding Ampera, all VXR models and Commercial Vehicles and subject to availability). Drivers must be aged 25 years or over, have held a full driving licence for at least a year and hold a major credit card. You will need to have your driving licence for di identity (i.e. passport) where the driving licence is not a photocard licence) when your car is delivered. While very effort will be made to ensure that at least 3 days are provided for the test drive, this cannot always be guaranteed due to delivery and collection dates and timings. Available for UK Mainland only Terms and conditions apply. **Telephone lines open Monday-Friday 9 Odam to 5 Odom excluding Bank Holdays. Calls may be recorded or monitored for quality and/Oct training purposes.

tVauxhall Lifetime Warranty covers lifetime ownership of first car owner, 100,000 mile limit, annual check required. The warranty excludes wear and tear and serviceable items and the vehicle must be serviced in accordance with the manufacturer's servicing schedule to continue the lifetime warranty. Terms and conditions apply. Offer available to all Vauxhall passenger cars (this offer does not apply to car-derived vans) from 1st August 2010.

Every effort has been made to ensure that the contents of this publication were accurate and up-to-data the time of going to press (September 2013) Vauxhall vehicles are equipped with components manufactured by various General Motors operating units and outside suppliers. The Company reserves the right to alter specifications and withdraw products from sale without notice. Any such alterations will be notified to Vauxhall retailers at the earliest opportunity, please consult your local retailer for the latest information. The specifications detailed within this brochure are not necessarily applicable to alternative models such as Special Editions. Details of any such implied undertainting or representation. It is advisable to ensure that your motor insurance policy provides adequate cover for additional filted options and accessories. Please note or full surative provides adequate cover for advisorial policy of environmental care, this brochure is printed on paper manufactured by publication may be reproduced in any form or by any means. withing the presented on General Motors UK Limited 4.

