CAL FISH + GAME 44(2) 91-124 1958

# CHEMICAL CONTROL OF ROUGH FISH IN THE RUSSIAN RIVER DRAINAGE, CALIFORNIA<sup>1</sup>

HERBERT E. PINTLER and WILLIAM C. JOHNSON Region 3, Inland Fisheries California Department of Fish and Game

# TABLE OF CONTENTS

Dama

INTRODUCTION	92
DESCRIPTION OF THE RUSSIAN RIVER DRAINAGE	
THE FISHES AND THE FISHERY OF THE RUSSIAN RIVER	
THE CONTROL PROJECT	
Methods	96
ROUGH FISH CONTROL ON THE TRIBUTARIES	
Pilot Experiments, 1952-53	101
Big Sulphur Creek	101
Dry Creek	102
Maacama Creek	
Control on the Remaining Tributaries, 1954	105
ROUGH FISH CONTROL ON THE MAIN RIVER	106
Chemical Treatment	106
Results	107
COST OF THE PROJECT	110
EVALUATION	110
Methods	110
Tributary Stream Fish Population Sampling	111
Big Sulphur Creek	111
Dry Creek	113
Maacama Creek	
Other Tributaries	116
Sampling the Main River	119
The Follow-up Program	120
DISCUSSION	120
Sources of Reinfestation	120
The Role of Public Relations	121
Observed Effects of Rotenone	122
ACKNOWLEDGMENTS	123
SUMMARY	123

<sup>1</sup>Submitted for publication September, 1957. A portion of this work was performed by personnel of Dingell-Johnson Project California F-4-D, "Stream and Lake Improvement", supported by Federal Aid to Fish Restoration funds.

# CALIFORNIA FISH AND GAME

# INTRODUCTION

The chemical control of fish populations is an important form of fisheries management. Undesirable fishes have been eliminated or at least controlled, and game fish populations have been established or improved. This form of management, although commonly used in lakes and ponds, has not been used to any great extent in streams. Preliminary fish population sampling in the Russian River drainage showed that rough fish <sup>2</sup> composed almost 100 percent of the population

IADLE I	TA	BLE	1
---------	----	-----	---

Streams in the	Russian, River	Drainage	Chemically	Treated t	to Control Rough Fish	
	Nussian, Kiver	pramago	on on touring	i i o a i o a i	a control readin tion	

Stream	County	Miles treate
fain Russian River		
East Branch to Healdsburg	Sonoma-Mendocino	62
ributaries		[
Russian River, West Branch	Mendocino	18
Forsythe Creek	Mendocino	7
Mill Creek	Mendocino	1
York Creek	Mendocino	1
Russian River, East Branch	Mendocino	16
Bush Creek	Mendocino	3
Mewhinney Creek	Mendocino	2
Ackerman Creek	Mendocino	3
Sulphur Creek	Mendocino	4
Robinson Creek	Mendocino	5
McNab Creek	Mendocino	5
Feliz Creek	Mendocino	8
McDowell Creek	Mendocino	1
Pieta Creek	Mendocino	2
Coleman Creek	Mendocino	1
Cumminsky Creek	Mendocino	4
Big Sulphur Creek	Sonoma	13
Little Sulphur Creek	Sonoma	5
Maacama Creek	Sonoma	1 11
Briggs Creek	Sonoma	4
Little Briggs Creek	Sonoma	i
Coon Creek	Sonoma	i
Bear Creek	Sonoma	1
Ingalls Creek	Sonoma	· 1
Redwood Creek	Sonoma	ī
Dry Creek	Sonoma	33
Gallaway Creek	Sonoma	4
Cherry Creek	Sonoma	5
Warm Springs Creek	Sonoma	6
Pena Creek	Sonoma	10
Mill Creek	Sonoma	5
Porter Creek	Sonoma	1
Mark West Creek	Sonoma	9
Windsor Creek	Sonoma	2
Laguna de Santa Rosa	Sonoma	. 6
Santa Rosa Creek	Sonoma	11
Green Valley Creek	Sonoma	10
East Austin Creek	Sonoma	3
	isonotita	
Total miles treated		286

Streams are listed from north to south, with the various indentations indicating sequence of tributaries; e.g., Mill Creek is a tributary to Forsythe Creek, which in turn is a tributary to Russian River, West Branch.

<sup>2</sup> For the purposes of this report, the collective term "rough fish" includes all undesirable fishes the presence of which may be detrimental to steelhead and other game fishes.

補助にはないない

tradit participation in the

1 1 1

-1

毎世首に

# CHEMICAL CONTROL OF ROUGH FISH

in certain tributary stream sections. It was believed that if control of these rough fish would reduce predation and competition for food and space, an increase in game fish production and harvest would result.

Preliminary chemical control of rough fish in the Russian River drainage began in 1952 on several tributary test streams and continued in 1953. As more extensive sampling of the drainage was undertaken, it became evident that control should include the large numbers of adult rough fish in the main river. It is through this area that yearling steelhead rainbow trout (Salmo g. gairdnerii) pass on their migration to the sea. The project was therefore extended through 1954 to include nearly half the entire river drainage, or about 286 stream miles (Table 1).

The project was directed toward control, rather than eradication. since various sources for future infestation by rough fish would still exist. Primary consideration was given to the tributary streams which serve as nursery grounds for juvenile steelhead.

The evaluation of the project began with immediate follow-up checks of the fishes killed, and will continue for several more years.

### DESCRIPTION OF THE RUSSIAN RIVER DRAINAGE

The Russian River originates in the higher portions of the Coast Range in Mendocino County and flows southward through Sonoma County, where it turns rather abruptly west and flows into the Pacific Ocean at Jenner, about 57 miles north of San Francisco (Figure 1). The river system has a total of some 576 miles of stream, of which the main river makes up 108 miles. It drains an area of about 1,485 square miles.

Since 1908, water has been diverted through a tunnel from Van Arsdale Reservoir (Cape Horn Dam) on the Eel River, Mendocino County, to the East Branch of the Russian River to generate power in the Potter Valley plant of the Pacific Gas and Electric Company.

The Russian River system flows through a narrow, limited valley, the central part of which broadens out enough to permit considerable agriculture near Cloverdale, Geyserville, and Healdsburg. The surrounding hills, which are part of the Coast Range, rise to slightly more than 4,200 feet in elevation.

Climatic extremes range from short, rainy winters to long, hot, dry summers, seldom relieved by rain except in the headwater areas. Nearly 80 percent of the annual rainfall occurs between November and March. As a result of this climatic pattern, the Russian River and its tributaries are subject to great fluctuations in volume of flow. Records at Guerneville have ranged from less than 70 cubic feet per second (c.f.s.) to 89,000 c.f.s. The lower sections of many tributaries become intermittent during the summer months.

Chemical analysis of the river water reveals no apparent problem. The dissolved oxygen content is satisfactory for anadromous fishes except in a few extremely limited areas in the main river above the mouth of the East Branch in the summer, where the entire flow of the river is derived from ground waters a short distance upstream. Summer water temperatures reach 80 degrees F. in the lowermost part of the river.

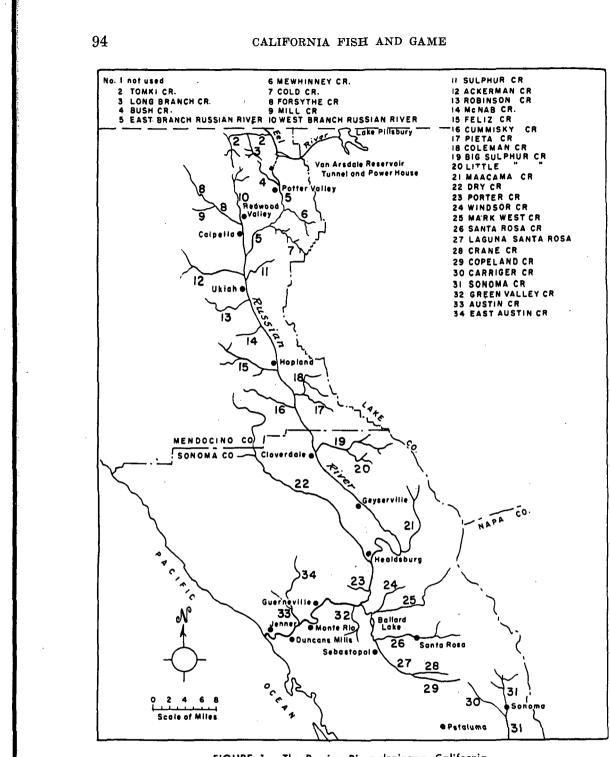
tant form of inated or at stablished or used in lakes ms. iver drainage ie population

h Fish

286

ns indicating ek, which in

all undesirl other game Ű,



# FIGURE 1. The Russian River drainage, California.

# THE FISHES AND THE FISHERY OF THE RUSSIAN RIVER

At least 32 species of fishes are known from the freshwater portion of the Russian River (Table 2). Of this number, 21 are native and 11 are introduced forms<sup>3</sup>.

The principal fishery of the Russian River in the winter is for steelhead trout and is of considerable magnitude. Unpublished records of the Department of Fish and Game have shown a projected high of 81,000

<sup>3</sup> Marine forms which only occasionally enter the river are not included in the list.

angler days of use for the peak month of December, 1953, with a projected catch per unit of effort figure of 0.32 steelhead per angler day. The recreational value of the fishery is quite important. Silver salmon

### TABLE 2

### Fishes of the Russian River

1. 	Common name	Scientific name
Family Pet	romyzontidae. Lampreys.	
1. Pacifi	c lamprey	Entosphenus tridentatus
	c lamprey	
Family Aci	enseridae. Sturgeons	
	e sturgeon*	
4. Greer	a sturgeon*	Acipenser medirostris
Family Clu	peidae. Herrings.	
5. Amer	ican shadt	Alosa sapidissima
	nonidae. Salmon and trout.	
	salmon*	
	r salmon	
	salmon	
	n trout	
10. Rainl	bow-steelhead trout	Salmo gairdnerii
Family Cat	ostomidae. Suckers.	
11. West	ern sucker‡	Catostomus occidentalis
	prinidae. Minnows.	
12. Carp	t	Cyprinus carpio
	er blackfish	
	1	
	mento squawfish	
•	s roach	Pogonichthys macrolepidotus Hesperoleucus venustus
Family Lete	lluridae. Catfishes.	
19. Whit	e catfish†	
Family Poe	ciliidae. Top-minnows.	
20. Mosc	luitofish†	Gambusia affinis
Family Ser	ranidae. Sea basses.	
21. Strip	ed basst	Roccus saxatilis
Family Cer	trarchidae. Sunfishes.	
22. Smal	lmouth bass†	' Micropterus dolomieu
	emouth base†	
	a sunfisht	
	gill†	
26. Sacra	mento perch	Archoplites interruptus
27. Black	crappiet	
Family Em	biotocidae. Viviparous perches.	
28. Tule	perch	
Family Cot	tidae. Sculpins.	
29. Riffle	sculpin	Cottus gulosus
30. Prick	ly sculpin	Cottus asper
31. Aleut	sian sculpin	Cottus aleuticus
Family Gas	sterosteidae. Sticklebacks.	
		Gasterosteus aculeatus

\*Forms not observed during the project but known to exist in the system. †Introduced forms not native to California. ‡Some of the suckers killed may possibly have been the Humboldt sucker, *Catostomus humboldtianus*, although no attempt was made to distinguish between the two species in the field.

PHUR CR (ERMAN CR BINSON CR VAB CR. .IZ CR IMISKY CR TA CR EMAN CR SULPHUR CR TLE ACAMA CR ITER CR IDSOR CR RK WEST CR ITA ROSA CR JUNA SANTA ROSA INE CR ELAND CR IRIGER CR IOMA CR EN VALLEY CR TIN CR IT AUSTIN CR

ġ.

31

31

CO

RIVER

hwater portion native and 11

er is for steelhed records of high of 81,000

ded in the list.

contribute a brief but often excellent secondary winter fishery in the lower portion of the river. King salmon are rarely taken.

The summer fishery of the Russian River consists almost wholly of yearling steelhead caught in the tributaries during the trout season, especially around the opening and closing of the season. Smallmouth bass, American shad, striped bass, white catfish, green sunfish, black crappie, and bluegill all provide a portion of the summer fishing. During the trout season, various rough fish, particularly Sacramento squawfish, are also caught.

The present stocking of fish in the Russian River drainage consists of juvenile steelhead derived from salvage operations in the same watershed. In some dry years as many as 350,000 rescued fish are planted.

# THE CONTROL PROJECT

# Methods

Dry cubé powder, containing between 2 and 5 percent rotenone, was applied by several different methods, depending upon the volume of water encountered and the degree of access to the stream channel. The simplest method was to put a measured amount of the powder into the stream a short distance above a falls or riffle. The churning action of the falls and the turbulence for some distance below mixed the powder with the water. Another method was to put from 1 to 10 pounds of the powder in a wet burlap sack and to ''dunk'' this in the stream at intervals while on foot or in a boat (Figure 2). This method was slow, laborious, and resulted in uneven application, although requiring a minimum of equipment.




FIGURE 2. Applying cubé powder by boat in lower Mark West Creek.

inter fishery in the taken.

ts almost wholly of g the trout season, season. Smallmouth reen sunfish, black te summer fishing. sularly Sacramento

: drainage consists tions in the same ) rescued fish are

ent rotenone, was on the volume of eam channel. The e powder into the hurning action of nixed the powder to 10 pounds of in the stream at method was slow, ugh requiring a



Creek.




FIGURE 3. The "Cubé Emulsifier" in action. A 50-pound sack of cubé powder has just been dumped into the tank and the outboard motor is running.

. . . <u>.</u> . Two quite successful ways of applying the chemical utilized a premixed solution of cubé powder and water. One was by means of a four-gallon capacity back pump. Equipped with a spray nozzle, the pumps were used where vehicles could not go. The operators applied a continuous spray of the mixture to the water. Two men were required for this method, one carrying a pack loaded with cubé powder in order to refill the pump. The other quite successful means of applying the chemical was through the use of the "Cubé Emulsifier" (Figures 3 and 4). This apparatus was designed by the junior author. The Cubé Emulsifier consisted of a tank carried on a jeep pickup truck, an aircooled outboard motor which mixed the powder with water, and motordriven pumps used to fill the tank and to spray the mixture into the stream. 2

-

-2

The determination of how much rotenone to use for the project posed an extremely difficult problem. Extreme variations in flow and temperature existed in each of the tributaries, as well as in various stretches of the main river. In the main river, toward the end of the project a heavy rainstorm increased the flow to more than 600 c.f.s. This required considerably heavier doses of cubé powder and reduced the cumulative effect of the powder coming downstream from previous applications. Further complications existed because some of the cubé powder had apparently lost some of its strength. Although chemical assays were made of this material, the results were not uniform and the minimum known rotenone content was 2 percent.

Difficult access to certain areas of the drainage was another reason why the amount of rotenone required could not be predetermined accurately. Once the treatment was started on a stream, it had to continue without lengthy lapses if the rough fish were to be prevented from entering treated areas. This required the introduction of varying amounts of the chemical, depending upon the distance between access points. Methods of testing the rotenone content of the treated water were relatively ineffectual because of continuous variations in the thoroughness of the mixing by the current. Figures 5 and 6 show examples of the extremes in channel conditions encountered during chemical treatment.

It was concluded that rotenone would have to be used in quantities many times the estimated amount necessary to kill fish life. Careful and immediate checks of the treated areas were made more or less continuously. Where there was any doubt, the rate of application was increased and the area retreated. Deep pools were usually additionally treated with cubé powder "mud balls" to get the chemical down to the bottom.

For spraying, one pound of cubé powder was mixed with four gallons of water in a back pump. This four-gallon mixture was applied, in tributaries, to about a 100-yard section of the stream where the flows were from four to five c.f.s., to give a minimum concentration of slightly more than 9.2 parts per million (p.p.m.) of 5 percent cubé powder.<sup>4</sup>

On the tributaries the back pump operator made certain that he managed to spray the entire surface of the water. The cumulative

£.,

i:

<sup>&</sup>lt;sup>4</sup>Although 0.5 p.p.m. of 5 percent cubé powder are considered lethal for most fishes, carp have been known to withstand up to 50 p.p.m.

ical utilized a by means of a ray nozzle, the erators applied were required ıbé powder in ns of applying fier'' (Figures hor. The Cubé truck, an airer, and motorxture into the

project posed low and tem. cious stretches the project a This required ne cumulative applications. powder had assays were the minimum

other reason redetermined 1, it had to be prevented 1 of varying tween access 'eated water ions in the and 6 show ered during

1 quantities fe. Careful ore or less ication was dditionally al down to

with four as applied, where the itration of cent cubé

n that he umulative

most fishes,

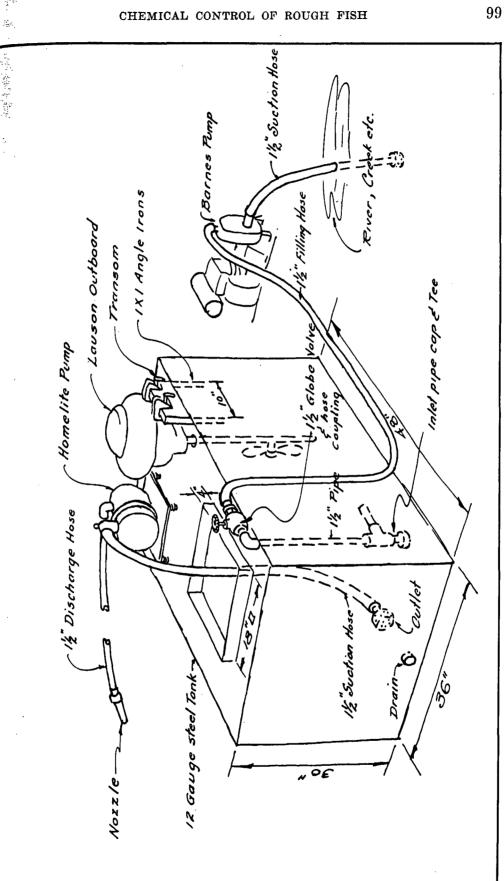



FIGURE 4. Diagram of the "Cubé Emulsifier", an apparatus for mixing and applying cubé powder.



and the second

ą

FIGURE 5. The upper portion of Ackerman Creek, showing one type of channel encountered in the chemical treatment project.

effects of the mixture appeared to make up for any localized sublethal concentrations.

At one point in the treatment program fluoresceine ("Sea Dye") was mixed with the cubé powder mixture in a ratio of one-quarter of a




FIGURE 6. This ditch-like, nearly stagnant section of Santa Rosa Creek contained many carp.


### CHEMICAL CONTROL OF ROUGH FISH



type of channel

# ocalized sublethal

"Sea Dye") was one-quarter of a



itained many carp.

pound of dye to 250 gallons of the mixture in an attempt to follow the progress of the cubé powder downstream. Results were disappointing, for in flows over 10 c.f.s. the dye soon became diluted and disappeared. It was noted, incidentally, that the effects of the rotenone consistently showed up ahead of the dye. A heavier concentration of the dye might have given better results.

In order to speed up the operation in the main river and its principal tributary, the East Branch, arrangements were made with the Pacific Gas and Electric Company to shut down its Potter Valley diversion from the Eel River. The decreased flow concentrated the fish life and reduced the amount of cubé powder needed. A similar though smaller shutdown was made by the Santa Rosa Sewage Treatment Plant, in order to facilitate operations on Mark West Creek and lower Santa Rosa Creek.

Data accumulated by pretreatment sampling of the tributaries were used to determine not only which streams should be treated but also at what point on the stream treatment should begin. Streams containing Sacramento squawfish were treated upstream to a point where that species was no longer found. The maximum upper limit for any stream was chosen as that point where young steelhead or trout outnumbered the rough fish approximately 100 to 1. The downstream limits were usually automatically fixed by the point where the stream went underground or dried up. On the main river the downstream limit was set at the summer recreation dam at Healdsburg. This point was chosen because it was believed that the dam was a partial barrier to rough fish moving upstream during the summer period of low flow. Not enough was known of the fish population in the main river below this point to risk a possible kill of game fish.

# ROUGH FISH CONTROL ON THE TRIBUTARIES

# Pilot Experiments, 1952-53

Three streams were used for initial experiments in the chemical control of rough fish in the Russian River drainage. These were Big Sulphur Creek (1952), Dry Creek (1952 and 1953), and Maacama Creek (1953).

# **Big Sulphur Creek**

Big Sulphur Creek, Sonoma County (Figure 7), was chosen for the initial sampling for several reasons. Local interest in rough fish control was high. A natural falls near its mouth acted as a rough fish barrier. The stream was safe for experimenting, since its mouth was dry in the summer and there was no danger of the chemical reaching the main river. Access was excellent throughout most of its length. Pretreatment sampling showed that rough fish were abundant, although the stream had a past history as a steelhead nursery.

The treatment began on October 9, 1952, when the mouth of the creek was still dry, using burlap sacks containing cubé powder. It began about one mile below The Geysers resort and continued down-stream 13 miles to where the stream dried up. Little Sulphur Creek, the major tributary, was treated beginning October 11, 1952, starting at a point about three-quarters of a mile upstream from the mouth

102

### CALIFORNIA FISH AND GAME

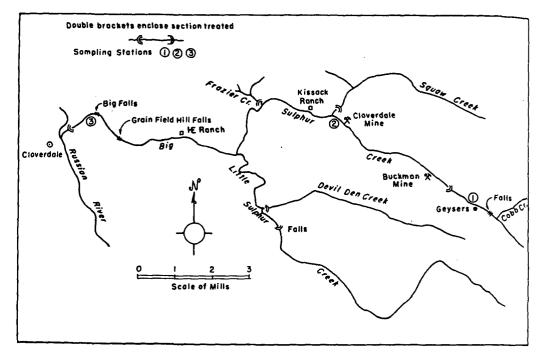


FIGURE 7. Map of Big Sulphur Creek drainage, showing sections chemically treated to control rough fish, and sampling stations.

of Devil Den Creek and continuing five miles to the junction with Big Sulphur Creek.

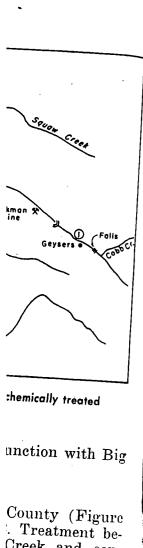
# Dry Creek

Ц.,

Partial chemical treatment of Dry Creek, Sonoma County (Figure 8), was conducted between November 2 and 16, 1952. Treatment began a short distance above the mouth of Cherry Creek and continued eight miles downstream to a point where the creek went underground. Application was by burlap sack and back pump. Subsequent examination showed that the partial treatment was not successful, however, and a complete treatment was recommended for 1953.

There were two additional reasons why Dry Creek was chosen for chemical treatment again in 1953. First, it was important to treat a stream which contained no barriers to rough fish, in order to learn the rate of rough fish re-entry. Second, it was necessary to try out rough fish control on a large scale in order to perfect techniques which could be applied to the entire Russian River drainage.

Following the preliminary sampling, Dry Creek and its major tributaries, Gallaway, Cherry, Warm Springs, Pena, and Mill creeks, were chemically treated with about 950 pounds of cubé powder from about one-half mile below Yorkville to a point where the creek dried up. This took place between October 5 and 11, 1953, and included over 63 miles of stream. The project was accomplished by five two-man crews, plus two helpers and five service vehicles. A total of 84 man days was required, although not all of this was spent in actual application of the chemical. A visual and spot-rotenoning recheck of the area eight days later revealed a nearly complete kill, with the exception of a minor pool containing a few dozen sticklebacks, which were destroyed. CHEMICAL CONTROL OF ROUGH FISH



Creek and coneek went undermp. Subsequent not successful, for 1953. was chosen for tant to treat a order to learn ary to try out chniques which

ts major tribull creeks, were er from about eek dried up. luded over 63 wo-man crews, man days was application of he area eight on of a minor estroyed.

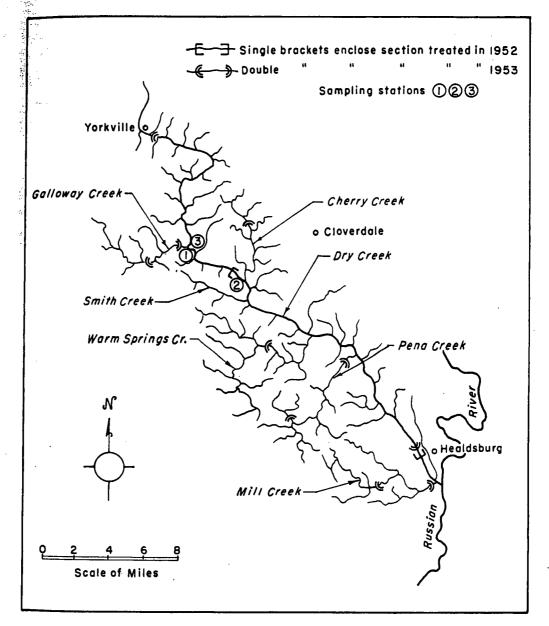
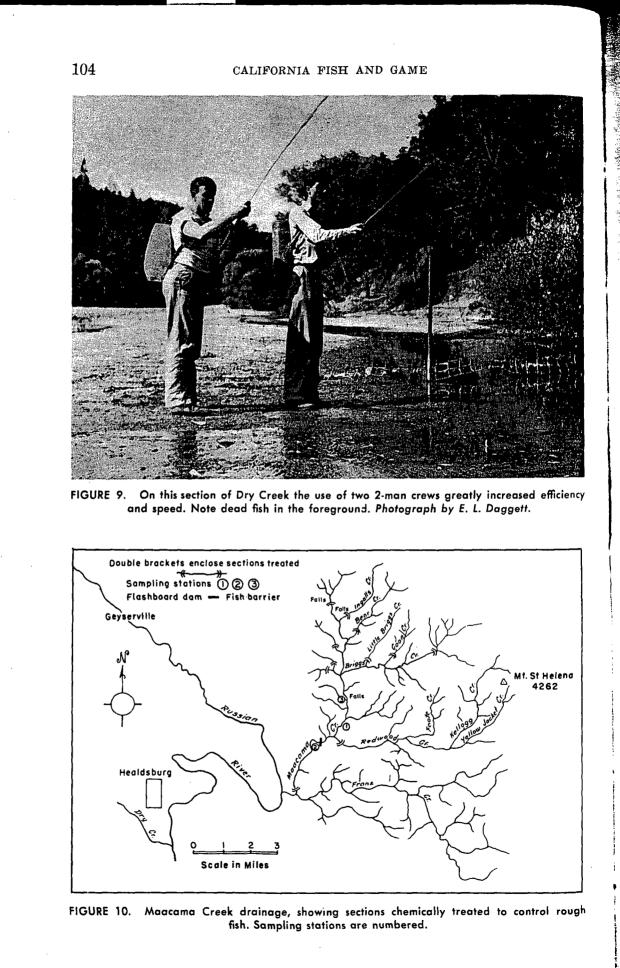


FIGURE 8. Map of Dry Creek drainage, showing sections chemically treated to control rough fish. Sampling stations are numbered.

The Dry Creek treatment showed the value of back pumps in applying the cubé powder (Figure 9) and the efficiency resulting from the use of two- and four-man back pump crews, each assigned to a twoto five-mile stretch of the creek and operating on their own. This released supervisors for coordination and liason activities, and rechecks of treated areas.

## Maacama Creek

Immediately following the Dry Creek treatment of 1953, rough fish control work began on Maacama Creek (Figure 10). This creek was chosen as an experimental stream in order to gain supplemental data. It was possible on this stream to check the effect of erecting a temporary flashboard dam about two and one-half miles above the mouth



s i astrojo posta izvodeje un kardo

4

「「「「「「」」」

「「「「「「「「「「「」」

Sec. 3

199

1.00

1

## CHEMICAL CONTROL OF ROUGH FISH

after the winter runoff. It was thought that the majority of the rough fish migrated upstream later in the season and could be prevented from re-entering the stream.

Slightly more than 20 miles of Maacama Creek and its tributaries were chemically treated with about 350 pounds of cubé powder during the period from October 13 to 15, 1953. Short sections of the headwater areas were omitted, since rough fish were not observed there in any numbers, while members of the rainbow-steelhead trout complex were abundant. The operation was accomplished by four two-man crews, plus two helpers and four vehicles. A total of 23.5 man days was required, of which 7 man days were spent on preliminary and post surveys and retreatment.

The powder was applied as a mixture with back pumps at a rate of 17.5 pounds per mile.

The flashboard dam was installed late in April, 1954, and again in May, 1955. It apparently was quite successful in blocking re-entry of rough fish, although the chemical treatment of the main river in November, 1954, removed a potential source of rough fish which might have moved upstream before the barrier was installed.

### **Control** on the Remaining Tributaries, 1954

In 1954 the program was further extended as a result of favorable results from the experimental treatment of the three pilot streams and consisted of chemical treatment of all the remaining tributaries where rough fish occurred in abundance. The East Branch of the Russian River was omitted and considered with the main river for later treatment.

No attempt was made to retreat the three experimental tributaries in 1954, despite their being a possible source of rough fish, because it was desirable to avoid interfering with continued post-treatment sampling. The remainder of the treated tributaries are listed in Table 8.

Information gathered during the preliminary field surveys was used to make out a schedule of chemical treatment which would leave sufficient time for treatment in the main river. This part of the program consumed nearly all of the time between August 31, when treatment was begun on Ackerman Creek, Mendocino County, and October 22, when the tributary treatment was terminated with the completion of the lower portion of Windsor Creek, Sonoma County. Twenty tributaries in Mendocino and Sonoma counties, totaling 107 miles in length, were chemically treated. Using a crew of six men, about 300 man days were required. One boat and four service vehicles were used in distributing approximately two tons of cubé powder. It was during this phase of the work that the Cubé Emulsifier was designed, built and first used.

Variations in flow, terrain, and stream channel types were wide. In general, the streams north of Healdsburg had greater flows, steeper gradients, and cleaner channels, although tending to go underground near their mouths. Excellent shade existed in most cases, with little of the characteristic brushy, bankside "jungles" found below Healdsburg. The water was quite clear and flowed through rocky gorges and over boulder-covered bottoms. Although rough terrain required walking out the streams with back pumps, treatment was rapid and the clarity

to control rough

of the water permitted more accurate rechecks for species composition and completeness of kill. Higher flows also carried the cubé powder in lethal concentrations much farther downstream.

Below Healdsburg many of the streams were slow-flowing delta or flood plain types. Frequently the banks were of mud and the water was nearly or completely stagnant. Heavy underbrush grew all the way to the water line, although shade trees were lacking. The water was deep and wide in these sections. Application of the cubé powder by crews walking the banks with back pumps was slow, both because of obstacles and because the pumps were emptied frequently. The Cubé Emulsifier, mounted on the jeep, proved the only feasible means of treatment.

Immediate rechecks of the treated areas on the tributary streams were made during the progress of the treatment to verify preliminary observations of the abundance of rough fish and to make certain the kill was complete.

# ROUGH FISH CONTROL ON THE MAIN RIVER

### Chemical Treatment

The treatment of the main Russian River and the East Branch of the Russian River followed closely upon treatment of the tributaries. It was completed between November 6 and November 10, 1954, and terminated at the Healdsburg Recreation Dam, covering a distance of about 78 miles. The work was accomplished by a crew of nine men and seven vehicles over a five-day period. A total of 43 man days was required, although not all of this was spent in actual application of the chemical. The average rate of application of the cubé powder was 54.1 pounds per mile.

A nonstop schedule was prepared, in order to maintain a continuous lethal block of the chemical despite dilution. The operation was facilitated by arrangements with the Pacific Gas and Electric Company to shut down their Eel River diversion to 10 c.f.s., in order to reduce the amount of chemical needed and to speed up the operation. The date of the treatment was largely determined by the time when this shutdown could most economically be effected by the company. It was also believed desirable to complete the treatment prior to the onset of the winter rains, which might stimulate the spawning migration of silver salmon and steelhead, as well as carry the accumulated rotenone in in lethal quantities downstream. This was ony partially successful, since rain during the latter part of the treatment raised flows to over 600 c.f.s. and some silver salmon were killed at the mouth of the river.

The first introduction of the chemical was made November 6, 1954, in the tailrace of the Pacific Gas and Electric Company's power plant in Potter Valley. The Cubé Emulsifier, mounted on a jeep, was used to mix the cubé powder, and the mixture was sprayed into the water through a fire hose.

Besides the use of the Cubé Emulsifier, other methods of introducing the chemical, as dictated by expediency and conditions, were used, such as mixing the dry powder with water in a pit dug in the beach beside the river, or by slowly dumping sacks of the dry powder in a riffle or above a falls.

## CHEMICAL CONTROL OF ROUGH FISH

cies composition cubé powder in

flowing delta or and the water sh grew all the ting. The water he cubé powder w, both because ently. The Cubé usible means of

butary streams ify preliminary ake certain the

:R

ast Branch of he tributaries. 10, 1954, and a distance of nine men and days was reication of the wder was 54.1

a continuous on was facili-Company to to reduce the on. The date en this shutr. It was also onset of the ion of silver rotenone in V successful. lows to over of the river. ber 6, 1954, power plant p, was used o the water

introducing were used, 1 the beach owder in a

The movement of the chemical in the river was checked by observing the effect upon fish life downstream. Distances traveled by the chemical varied with flows, the amount of chemical introduced, and characteristics of the stream channel. In the upper sections of the East Branch, the low flow of 10 c.f.s. and numerous check dams prevented the chemical from being carried effectively for more than about one mile before additional chemical was needed. The maximum distance and speed traveled by the chemical was recorded during treatment in the Hopland area. In this instance, with the flow about 90 c.f.s., a total of 1,000 gallons of the mix containing 225 pounds of powder was introduced by the Cubé Emulsifier. On the following day the effects of this dose were traced, by means of dead fish in and along the river, for 16 miles. This distance was covered in almost exactly 16 hours. It is possible that the effects might have extended still farther if there had not been additional dilution from Pieta Creek at the lower end, and if a light rain had not begun about the time of the introduction.

Attempts were made to meet changing conditions by increasing or decreasing the amounts of chemical added to the river at various stations. Changes in stream channel characteristics were easily handled, but abrupt changes in weather and flows were more difficult. Intermittent rain fell throughout the latter half of the treatment. In addition, water released by the power company on November 9, 1954, increased the flow in the East Branch from 10 to 100 c.f.s. in a single 24-hour period. The fluctuations in flow shown in Table 3 indicate the effects of both the rain and the later release from the diversion.

### Results

Rechecks of the treated areas to determine the completeness of the kill were made almost continuously during the five-day period, including a reconnaissance by boat of a 10-mile section. In no place were live fish discovered. The spreading of the high concentration of the chemical by moving water made adequate coverage much more certain than is the case in lakes and ponds. Dispersal of the chemical appeared excellent, for effects showed up in back eddies and even in connected side pools throughout the treated area. Although most invertebrates were not seriously affected by the rotenone, it was noted that at the point of initial introduction of the chemical a few crayfish started to crawl out of the water.

Effects of the chemical did not automatically stop in the vicinity of the Healdsburg Recreation Dam, where treatment ended. It was expected that the effects would travel up to 10 or 15 miles farther downstream with constantly diminishing strength. The flushing action of the early rain, however, greatly increased the downstream movement of the chemical. In addition, the cumulative buildup of the chemical apparently counteracted the increased dilution caused by the rain. The result was that fish were affected all the way to the mouth of the river at Jenner, a distance of more than 22 miles from the last point at which the chemical was introduced. Carp were observed in distress, but only a small number of them were eliminated, judging by the scarcity of carcasses along the banks later. Other fish were also affected and about 150 silver salmon were killed in the area below Monte Rio. 108

2,494

### CALIFORNIA FISH AND GAME

### TABLE 3

		 	Flows in cubic feet per second							
		East Branch of Russian River near Calpella	East Branch of Russian River near Ukiah	Russian River near Hopland	Russian River near Cloverdale	Russian River near Healdsburg				
October, 1954, means		308	303	301	304	311				
November, 1954, means		270	259	302	408	770				
5-year means for Novemb 1946-1950	oer,	239		324		659				
November	1 2 3 4 5	313 288 162 158 94	306 288 153 151 88	304 304 230 183 146	318 318 275 203 175	332 335 335 285 240				
East Branch and main Rus- sian River treatment period	6 7 8 9 10	$22 \\ 18 \\ 24 \\ 26 \\ 112$	30 13 24 25 105	104 75 75 70 72	131 105 131 131 98	232 180 200 610 430				
	11 12 13 14 15	317 327 320 362 552	311 315 294 343 511	172 315 296 334 887	187 366 330 837 1,960	299 605 517 618 5,580				
	16 17 18 19	412 342 332 330	390 324 315 312	722 452 382 354	1,070 664 500 436	2,600 1,410 1,020 914				
	20 21 22 23 24	330 327 327 327 327 327	318 315 315 315 315 312	342 338 330 330 327	414 390 381 372 363	765 695 645 610 580				
	25 26 27 28	327 327 327 327 327 327	315 315 315 315 315	327 323 323 319 310	357 351 348 345 345	559 535 517 499 490				
	29 30	327 327	315 312	319 319	$\begin{array}{c} 345\\ 342\end{array}$	49 47				

United States Gaging Station Records for Various Locations and Dates, East Branch of Russian River and Russian River

The above figures, with the exception of the five-year means, were obtained from unpublished records (subject to revision) of the Water Resources Division, U. S. Geological Survey. The five-year means were computed from the reports on Surface Wat r Supply of Pacific Slope Basins in California for the years 1946 through 1950, inclusive, published by the U. S. Geological Survey.

Immediate checks of the lower river showed that this was not a complete kill of the spawning run.

A list of the species observed, giving approximate distribution, locations of greatest abundance and, wherever possible, size ranges, is shown in Table 4.

Estimates based upon direct observations yielded a weight of from one to one and one-half tons of dead fish per mile for the section of the river above Healdsburg and one-half ton of dead fish per mile in the section below. Observations in the latter section were extremely difficult because of high and turbid water, and for that reason represent a con-

(	a w the er 1 xtre	dis se r	iis	n imp y of plogic	· · · · · · · · · · · · · · · · · · ·		- N N A ひ い N	275524	304 183 146	324	302	and	n et	cations 1 River	ME
	reight section nile in smely	istributio ranges, is	was not	unpublished reco of Pacific Slop ogical Survey.	363 351 348 345 345 345	664 500 414 390 381 372	187 366 330 1,960 1,970	131 105 131 98	318 318 275 203 175	   :		Rive near verc	er second Russia	s and Dates, r	
a con-	<sup>°</sup> iffe off	on, loca- is shown	a com-	ords (su pe Basin	5380 5339 517 499 478		14 24		ະກະບະບາດວ່ວວ		304 408	le Heg			
		an a standard a sea fairing an ann			90 C 2 A 5 8 8 ;	6459765428 	600 618 600 600 600 600 600 600 600 600 600 60		240 240	8   9	770		.	ndata na na kata sa kata na ka 	a vanačna v vanačni poslatna se

# TABLE 4

Sizes and Distribution of Fishes Observed During Treatment of the East Branch and Main Russian River-1954

Species	Where found	Area of greatest abundance	Size range (inches)	Remarks
Pacific lamprey	Throughout treated area	Ukiah		Lamprey ammocoetes greatly outnum- bered other species.
Brook lamprey	Only near Ukiah	Not abundant anywhere	6	A few also found in lower Mark West Creek.
Silver salmon	Jenner to Monte Rio	Mouth of river (Jenner)		50% adults, 50% grilse.
King salmon	Mouth of river (Jenner)	Not abundant anywhere		Only 2 adults observed.
Rainbow-steelhead trout	Throughout entire river	Not abundant anywhere	5-25	
Western sucker	Throughout entire river	Throughout entire river	11⁄2-24	Absent only in extreme upper part of East Branch Russian River.
Carp	River below point 4 miles above Clover- dale	Mouth of Mark West Creek and Dun- cans Mills	7-35	Majority were adults 14 inches or more in length.
Greaser blackfish	Geyserville to Healdsburg	Not abundant anywhere	5-16	Most were found in Healdsburg gravel pits in river bed.
Hardhead	Potter Valley to Healdsburg	Mouth of East Branch Russian River	4-22	-
Hitch	Hopland to mouth of Mark West Creek	Not abundant anywhere	6-10	
Sacramento squawfish	Throughout entire river	Healdsburg and above	3-34	
Venus roach	Throughout entire river	Scarce-mainly at mouths of tributaries	<sup>3</sup> ⁄4- 5	
White catfish	Healdsburg and vicinity	Scarce everywhere	6-10	
Striped bass	Guerneville bridge	Not abundant anywhere		Only 2 adults observed; 20 lbs. and 35 lbs.
Smallmouth bass	Mouth of Cold Creek downstream	Monte Rio to mouth	4-14	Only 20 were above 9 inches long.
Largemouth bass	Geyserville side channels	Very scarce everywhere	18	
Green sunfish	Throughout entire river	Geyserville-Healdsburg sloughs	3/4-6	Present only in limited numbers.
Bluegill		Very scarce everywhere	4	-
Sacramento perch		Very scarce everywhere	31/2-41/2	
Tule perch	-	Fairly abundant everywhere	2-6	
Sculpins		Very scarce everywhere		Only one specimen observed.
Three-spined stickleback		Not abundant anywhere		· · ·

# CHEMICAL CONTROL OF ROUGH FISH

### CALIFORNIA FISH AND GAME

servative estimate. The estimated total amount of fish killed was 95 tons.

# COST OF THE PROJECT

The costs of the operating phases of the project totaled about \$6,000. This is computed on the basis of \$2,100 for salaries, \$1,400 for operating expenses, and \$2,500 for materials. The costs of preliminary and followup survey are not included in these figures. The cost of treatment per mile of stream averaged about \$20.


### **EVALUATION**

Pretreatment sampling of the fish population, both to determine whether or not a particular stream warranted treatment and to be able to evaluate the results of the treatment by a comparison of the fish populations before and after treatment, was carried out.

### Methods

Visual checks were used on most of the shallow tributaries to determine the upstream limits of both Sacramento squawfish and other rough fish. They were also used in a limited way in rechecking some of the tributaries several weeks or months after treatment. Observations on numbers and kinds of fishes killed were also made on foot and by boat, both at 100-foot sections and sometimes continuously, immediately following the treatment. While this method gave a limited qualitative check on live fish, its best use was in a recheck following the kill.

Seines and sampling gill nets were used in deep portions of the main river. This, too, was entirely qualitative. In inaccessible stretches of water, or during periods when the electric shocker was not available, sampling was performed by means of spot rotenoning and a subsequent







of fish killed was 95

totaled about \$6,000 \$1,400 for operating liminary and follow. ost of treatment per

both to determine ment and to be able son of the fish popu-

ributaries to detersh and other rough ecking some of the t. Observations on 1 foot and by boat, 7, immediately folimited qualitative 1g the kill. rtions of the main ssible stretches of was not available, and a subsequent



3 in Forsythe Creek.

CHEMICAL CONTROL OF ROUGH FISH

count of the dead fish along a given stretch of stream which had been blocked by seines (Figure 11).

Two types of electric shockers were used for sampling. One was a 110volt A.C. shocker and the other was a 230-volt D.C. shocker. The latter was especially helpful, since fish were attracted to the positive electrode. A 100-foot section was blocked with seines and the area shocked until no more fish appeared. This method frequently revealed a much larger and more varied population of fishes than was observed by a visual check.

# Tributary Stream Fish Population Sampling

# **Big Sulphur Creek**

Preliminary sampling on this creek showed that rough fish in the form of suckers, squawfish, and roach composed 95 percent of the fish population. The remaining 5 percent were juvenile steelhead.

Post-treatment sampling in 1953, although limited, indicated that young steelhead made up almost 100 percent of the fish population. Suckers made up the remainder and squawfish and roach were absent. Table 5 compares pretreatment and post-treatment sampling at various stations.

The information on population change indicated by sampling was supplemented by creel checks made during the first few weeks of the trout season in 1953, 1954, and 1955. Prior to 1953, according to wardens' reports, the fishery was poor and sporadic. Only the expert angler was able to make a good catch, usually either just after the opening or just before the closing of the season. On the first two days of the season in 1953, wardens reported that only two of 47 anglers failed to have their limits of 15 juvenile steelhead.

A brief survey of this same stream on May 1, 1954, while not reflecting the same degree of success, did reveal a catch of 252 juvenile steelhead by 30 anglers for a catch per angler day of 8.4 fish. Whether or not the increase in numbers of steelhead was the direct result of the treatment is still questionable. The source of these fish is also unknown, since they were in their second year in the stream and could have come either from the tidewater area near the mouth of the river or from the untreated headwater areas. The latter source is the most likely, but too little is known of fish movement within the drainage system to be certain.

During the winter of 1953-54, further movement of the slide in the area of the falls barrier resulted in a complete block to upstream movement of steelhead, so that some of the value of rough fish control was not fully realized upstream. A separate project has since altered the falls, so that it again acts only as a rough fish barrier.

In 1955 further post-treatment electrosampling was performed on Big Sulphur Creek, as part of the long-term evaluation of the chemical treatment project. The three stations sampled produced 822 juvenile steelhead, 128 suckers, and 170 roach. At one of the stations (Station No. 2) it was found that the suckers were back to about the pretreatment level of abundance, but the steelhead continued to predominate by about 3 to 1. Creel censuses also showed excellent fishing again, as was observed in 1953 and 1954. The over-all picture was quite favorable three years after treatment.

n an	and the second	
<ul> <li>A second sec second second sec</li></ul>		

TADI	с.	C	
1001	Г.	<u> </u>	

# A Comparison of Fish Population Sampling in Big Sulphur Creek Belore and After Chemical Treatment

	Station No. 1					Station No. 3			
Species	Pretreat- ment	Post- treatment 1953	Post- treatment 1954	Post- treatment 1955	Pretreat- ment	Post- treatment 1953	Post- treatment 1954	Post- treatment 1955	Post- treatment 1955
Rainbow-steelhead trout	35	31	13	38	0	3,393		363	421
Western sucker Sacramento squawfish Venus roach	9 0 351	4 0 544	12 0 751	5 0 148	134 97 0	23 0 0		121 0 0	

Station No. 1 was located at The Geysers about three-quarters of a mile above start of treatment. An electric shocker was used in sampling. Practically the entire fish population was removed and counted.

,

Station No. 2 was obliterated by road building in 1954. About 30 rainbow-steelhead trout and a few suckers were observed in the area that year.

CALIFORNIA FISH AND GAME

# Dry Creek

Untrandad

ourners were observed in the area that year

Visual observations of Dry Creek in 1952 had shown that many rough fish were present, but no quantitative sampling was done. A check of the fishes killed in the treatment showed that roach and suckers predominated, with squawfish a close third. Trout, although abundant in a few areas, were generally scarce. Tule perch were well distributed in small numbers, but no smallmouth bass were found. The figures on the kill represent estimates made during brief observations. The 1953 electrosampling indicated that there was some reduction of rough fish in the treated area and an accompanying increase in the numbers of young steelhead. Table 6 shows, under the column "Station No. 2", the relatively large number of steelhead found in a 100-foot section. This is larger than the total number of steelhead estimated killed in the entire eight-mile treated area in 1952.

Population sampling was carried on in 1953 and a survey was conducted on the tributary streams to determine the upstream limits of squawfish and roach. In referring to Table 6 again, it may be seen that six species of rough fish made up the bulk of the pretreatment fish population at each of the two sampling stations checked by electric shocker in 1953. The average percentage of rough fish in the population was 84.

Post-treatment sampling in the Dry Creek drainage in 1954 revealed that hardheads, cottids, and sticklebacks virtually had been eliminated. Suckers, squawfish, and roach were still found in greatly reduced numbers. It is possible that they migrated into Dry Creek from the Russian River during the winter or that some of them were overlooked in determining the starting point of treatment in the tributary headwaters. It is encouraging to observe that in the first year following treatment the rough fish did not make a complete comeback, even though no barrier existed. No tule perch showed up in the 1953-54 pretreatment and posttreatment sampling.

Further sampling in Dry Creek in 1955 showed that this stream was returning rapidly to the pretreatment condition. Roach, suckers, and squawfish increased beyond the 1954 figures, while the juvenile steelhead population appeared to decline. The most obvious source of the rough fish was the main river. No barrier existed for the eight months when the creek was ''live'' to its mouth. Dry Creek was treated again in the summer of 1955, when spot rotenoning was undertaken to kill concentrations of squawfish.

### Maacama Creek

Preliminary population sampling and a check on upstream limits of rough fish were made prior to treatment in 1953. Table 7 shows the sampling results. Seven rough fish and two pan fish species were originally present. Roach made up about 50 percent and squawfish about 16 percent of the rough fish. Juvenile steelhead made up 15 percent of the population.

The results of the Maacama Creek chemical treatment may be divided into two parts. At Station No. 2, in the area below the flashboard dam installed April 14, 1954, electrosampling showed a large increase in roach. Green sunfish and tule perch were also found in larger numbers than before treatment, and bluegills appeared where none had been

		the second se	an an ann an An Ann an Ann	i ja näänä m <u>eänäänä muonina</u> ,				
New York	ur a naisina 1911. a	NAME OF A		-	eren er statione	s in the second s	an an an State and St	

TABL	3	6
------	---	---

# A Comparison of Fish Population Electrosampling in Dry Creek Before and After Chemical Treatment

		Station No. 1			Station No.	2		Station No. 3	
Species	Pretreat- ment	Post- treatment	Post- treatment	Pretreat- ment	Post- treatment	Post- treatment	Pretreat- ment	Post- treatment	Post- treatment
	1953	1954	1955	1953	1954	1955	1953	1954	1955
Rainbow-steelhead trout	0	22	51	387	56	37	Not	402	10
Western sucker Hardhead Sacramento squawfish Venus roach Sculpin Three-spined stickleback	44 2 36 7 0 0	17 0 0 5 0 0	19 0 8 126 0 0	260 15 119 985 3 123	120 0 6 18 1 10	151 0 65 19 0 0	Sampled in 1953	68 0 15 27 0 0	9 0 2 0 7 3

Station No. 2 is located in a section of the stream included in the 1952 partial treatment. Lampreys are not included, although they appear to have been reduced in numbers.

			TABL					÷-	. ,
A Compai	rison of Fish P	Station No. 1	rosampling in N	daacama Creek	Station No. 2		eatment 	Station No. 3	• •
Species	Pretreat- ment 1953	Post- treatment 1954	Post- treatment 1955	Pretreat- ment 1953	Post- treatment 1954	Post- treatment 1955	Pretreat- ment 1953	Post- treatment 1954	Post- treatment 1955
Rainbow-steelhead trout	21	81	445	12	9	192	Not	127	356
Western sucker Hardhead Sacramento squawfish Venus roach	8 0 6 147	0 0 0 38	1 0 130	18 13 38 0	4 0 7 102	9 0 27 202	Sampled	2 0 0 21	1 0 0 67
Bluegill Green sunfish Tule perch Sculpin	0 0 0 0	0 0 0 0	0 1 0 3	0 3 1 1	4 20 10 1	0 2 2 0	in 1953	1 0 0 3	0 0 0 2
Three-spined stickleback	Ŏ	2	1	Ō	ō	Ő		1	2

2002 partial treatment. Lampreys are not included, although they appear to have been reduced in numbers.

Stations Nos. 1 and 3 are located above a flashboard dam which was operated in the spring prior to the 1954 sampling. Station No. 2 is located below the flashboard dam.

0

observed earlier. Suckers, hardheads, and squawfish showed an appreciable reduction, but the steelhead population remained at its former low level. In the areas above the flashboard dam the steelhead population increased at least fourfold, while all rough fish showed a marked reduction in the population, with hardhead, squawfish, green sunfish, and tule perch absent. These findings, while less striking than in Big Sulphur and Dry creeks, show the same trend. It is evident that the installation of the flashboard dam was of value in preventing the reentry of rough fish.

In 1955 additional sampling showed that the ratio between young steelhead and rough fish had improved still more in favor of the former. Steelhead had increased to as much as 20 times the abundance found in 1954, while the population of roach, the only rough fish showing a significant increase, about tripled.

# Other Tributaries

Extensive preliminary field surveys were conducted in 1954.

Electrosampling on Mark West Creek and spot rotenoning on East Austin Creek showed that these streams were infested with rough fish far exceeding the young steelhead in numbers. Results were similar to those which were found on the experimental streams. Visual checks on the other tributaries showed the same condition.

il and a second

Population checks during treatment were made on nine of the tributaries by selecting random 100-foot stretches and counting all the dead fish seen. The percentage composition of the species was computed from these checks (Table 8). Two streams were too turbid to afford rechecks of much accuracy, but because of the amount of cubé powder used, there was little doubt that a high percentage of kill had occurred. Samples of the kill taken on the tributary streams indicated that the fish population was composed of an average of 14 percent game fish, including smallmouth bass and green sunfish, and 86 percent rough fish.

Evaluation by electrosampling the fish population was carried out in 1955 at selected stations on five of the tributaries for which pretreatment data were available. Table 9 shows the differences between pretreatment and post-treatment for these streams. The number of yearling and fingerling steelhead increased from 157 in 1954 to 1,673 in 1955. The change in abundance of rough fish for the same period was from 895 in 1954 to 130 in 1955, or to one-seventh of their former abundance. Exceptional trout fishing on some of the tributaries during the opening of the 1955 season was also observed.

Some of the five streams exhibited individual trends in population shift considerably at variance with the over-all picture. For example, on Forsythe Creek and the West Branch of the Russian River, Sacramento squawfish appeared at sampling stations where none were found before treatment. In the case of the latter stream, there was an almost equal increase in abundance of both juvenile steelhead and squawfish. Mark West Creek showed a 66 percent decrease in the numbers of juvenile steelhead in 1955. At the same time, however, there was a 92 percent decrease in rough fish.

Four other treated tributaries for which no comparable pretreatment figures were available were sampled with an electric shocker in E

awfish showed an ap remained at its former the steelhead popula. fish showed a market uawfish, green sunfish s striking than in Big It is evident that the in preventing the re-

ratio between young n favor of the former e abundance found in gh fish showing a sig.

ucted in 1954. rotenoning on East ested with rough fish sults were similar to eams. Visual checks n.

on nine of the tribnd counting all the pecies was computed to turbid to afford unt of cubé powder of kill had occurred. indicated that the percent game fish. 86 percent rough

was carried out in for which pretreatences between prcnumber of yearling to 1,673 in 1955. period was from former abundance. uring the opening

ids in population ire. For example, ian River, Sacranone were found re was an almost d and squawfish. the numbers of ; there was a 92

varable pretreatectric shocker in

### CHEMICAL CONTROL OF ROUGH FISH

		Game and pan fish	pan fish				Rough fish	h fish		
Stream	Brown trout	Rainbow- steelhead trout	Small- mouth bass	Green sunfish	Western sucker	Hardhead	Sacra- mento squawfish	Venus roach	Tule perch	Sculpin
Ackerman Creek Robinson Creek Feliz Creek		4.83 7.31 22.73			23.39 45.41 17.17		12.91 0.85 8.43	58.87 46.09 51.67		0.34
Forsythe Creek	0.33	21.64 21.23 0.49	3.35 9.32	3.91	$15.77 \\ 15.08 \\ 8.68 \\ 29.45 \\ 29.45 \\ 15.08$	3.66	2.88 23.29 15.47	54.86 58.10 68.03 38.77	2.84	1.68
McNab Creek		8.95 18.05		- ,. <u> </u>	18.69 22.55		9.03	64.83 45.11		5.26
Percentage by species, all atreams combined	0.37	11.50	1.16	0.56	21.86	0.41	8.98	54.04	0.31	0.81
Percentage by type		13.59	59				86.41	41		

Percentage Composition of the Fish Populations at Various Stations on Selected Tributary Streams of the

TABLE 8

Russian River Chemically Treated From August Through October, 1954

en de Sector de la companya de la compan	

TABLE 9
Comparison of Electrosampling Results Before (1954) and After (1955) Chemical Treatment of

Selected	Tributaries	of the	Russian	River

									1	Specie	8												T	ypes		
Name of stream	*Trout		West sucl		Sac mer squ fis	nto aw	Ver roa		Mo qu fis	ito	Sma moi ba	ıth	Gro sun	een fish		ule rch	Scu	lpin	Stic ba		*T	'rout	Ot	her	Tot	als
	1954	1955	1954	1955	1954	1955	1954	1955	1954	1955	1954	1955	1954	1955	1954	1955	1954	1955	1954	1955	1954	1955	1954	1955	1954	1955
Feliz Creek	6 35	986 325	29 22	0	1 . 1	0 16		0				0 0	02					0		0	686 35	986 325		0 17	119 159	986 342
Mark West Creek Robinson Creek	33 71 43	24 269	4	0	1	0	324	0	0	18	0	0	0		ļī	0	27	0	106		33 71 43	24 269	463		139 534 104	63 63 27(
Russian River, West Branch	2	69				68		Ū	Ĭ	-		0		ľ	1 -				Ĩ	_	2	69		73		142
Totals	157	1,673	131	2	74	84	483	0	0	18	50	0	2	16	1	0	48	0	106	10	157	1,673	895	130	1,052	1,80

-1

 $\widehat{}$ .

\* Includes resident rainbow trout and juvenile steelhead trout.

CALIFORNIA FISH AND GAME

「「「

1,803

1,052

130

895

10 157 1,673

0 106

U 48

\* Includes resident rainbow trout and juvenile steelhead trout

1955. The results are shown in Table 10. The favorable trend in species composition was evident here, as in other treated streams. Rough fish made up only about 10 percent of the total number of fish one year after treatment. The majority of the remainder were juvenile steelhead and a few juvenile silver salmon.

### TABLE 10

### Electrosampling Results for 1955 on Four Russian River Tributary Streams for Which No Pretreatment Data Are Available

				Species					
Streams	Trout*	Silver salmon	Western sucker	Sacra- mento squaw- fish	Venus roach	Scul- pin	Stickle- back	Total rough fish	Grand totals
<u>Ourseinakar</u>									
Cumminsky Creek	83	0	1	0	13	0	0	14	97
East Austin Creek									
Station No. 1	139	0	0	2	54	1	0	57	196
Station No. 2	278	33	ŏ	2 0	14	8	0	22	333
Mewhinney									
Creek	14	0	0	4	0	0	0	4	18
Pieta Creek	319	0	0	0	0	0	0	0	319
Totals	833	33	1	6	81	9	0	97	963

\* Includes resident rainbow trout and steelhead trout.

From the first year's follow-up electrosampling on a number of the treated tributaries of the Russian River, it was concluded that in general the chemical treatment was at least temporarily successful. It resulted in a reduction in the numbers of rough fish, with a simultaneous increase in juvenile steelhead, in nearly all of the tributaries. Sampling showed that juvenile steelhead, together with other game fish, made up less than 1 percent of the fish population before treatment. In 1955, about 67 percent of the population was in this category, increasing about 13 times. Of the remaining 33 percent, 17 percent were roach and 6 percent squawfish. No smallmouth bass were observed, but suckers, sculpins, sticklebacks, and tule perch were found in small numbers.

### Sampling the Main River

Preliminary work on the Russian River rough fish control project, especially on the three experimental streams, raised a pertinent question concerning the fish population in the main river. If juvenile steelhead were scarce in the tributaries, was it because they had sought refuge in the larger water? However, poor angler success for trout in the main river suggested a very low population there. Fishing for other game species was also poor. It was suspected, therefore, that the main river also had a large rough fish population. In 1953, advantage was taken of the emergency shutoff of the Pacific Gas and Electric Company power plant diversion in Potter Valley to sample fish populations between October 24 and October 27, 1953. During this period a 2-69855 survey of the fish population was made at selected stations between Potter Valley on the East Branch and Hacienda on the main Russian River. Although the flow was cut almost to zero at the powerhouse the effect on the river below was to reduce its flow to 50 c.f.s. The fish population was sampled by beach seines, gill nets, and spot rotenoning. The results showed a population of 90 percent rough fish, 8 percent warmwater game fish, and 2 percent resident trout and juvenile steelhead.

An additional survey, using beach seines, was made in July of 1954 in a 20-mile section between Mirabel Park and Jenner. This section has a low gradient and, with the exception of the brackish estuary, appears to offer an ideal habitat for warmwater fishes. The results revealed a population dominated by rough fish. Carp were most prominent by weight and by numbers, with suckers second in abundance, among the rough fish. Warmwater game fish were scarce, with smallmouth bass being the only species taken in significant numbers. In the lowermost stretch of the river, shad fingerlings were the most abundant of any species encountered.

Rechecks of the fish population following treatment of the main river revealed 22 species of true fishes and 2 species of lampreys. ()f the dead fish observed in the treated area, suckers were estimated to represent approximately 90 percent of the total population. Sacramento squawfish were second in abundance, comprising about 5 percent. Tule perch accounted for about 2 percent and smallmouth bass less than 0.5 percent. The remaining 14 species were scarce and together comprised only 2.5 percent of the population. The rough fish, therefore, represented at least 97 percent of the fish population.

The only evaluation of the results of the control program on the main river has been in the form of observations of summer fishing. Prior to treatment fishing in this part of the river was primarily for warmwater fishes. The spring and summer of 1955 saw a large, successful summer fishery for trout (juvenile steelhead) where none had existed for years. Whether or not this fishery is only a temporary condition will be revealed by further evaluation work.

### The Follow-up Program

The follow-up program consists of a five- to eight-year study of changes in the fish population in the Russian River and its tributaries. Through population sampling, an attempt will be made to discover the recovery rate of the rough fish, the amount of increase in the juvenile steelhead population, and the length of time that the beneficial results of the treatment will last. Winter creel censuses on the main river should reflect the effect of the treatment project upon the runs of adult steelhead, while censuses during the trout season should give an idea of the role of juvenile steelhead in the summer fishery.

### DISCUSSION

### Sources of Reinfestation

Final examination of the treated areas revealed no living fish, but it is scarcely conceivable that every pool supporting rough fish was discovered and treated. Furthermore, it is known that numerous sources for reinfestation of rough fish exist. As mentioned earlier, preliminary simpling of the upstream limits of rough fish in the tributary streams revealed high concentrations of salmonids in many instances. Where the latter were in a ratio of more than 100 to 1 over the rough fish, it was not believed justifiable to treat. In other cases, again because of the preponderance of salmonids, the upstream limits were fixed by the extent of the distribution of Sacramento squawfish. Therefore, the headwaters still contained some rough fish after the treatment was concluded.

Three streams, Big Sulphur, Dry, and Maacama creeks, were treated the previous two seasons but not in 1954. It was learned through subsequent electrosampling that large rough fish had managed to enter Dry **Creek** during the winter of 1953-54. Some rough fish may also have entered the two other streams.

**It has already been mentioned that, although the lowermost applica**tion of rotenone was made at Healdsburg, the effects were felt all the way to the mouth of the Russian River. The resulting kill was not universal and many undesirable fish in that area were still free to travel upstream. The Healdsburg Recreation Dam acts only as a partial fish barrier. Literally thousands of carp were made sick by the exposure to cubé powder below Healdsburg. Judging from the few dead carp found, however, most of them probably recovered.

Another source of rough fish is by way of the Pacific Gas and Electric Company diversion from Van Arsdale Dam on the Eel River to the headwaters of the East Branch of the Russian River in Potter Valley. Although carp, Sacramento squawfish, and the majority of other warmwater fishes are absent from the Eel River, Humboldt suckers, green sunfish, and sculpins are present in the river above Van Arsdale Dam.

Many farm ponds are scattered throughout the Russian River drainage. A large share of these have been stocked with fish by the California Department of Fish and Game as part of its farm fish pond program, but others have been subject to indiscriminate and unauthorized planting with a variety of fishes by the owners. The farm ponds are located on the tributaries and, in general, are inaccessible to rough fish from the river. Rough fish existed in these tributaries prior to construction of the ponds, however, and the ponds may thus present another source of infestation.

A final source is the accidental or deliberate spread of rough fish by anglers and other persons. Some individuals attempt independently to help fish conservation by planting fish, while anglers frequently use bait minnows obtained from different drainages.

# The Role of Public Relations

Public relations was found to play a major role in the rough fish control project. Although attention was given to this aspect of the work through newspapers, radio, and word of mouth, it was evident from complaints that still more effort could have been expended. It is obvious that public support is valuable in such a drastic management procedure as chemical control of rough fish in an entire drainage system.

ſΕ

lected stations between la on the main Russian ero at the powerhous low to 50 c.f.s. The fish s, and spot rotenoning rough fish, 8 percent t trout and juvenile

made in July of 1954 nner. This section has skish estuary, appears 'he results revealed a ; most prominent by bundance, among the vith smallmouth bass rs. In the lowermost ost abundant of any

itment of the main vies of lampreys. Of s were estimated to ulation. Sacramento out 5 percent. Tule outh bass less than and together comigh fish, therefore, ion.

ol program on the of summer fishing. was primarily for w a large, successwhere none had a temporary con-

ht-year study of id its tributaries. e to discover the e in the juvenile beneficial results the main river he runs of adult ld give an idea

'ing fish, but it h fish was disnerous sources

### CALIFORNIA FISH AND GAME

Thorough advertisement and a program of public education regarding the purpose of the project and the manner of accomplishment are needed. If this is done, it should, in a large measure, offset adversecriticism.

# **Observed Effects of Rotenone**

The effects of rotenone should be considered in three categories. First is its general killing effect as it varied under different flow conditions. One thing of interest is the apparent flushing action of the rapidly in. creasing flows caused by rain. During the tributary treatment this phenomenon was first noticed and it served to explain in part why the main river treatment carried so far. Near the end of the treatment program in East Austin Creek a steady two-day rain occurred. Until that time, the distance the chemical traveled downstream was limited to not more than a mile. It is thought that a low flow and dilution were responsible for the limited effect. Following the rain, however, fish in untreated Austin Creek, of which East Austin is a tributary, began dying and the effects were noted as far downstream as the Russian River. It is believed that much of the cubé powder in the initial application, in spite of its suspension in highly divided form in the water, had settled and otherwise become static on the sides and bottom of the streams. The flushing of the channel by rain, which at least doubled the flow, seems to have churned up the chemical and pushed it farther downstream, counteracting the dilution to some extent.

Similar changes occurred in the Russian River. Treatment began in Potter Valley on November 6. Intermittent rain fell throughout the latter half of the treatment, which ended on November 10. Rain on the previous day, coupled with the release of 100 c.f.s. of water from the powerhouse diversion, caused the river to rise several feet, with effects resembling those on East Austin and Austin creeks. In other tributary streams, where the flow remained stable, no such action was observed.

There were noticeable differences in the effects of the rotenone upon the various species of fishes in the drainage. It took from as little as 10 minutes to as much as two hours for the chemical to kill fish. The speed with which the chemical killed depended upon species, temperature. and the character of the stream bottom. Despite the low flow and the shallow areas in the headwaters of the tributaries, the low temperatures required a longer exposure of the fish before they died. In lower stretches, where temperatures were higher, killing was much quicker. Deep pools also caused the rotenone to take longer to become effective, mainly because of difficulty in spreading the mixture throughout the lower levels of the pool and because of underflow.

In general, fish of any given species succumbed to the rotenone in direct relation to their size, the smaller ones dying first. This was not entirely due to the behavior of the large fish, which generally fied to the bottom, for small fish died even when seeking refuge in deeper water.

There was also a marked species difference in susceptibility. Of the fishes observed dying from chemical treatment, susceptibility to the rotenone is rated as follows, with the most susceptible species first:

122

i

ic education regarding f accomplishment and leasure, offset advers

three categories. First erent flow conditions ion of the rapidly in atary treatment this lain in part why the nd of the treatment rain occurred. Until tream was limited to w and dilution were in, however, fish in a tributary, began am as the Russian in the initial appliform in the water, ; and bottom of the it least doubled the pushed it farther ent.

reatment began in ell throughout the er 10. Rain on the of water from the l feet, with effects In other tributary ion was observed. he rotenone upon om as little as 10 ll fish. The speed ies, temperature. low flow and the ow temperatures died. In lower s much quicker. become effective, throughout the

the rotenone in t. This was not rally fled to the leeper water. tibility. Of the tibility to the pecies first:

### CHEMICAL CONTROL OF ROUGH FISH

- 1. Rainbow-steelhead
- trout: 2. Tule perch;
- 3. Hardhead:
- 4. Sacramento squaw-
- fish; 5. Smallmouth bass :

- 6. Roach:
- 7. Western sucker :
- 8. Three-spined stickleback :
- 9. Hitch;
- 10. White catfish ;
- 11. Carp.

Recovery was noted only among the carp.

Literature regarding the effects of rotenone upon man has, in the past, dealt only with lake treatment, where exposure to the chemical, although severe, has been limited to only one or two days. In this project, personnel were exposed more or less continuously for periods up to three weeks. Symptoms of rotenone poisoning similar to allergic reactions were observed. Headache, sore throats, and other cold symptoms were the primary complaint. In addition, sores developed on mucous membrane areas. The skin wherever moist from perspiration, broke out in an eczema-like rash. This was most prominent in areas such as under the arms and where the clothing was tight, as at the neck and wrists. This was followed by a sloughing of the skin and resulting tenderness. Eyes were also severely irritated and inflammation lasted for a week or more. Loss of appetite and inability to taste accompanied the other symptoms. It is possible that protective devices might be found which would prevent some of the symptoms. In the future, preference could be given to newer forms of the chemical as, for example, wettable rotenone powder or paste, or emulsifiable rotenone in liquid form. Emulsifiable rotenone has the additional advantage of better dispersal. The increased safety and health of the personnel should warrant the higher cost of these newer products.

# **ACKNOWLEDGMENTS**

Acknowledgments are due the many California Department of Fish and Game employees who assisted with the chemical application and electrosampling at various periods throughout the project. Special thanks should go to the host of sportsmen and ranchers who contributed their labor, interest, and cooperation. We are indebted to the City of Santa Rosa and to the Pacific Gas and Electric Company for their cooperation in controlling water releases for us.

### SUMMARY

Nearly half the Russian River drainage system in Mendocino and Sonoma counties, California, was treated chemically to control rough fish and improve the steelhead fishery. This form of management was chosen because it was believed that rough fish were affecting the fishery adversely. There was little precedence for chemical control of rough fish in streams on this scale, so the project was largely experimental in nature.

The operational phases of the project took place over a three-year period from 1952 to 1954, inclusive, and included pretreatment population sampling and rechecking immediately following treatment. A total of 286 miles of stream, covering the tributaries and most of the main

### CALIFORNIA FISH AND GAME

river, was chemically treated at an estimated cost of approximately \$6,000, or \$20 per mile. Slightly more than 9,720 pounds of cubé powder were applied.

Twenty-nine species of fishes, including two lampreys, were observed following the treatment. From counts of dead fish it was estimated that the population in the drainage during the summer consisted of less than 1 percent game fish. The dominant rough fish was the Western sucker, representing 90 percent of the total. Roach, carp, and squawfish ranked second, third, and fourth in the population check. Salmonids, most of which were juvenile steelhead, were scarce except in the headwater areas of the tributary streams. Other game fish, of which the smallmouth bass was the most prominent, were so scarce that they could hardly provide a fishery. Observations following chemical treatment indicated an almost complete kill in the treated areas.

Electrosampling in 1955, the first year after treatment, indicated that at least temporary benefits were derived from the project. The sampling, which was largely restricted to the tributary streams, showed that the juvenile steelhead population increased about 13 times, while at the same time the rough fish population was drastically reduced.

Future work will consist of an extensive sampling program and creel checks to evaluate the work in terms of benfits to the steelhead fishery. The economic feasibility of the project should be revealed by the permanency of the increase of game fish and the rate of recovery of the rough fish population. This part of the project may require as much as eight years.