CAMRY 98





тоуота Camry**98**



Toyota Camry XLE V6 Shown in Champagne Beige Metallic with Optional Equipment

Uncompromising

Admire Camry's elegant and distinctive styling in your choice of four superbly equipped models, CE, CE V6, LE or XLE V6. Delight in the fluid power of Camry's exceptionally engineered 4-cylinder and V6 engines. Engines that not only operate silently and smoothly, but do so with respect for our valuable resources and the environment. Relax in Camry's spacious, comfortable, well appointed and remarkably silent interior. Re-awaken your driving spirit with Camry's precise handling, smooth ride and solid road-holding ability. Take comfort in the fact that the 1998 Camry already meets many future proposed Federal safety regulations. Camry reflects the Quality, Dependability and Reliability upon which all Toyota vehicles are measured.

Q.D.R. It's Toyota's commitment to you.



Toyota Camry XLE V6 Shown in Antique Sage Pearl (Optional Equipment Shown)



Toyota Camry LE Shown in Blue Dusk Pearl (Optional Equipment Shown)



Toyota Camry CE Shown in Jewel Green Pearl (Optional Equipment Shown)





Camry XLE V6 Shown in Black with Optional Equipment

Camry's bold styling appeals to the senses and sensibilities.

The passenger compartment is extended forward for

a contemporary profile and ample passenger room. The flowing roofline

provides an elegant touch while Camry's hood slopes to blend aerodynamically

with the grille and headlamp assemblies.

- 4 **-**

Фтоуота Camry**98**



Camry XLE V6's Handsome Optional Leather-Trimmed Interior Shown in Oak

Take Comfort

Elevate your comfort level to new heights. Thoughtful Camry touches such as fully reclining front bucket seats, front and rear cupholders, driver and front passenger vanity mirrors, and adjustable rear seat headrests are standard on all models. Move up to Camry LE and you'll also enjoy such comforts as air conditioning, power windows, door locks and heated mirrors, a premium audio system with rear glass imprinted antenna and more. Camry XLE V6 ups the ante further with power driver and front passenger seats, leather wrapped steering wheel and a 6-speaker AM/FM cassette with diversity antenna system. Plus you can order keyless entry and a vehicle theft deterrent system.

Form & Function

The Camry instrument panel design is flowing, elegant, exceedingly functional, safety conscious and ergonomically correct. A tilt steering wheel, driver and front passenger airbags, front seatbelt pre-tensioners/force limiters, variable intermittent wipers, and a 4-speaker AM/FM stereo cassette* are but a few of the standard features on every Camry. Option packages are available for Camry CE and CE V6 that include features such as power windows/door locks/mirrors, cruise control and air conditioning. Camry LE option packages include such amenities as power driver and front passenger seats, power moonroof, alloy wheels and more. The option packages for Camry XLE V6 pamper you with the likes of a moonroof, keyless entry, a vehicle theft deterrent system, leather trimmed seats and traction control to name but a few.

Step Inside



Camry's Holder for Sunglasses or a Garage Door Opener



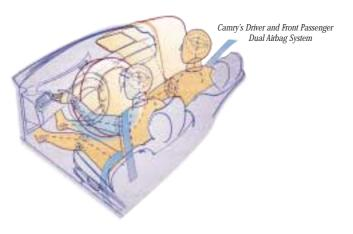
Camry's Power Window and Door Lock Control (Optional on CE/CE V6)



Camry's Dual Cup Holders



Camry's Elegant and Exceedingly Functional Instrument Panel (XLE V6 Shown)



^{*6} speakers on XLE V6

тоуота Camry**98**



Camry LE Shown in Ruby Pearl with Optional Equipment

Camry LE / XLE V6

engineered to deliver a level of performance that will not only satisfy – but impress – the most discriminating of drivers. With a choice of 4-cylinder (LE) or 6-cylinder (XLE V6), responsive variable-assist power steering and road-smoothing 4-wheel independent suspension, you can merge confidently onto highways and nimbly pick your way through city traffic. 4-wheel disc brakes – standard with the XLE V6 – help assure quick, fade resistant stops. And when you are forced to make a sudden stop, the standard 4-wheel A.B.S. (Antilock Braking System) helps you maintain steering and braking control, even on slippery pavement.



Comfortable, Attractive Camry LE Premium Cloth Interior Shown in Sage

- 9 -

Фтоуота Camry**98**



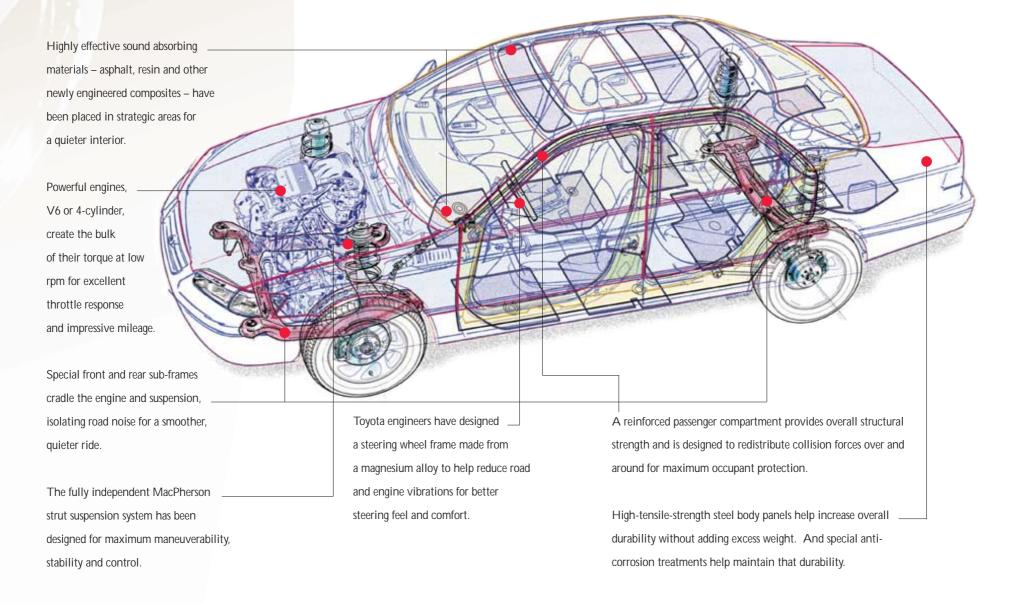
Camry CE Shown in Jewel Green Pearl with Optional Equipment

When Camry is the topic of conversation, even the most basic model is anything but basic. Motive force for the Camry CE is a superbly smooth and silent 133 horsepower, balance-shaft equipped, 4-cylinder engine. Coupled to the easy-shifting 5-speed overdrive manual transmission, or available 4-speed automatic, Camry CE turns in outstanding performance along with remarkable fuel economy. You'll also enjoy such conveniences as an AM/FM cassette, console box with cover, front and rear cup holders, handy

front door pockets and storage for your sunglasses or garage door remote. With the CE V6 you'll not only enjoy the enthusiastic performance of its 194 hp. V6 engine, but Camry's electronically controlled, 4-speed automatic transmission with a lock-up torque converter for maximum fuel efficiency.

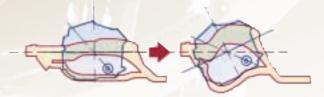
Spacious. Comfortable. Silent.
Thoughtfully appointed.
Camry CE/CEV6 are all of these plus an outstanding value. If this is your first Camry, be prepared to be pampered.

Engineering



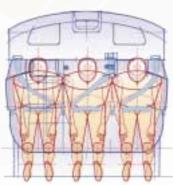
тоуота Camry 98

Camry Safety Features



During frontal impact, the engine supports are designed to pivot forward and drop down to help prevent the engine and other components from entering the passenger compartment.

With the centre-seat shoulder belt, all rear-seat passengers have 3-point belts with ALR/ELR systems. Emergency Locking Retractors (ELR) are designed to lock in a sudden stop and Automatic Locking



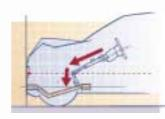
Retractors (ALR) can be manually locked so a child's safety seat can be secured in the rear without a locking clip.

For your driving safety, A.B.S.

(Antilock Braking System) on CE V6, LE and XLE V6, helps maintain steering control under hard braking conditions.

Traction control is also available

on XLE V6 to reduce wheelspin when accelerating on slippery or loose surfaces.



The steering column incorporates an energy-absorbing plate and breakaway lower column to help protect the driver in the event of a frontal collision.

Accessories

- 1 INTEGRATED FOG LIGHTS PROVIDE IMPROVED ROAD
 VISIBILITY AND ADDS A SPORTY LOOK TO YOUR CAMRY.
- 2 PROTECT YOUR INVESTMENT WITH A GENUINE TOYOTA
 SECURITY OR KEYLESS ENTRY SYSTEM (TVIP). RS3000
 OFFERS REMOTE ARM/DISARM AND DOOR LOCK/UNLOCK,*
 GLASS BREAKAGE SENSOR, STARTER DISABLE AND MANY
 OTHER SECURITY AND CONVENIENCE FEATURES.
 *MUST BE EQUIPPED WITH POWER DOOR LOCKS
- 3 TOYOTA GENUINE GOLD EMBLEM KITS PROVIDE
 24-KARAT GOLD QUALITY THAT HIGHLIGHTS YOUR CAMRY
 WITH A BRILLIANT, LONG LASTING FINISH AND TO
 ENHANCE THE SWEEPING REAR DECK OF YOUR CAMRY,
 CHOOSE A SPORTY REAR SPOILER
- 4 A TOYOTA GENUINE CARGO NET IS A HANDY AND INEXPENSIVE WAY TO ORGANIZE YOUR TRUNK AREA.

 QUICKLY AND EASILY INSTALLED AND REMOVED.
- **5** CHOOSE FROM THE LATEST IN TOYOTA AUDIO
 COMPONENTS TO GET THE BEST SYSTEM FOR YOUR
 LISTENING NEEDS. CHOICES INCLUDE A SINGLE OR 3-DISC
 IN-DASH PLAYER OR A 6-DISC REMOTE CD CHANGER.







-12-

1998 Camry Features

NEW VEHICLE WARRANTY SUMMARY

NO DEDUCTIBLES NO TRANSFER FEES

COMPREHENSIVE COVERAGE – 3 YEARS OR 60,000 KM

This warranty covers repairs on any part of the vehicle that is defective in material or workmanship under normal use & maintenance. Different warranties apply to original tires.

POWERTRAIN COMPONENTS -5 YEARS OR 100,000 KM

This warranty covers repairs to powertrain components that are defective in material or workmanship under normal use and maintenance.

MAJOR EMISSION CONTROL COMPONENTS -8 YEARS OR 130,000 KM

This warranty covers repairs to specified major emission components that are defective in material or workmanship under normal use and maintenance.

CORROSION PERFORATION – 5 YEARS UNLIMITED DISTANCE

Any sheet metal found, under normal use, to have developed a perforation from corrosion due to defects in material or workmanship.

WEVE GOT YOU COVERED!



With Extra Care Protection,[™] your new Toyota has inflation protected coverage from mechanical failure, road emergencies, and much more. It is the affordable and cost effective way to guarantee your peace of mind and to protect your investment whether you buy or lease. ECP is not a warranty... it's much more! It can provide you and your new Toyota with coverage such as Towing, Emergency Road Service, Rental Assistance, and Tire Road Hazard Protection. It can take over with Mechanical Protection when your Toyota factory warranty ends. Please consult with your Toyota Dealer about this valuable option, because with ECP, "we've got you covered!"

_			,	
	THE FOLLOWING EQUIPMENT	IS COMMON TO ALL CAMRY M	ODELS	
	CLIMATE CONTROL: Rear Seat Heater Ducts. COLOUR-KEYED: Bumpers, Grille, Door Handles, Body Side Mouldings. CONVENIENCE ITEMS: Digital Clock, Fr/Rr Cup Holders, Gigarette Lighter, Fuel Cap Hanger, Accessory Power Outlet, Sunglass/Garage Door Remote Storage, Tissue Dispenser, Assist Grips. EXTERIOR FEATURES: Highmount Stoplamp, Body Side Mouldings. EXTERNAL MIRRORS: Remote Control, Dual. FLOOR MATERIALS: Carpeting.	FRONT SEAT ADJUSTMENTS: Recline, Headrest-Vertical. FRONT SEAT TYPE: Low Back Buckets. HEADLAMPS: Halogen, Aero Style, Automatic Headlamp Cancel System. INSTRUMENTATION: Tachometer, Dual Trip Odometer, Water Temperature Gauge. INTERIOR LAMPS: Trunk, Glove Box, Ashtray & Ignition Key. INTERIOR TRIM: Semi-Fabric Door Trim, Door Map Pockets, Fabric Headliner, Driver Footrest.	INTERNAL MIRRORS: Day/Night Rear View Mirror, Driver & Front Passenger Vanity Mirrors. REAR SEAT ADJUSTMENTS: 60/40 Split, Fold-Down Seatback, Foldable Armrest, Security Locks, Headrest-Vertical. SAFETY: Driver & Front Passenger Airbag Supplemental Restraint System (SRS)* & Pretensioners/Force Limiters, Anchor Points for Child Restraint Seats, 3-Point Lap & Shoulder Belts, Child Protector Rear Door Locks, Adjustable "B" Pillar Shoulder Belt Anchors.	SECURITY: Remote Fuel Lid Release, Glove Box Lock, Remote Trunk Release with Cancel Feature. STEERING: Power—Variable Assist, Rack & Pinion. STEERING WHEEL: Till, 4-Spoke. STORAGE: Front & Centre Console Box. TRUNK/CARGO: Carpet, Interior Trunk Access. WARNINGS: Door Ajar, Low Fuel, Low Washer Fluid. WHEELS: Full Wheel Covers. WINDOWS: Side Window Defoggers, Electric Rear Window Defoster—with Timer, High Solar Energy Absorbing Tinted Glass, Windshield Shade Band. WIPERS: Variable Intermittent.
	SEDAN CE/SEDAN CE V6 ADDS			
	AUDIO: AM/FM Cassette, 4-Speakers. BRAKES: (CE) Power—Assisted, Front Ventilated Disc, Rear Drum; (CE V6) Power—Assisted,	4-Wheel Disc, A.B.S. (Antilock Braking System). ENGINE: (CE) 2.2 Litre, 133 HP, Sequential Electronic Fuel Injection, 16-Valve, DOHC,	4-Cylinder, Balance Shafts; (CE V6) 3.0 Litre, 194 HP, Sequential Electronic Fuel Injection, 24-Valve, DOHC, Aluminum Alloy V6.	TRANSMISSION: (CE) 5-Speed, Manual, Overdrive; (CE V6) 4-Speed, Automatic, ECT, Overdrive, Lock-Up Torque Converter.
	SEDAN LE/SEDAN XLE V6 ADDS			
	AUDIO: (LE) Premium AM/FM Cassette, 4-Speakers, Glass Imprinted Antenna, (XLE V6) Premium AM/FM Cassette, 6-Speakers, Glass	Retained Accessory Power, Cruise Control, (XLE V6) Front Seatback Pockets. DRIVER SEAT ADJUSTMENTS: (LE) Cushion	ENTRY ASSISTANCE: (XLE V6) Illuminated Entry with Fadeout System. EXTERIOR FEATURES: Front & Rear Splash	INTERNAL MIRRORS: (XLE V6) Driver & Front Passenger Illuminated Vanity Mirrors. SEAT MATERIAL: Premium Cloth.

FLOOR MATERIALS: Carpet Mats.

SECURITY: Power Door Locks, Key Lockout

TRANSMISSION: 4-Speed, Automatic, ECT,

Overdrive, Lock-Up Torque Converter.

STEERING WHEEL: (XLE V6) Leather Wrapped.

Height, Headrest-Vertical & Tilt; (XLE V6) Lumbar Guards.

BRAKES: (LE) Power-Assisted, Front Ventilated Support (Driver), Cushion Height (Power), Fore/Aft EXTERNAL MIRRORS: Power Remote Control,

Disc, Rear Drum; A.B.S. (Antilock Braking System) (Power), Headrest-Vertical & Tilt, Recline (Power). Heated.

(XLE V6) Power–Assisted, 4-Wheel Disc, A.B.S. ENGINE: (LE) 2.2 Litre, 133 HP, Sequential

CLIMATE CONTROL: Air Conditioning. COLOUR-KEYED: Mirrors. CONVENIENCE ITEMS: (LE/XLE V6) Balance Shafts; (XLE V6) 3.0 Litre, 194 HP, Sequential Electronic Fuel Injection, 24-Valve, DOHC, Aluminum Alloy V6. (LE) Headrest-Vertical & Tilt (XLE V6) Cushin Vertical & Tilt, Recline (Power), Headrest-Vertical & Tilt, Recline (Power).		WINDOWS: Power–Central Control, Driver Side Auto Down.			
FACTORY OPTIONS	SEDAN CE	SEDAN CE V6	SEDAN LE	SEDAN XLE V6	
4-Speed Overdrive Automatic Transmission with Lock-Up Torque Converter & Overdrive Cancel Switch	0	•	•	•	
Air Conditioning	0		•	•	
PACKAGES AVAILABLE:					
CE/CE V6 Package: Power Windows with Central Control & Driver-Side "Auto Down", Retained Accessory Power, Power Door Locks with "Key Lockout" Protection, Cruise Control, Colour-Keyed Power Remote Control Mirrors, Air Conditioning LE Package #1: Power Driver & Front Passenger Seats with Fore/Aft, Recline & Cushion Height Power Adjustments LE Package #2 Includes: LE Package #1 Plus (4) Aluminum Alloy Wheels, 6-Speaker AM/FM Cassette with Diversity Antenna,	0	0	0		
Power Tilt & Slide Moonroof, Map Lamp			0		
XLE V6 Package #1 : Power Tilt & Slide Moonroof, Map Lamp, (4) Aluminum Alloy Wheels, Traction Control System				0	
XLE V6 Package #2 Includes: XLE V6 Package #1 Plus Leather Seat Surfaces, Synthetic Leather Door Trim, Leather Wrapped Shift Knob, Vehicle Theft Deterrent with Immobilizer & Keyless Entry System				0	
DEALER OPTIONS					
Compact Disc Player/Autochanger, Gold Emblem Kit, Front End Mask, Cargo Net, Cargo Mat	0	0	0	0	
Rear Spoiler with Highmount Stoplamp, Wood Dash Accents, Fog Lamps	0	0	0	0	
Front & Rear Splash Guards	0	0			
Protective Floor Mats	0	0			
Theft Deterrent System, Centre Armrest, Block Heater, Moonroof Air Deflector †	0	0	0 †	o†	
Aluminum Alloy Wheels	0		0		

Electronic Fuel Injection, 16-Valve, DOHC, 4-Cylinder, FRONT PASSENGER SEAT ADJUSTMENTS:

○ - Optional • - Standard *See Airbag Notice

Imprinted & Diversity Antenna System.

(Antilock Braking System).

AIRBAG NOTICE: The 1998 Camry features a driver & front passenger airbag Supplemental Restraint System (SRS) which activates only in a front-end collision of sufficient magnitude to inflate the bags. In moderate frontal collisions, the airbags may not inflate, in a rear or side collision the airbags are designed not to inflate, so the primary protection is provided by the lap and shoulder belt system. Seat belts must be worn at all times by all occupants.

TOYOTA CANADA INC. Specifications and equipment are based on information available at time of printing and are subject to change without notice. In some cases, features, although shown as, or stated to be standard equipment, may nonetheless be optional or not available. For details on options, accessories and specifications, contact your Toyota Dealer.

Canadian vehicles equipped with daytime running lights.

1998 Camry Specifications

		SEDAN CE	SEDAN CE V6	SEDAN LE	SEDAN XLE V6	
Engine 5S-FE	2.2 Litre (2164 cc), 4-Cylinder, DOHC, 16-Valve, Sequential Multi-Point Electronic Fuel Injection, Balance Shafts	•		•		
1MZ-FE	3.0 Litre (2995 cc), Aluminum Alloy V6, DOHC, 24-Valve, Sequential Multi-Point Electronic Fuel Injection		•		•	
Compression Ratio	9.5:1	•				
	10.5:1		•		•	
Horsepower (kW) 133 (99) @ 5200 rpm		•		•		
	194 (145) @ 5200 rpm		•		•	
Torque (N.m)	147 (199) lb. ft. @ 4400 rpm	•		•		
	209 (283) lb. ft. @ 4400 rpm		•		•	
Drivetrain	Front Engine/Front-Wheel Drive		•	•	•	
	Traction Control System (TRAC)				0	
Fransmission 5-Speed Overdrive Manual		•				
	4-Speed Electronically Controlled Overdrive Automatic with Lock-Up Torque Converter & Overdrive Cancel Switch	0	•	•	•	
Suspension Front: Gas-Filled MacPherson Struts, Coil Springs & Stabilizer Bar		•	•	•	•	
	Rear: Independent: Dual Link MacPherson Strut Type, Coil Springs & Stabilizer Bar	•	•	•	•	
Brakes	Power-Assisted Front Ventilated Discs/Rear Drums			•		
	Power-Assisted 4-Wheel Discs (Front Ventilated Discs)		•		•	
	A.B.S. (Antilock Braking System)		•	•	•	
Steering	Rack & Pinion with Variable Power Assist	•	•	•	•	
Tires All-Season Radials	Michelin P195/70R14, Full-Size Spare	•		•		
	Dunlop P205/65R15, Full-Size Spare		•		•	
DIMENSIONS	mm (in.)					
Length	4785 (188.4)					
Width	1780 (70.1)					
Height (Unloaded)	CE/LE 1415 (55.7) CE V6/XLE V6 1420 (55.9)					
Wheelbase	2670 (105.1)					
Tread	Front: 1545 (60.8) Rear: 1520 (59.8)					
Headroom	Front: 000 (20.6) Door: 040 (27.0)					
neaul 00111	FIUIL. 700 (30.0) Redi. 740 (37.0)					
w/Moonroof Option	Front: 980 (38.6) Rear: 940 (37.0) Front: 950 (37.4) Rear: 914 (36.0)					
w/Moonroof Option	Front: 950 (37.4) Rear: 914 (36.0)					
w/Moonroof Option Legroom Shoulder Room	Front: 950 (37.4) Rear: 914 (36.0) Front: 1102 (43.4) Rear: 902 (35.5) Front: 1427 (56.2) Rear: 1425 (56.1)					
w/Moonroof Option Legroom	Front: 950 (37.4) Rear: 914 (36.0) Front: 1102 (43.4) Rear: 902 (35.5) Front: 1427 (56.2) Rear: 1425 (56.1) kg (lbs.)	•/0	I			
w/Moonroof Option Legroom Shoulder Room	Front: 950 (37.4) Rear: 914 (36.0) Front: 1102 (43.4) Rear: 902 (35.5) Front: 1427 (56.2) Rear: 1425 (56.1) kg (lbs.) Manual/Automatic 1360 (2998)/1380 (3042)	•/0				
w/Moonroof Option Legroom Shoulder Room	Front: 950 (37.4) Rear: 914 (36.0) Front: 1102 (43.4) Rear: 902 (35.5) Front: 1427 (56.2) Rear: 1425 (56.1) kg (lbs.) Manual/Automatic 1360 (2998)/1380 (3042) Automatic 1415 (3119)	•/0		•		
w/Moonroof Option Legroom Shoulder Room	Front: 950 (37.4) Rear: 914 (36.0) Front: 1102 (43.4) Rear: 902 (35.5) Front: 1427 (56.2) Rear: 1425 (56.1) kg (lbs.) Manual/Automatic 1360 (2998)/1380 (3042) Automatic 1415 (3119) Automatic 1415 (3119)	•/0	•	•		
w/Moorroof Option Legroom Shoulder Room CURB WEIGHT	Front: 950 (37.4) Rear: 914 (36.0) Front: 1102 (43.4) Rear: 902 (35.5) Front: 1427 (56.2) Rear: 1425 (56.1) kg (lbs.) Manual/Automatic 1360 (2998)/1380 (3042) Automatic 1415 (3119) Automatic 1415 (3119) Automatic 1475 (3252)	•/0	•	•	•	
w/Moonroof Option Legroom Shoulder Room	Front: 950 (37.4) Rear: 914 (36.0) Front: 1102 (43.4) Rear: 902 (35.5) Front: 1427 (56.2) Rear: 1425 (56.1) kg (lbs.) Manual/Automatic 1360 (2998)/1380 (3042) Automatic 1415 (3119) Automatic 1415 (3119) Automatic 1475 (3252)	•/0	•	•	•	
w/Moorroof Option Legroom Shoulder Room CURB WEIGHT	Front: 950 (37.4) Rear: 914 (36.0) Front: 1102 (43.4) Rear: 902 (35.5) Front: 1427 (56.2) Rear: 1425 (56.1) kg (lbs.) Manual/Automatic 1360 (2998)/1380 (3042) Automatic 1415 (3119) Automatic 1415 (3119) Automatic 1475 (3252)	•/0	•	•	•	
w/Moorroof Option Legroom Shoulder Room CURB WEIGHT	Front: 950 (37.4) Rear: 914 (36.0) Front: 1102 (43.4) Rear: 902 (35.5) Front: 1427 (56.2) Rear: 1425 (56.1) kg (lbs.) Manual/Automatic 1360 (2998)/1380 (3042) Automatic 1415 (3119) Automatic 1415 (3119) Automatic 1475 (3252) Y m³ (ac. ft.)					
w/Moorroof Option Legroom Shoulder Room CURB WEIGHT CARGO CAPACIT	Front: 950 (37.4) Rear: 914 (36.0) Front: 1102 (43.4) Rear: 902 (35.5) Front: 1427 (56.2) Rear: 1425 (56.1) kg (lbs.) Manual/Automatic 1360 (2998)/1380 (3042) Automatic 1415 (3119) Automatic 1415 (3119) Automatic 1475 (3252) Y m² (ac. ft.) .399 (14.1)					
w/Moorroof Option Legroom Shoulder Room CURB WEIGHT CARGO CAPACITY	Front: 950 (37.4) Rear: 914 (36.0) Front: 1102 (43.4) Rear: 902 (35.5) Front: 1427 (56.2) Rear: 1425 (56.1) kg (lbs.) Manual/Automatic 1360 (2998)/1380 (3042) Automatic 1415 (3119) Automatic 1415 (3119) Automatic 1475 (3252) Y m² (cu. ft.) .399 (14.1) litres (gal.) 70 (15.4)	•	•	•	•	
w/Moorroof Option Legroom Shoulder Room CURB WEIGHT CARGO CAPACITY FUEL CAPACITY FUEL CONSUMPT	Front: 950 (37.4) Rear: 914 (36.0) Front: 1102 (43.4) Rear: 902 (35.5) Front: 1427 (56.2) Rear: 1425 (56.1) kg (lbs.) Manual/Automatic 1360 (2998)/1380 (3042) Automatic 1415 (3119) Automatic 1415 (3119) Automatic 1475 (3252) Y m² (cu. ft.) .399 (14.1) litres (gal.) 70 (15.4) ION RATING L / 100 km mpg	•	•	•	•	
w/Moorroof Option Legroom Shoulder Room CURB WEIGHT CARGO CAPACITY	Front: 950 (37.4) Rear: 914 (36.0) Front: 1102 (43.4) Rear: 902 (35.5) Front: 1427 (56.2) Rear: 1425 (56.1) kg (lbs.) Manual/Automatic 1360 (2998)/1380 (3042) Automatic 1415 (3119) Automatic 1415 (3119) Automatic 1475 (3252) Y m² (cu. ft.) .399 (14.1) litres (gal.) 70 (15.4) ION RATING L / 100 km mpg 4-Cylinder 5-Speed Manual 10.0/6.8 28/42	•	•	•	•	
w/Moorroof Option Legroom Shoulder Room CURB WEIGHT CARGO CAPACITY FUEL CAPACITY FUEL CONSUMPT	Front: 950 (37.4) Rear: 914 (36.0) Front: 1102 (43.4) Rear: 902 (35.5) Front: 1427 (56.2) Rear: 1425 (56.1) kg (lbs.) Manual/Automatic 1360 (2998)/1380 (3042) Automatic 1415 (3119) Automatic 1415 (3119) Automatic 1475 (3252) Y m² (cu. ft.) .399 (14.1) litres (gal.) 70 (15.4) ION RATING L / 100 km mpg	•	•	•	•	
w/Moonroof Option Legroom Shoulder Room CURB WEIGHT CARGO CAPACITY FUEL CAPACITY FUEL CONSUMPT City/Highway COLOURS (Clear of	Front: 950 (37.4) Rear: 914 (36.0) Front: 1102 (43.4) Rear: 902 (35.5) Front: 1427 (56.2) Rear: 1425 (56.1) kg (lbs.) Manual/Automatic 1360 (2998)/1380 (3042) Automatic 1415 (3119) Automatic 1415 (3119) Automatic 1475 (3252) Y m² (cu. ft.) .399 (14.1) litres (gal.) 70 (15.4) ION RATING L / 100 km mpg 4-Cylinder 5-Speed Manual 10.0/6.8 28/42 4-Cylinder 4-Speed Automatic 10.4/7.2 27/39 V6 4-Speed Automatic 12.3/8.1 23/35 toat on all metallic/mica paint) (Leather optional on Sedan LE V6)	•	•	•	SEDAN XLE	
w/Moorroof Option Legroom Shoulder Room CURB WEIGHT CARGO CAPACITY FUEL CAPACITY FUEL CONSUMPT City/Highway COLOURS (Clear of Exterior	Front: 950 (37.4) Rear: 914 (36.0) Front: 1102 (43.4) Rear: 902 (35.5) Front: 1427 (56.2) Rear: 1425 (56.1) kg (lbs.) Manual/Automatic 1360 (2998)/1380 (3042) Automatic 1415 (3119) Automatic 1415 (3119) Automatic 1475 (3252) Y m² (cu. ft.) .399 (14.1) litres (gal.) 70 (15.4) ION RATING L / 100 km mpg 4-Cylinder 5-Speed Manual 10.0/6.8 28/42 4-Cylinder 4-Speed Automatic 10.4/7.2 27/39 V6 4-Speed Automatic 12.3/8.1 23/35 toat on all metallic/mica paint) (Leather optional on Sedan LE V6) Interior Grey ◆ Oak ▲ Sage ■	• O SEDAN CE V6	• • • SEDAN LE	SEDAN XIE V6	SEDAN XLE LEATHER OPTION	
w/Moorroof Option Legroom Shoulder Room CURB WEIGHT CARGO CAPACITY FUEL CAPACITY FUEL CONSUMPT City/Highway COLOURS (Clear of Exterior 040 Alpine White	Front: 950 (37.4) Rear: 914 (36.0) Front: 1102 (43.4) Rear: 902 (35.5) Front: 1427 (56.2) Rear: 1425 (56.1) kg (lbs.) Manual/Automatic 1360 (2998)/1380 (3042) Automatic 1415 (3119) Automatic 1415 (3119) Automatic 1475 (3252) Y m² (cu. ft.) .399 (14.1) litres (gal.) 70 (15.4) ION RATING L / 100 km mpg 4-Cylinder 5-Speed Manual 10.0/6.8 28/42 4-Cylinder 4-Speed Automatic 10.4/7.2 27/39 V6 4-Speed Automatic 12.3/8.1 23/35 toat on all metallic/mica paint) (Leather optional on Sedan LE V6) Interior Grey + Oak A Sage ■	• O SEDAN CE V6	• SEDAN LE	SEDAN XIE V6	SEDAN XLE LEATHER OPTION	
w/Moonroof Option Legroom Shoulder Room CURB WEIGHT CARGO CAPACITY FUEL CAPACITY FUEL CONSUMPT City/Highway COLOURS (Clear of Exterior 040 Alpine White 182 Antique Sage Pearl	Front: 950 (37.4) Rear: 914 (36.0) Front: 1102 (43.4) Rear: 902 (35.5) Front: 1427 (56.2) Rear: 1425 (56.1) kg (lbs.) Manual/Automatic 1360 (2998)/1380 (3042) Automatic 1415 (3119) Automatic 1415 (3119) Automatic 1475 (3252) Y m² (cu. ft.) .399 (14.1) litres (gal.) 70 (15.4) ION RATING L/100 km mpg 4-Cylinder 5-Speed Manual 10.0/6.8 28/42 4-Cylinder 4-Speed Automatic 10.4/7.2 27/39 V6 4-Speed Automatic 12.3/8.1 23/35 coat on all metallic/mica paint) (Leather optional on Sedan LE V6) Interior Grey * Oak * Sage *	SEDAN CE V6	SEDAN LE	SEDAN XIE V6	SEDAN XLE LEATHER OPTION	
w/Moonroof Option Legroom Shoulder Room CURB WEIGHT CARGO CAPACITY FUEL CAPACITY FUEL CONSUMPT City/Highway COLOURS (Clear of Exterior 040 Alpine White 182 Antique Sage Pearl 202 Black	Front: 950 (37.4) Rear: 914 (36.0) Front: 1102 (43.4) Rear: 902 (35.5) Front: 1427 (56.2) Rear: 1425 (56.1) kg (lbs.) Manual/Automatic 1360 (2998)/1380 (3042) Automatic 1415 (3119) Automatic 1415 (3119) Automatic 1475 (3252) Y m² (au. ft.) .399 (14.1) litres (gal.) 70 (15.4) ION RATING L / 100 km mpg 4-Cylinder 5-Speed Manual 10.0/6.8 28/42 4-Cylinder 4-Speed Automatic 10.4/7.2 27/39 V6 4-Speed Automatic 12.3/8.1 23/35 coat on all metallic/mica paint) (Leather optional on Sedan LE V6) Interior Grey ★ Oak ▲ Sage ■ ■ ■	SEDAN CE V6	SEDAN LE	SEDAN XIE V6	SEDAN XLE LEATHER OPTION	
w/Moonroof Option Legroom Shoulder Room CURB WEIGHT CARGO CAPACITY FUEL CAPACITY FUEL CONSUMPT City/Highway COLOURS (Clear of Exterior 040 Alpine White 182 Antique Sage Pearl 202 Black 3L3 Ruby Pearl	Front: 950 (37.4) Rear: 914 (36.0) Front: 1102 (43.4) Rear: 902 (35.5) Front: 1427 (56.2) Rear: 1425 (56.1) kg (lbs.) Manual/Automatic 1360 (2998)/1380 (3042) Automatic 1415 (3119) Automatic 1415 (3119) Automatic 1475 (3252) Y m² (cu. ft.) .399 (14.1) litres (gal.) 70 (15.4) ION RATING L / 100 km mpg 4-Cylinder 5-Speed Manual 10.0/6.8 28/42 4-Cylinder 4-Speed Automatic 10.4/7.2 27/39 V6 4-Speed Automatic 12.3/8.1 23/35 toat on all metallic/mica paint) (Leather optional on Sedan LE V6) Interior Grey + Oak A Sage CE	SEDAN CE V6	SEDAN LE	SEDAN XIE V6	SEDAN XLE LEATHER OPTION A	
w/Moonroof Option Legroom Shoulder Room CURB WEIGHT CARGO CAPACITY FUEL CAPACITY FUEL CONSUMPT City/Highway COLOURS (Clear of Exterior O40 Alpine White 182 Antique Sage Pearl 202 Black 31.3 Ruby Pearl 4M9 Champagne Beige Metal 4M9 Champagne Beige Metal	Front: 950 (37.4) Rear: 914 (36.0) Front: 1102 (43.4) Rear: 902 (35.5) Front: 1427 (56.2) Rear: 1425 (56.1) kg (lbs.) Manual/Automatic 1360 (2998)/1380 (3042) Automatic 1415 (3119) Automatic 1415 (3119) Automatic 1475 (3252) Y m² (cu. ft.) .399 (14.1) litres (gal.) 70 (15.4) ION RATING L/100 km mpg 4-Cylinder 5-Speed Manual 10.0/6.8 28/42 4-Cylinder 4-Speed Automatic 10.4/7.2 27/39 V6 4-Speed Automatic 12.3/8.1 23/35 voat on all metallic/mica paint) (Leather optional on Sedan LE V6) Interior Grey + Oak A Sage ■ Illic	SEDAN CE V6	SEDAN LE	SEDAN XIE V6	SEDAN XLE LEATHER OPTION	
w/Moonroof Option Legroom Shoulder Room CURB WEIGHT CARGO CAPACITY FUEL CAPACITY FUEL CONSUMPT City/Highway COLOURS (Clear of Exterior 040 Alpine White 182 Antique Sage Pearl 202 Black 3L3 Ruby Pearl	Front: 950 (37.4) Rear: 914 (36.0) Front: 1102 (43.4) Rear: 902 (35.5) Front: 1427 (56.2) Rear: 1425 (56.1) kg (lbs.) Manual/Automatic 1360 (2998)/1380 (3042) Automatic 1415 (3119) Automatic 1415 (3119) Automatic 1475 (3252) Y m² (cu. ft.) .399 (14.1) litres (gal.) 70 (15.4) ION RATING L / 100 km mpg 4-Cylinder 5-Speed Manual 10.0/6.8 28/42 4-Cylinder 4-Speed Automatic 10.4/7.2 27/39 V6 4-Speed Automatic 12.3/8.1 23/35 toat on all metallic/mica paint) (Leather optional on Sedan LE V6) Interior Grey + Oak A Sage CE	SEDAN CE V6	SEDAN LE	SEDAN XIE V6	SEDAN XLE LEATHER OPTION A	

O - Optional • - Standard

TOYOTA CREDIT TOYOTA CREDIT

Take advantage of Toyota Credit Lease and Finance Plans. All arrangements can easily be made at your participating Toyota Dealership! Simply ask your salesperson about the complete convenience of Toyota Credit.

Toyota Commitment

CAA® PYRAMID Award

VOTED BEST FOR OWNER

SATISFACTION, RELIABILITY

& LOW REPAIR FREQUENCY

AND COST. TOYOTA HAS

EARNED THIS AWARD 10 TIMES IN THE LAST

15 YEARS.

CAA's "AUTOPINION '97

Annual"

INCLUDES TOYOTA AMONG

THE LEAST EXPENSIVE

VEHICLES TO REPAIR AND MAINTAIN OVER A FIVE

YEAR PERIOD THROUGH

MODEL YEARS 1992, 93, 94,

95, AND 96.

When you buy a Toyota product, you can count on superb

Quality, Reliability and Dependability – the foundation upon

which we have built our reputation. We strive not simply

to meet your expectations but to exceed them... we are absolutely

committed to the principle of constant improvement. Such

as more fuel efficient engines with increased power, traction control

systems and enhanced occupant safety. Future innovative ideas

include alternative powered vehicles and vehicle stability control

systems to address environment and safety concerns.

Our objective: how to make your driving experience better,

easier, safer, more convenient, more fun.

Discover for yourself what Toyota quality really means.

Toyota..."We Care" is our promise to make your every

experience with Toyota unsurpassed. Your satisfaction before

and after purchase is our goal. Simply contact your Dealer's

Customer Relations Manager with any questions you may have.

Should further assistance be required, please call 1-800-263-7640

Toyota Canada's Customer Assistance Centre toll-free from

anywhere in Canada.

For more information call 1-888-TOYOTA-8

or visit us at our website www.toyota.ca



Toyota's concern for the environment recognizes its duty to undertake actions to safeguard it.

To support this concern, this brochure is printed on recycled paper.

PRINTED IN CANADA C0002-0228E-50

